ITI F

(Revised 9-29-2023)

Maintenance of Effort

2023-2024 LOCAL CONSOLIDATED PLAN

The following are the USD's general education expenditures for Title I Maintenance of Effort. 2020-2021 expenditures are from the 2021-2022 USD budget and 2021-2022 expenditures are from the 2022-2023 USD budget.

D0101 Erie	2020-2021 Actuals	2021-2022 Actuals
General Fund (06) <u>Excludes:</u> all federal revenue (except PL 874), reimbursements, 460 repair of buildings, 700 property/equipment, 3300 community services, 4300 architectural and engineering services, and transfers (except Special Reserve Fund).	\$2,869,762	\$2,792,963
Supplemental General Fund (08) <u>Excludes:</u> reimbursements, 460 repair of buildings, 700 property/equipment, 3300 community services, 4300 architectural & engineering services & transfers.	\$593,977	\$665,584
Adult Education Fund (10) <u>Excludes:</u> federal aid & 700 property/equipment.	\$0	\$0
Preschool-Aged At-Risk (4 Year Olds) Fund (11) <u>Excludes:</u> federal aid, reimbursements & 700 property/equipment.	\$7,260	\$7,402
At Risk (K-12) Fund (13) <u>Excludes:</u> federal aid, reimbursements & 700 property/equipment.	\$516,583	\$519,602
Bilingual Education Fund (14) <u>Excludes:</u> federal aid & 700 property/equipment.	\$3,322	\$1,981
Virtual Education Fund (15) <u>Excludes:</u> 700 property/equipment.	\$0	\$0
Driver Training Fund (18) <u>Excludes:</u> 700 property/equipment.	\$11,412	\$2,266
Extraordinary School Program Fund (22) Excludes 700 property/equipment.	\$0	\$0
Food Service Fund (24) <u>Excludes:</u> student receipts, adult receipts, federal aid & 700 property/equipment.	\$0	\$0





D0101 Erie	2020-2021 Actuals	2021-2022 Actuals
Professional Development Fund (26) Excludes: federal aid & 700 property/equipment.	\$9,248	\$5,214
Parent Education Program Fund (28) Excludes federal aid and 700 property/equipment.	\$0	\$0
Summer School Fund (29) <u>Excludes:</u> federal aid, 700 property/equipment & 3300 community services.	\$0	\$0
Special Education Fund (30) <u>Excludes:</u> federal aid, 700 property/equipment & 3300 community services.	\$1,020,014	\$966,292
Career & Technical Education Fund (34) <u>Excludes:</u> federal aid, 700 property/equipment & 3300 community services.	\$166,095	\$169,508
Special Liability Expense Fund (42)	\$0	\$0
KPERS Special Retirement Contribution Fund (51)	\$411,355	\$445,100
Contingency Reserve Fund (53) <u>Excludes:</u> 460 repair of buildings, 700 property/equipment, 3300 community services & all transfers.	\$0	\$0
Activity Fund (56) Excludes all reimbursements and 700 property/equipment.	\$24,106	\$30,003
Total General Education Expenditures Sum of Funds 06-56 <u>May use higher of</u> : Total General Education Expenditures or ADA per Pupil for MOE.	\$5,633,134	\$5,605,915
Average Daily Attendance (ADA) Submitted to KIDS web application on EOYA collection.	426.92	413.71
Expenditure Per Pupil		
Total General Education Expenditures ÷ ADA <u>May use higher of:</u> Total General Education Expenditures or Expenditure per Pupil for MOE.	\$13,195	\$13,550

For more information, contact:

Sara (Barnes) McCullah Assistant Director School Finance (785) 296-4972 <u>smccullah@ksde.org</u>



Kansas State Department of Education 900 S.W. Jackson Street, Suite 356 Topeka, Kansas 66612-1212

(785) 296-3201

www.ksde.org

ITI F

(Revised 9-29-2023)


Maintenance of Effort

2023-2024 LOCAL CONSOLIDATED PLAN

The following are the USD's general education expenditures for Title I Maintenance of Effort. 2020-2021 expenditures are from the 2021-2022 USD budget and 2021-2022 expenditures are from the 2022-2023 USD budget.

D0102 Cimarron-Ensign	2020-2021 Actuals	2021-2022 Actuals
General Fund (06) <u>Excludes:</u> all federal revenue (except PL 874), reimbursements, 460 repair of buildings, 700 property/equipment, 3300 community services, 4300 architectural and engineering services, and transfers (except Special Reserve Fund).	\$4,767,131	\$4,766,461
Supplemental General Fund (08) <u>Excludes:</u> reimbursements, 460 repair of buildings, 700 property/equipment, 3300 community services, 4300 architectural & engineering services & transfers.	\$715,364	\$511,153
Adult Education Fund (10) Excludes: federal aid & 700 property/equipment.	\$0	\$0
Preschool-Aged At-Risk (4 Year Olds) Fund (11) <u>Excludes:</u> federal aid, reimbursements & 700 property/equipment.	\$86,603	\$78,246
At Risk (K-12) Fund (13) <u>Excludes:</u> federal aid, reimbursements & 700 property/equipment.	\$454,037	\$501,948
Bilingual Education Fund (14) <u>Excludes:</u> federal aid & 700 property/equipment.	\$430,041	\$423,443
Virtual Education Fund (15) Excludes: 700 property/equipment.	\$0	\$0
Driver Training Fund (18) <u>Excludes:</u> 700 property/equipment.	\$21,369	\$9,153
Extraordinary School Program Fund (22) Excludes 700 property/equipment.	\$0	\$0
Food Service Fund (24) <u>Excludes:</u> student receipts, adult receipts, federal aid & 700 property/equipment.	\$57,314	\$116,701





D0102 Cimarron-Ensign	2020-2021 Actuals	2021-2022 Actuals
Professional Development Fund (26) Excludes: federal aid & 700 property/equipment.	\$0	\$0
Parent Education Program Fund (28) Excludes federal aid and 700 property/equipment.	\$0	\$0
Summer School Fund (29) <u>Excludes:</u> federal aid, 700 property/equipment & 3300 community services.	\$0	\$0
Special Education Fund (30) <u>Excludes:</u> federal aid, 700 property/equipment & 3300 community services.	\$700,409	\$756,862
Career & Technical Education Fund (34) <u>Excludes:</u> federal aid, 700 property/equipment & 3300 community services.	\$127,932	\$135,745
Special Liability Expense Fund (42)	\$0	\$0
KPERS Special Retirement Contribution Fund (51)	\$670,396	\$695,497
Contingency Reserve Fund (53) <u>Excludes:</u> 460 repair of buildings, 700 property/equipment, 3300 community services & all transfers.	\$52,164	\$0
Activity Fund (56) Excludes all reimbursements and 700 property/equipment.	\$84,656	\$22,209
Total General Education Expenditures Sum of Funds 06-56 <u>May use higher of</u> : Total General Education Expenditures or ADA per Pupil for MOE.	\$8,167,416	\$8,017,418
Average Daily Attendance (ADA) Submitted to KIDS web application on EOYA collection.	853.58	609.18
Expenditure Per Pupil		
Total General Education Expenditures ÷ ADA <u>May use higher of</u> : Total General Education Expenditures or Expenditure per Pupil for MOE.	\$9,568	\$13,161

For more information, contact:

Sara (Barnes) McCullah Assistant Director School Finance (785) 296-4972 <u>smccullah@ksde.org</u>



Kansas State Department of Education 900 S.W. Jackson Street, Suite 356 Topeka, Kansas 66612-1212

(785) 296-3201

www.ksde.org

ITI F

(Revised 9-29-2023)

Maintenance of Effort

2023-2024 LOCAL CONSOLIDATED PLAN

The following are the USD's general education expenditures for Title I Maintenance of Effort. 2020-2021 expenditures are from the 2021-2022 USD budget and 2021-2022 expenditures are from the 2022-2023 USD budget.

D0103 Cheylin	2020-2021 Actuals	2021-2022 Actuals
General Fund (06) <u>Excludes:</u> all federal revenue (except PL 874), reimbursements, 460 repair of buildings, 700 property/equipment, 3300 community services, 4300 architectural and engineering services, and transfers (except Special Reserve Fund).	\$1,050,175	\$1,082,622
Supplemental General Fund (08) <u>Excludes:</u> reimbursements, 460 repair of buildings, 700 property/equipment, 3300 community services, 4300 architectural & engineering services & transfers.	\$328,579	\$410,643
Adult Education Fund (10) <u>Excludes:</u> federal aid & 700 property/equipment.	\$0	\$0
Preschool-Aged At-Risk (4 Year Olds) Fund (11) <u>Excludes:</u> federal aid, reimbursements & 700 property/equipment.	\$0	\$0
At Risk (K-12) Fund (13) <u>Excludes:</u> federal aid, reimbursements & 700 property/equipment.	\$223,331	\$227,562
Bilingual Education Fund (14) <u>Excludes:</u> federal aid & 700 property/equipment.	\$79,379	\$111,280
Virtual Education Fund (15) Excludes: 700 property/equipment.	\$0	\$0
Driver Training Fund (18) <u>Excludes:</u> 700 property/equipment.	\$2,666	\$3,038
Extraordinary School Program Fund (22) Excludes 700 property/equipment.	\$0	\$0
Food Service Fund (24) <u>Excludes:</u> student receipts, adult receipts, federal aid & 700 property/equipment.	\$12,829	\$0





D0103 Cheylin	2020-2021 Actuals	2021-2022 Actuals
Professional Development Fund (26) Excludes: federal aid & 700 property/equipment.	\$5,283	\$0
Parent Education Program Fund (28) Excludes federal aid and 700 property/equipment.	\$0	\$0
Summer School Fund (29) <u>Excludes:</u> federal aid, 700 property/equipment & 3300 community services.	\$0	\$0
Special Education Fund (30) <u>Excludes:</u> federal aid, 700 property/equipment & 3300 community services.	\$208,028	\$220,089
Career & Technical Education Fund (34) <u>Excludes:</u> federal aid, 700 property/equipment & 3300 community services.	\$92,096	\$58,889
Special Liability Expense Fund (42)	\$0	\$0
KPERS Special Retirement Contribution Fund (51)	\$140,451	\$148,002
Contingency Reserve Fund (53) <u>Excludes:</u> 460 repair of buildings, 700 property/equipment, 3300 community services & all transfers.	\$0	\$0
Activity Fund (56) Excludes all reimbursements and 700 property/equipment.	\$8,380	\$25,728
Total General Education Expenditures Sum of Funds 06-56 <u>May use higher of</u> : Total General Education Expenditures or ADA per Pupil for MOE.	\$2,151,197	\$2,287,853
Average Daily Attendance (ADA) Submitted to KIDS web application on EOYA collection.	139.91	122.98
Expenditure Per Pupil		
Total General Education Expenditures ÷ ADA <u>May use higher of:</u> Total General Education Expenditures or Expenditure per Pupil for MOE.	\$15,376	\$18,603

For more information, contact:

Sara (Barnes) McCullah Assistant Director School Finance (785) 296-4972 <u>smccullah@ksde.org</u>



Kansas State Department of Education 900 S.W. Jackson Street, Suite 356 Topeka, Kansas 66612-1212

(785) 296-3201

www.ksde.org

ITI F

(Revised 9-29-2023)

Maintenance of Effort

2023-2024 LOCAL CONSOLIDATED PLAN

The following are the USD's general education expenditures for Title I Maintenance of Effort. 2020-2021 expenditures are from the 2021-2022 USD budget and 2021-2022 expenditures are from the 2022-2023 USD budget.

D0105 Rawlins County	2020-2021 Actuals	2021-2022 Actuals
General Fund (06) <u>Excludes:</u> all federal revenue (except PL 874), reimbursements, 460 repair of buildings, 700 property/equipment, 3300 community services, 4300 architectural and engineering services, and transfers (except Special Reserve Fund).	\$2,624,587	\$2,738,231
Supplemental General Fund (08) <u>Excludes:</u> reimbursements, 460 repair of buildings, 700 property/equipment, 3300 community services, 4300 architectural & engineering services & transfers.	\$327,142	\$389,308
Adult Education Fund (10) <u>Excludes:</u> federal aid & 700 property/equipment.	\$0	\$0
Preschool-Aged At-Risk (4 Year Olds) Fund (11) <u>Excludes:</u> federal aid, reimbursements & 700 property/equipment.	\$0	\$0
At Risk (K-12) Fund (13) <u>Excludes:</u> federal aid, reimbursements & 700 property/equipment.	\$386,978	\$413,493
Bilingual Education Fund (14) <u>Excludes:</u> federal aid & 700 property/equipment.	\$28,754	\$15,256
Virtual Education Fund (15) Excludes: 700 property/equipment.	\$0	\$0
Driver Training Fund (18) <u>Excludes:</u> 700 property/equipment.	\$0	\$7,354
Extraordinary School Program Fund (22) Excludes 700 property/equipment.	\$0	\$0
Food Service Fund (24) <u>Excludes:</u> student receipts, adult receipts, federal aid & 700 property/equipment.	\$40,358	\$25,555





D0105 Rawlins County	2020-2021 Actuals	2021-2022 Actuals
Professional Development Fund (26) <u>Excludes:</u> federal aid & 700 property/equipment.	\$13,987	\$6,305
Parent Education Program Fund (28) Excludes federal aid and 700 property/equipment.	\$0	\$0
Summer School Fund (29) <u>Excludes:</u> federal aid, 700 property/equipment & 3300 community services.	\$0	\$0
Special Education Fund (30) <u>Excludes:</u> federal aid, 700 property/equipment & 3300 community services.	\$597,546	\$584,596
Career & Technical Education Fund (34) <u>Excludes:</u> federal aid, 700 property/equipment & 3300 community services.	\$180,736	\$180,389
Special Liability Expense Fund (42)	\$0	\$0
KPERS Special Retirement Contribution Fund (51)	\$359,175	\$386,785
Contingency Reserve Fund (53) <u>Excludes:</u> 460 repair of buildings, 700 property/equipment, 3300 community services & all transfers.	\$16,222	\$0
Activity Fund (56) Excludes all reimbursements and 700 property/equipment.	\$149,185	\$124,820
Total General Education Expenditures Sum of Funds 06-56 <u>May use higher of</u> : Total General Education Expenditures or ADA per Pupil for MOE.	\$4,724,670	\$4,872,092
Average Daily Attendance (ADA) Submitted to KIDS web application on EOYA collection.	317.76	324.50
Expenditure Per Pupil		
Total General Education Expenditures ÷ ADA <u>May use higher of</u> : Total General Education Expenditures or Expenditure per Pupil for MOE.	\$14,869	\$15,014

For more information, contact:

Sara (Barnes) McCullah Assistant Director School Finance (785) 296-4972 <u>smccullah@ksde.org</u>



Kansas State Department of Education 900 S.W. Jackson Street, Suite 356 Topeka, Kansas 66612-1212

(785) 296-3201

www.ksde.org

ITI F

(Revised 9-29-2023)

Maintenance of Effort

2023-2024 LOCAL CONSOLIDATED PLAN

The following are the USD's general education expenditures for Title I Maintenance of Effort. 2020-2021 expenditures are from the 2021-2022 USD budget and 2021-2022 expenditures are from the 2022-2023 USD budget.

D0106 Western Plains	2020-2021 Actuals	2021-2022 Actuals
General Fund (06) <u>Excludes:</u> all federal revenue (except PL 874), reimbursements, 460 repair of buildings, 700 property/equipment, 3300 community services, 4300 architectural and engineering services, and transfers (except Special Reserve Fund).	\$1,220,459	\$1,120,366
Supplemental General Fund (08) <u>Excludes:</u> reimbursements, 460 repair of buildings, 700 property/equipment, 3300 community services, 4300 architectural & engineering services & transfers.	\$431,950	\$372,966
Adult Education Fund (10) <u>Excludes:</u> federal aid & 700 property/equipment.	\$0	\$0
Preschool-Aged At-Risk (4 Year Olds) Fund (11) <u>Excludes:</u> federal aid, reimbursements & 700 property/equipment.	\$0	\$0
At Risk (K-12) Fund (13) <u>Excludes:</u> federal aid, reimbursements & 700 property/equipment.	\$56,347	\$201,615
Bilingual Education Fund (14) <u>Excludes:</u> federal aid & 700 property/equipment.	\$11,286	\$36,650
Virtual Education Fund (15) <u>Excludes:</u> 700 property/equipment.	\$0	\$0
Driver Training Fund (18) <u>Excludes:</u> 700 property/equipment.	\$0	\$0
Extraordinary School Program Fund (22) Excludes 700 property/equipment.	\$0	\$0
Food Service Fund (24) <u>Excludes:</u> student receipts, adult receipts, federal aid & 700 property/equipment.	\$36,691	\$27,633





D0106 Western Plains	2020-2021 Actuals	2021-2022 Actuals
Professional Development Fund (26) Excludes: federal aid & 700 property/equipment.	\$9,394	\$0
Parent Education Program Fund (28) Excludes federal aid and 700 property/equipment.	\$0	\$0
Summer School Fund (29) <u>Excludes:</u> federal aid, 700 property/equipment & 3300 community services.	\$0	\$0
Special Education Fund (30) <u>Excludes:</u> federal aid, 700 property/equipment & 3300 community services.	\$86,101	\$114,348
Career & Technical Education Fund (34) <u>Excludes:</u> federal aid, 700 property/equipment & 3300 community services.	\$639	\$32,279
Special Liability Expense Fund (42)	\$0	\$0
KPERS Special Retirement Contribution Fund (51)	\$164,273	\$187,586
Contingency Reserve Fund (53) <u>Excludes:</u> 460 repair of buildings, 700 property/equipment, 3300 community services & all transfers.	\$0	\$0
Activity Fund (56) Excludes all reimbursements and 700 property/equipment.	\$22,535	\$16,861
Total General Education Expenditures Sum of Funds 06-56 <u>May use higher of</u> : Total General Education Expenditures or ADA per Pupil for MOE.	\$2,039,675	\$2,110,304
Average Daily Attendance (ADA) Submitted to KIDS web application on EOYA collection.	77.45	109.53
Expenditure Per Pupil		
Total General Education Expenditures ÷ ADA <u>May use higher of</u> : Total General Education Expenditures or Expenditure per Pupil for MOE.	\$26,335	\$19,267

For more information, contact:

Sara (Barnes) McCullah Assistant Director School Finance (785) 296-4972 <u>smccullah@ksde.org</u>



Kansas State Department of Education 900 S.W. Jackson Street, Suite 356 Topeka, Kansas 66612-1212

(785) 296-3201

www.ksde.org

ITI F

(Revised 9-29-2023)

Maintenance of Effort

2023-2024 LOCAL CONSOLIDATED PLAN

The following are the USD's general education expenditures for Title I Maintenance of Effort. 2020-2021 expenditures are from the 2021-2022 USD budget and 2021-2022 expenditures are from the 2022-2023 USD budget.

D0107 Rock Hills	2020-2021 Actuals	2021-2022 Actuals
General Fund (06) <u>Excludes:</u> all federal revenue (except PL 874), reimbursements, 460 repair of buildings, 700 property/equipment, 3300 community services, 4300 architectural and engineering services, and transfers (except Special Reserve Fund).	\$2,464,316	\$2,262,879
Supplemental General Fund (08) <u>Excludes:</u> reimbursements, 460 repair of buildings, 700 property/equipment, 3300 community services, 4300 architectural & engineering services & transfers.	\$166,830	\$222,257
Adult Education Fund (10) <u>Excludes:</u> federal aid & 700 property/equipment.	\$0	\$0
Preschool-Aged At-Risk (4 Year Olds) Fund (11) <u>Excludes:</u> federal aid, reimbursements & 700 property/equipment.	\$97,611	\$73,745
At Risk (K-12) Fund (13) <u>Excludes:</u> federal aid, reimbursements & 700 property/equipment.	\$379,690	\$670,567
Bilingual Education Fund (14) <u>Excludes:</u> federal aid & 700 property/equipment.	\$0	\$0
Virtual Education Fund (15) Excludes: 700 property/equipment.	\$0	\$0
Driver Training Fund (18) <u>Excludes:</u> 700 property/equipment.	\$4,349	\$13,409
Extraordinary School Program Fund (22) Excludes 700 property/equipment.	\$0	\$0
Food Service Fund (24) <u>Excludes:</u> student receipts, adult receipts, federal aid & 700 property/equipment.	\$8,160	\$0





D0107 Rock Hills	2020-2021 Actuals	2021-2022 Actuals
Professional Development Fund (26) Excludes: federal aid & 700 property/equipment.	\$6,089	\$3,076
Parent Education Program Fund (28) Excludes federal aid and 700 property/equipment.	\$0	\$0
Summer School Fund (29) <u>Excludes:</u> federal aid, 700 property/equipment & 3300 community services.	\$11,010	\$3,076
Special Education Fund (30) <u>Excludes:</u> federal aid, 700 property/equipment & 3300 community services.	\$692,230	\$731,117
Career & Technical Education Fund (34) <u>Excludes:</u> federal aid, 700 property/equipment & 3300 community services.	\$220,368	\$173,673
Special Liability Expense Fund (42)	\$0	\$0
KPERS Special Retirement Contribution Fund (51)	\$315,260	\$335,905
Contingency Reserve Fund (53) <u>Excludes:</u> 460 repair of buildings, 700 property/equipment, 3300 community services & all transfers.	\$35,639	\$53,202
Activity Fund (56) Excludes all reimbursements and 700 property/equipment.	\$0	\$34,673
Total General Education Expenditures Sum of Funds 06-56 <u>May use higher of</u> : Total General Education Expenditures or ADA per Pupil for MOE.	\$4,401,552	\$4,577,579
Average Daily Attendance (ADA) Submitted to KIDS web application on EOYA collection.	326.85	329.43
Expenditure Per Pupil		
Total General Education Expenditures ÷ ADA <u>May use higher of:</u> Total General Education Expenditures or Expenditure per Pupil for MOE.	\$13,467	\$13,896

For more information, contact:

Sara (Barnes) McCullah Assistant Director School Finance (785) 296-4972 <u>smccullah@ksde.org</u>



Kansas State Department of Education 900 S.W. Jackson Street, Suite 356 Topeka, Kansas 66612-1212

(785) 296-3201

www.ksde.org

ITI F

(Revised 9-29-2023)

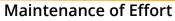
Maintenance of Effort

2023-2024 LOCAL CONSOLIDATED PLAN

The following are the USD's general education expenditures for Title I Maintenance of Effort. 2020-2021 expenditures are from the 2021-2022 USD budget and 2021-2022 expenditures are from the 2022-2023 USD budget.

D0108 Washington Co.Schools	2020-2021 Actuals	2021-2022 Actuals
General Fund (06) <u>Excludes:</u> all federal revenue (except PL 874), reimbursements, 460 repair of buildings, 700 property/equipment, 3300 community services, 4300 architectural and engineering services, and transfers (except Special Reserve Fund).	\$2,428,878	\$2,560,607
Supplemental General Fund (08) <u>Excludes:</u> reimbursements, 460 repair of buildings, 700 property/equipment, 3300 community services, 4300 architectural & engineering services & transfers.	\$618,710	\$721,247
Adult Education Fund (10) <u>Excludes:</u> federal aid & 700 property/equipment.	\$0	\$0
Preschool-Aged At-Risk (4 Year Olds) Fund (11) <u>Excludes:</u> federal aid, reimbursements & 700 property/equipment.	\$0	\$42,354
At Risk (K-12) Fund (13) <u>Excludes:</u> federal aid, reimbursements & 700 property/equipment.	\$299,152	\$360,638
Bilingual Education Fund (14) <u>Excludes:</u> federal aid & 700 property/equipment.	\$14,150	\$16,471
Virtual Education Fund (15) Excludes: 700 property/equipment.	\$0	\$0
Driver Training Fund (18) <u>Excludes:</u> 700 property/equipment.	\$1,746	\$5,206
Extraordinary School Program Fund (22) Excludes 700 property/equipment.	\$0	\$0
Food Service Fund (24) <u>Excludes:</u> student receipts, adult receipts, federal aid & 700 property/equipment.	\$0	\$0





D0108 Washington Co.Schools	2020-2021 Actuals	2021-2022 Actuals
Professional Development Fund (26) Excludes: federal aid & 700 property/equipment.	\$7,351	\$10,961
Parent Education Program Fund (28) Excludes federal aid and 700 property/equipment.	\$9,375	\$9,375
Summer School Fund (29) <u>Excludes:</u> federal aid, 700 property/equipment & 3300 community services.	\$0	\$0
Special Education Fund (30) <u>Excludes:</u> federal aid, 700 property/equipment & 3300 community services.	\$623,634	\$640,729
Career & Technical Education Fund (34) <u>Excludes:</u> federal aid, 700 property/equipment & 3300 community services.	\$172,207	\$179,500
Special Liability Expense Fund (42)	\$0	\$0
KPERS Special Retirement Contribution Fund (51)	\$344,894	\$394,625
Contingency Reserve Fund (53) <u>Excludes:</u> 460 repair of buildings, 700 property/equipment, 3300 community services & all transfers.	\$0	\$0
Activity Fund (56) Excludes all reimbursements and 700 property/equipment.	\$25,741	\$25,720
Total General Education Expenditures Sum of Funds 06-56 <u>May use higher of</u> : Total General Education Expenditures or ADA per Pupil for MOE.	\$4,545,838	\$4,967,433
Average Daily Attendance (ADA) Submitted to KIDS web application on EOYA collection.	353.06	329.65
Expenditure Per Pupil		
Total General Education Expenditures ÷ ADA <u>May use higher of</u> : Total General Education Expenditures or Expenditure per Pupil for MOE.	\$12,876	\$15,069

For more information, contact:

Sara (Barnes) McCullah Assistant Director School Finance (785) 296-4972 <u>smccullah@ksde.org</u>



Kansas State Department of Education 900 S.W. Jackson Street, Suite 356 Topeka, Kansas 66612-1212

(785) 296-3201

www.ksde.org

ITI F

(Revised 9-29-2023)

Maintenance of Effort

2023-2024 LOCAL CONSOLIDATED PLAN

The following are the USD's general education expenditures for Title I Maintenance of Effort. 2020-2021 expenditures are from the 2021-2022 USD budget and 2021-2022 expenditures are from the 2022-2023 USD budget.

D0109 Republic County	2020-2021 Actuals	2021-2022 Actuals
General Fund (06) <u>Excludes:</u> all federal revenue (except PL 874), reimbursements, 460 repair of buildings, 700 property/equipment, 3300 community services, 4300 architectural and engineering services, and transfers (except Special Reserve Fund).	\$3,678,841	\$3,628,826
Supplemental General Fund (08) <u>Excludes:</u> reimbursements, 460 repair of buildings, 700 property/equipment, 3300 community services, 4300 architectural & engineering services & transfers.	\$492,476	\$698,311
Adult Education Fund (10) <u>Excludes:</u> federal aid & 700 property/equipment.	\$0	\$0
Preschool-Aged At-Risk (4 Year Olds) Fund (11) <u>Excludes:</u> federal aid, reimbursements & 700 property/equipment.	\$41,252	\$40,893
At Risk (K-12) Fund (13) Excludes: federal aid, reimbursements & 700 property/equipment.	\$420,074	\$567,102
Bilingual Education Fund (14) <u>Excludes:</u> federal aid & 700 property/equipment.	\$3,316	\$3,127
Virtual Education Fund (15) Excludes: 700 property/equipment.	\$0	\$0
Driver Training Fund (18) <u>Excludes:</u> 700 property/equipment.	\$6,342	\$8,033
Extraordinary School Program Fund (22) Excludes 700 property/equipment.	\$0	\$0
Food Service Fund (24) <u>Excludes:</u> student receipts, adult receipts, federal aid & 700 property/equipment.	\$0	\$0





D0109 Republic County	2020-2021 Actuals	2021-2022 Actuals
Professional Development Fund (26) Excludes: federal aid & 700 property/equipment.	\$29,478	\$20,675
Parent Education Program Fund (28) Excludes federal aid and 700 property/equipment.	\$11,250	\$11,250
Summer School Fund (29) <u>Excludes:</u> federal aid, 700 property/equipment & 3300 community services.	\$0	\$0
Special Education Fund (30) <u>Excludes:</u> federal aid, 700 property/equipment & 3300 community services.	\$881,607	\$826,131
Career & Technical Education Fund (34) <u>Excludes:</u> federal aid, 700 property/equipment & 3300 community services.	\$131,192	\$161,467
Special Liability Expense Fund (42)	\$0	\$0
KPERS Special Retirement Contribution Fund (51)	\$463,947	\$507,921
Contingency Reserve Fund (53) <u>Excludes:</u> 460 repair of buildings, 700 property/equipment, 3300 community services & all transfers.	\$0	\$0
Activity Fund (56) Excludes all reimbursements and 700 property/equipment.	\$14,286	\$28,862
Total General Education Expenditures Sum of Funds 06-56 <u>May use higher of</u> : Total General Education Expenditures or ADA per Pupil for MOE.	\$6,174,061	\$6,502,598
Average Daily Attendance (ADA) Submitted to KIDS web application on EOYA collection.	460.06	468.59
Expenditure Per Pupil		
Total General Education Expenditures ÷ ADA <u>May use higher of</u> : Total General Education Expenditures or Expenditure per Pupil for MOE.	\$13,420	\$13,877

For more information, contact:

Sara (Barnes) McCullah Assistant Director School Finance (785) 296-4972 <u>smccullah@ksde.org</u>



Kansas State Department of Education 900 S.W. Jackson Street, Suite 356 Topeka, Kansas 66612-1212

(785) 296-3201

www.ksde.org

ITI F

(Revised 9-29-2023)

Maintenance of Effort

2023-2024 LOCAL CONSOLIDATED PLAN

The following are the USD's general education expenditures for Title I Maintenance of Effort. 2020-2021 expenditures are from the 2021-2022 USD budget and 2021-2022 expenditures are from the 2022-2023 USD budget.

D0110 Thunder Ridge Schools	2020-2021 Actuals	2021-2022 Actuals
General Fund (06) <u>Excludes:</u> all federal revenue (except PL 874), reimbursements, 460 repair of buildings, 700 property/equipment, 3300 community services, 4300 architectural and engineering services, and transfers (except Special Reserve Fund).	\$1,427,233	\$1,523,421
Supplemental General Fund (08) <u>Excludes:</u> reimbursements, 460 repair of buildings, 700 property/equipment, 3300 community services, 4300 architectural & engineering services & transfers.	\$643,465	\$626,770
Adult Education Fund (10) Excludes: federal aid & 700 property/equipment.	\$0	\$0
Preschool-Aged At-Risk (4 Year Olds) Fund (11) <u>Excludes:</u> federal aid, reimbursements & 700 property/equipment.	\$19,703	\$19,618
At Risk (K-12) Fund (13) <u>Excludes:</u> federal aid, reimbursements & 700 property/equipment.	\$198,826	\$168,466
Bilingual Education Fund (14) <u>Excludes:</u> federal aid & 700 property/equipment.	\$0	\$0
Virtual Education Fund (15) <u>Excludes:</u> 700 property/equipment.	\$0	\$0
Driver Training Fund (18) <u>Excludes:</u> 700 property/equipment.	\$4,656	\$8,147
Extraordinary School Program Fund (22) Excludes 700 property/equipment.	\$0	\$0
Food Service Fund (24) <u>Excludes:</u> student receipts, adult receipts, federal aid & 700 property/equipment.	\$63,849	\$73,526





D0110 Thunder Ridge Schools	2020-2021 Actuals	2021-2022 Actuals
Professional Development Fund (26) Excludes: federal aid & 700 property/equipment.	\$6,221	\$18,819
Parent Education Program Fund (28) Excludes federal aid and 700 property/equipment.	\$0	\$0
Summer School Fund (29) <u>Excludes:</u> federal aid, 700 property/equipment & 3300 community services.	\$0	\$0
Special Education Fund (30) <u>Excludes:</u> federal aid, 700 property/equipment & 3300 community services.	\$400,368	\$382,055
Career & Technical Education Fund (34) <u>Excludes:</u> federal aid, 700 property/equipment & 3300 community services.	\$118,187	\$124,932
Special Liability Expense Fund (42)	\$0	\$0
KPERS Special Retirement Contribution Fund (51)	\$239,398	\$253,340
Contingency Reserve Fund (53) <u>Excludes:</u> 460 repair of buildings, 700 property/equipment, 3300 community services & all transfers.	\$4,244	\$0
Activity Fund (56) Excludes all reimbursements and 700 property/equipment.	\$41,767	\$47,959
Total General Education Expenditures Sum of Funds 06-56 <u>May use higher of</u> : Total General Education Expenditures or ADA per Pupil for MOE.	\$3,167,917	\$3,247,053
Average Daily Attendance (ADA) Submitted to KIDS web application on EOYA collection.	166.42	168.43
Expenditure Per Pupil		
Total General Education Expenditures ÷ ADA <u>May use higher of</u> : Total General Education Expenditures or Expenditure per Pupil for MOE.	\$19,035	\$19,278

For more information, contact:

Sara (Barnes) McCullah Assistant Director School Finance (785) 296-4972 smccullah@ksde.org



Kansas State Department of Education 900 S.W. Jackson Street, Suite 356 Topeka, Kansas 66612-1212

(785) 296-3201

www.ksde.org

ITI F

(Revised 9-29-2023)

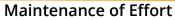
Maintenance of Effort

2023-2024 LOCAL CONSOLIDATED PLAN

The following are the USD's general education expenditures for Title I Maintenance of Effort. 2020-2021 expenditures are from the 2021-2022 USD budget and 2021-2022 expenditures are from the 2022-2023 USD budget.

D0111 Doniphan West Schools	2020-2021 Actuals	2021-2022 Actuals
General Fund (06) <u>Excludes:</u> all federal revenue (except PL 874), reimbursements, 460 repair of buildings, 700 property/equipment, 3300 community services, 4300 architectural and engineering services, and transfers (except Special Reserve Fund).	\$2,029,094	\$2,149,818
Supplemental General Fund (08) <u>Excludes:</u> reimbursements, 460 repair of buildings, 700 property/equipment, 3300 community services, 4300 architectural & engineering services & transfers.	\$796,962	\$831,997
Adult Education Fund (10) Excludes: federal aid & 700 property/equipment.	\$0	\$0
Preschool-Aged At-Risk (4 Year Olds) Fund (11) <u>Excludes:</u> federal aid, reimbursements & 700 property/equipment.	\$79,240	\$81,197
At Risk (K-12) Fund (13) <u>Excludes:</u> federal aid, reimbursements & 700 property/equipment.	\$233,584	\$256,195
Bilingual Education Fund (14) <u>Excludes:</u> federal aid & 700 property/equipment.	\$0	\$0
Virtual Education Fund (15) Excludes: 700 property/equipment.	\$0	\$0
Driver Training Fund (18) <u>Excludes:</u> 700 property/equipment.	\$788	\$2,032
Extraordinary School Program Fund (22) Excludes 700 property/equipment.	\$0	\$0
Food Service Fund (24) <u>Excludes:</u> student receipts, adult receipts, federal aid & 700 property/equipment.	\$9,865	\$1,994





D0111 Doniphan West Schools	2020-2021 Actuals	2021-2022 Actuals
Professional Development Fund (26) Excludes: federal aid & 700 property/equipment.	\$3,340	\$27,795
Parent Education Program Fund (28) Excludes federal aid and 700 property/equipment.	\$14,000	\$15,000
Summer School Fund (29) <u>Excludes:</u> federal aid, 700 property/equipment & 3300 community services.	\$0	\$0
Special Education Fund (30) <u>Excludes:</u> federal aid, 700 property/equipment & 3300 community services.	\$507,898	\$582,573
Career & Technical Education Fund (34) <u>Excludes:</u> federal aid, 700 property/equipment & 3300 community services.	\$116,274	\$129,430
Special Liability Expense Fund (42)	\$0	\$0
KPERS Special Retirement Contribution Fund (51)	\$364,553	\$375,884
Contingency Reserve Fund (53) <u>Excludes:</u> 460 repair of buildings, 700 property/equipment, 3300 community services & all transfers.	\$0	\$1,229
Activity Fund (56) Excludes all reimbursements and 700 property/equipment.	\$86,782	\$86,666
Total General Education Expenditures Sum of Funds 06-56 <u>May use higher of</u> : Total General Education Expenditures or ADA per Pupil for MOE.	\$4,242,380	\$4,541,810
Average Daily Attendance (ADA) Submitted to KIDS web application on EOYA collection.	298.66	355.71
Expenditure Per Pupil		
Total General Education Expenditures ÷ ADA <u>May use higher of</u> : Total General Education Expenditures or Expenditure per Pupil for MOE.	\$14,205	\$12,768

For more information, contact:

Sara (Barnes) McCullah Assistant Director School Finance (785) 296-4972 <u>smccullah@ksde.org</u>



Kansas State Department of Education 900 S.W. Jackson Street, Suite 356 Topeka, Kansas 66612-1212

(785) 296-3201

www.ksde.org

ITI F

(Revised 9-29-2023)

Maintenance of Effort

2023-2024 LOCAL CONSOLIDATED PLAN

The following are the USD's general education expenditures for Title I Maintenance of Effort. 2020-2021 expenditures are from the 2021-2022 USD budget and 2021-2022 expenditures are from the 2022-2023 USD budget.

D0112 Central Plains	2020-2021 Actuals	2021-2022 Actuals
General Fund (06) <u>Excludes:</u> all federal revenue (except PL 874), reimbursements, 460 repair of buildings, 700 property/equipment, 3300 community services, 4300 architectural and engineering services, and transfers (except Special Reserve Fund).	\$3,187,830	\$3,140,908
Supplemental General Fund (08) <u>Excludes:</u> reimbursements, 460 repair of buildings, 700 property/equipment, 3300 community services, 4300 architectural & engineering services & transfers.	\$1,038,655	\$1,016,566
Adult Education Fund (10) <u>Excludes:</u> federal aid & 700 property/equipment.	\$0	\$0
Preschool-Aged At-Risk (4 Year Olds) Fund (11) <u>Excludes:</u> federal aid, reimbursements & 700 property/equipment.	\$86,724	\$93,270
At Risk (K-12) Fund (13) <u>Excludes:</u> federal aid, reimbursements & 700 property/equipment.	\$305,737	\$477,482
Bilingual Education Fund (14) <u>Excludes:</u> federal aid & 700 property/equipment.	\$0	\$0
Virtual Education Fund (15) Excludes: 700 property/equipment.	\$1,495,186	\$1,706,513
Driver Training Fund (18) <u>Excludes:</u> 700 property/equipment.	\$4,945	\$5,992
Extraordinary School Program Fund (22) Excludes 700 property/equipment.	\$0	\$0
Food Service Fund (24) <u>Excludes:</u> student receipts, adult receipts, federal aid & 700 property/equipment.	\$3,513	\$0





D0112 Central Plains	2020-2021 Actuals	2021-2022 Actuals
Professional Development Fund (26) Excludes: federal aid & 700 property/equipment.	\$11,767	\$11,838
Parent Education Program Fund (28) Excludes federal aid and 700 property/equipment.	\$0	\$0
Summer School Fund (29) <u>Excludes:</u> federal aid, 700 property/equipment & 3300 community services.	\$0	\$0
Special Education Fund (30) <u>Excludes:</u> federal aid, 700 property/equipment & 3300 community services.	\$860,392	\$907,682
Career & Technical Education Fund (34) <u>Excludes:</u> federal aid, 700 property/equipment & 3300 community services.	\$209,213	\$216,513
Special Liability Expense Fund (42)	\$0	\$0
KPERS Special Retirement Contribution Fund (51)	\$495,051	\$545,027
Contingency Reserve Fund (53) <u>Excludes:</u> 460 repair of buildings, 700 property/equipment, 3300 community services & all transfers.	\$13,535	\$0
Activity Fund (56) Excludes all reimbursements and 700 property/equipment.	\$18,774	\$24,119
Total General Education Expenditures Sum of Funds 06-56 <u>May use higher of</u> : Total General Education Expenditures or ADA per Pupil for MOE.	\$7,731,322	\$8,145,910
Average Daily Attendance (ADA) Submitted to KIDS web application on EOYA collection.	695.61	864.23
Expenditure Per Pupil		
Total General Education Expenditures ÷ ADA <u>May use higher of:</u> Total General Education Expenditures or Expenditure per Pupil for MOE.	\$11,115	\$9,426

For more information, contact:

Sara (Barnes) McCullah Assistant Director School Finance (785) 296-4972 smccullah@ksde.org



Kansas State Department of Education 900 S.W. Jackson Street, Suite 356 Topeka, Kansas 66612-1212

(785) 296-3201

www.ksde.org

ITI F

(Revised 9-29-2023)

Maintenance of Effort

2023-2024 LOCAL CONSOLIDATED PLAN

The following are the USD's general education expenditures for Title I Maintenance of Effort. 2020-2021 expenditures are from the 2021-2022 USD budget and 2021-2022 expenditures are from the 2022-2023 USD budget.

D0113 Prairie Hills	2020-2021 Actuals	2021-2022 Actuals
General Fund (06) <u>Excludes:</u> all federal revenue (except PL 874), reimbursements, 460 repair of buildings, 700 property/equipment, 3300 community services, 4300 architectural and engineering services, and transfers (except Special Reserve Fund).	\$6,960,890	\$6,346,271
Supplemental General Fund (08) <u>Excludes:</u> reimbursements, 460 repair of buildings, 700 property/equipment, 3300 community services, 4300 architectural & engineering services & transfers.	\$1,068,714	\$1,603,291
Adult Education Fund (10) <u>Excludes:</u> federal aid & 700 property/equipment.	\$0	\$0
Preschool-Aged At-Risk (4 Year Olds) Fund (11) <u>Excludes:</u> federal aid, reimbursements & 700 property/equipment.	\$118,277	\$131,465
At Risk (K-12) Fund (13) <u>Excludes:</u> federal aid, reimbursements & 700 property/equipment.	\$507,282	\$850,457
Bilingual Education Fund (14) <u>Excludes:</u> federal aid & 700 property/equipment.	\$0	\$0
Virtual Education Fund (15) Excludes: 700 property/equipment.	\$0	\$3,500
Driver Training Fund (18) <u>Excludes:</u> 700 property/equipment.	\$13,811	\$14,170
Extraordinary School Program Fund (22) Excludes 700 property/equipment.	\$0	\$0
Food Service Fund (24) <u>Excludes:</u> student receipts, adult receipts, federal aid & 700 property/equipment.	\$0	\$0





Maintenance of Effort

2023-2024 LOCAL CONSOLIDATED PLAN

D0113 Prairie Hills	2020-2021 Actuals	2021-2022 Actuals
Professional Development Fund (26) Excludes: federal aid & 700 property/equipment.	\$50,475	\$51,628
Parent Education Program Fund (28) Excludes federal aid and 700 property/equipment.	\$0	\$0
Summer School Fund (29) <u>Excludes:</u> federal aid, 700 property/equipment & 3300 community services.	\$0	\$0
Special Education Fund (30) <u>Excludes:</u> federal aid, 700 property/equipment & 3300 community services.	\$1,260,401	\$1,282,022
Career & Technical Education Fund (34) <u>Excludes:</u> federal aid, 700 property/equipment & 3300 community services.	\$415,759	\$412,033
Special Liability Expense Fund (42)	\$0	\$0
KPERS Special Retirement Contribution Fund (51)	\$996,281	\$1,017,515
Contingency Reserve Fund (53) <u>Excludes:</u> 460 repair of buildings, 700 property/equipment, 3300 community services & all transfers.	\$36,237	\$302,997
Activity Fund (56) Excludes all reimbursements and 700 property/equipment.	\$142,517	\$244,404
Total General Education Expenditures Sum of Funds 06-56 <u>May use higher of</u> : Total General Education Expenditures or ADA per Pupil for MOE.	\$11,570,644	\$12,259,753
Average Daily Attendance (ADA) Submitted to KIDS web application on EOYA collection.	985.67	1,028.57
Expenditure Per Pupil		
Total General Education Expenditures ÷ ADA <u>May use higher of:</u> Total General Education Expenditures or Expenditure per Pupil for MOE.	\$11,739	\$11,919

For more information, contact:

Sara (Barnes) McCullah Assistant Director School Finance (785) 296-4972 smccullah@ksde.org



Kansas State Department of Education 900 S.W. Jackson Street, Suite 356 Topeka, Kansas 66612-1212

(785) 296-3201

www.ksde.org

ITI F

(Revised 9-29-2023)


Maintenance of Effort

2023-2024 LOCAL CONSOLIDATED PLAN

The following are the USD's general education expenditures for Title I Maintenance of Effort. 2020-2021 expenditures are from the 2021-2022 USD budget and 2021-2022 expenditures are from the 2022-2023 USD budget.

D0114 Riverside	2020-2021 Actuals	2021-2022 Actuals
General Fund (06) <u>Excludes:</u> all federal revenue (except PL 874), reimbursements, 460 repair of buildings, 700 property/equipment, 3300 community services, 4300 architectural and engineering services, and transfers (except Special Reserve Fund).	\$3,870,058	\$3,730,844
Supplemental General Fund (08) <u>Excludes:</u> reimbursements, 460 repair of buildings, 700 property/equipment, 3300 community services, 4300 architectural & engineering services & transfers.	\$593,852	\$629,465
Adult Education Fund (10) <u>Excludes:</u> federal aid & 700 property/equipment.	\$0	\$0
Preschool-Aged At-Risk (4 Year Olds) Fund (11) <u>Excludes:</u> federal aid, reimbursements & 700 property/equipment.	\$21,362	\$7,277
At Risk (K-12) Fund (13) <u>Excludes:</u> federal aid, reimbursements & 700 property/equipment.	\$620,865	\$787,426
Bilingual Education Fund (14) <u>Excludes:</u> federal aid & 700 property/equipment.	\$0	\$0
Virtual Education Fund (15) Excludes: 700 property/equipment.	\$42,300	\$58,773
Driver Training Fund (18) <u>Excludes:</u> 700 property/equipment.	\$20,055	\$12,338
Extraordinary School Program Fund (22) Excludes 700 property/equipment.	\$0	\$0
Food Service Fund (24) <u>Excludes:</u> student receipts, adult receipts, federal aid & 700 property/equipment.	\$0	\$0





D0114 Riverside	2020-2021 Actuals	2021-2022 Actuals
Professional Development Fund (26) Excludes: federal aid & 700 property/equipment.	\$6,056	\$1,033
Parent Education Program Fund (28) Excludes federal aid and 700 property/equipment.	\$0	\$0
Summer School Fund (29) <u>Excludes:</u> federal aid, 700 property/equipment & 3300 community services.	\$0	\$0
Special Education Fund (30) <u>Excludes:</u> federal aid, 700 property/equipment & 3300 community services.	\$964,325	\$1,049,333
Career & Technical Education Fund (34) <u>Excludes:</u> federal aid, 700 property/equipment & 3300 community services.	\$188,245	\$201,202
Special Liability Expense Fund (42)	\$0	\$0
KPERS Special Retirement Contribution Fund (51)	\$554,924	\$583,806
Contingency Reserve Fund (53) <u>Excludes:</u> 460 repair of buildings, 700 property/equipment, 3300 community services & all transfers.	\$17,606	\$80,780
Activity Fund (56) Excludes all reimbursements and 700 property/equipment.	\$47,946	\$192,009
Total General Education Expenditures Sum of Funds 06-56 <u>May use higher of</u> : Total General Education Expenditures or ADA per Pupil for MOE.	\$6,947,594	\$7,334,286
Average Daily Attendance (ADA) Submitted to KIDS web application on EOYA collection.	556.10	573.99
Expenditure Per Pupil		
Total General Education Expenditures ÷ ADA <u>May use higher of:</u> Total General Education Expenditures or Expenditure per Pupil for MOE.	\$12,493	\$12,778

For more information, contact:

Sara (Barnes) McCullah Assistant Director School Finance (785) 296-4972 <u>smccullah@ksde.org</u>



Kansas State Department of Education 900 S.W. Jackson Street, Suite 356 Topeka, Kansas 66612-1212

(785) 296-3201

www.ksde.org

ITI F

(Revised 9-29-2023)


Maintenance of Effort

2023-2024 LOCAL CONSOLIDATED PLAN

The following are the USD's general education expenditures for Title I Maintenance of Effort. 2020-2021 expenditures are from the 2021-2022 USD budget and 2021-2022 expenditures are from the 2022-2023 USD budget.

D0115 Nemaha Central Schools	2020-2021 Actuals	2021-2022 Actuals
General Fund (06) <u>Excludes:</u> all federal revenue (except PL 874), reimbursements, 460 repair of buildings, 700 property/equipment, 3300 community services, 4300 architectural and engineering services, and transfers (except Special Reserve Fund).	\$4,047,760	\$4,169,078
Supplemental General Fund (08) <u>Excludes:</u> reimbursements, 460 repair of buildings, 700 property/equipment, 3300 community services, 4300 architectural & engineering services & transfers.	\$915,071	\$1,042,814
Adult Education Fund (10) <u>Excludes:</u> federal aid & 700 property/equipment.	\$0	\$0
Preschool-Aged At-Risk (4 Year Olds) Fund (11) <u>Excludes:</u> federal aid, reimbursements & 700 property/equipment.	\$76,118	\$79,729
At Risk (K-12) Fund (13) <u>Excludes:</u> federal aid, reimbursements & 700 property/equipment.	\$230,765	\$464,830
Bilingual Education Fund (14) <u>Excludes:</u> federal aid & 700 property/equipment.	\$0	\$6,938
Virtual Education Fund (15) Excludes: 700 property/equipment.	\$0	\$0
Driver Training Fund (18) <u>Excludes:</u> 700 property/equipment.	\$16,587	\$7,095
Extraordinary School Program Fund (22) Excludes 700 property/equipment.	\$0	\$0
Food Service Fund (24) <u>Excludes:</u> student receipts, adult receipts, federal aid & 700 property/equipment.	\$908	\$0





D0115 Nemaha Central Schools	2020-2021 Actuals	2021-2022 Actuals
Professional Development Fund (26) Excludes: federal aid & 700 property/equipment.	\$14,296	\$15,972
Parent Education Program Fund (28) Excludes federal aid and 700 property/equipment.	\$0	\$0
Summer School Fund (29) <u>Excludes:</u> federal aid, 700 property/equipment & 3300 community services.	\$0	\$1,976
Special Education Fund (30) <u>Excludes:</u> federal aid, 700 property/equipment & 3300 community services.	\$750,603	\$769,328
Career & Technical Education Fund (34) <u>Excludes:</u> federal aid, 700 property/equipment & 3300 community services.	\$312,707	\$253,171
Special Liability Expense Fund (42)	\$0	\$0
KPERS Special Retirement Contribution Fund (51)	\$711,784	\$768,850
Contingency Reserve Fund (53) <u>Excludes:</u> 460 repair of buildings, 700 property/equipment, 3300 community services & all transfers.	\$0	\$0
Activity Fund (56) Excludes all reimbursements and 700 property/equipment.	\$264,400	\$229,215
Total General Education Expenditures Sum of Funds 06-56 <u>May use higher of</u> : Total General Education Expenditures or ADA per Pupil for MOE.	\$7,340,999	\$7,808,996
Average Daily Attendance (ADA) Submitted to KIDS web application on EOYA collection.	621.02	656.31
Expenditure Per Pupil		
Total General Education Expenditures ÷ ADA <u>May use higher of</u> : Total General Education Expenditures or Expenditure per Pupil for MOE.	\$11,821	\$11,898

For more information, contact:

Sara (Barnes) McCullah Assistant Director School Finance (785) 296-4972 <u>smccullah@ksde.org</u>



Kansas State Department of Education 900 S.W. Jackson Street, Suite 356 Topeka, Kansas 66612-1212

(785) 296-3201

www.ksde.org

ITI F

(Revised 9-29-2023)

Maintenance of Effort

2023-2024 LOCAL CONSOLIDATED PLAN

The following are the USD's general education expenditures for Title I Maintenance of Effort. 2020-2021 expenditures are from the 2021-2022 USD budget and 2021-2022 expenditures are from the 2022-2023 USD budget.

D0200 Greeley County	2020-2021 Actuals	2021-2022 Actuals
General Fund (06) <u>Excludes:</u> all federal revenue (except PL 874), reimbursements, 460 repair of buildings, 700 property/equipment, 3300 community services, 4300 architectural and engineering services, and transfers (except Special Reserve Fund).	\$1,673,418	\$1,715,926
Supplemental General Fund (08) <u>Excludes:</u> reimbursements, 460 repair of buildings, 700 property/equipment, 3300 community services, 4300 architectural & engineering services & transfers.	\$330,216	\$307,719
Adult Education Fund (10) <u>Excludes:</u> federal aid & 700 property/equipment.	\$0	\$0
Preschool-Aged At-Risk (4 Year Olds) Fund (11) <u>Excludes:</u> federal aid, reimbursements & 700 property/equipment.	\$41,843	\$42,994
At Risk (K-12) Fund (13) <u>Excludes:</u> federal aid, reimbursements & 700 property/equipment.	\$231,069	\$313,750
Bilingual Education Fund (14) <u>Excludes:</u> federal aid & 700 property/equipment.	\$74,774	\$73,736
Virtual Education Fund (15) Excludes: 700 property/equipment.	\$0	\$0
Driver Training Fund (18) <u>Excludes:</u> 700 property/equipment.	\$5,206	\$3,763
Extraordinary School Program Fund (22) Excludes 700 property/equipment.	\$0	\$0
Food Service Fund (24) <u>Excludes:</u> student receipts, adult receipts, federal aid & 700 property/equipment.	\$54,457	\$0





D0200 Greeley County	2020-2021 Actuals	2021-2022 Actuals
Professional Development Fund (26) Excludes: federal aid & 700 property/equipment.	\$13,029	\$7,501
Parent Education Program Fund (28) Excludes federal aid and 700 property/equipment.	\$0	\$0
Summer School Fund (29) <u>Excludes:</u> federal aid, 700 property/equipment & 3300 community services.	\$0	\$0
Special Education Fund (30) <u>Excludes:</u> federal aid, 700 property/equipment & 3300 community services.	\$266,115	\$243,860
Career & Technical Education Fund (34) <u>Excludes:</u> federal aid, 700 property/equipment & 3300 community services.	\$52,841	\$56,775
Special Liability Expense Fund (42)	\$0	\$0
KPERS Special Retirement Contribution Fund (51)	\$240,733	\$248,494
Contingency Reserve Fund (53) <u>Excludes:</u> 460 repair of buildings, 700 property/equipment, 3300 community services & all transfers.	\$0	\$0
Activity Fund (56) Excludes all reimbursements and 700 property/equipment.	\$18,335	\$29,341
Total General Education Expenditures Sum of Funds 06-56 <u>May use higher of</u> : Total General Education Expenditures or ADA per Pupil for MOE.	\$3,002,036	\$3,043,859
Average Daily Attendance (ADA) Submitted to KIDS web application on EOYA collection.	316.96	192.31
Expenditure Per Pupil		
Total General Education Expenditures ÷ ADA <u>May use higher of</u> : Total General Education Expenditures or Expenditure per Pupil for MOE.	\$9,471	\$15,828

For more information, contact:

Sara (Barnes) McCullah Assistant Director School Finance (785) 296-4972 <u>smccullah@ksde.org</u>



Kansas State Department of Education 900 S.W. Jackson Street, Suite 356 Topeka, Kansas 66612-1212

(785) 296-3201

www.ksde.org

ITI F

(Revised 9-29-2023)

Maintenance of Effort

2023-2024 LOCAL CONSOLIDATED PLAN

The following are the USD's general education expenditures for Title I Maintenance of Effort. 2020-2021 expenditures are from the 2021-2022 USD budget and 2021-2022 expenditures are from the 2022-2023 USD budget.

D0202 Turner-Kansas City	2020-2021 Actuals	2021-2022 Actuals
General Fund (06) <u>Excludes:</u> all federal revenue (except PL 874), reimbursements, 460 repair of buildings, 700 property/equipment, 3300 community services, 4300 architectural and engineering services, and transfers (except Special Reserve Fund).	\$16,079,116	\$16,362,936
Supplemental General Fund (08) <u>Excludes:</u> reimbursements, 460 repair of buildings, 700 property/equipment, 3300 community services, 4300 architectural & engineering services & transfers.	\$5,583,887	\$5,078,978
Adult Education Fund (10) Excludes: federal aid & 700 property/equipment.	\$0	\$0
Preschool-Aged At-Risk (4 Year Olds) Fund (11) <u>Excludes:</u> federal aid, reimbursements & 700 property/equipment.	\$182,031	\$179,600
At Risk (K-12) Fund (13) <u>Excludes:</u> federal aid, reimbursements & 700 property/equipment.	\$6,391,355	\$7,624,819
Bilingual Education Fund (14) <u>Excludes:</u> federal aid & 700 property/equipment.	\$720,645	\$752,204
Virtual Education Fund (15) Excludes: 700 property/equipment.	\$71,400	\$54,600
Driver Training Fund (18) <u>Excludes:</u> 700 property/equipment.	\$0	\$0
Extraordinary School Program Fund (22) Excludes 700 property/equipment.	\$0	\$0
Food Service Fund (24) <u>Excludes:</u> student receipts, adult receipts, federal aid & 700 property/equipment.	\$134,783	\$0





D0202 Turner-Kansas City	2020-2021 Actuals	2021-2022 Actuals
Professional Development Fund (26) Excludes: federal aid & 700 property/equipment.	\$18,383	\$3,280
Parent Education Program Fund (28) Excludes federal aid and 700 property/equipment.	\$167,624	\$73,224
Summer School Fund (29) <u>Excludes:</u> federal aid, 700 property/equipment & 3300 community services.	\$0	\$0
Special Education Fund (30) <u>Excludes:</u> federal aid, 700 property/equipment & 3300 community services.	\$5,373,966	\$5,298,422
Career & Technical Education Fund (34) <u>Excludes:</u> federal aid, 700 property/equipment & 3300 community services.	\$709,312	\$777,162
Special Liability Expense Fund (42)	\$0	\$0
KPERS Special Retirement Contribution Fund (51)	\$4,153,096	\$4,180,073
Contingency Reserve Fund (53) <u>Excludes:</u> 460 repair of buildings, 700 property/equipment, 3300 community services & all transfers.	\$74,214	\$0
Activity Fund (56) Excludes all reimbursements and 700 property/equipment.	\$250,901	\$378,055
Total General Education Expenditures Sum of Funds 06-56 <u>May use higher of</u> : Total General Education Expenditures or ADA per Pupil for MOE.	\$39,910,713	\$40,763,353
Average Daily Attendance (ADA) Submitted to KIDS web application on EOYA collection.	3,428.19	3,341.73
Expenditure Per Pupil		
Total General Education Expenditures ÷ ADA <u>May use higher of</u> : Total General Education Expenditures or Expenditure per Pupil for MOE.	\$11,642	\$12,198

For more information, contact:

Sara (Barnes) McCullah Assistant Director School Finance (785) 296-4972 <u>smccullah@ksde.org</u>



Kansas State Department of Education 900 S.W. Jackson Street, Suite 356 Topeka, Kansas 66612-1212

(785) 296-3201

www.ksde.org

ITI F

(Revised 9-29-2023)

Maintenance of Effort

2023-2024 LOCAL CONSOLIDATED PLAN

The following are the USD's general education expenditures for Title I Maintenance of Effort. 2020-2021 expenditures are from the 2021-2022 USD budget and 2021-2022 expenditures are from the 2022-2023 USD budget.

D0203 Piper-Kansas City	2020-2021 Actuals	2021-2022 Actuals
General Fund (06) <u>Excludes:</u> all federal revenue (except PL 874), reimbursements, 460 repair of buildings, 700 property/equipment, 3300 community services, 4300 architectural and engineering services, and transfers (except Special Reserve Fund).	\$10,833,243	\$12,126,820
Supplemental General Fund (08) <u>Excludes:</u> reimbursements, 460 repair of buildings, 700 property/equipment, 3300 community services, 4300 architectural & engineering services & transfers.	\$4,459,816	\$4,869,162
Adult Education Fund (10) <u>Excludes:</u> federal aid & 700 property/equipment.	\$0	\$0
Preschool-Aged At-Risk (4 Year Olds) Fund (11) <u>Excludes:</u> federal aid, reimbursements & 700 property/equipment.	\$207,542	\$170,113
At Risk (K-12) Fund (13) <u>Excludes:</u> federal aid, reimbursements & 700 property/equipment.	\$815,645	\$857,336
Bilingual Education Fund (14) <u>Excludes:</u> federal aid & 700 property/equipment.	\$125,454	\$148,875
Virtual Education Fund (15) Excludes: 700 property/equipment.	\$61,101	\$89,202
Driver Training Fund (18) <u>Excludes:</u> 700 property/equipment.	\$0	\$0
Extraordinary School Program Fund (22) Excludes 700 property/equipment.	\$0	\$0
Food Service Fund (24) <u>Excludes:</u> student receipts, adult receipts, federal aid & 700 property/equipment.	\$59,588	\$0





D0203 Piper-Kansas City	2020-2021 Actuals	2021-2022 Actuals
Professional Development Fund (26) Excludes: federal aid & 700 property/equipment.	\$23,793	\$31,352
Parent Education Program Fund (28) Excludes federal aid and 700 property/equipment.	\$0	\$0
Summer School Fund (29) <u>Excludes:</u> federal aid, 700 property/equipment & 3300 community services.	\$107	\$0
Special Education Fund (30) <u>Excludes:</u> federal aid, 700 property/equipment & 3300 community services.	\$3,949,518	\$3,874,200
Career & Technical Education Fund (34) <u>Excludes:</u> federal aid, 700 property/equipment & 3300 community services.	\$583,950	\$781,036
Special Liability Expense Fund (42)	\$0	\$0
KPERS Special Retirement Contribution Fund (51)	\$1,962,810	\$2,257,557
Contingency Reserve Fund (53) <u>Excludes:</u> 460 repair of buildings, 700 property/equipment, 3300 community services & all transfers.	\$0	\$0
Activity Fund (56) Excludes all reimbursements and 700 property/equipment.	\$197,625	\$591,573
Total General Education Expenditures Sum of Funds 06-56 <u>May use higher of</u> : Total General Education Expenditures or ADA per Pupil for MOE.	\$23,280,192	\$25,797,226
Average Daily Attendance (ADA) Submitted to KIDS web application on EOYA collection.	2,333.25	2,471.95
Expenditure Per Pupil Total General Education Expenditures ÷ ADA <u>May use higher of</u> : Total General Education Expenditures or Expenditure per Pupil for MOE.	\$9,978	\$10,436

For more information, contact:

Sara (Barnes) McCullah Assistant Director School Finance (785) 296-4972 <u>smccullah@ksde.org</u>



Kansas State Department of Education 900 S.W. Jackson Street, Suite 356 Topeka, Kansas 66612-1212

(785) 296-3201

www.ksde.org

ITI F

(Revised 9-29-2023)

Maintenance of Effort

2023-2024 LOCAL CONSOLIDATED PLAN

The following are the USD's general education expenditures for Title I Maintenance of Effort. 2020-2021 expenditures are from the 2021-2022 USD budget and 2021-2022 expenditures are from the 2022-2023 USD budget.

D0204 Bonner Springs	2020-2021 Actuals	2021-2022 Actuals
General Fund (06) <u>Excludes:</u> all federal revenue (except PL 874), reimbursements, 460 repair of buildings, 700 property/equipment, 3300 community services, 4300 architectural and engineering services, and transfers (except Special Reserve Fund).	\$11,518,309	\$11,589,728
Supplemental General Fund (08) <u>Excludes:</u> reimbursements, 460 repair of buildings, 700 property/equipment, 3300 community services, 4300 architectural & engineering services & transfers.	\$4,072,248	\$4,488,300
Adult Education Fund (10) <u>Excludes:</u> federal aid & 700 property/equipment.	\$0	\$0
Preschool-Aged At-Risk (4 Year Olds) Fund (11) Excludes: federal aid, reimbursements & 700 property/equipment.	\$168,082	\$190,240
At Risk (K-12) Fund (13) <u>Excludes:</u> federal aid, reimbursements & 700 property/equipment.	\$2,747,043	\$2,776,415
Bilingual Education Fund (14) <u>Excludes:</u> federal aid & 700 property/equipment.	\$128,529	\$137,549
Virtual Education Fund (15) Excludes: 700 property/equipment.	\$126,744	\$205,610
Driver Training Fund (18) <u>Excludes:</u> 700 property/equipment.	\$34,107	\$17,751
Extraordinary School Program Fund (22) Excludes 700 property/equipment.	\$437,954	\$461,699
Food Service Fund (24) <u>Excludes:</u> student receipts, adult receipts, federal aid & 700 property/equipment.	\$0	\$0





D0204 Bonner Springs	2020-2021 Actuals	2021-2022 Actuals
Professional Development Fund (26) <u>Excludes:</u> federal aid & 700 property/equipment.	\$14,685	\$15,130
Parent Education Program Fund (28) Excludes federal aid and 700 property/equipment.	\$67,907	\$69,343
Summer School Fund (29) <u>Excludes:</u> federal aid, 700 property/equipment & 3300 community services.	\$2,701	\$0
Special Education Fund (30) <u>Excludes:</u> federal aid, 700 property/equipment & 3300 community services.	\$4,961,066	\$4,679,962
Career & Technical Education Fund (34) <u>Excludes:</u> federal aid, 700 property/equipment & 3300 community services.	\$821,901	\$799,210
Special Liability Expense Fund (42)	\$0	\$0
KPERS Special Retirement Contribution Fund (51)	\$2,804,628	\$3,069,982
Contingency Reserve Fund (53) <u>Excludes:</u> 460 repair of buildings, 700 property/equipment, 3300 community services & all transfers.	\$19,270	\$15,503
Activity Fund (56) Excludes all reimbursements and 700 property/equipment.	\$229,258	\$387,323
Total General Education Expenditures Sum of Funds 06-56 <u>May use higher of</u> : Total General Education Expenditures or ADA per Pupil for MOE.	\$28,154,432	\$28,903,745
Average Daily Attendance (ADA) Submitted to KIDS web application on EOYA collection.	2,068.06	2,092.53
Expenditure Per Pupil		
Total General Education Expenditures ÷ ADA <u>May use higher of</u> : Total General Education Expenditures or Expenditure per Pupil for MOE.	\$13,614	\$13,813

For more information, contact:

Sara (Barnes) McCullah Assistant Director School Finance (785) 296-4972 <u>smccullah@ksde.org</u>



Kansas State Department of Education 900 S.W. Jackson Street, Suite 356 Topeka, Kansas 66612-1212

(785) 296-3201

www.ksde.org

ITI F

(Revised 9-29-2023)

Maintenance of Effort

2023-2024 LOCAL CONSOLIDATED PLAN

The following are the USD's general education expenditures for Title I Maintenance of Effort. 2020-2021 expenditures are from the 2021-2022 USD budget and 2021-2022 expenditures are from the 2022-2023 USD budget.

D0205 Bluestem	2020-2021 Actuals	2021-2022 Actuals
General Fund (06) <u>Excludes:</u> all federal revenue (except PL 874), reimbursements, 460 repair of buildings, 700 property/equipment, 3300 community services, 4300 architectural and engineering services, and transfers (except Special Reserve Fund).	\$3,861,975	\$3,214,307
Supplemental General Fund (08) <u>Excludes:</u> reimbursements, 460 repair of buildings, 700 property/equipment, 3300 community services, 4300 architectural & engineering services & transfers.	\$707,371	\$1,303,728
Adult Education Fund (10) <u>Excludes:</u> federal aid & 700 property/equipment.	\$0	\$0
Preschool-Aged At-Risk (4 Year Olds) Fund (11) <u>Excludes:</u> federal aid, reimbursements & 700 property/equipment.	\$0	\$0
At Risk (K-12) Fund (13) <u>Excludes:</u> federal aid, reimbursements & 700 property/equipment.	\$360,494	\$491,089
Bilingual Education Fund (14) <u>Excludes:</u> federal aid & 700 property/equipment.	\$960	\$0
Virtual Education Fund (15) Excludes: 700 property/equipment.	\$0	\$0
Driver Training Fund (18) <u>Excludes:</u> 700 property/equipment.	\$8,863	\$6,221
Extraordinary School Program Fund (22) Excludes 700 property/equipment.	\$0	\$0
Food Service Fund (24) <u>Excludes:</u> student receipts, adult receipts, federal aid & 700 property/equipment.	\$0	\$0





D0205 Bluestem	2020-2021 Actuals	2021-2022 Actuals
Professional Development Fund (26) Excludes: federal aid & 700 property/equipment.	\$16,785	\$0
Parent Education Program Fund (28) Excludes federal aid and 700 property/equipment.	\$0	\$0
Summer School Fund (29) <u>Excludes:</u> federal aid, 700 property/equipment & 3300 community services.	\$0	\$0
Special Education Fund (30) <u>Excludes:</u> federal aid, 700 property/equipment & 3300 community services.	\$844,250	\$855,228
Career & Technical Education Fund (34) <u>Excludes:</u> federal aid, 700 property/equipment & 3300 community services.	\$66,929	\$69,000
Special Liability Expense Fund (42)	\$0	\$0
KPERS Special Retirement Contribution Fund (51)	\$502,569	\$526,742
Contingency Reserve Fund (53) <u>Excludes:</u> 460 repair of buildings, 700 property/equipment, 3300 community services & all transfers.	\$69,326	\$71,796
Activity Fund (56) Excludes all reimbursements and 700 property/equipment.	\$43,100	\$45,000
Total General Education Expenditures Sum of Funds 06-56 <u>May use higher of</u> : Total General Education Expenditures or ADA per Pupil for MOE.	\$6,482,622	\$6,583,111
Average Daily Attendance (ADA) Submitted to KIDS web application on EOYA collection.	449.83	477.37
Expenditure Per Pupil		
Total General Education Expenditures ÷ ADA <u>May use higher of</u> : Total General Education Expenditures or Expenditure per Pupil for MOE.	\$14,411	\$13,790

For more information, contact:

Sara (Barnes) McCullah Assistant Director School Finance (785) 296-4972 <u>smccullah@ksde.org</u>



Kansas State Department of Education 900 S.W. Jackson Street, Suite 356 Topeka, Kansas 66612-1212

(785) 296-3201

www.ksde.org

ITI F

(Revised 9-29-2023)

Maintenance of Effort

2023-2024 LOCAL CONSOLIDATED PLAN

The following are the USD's general education expenditures for Title I Maintenance of Effort. 2020-2021 expenditures are from the 2021-2022 USD budget and 2021-2022 expenditures are from the 2022-2023 USD budget.

D0206 Remington-Whitewater	2020-2021 Actuals	2021-2022 Actuals
General Fund (06) <u>Excludes:</u> all federal revenue (except PL 874), reimbursements, 460 repair of buildings, 700 property/equipment, 3300 community services, 4300 architectural and engineering services, and transfers (except Special Reserve Fund).	\$3,265,817	\$3,305,646
Supplemental General Fund (08) <u>Excludes:</u> reimbursements, 460 repair of buildings, 700 property/equipment, 3300 community services, 4300 architectural & engineering services & transfers.	\$1,301,017	\$1,220,599
Adult Education Fund (10) <u>Excludes:</u> federal aid & 700 property/equipment.	\$0	\$0
Preschool-Aged At-Risk (4 Year Olds) Fund (11) <u>Excludes:</u> federal aid, reimbursements & 700 property/equipment.	\$70,937	\$52,592
At Risk (K-12) Fund (13) <u>Excludes:</u> federal aid, reimbursements & 700 property/equipment.	\$340,439	\$363,020
Bilingual Education Fund (14) <u>Excludes:</u> federal aid & 700 property/equipment.	\$16,573	\$17,827
Virtual Education Fund (15) <u>Excludes:</u> 700 property/equipment.	\$0	\$0
Driver Training Fund (18) <u>Excludes:</u> 700 property/equipment.	\$0	\$0
Extraordinary School Program Fund (22) Excludes 700 property/equipment.	\$0	\$0
Food Service Fund (24) <u>Excludes:</u> student receipts, adult receipts, federal aid & 700 property/equipment.	\$23,128	\$0





D0206 Remington-Whitewater	2020-2021 Actuals	2021-2022 Actuals
Professional Development Fund (26) Excludes: federal aid & 700 property/equipment.	\$9,628	\$16,123
Parent Education Program Fund (28) Excludes federal aid and 700 property/equipment.	\$0	\$0
Summer School Fund (29) <u>Excludes:</u> federal aid, 700 property/equipment & 3300 community services.	\$0	\$0
Special Education Fund (30) <u>Excludes:</u> federal aid, 700 property/equipment & 3300 community services.	\$814,434	\$725,593
Career & Technical Education Fund (34) <u>Excludes:</u> federal aid, 700 property/equipment & 3300 community services.	\$58,993	\$51,037
Special Liability Expense Fund (42)	\$0	\$0
KPERS Special Retirement Contribution Fund (51)	\$511,974	\$537,445
Contingency Reserve Fund (53) <u>Excludes:</u> 460 repair of buildings, 700 property/equipment, 3300 community services & all transfers.	\$0	\$0
Activity Fund (56) Excludes all reimbursements and 700 property/equipment.	\$69,894	\$166,360
Total General Education Expenditures Sum of Funds 06-56 <u>May use higher of</u> : Total General Education Expenditures or ADA per Pupil for MOE.	\$6,482,834	\$6,456,242
Average Daily Attendance (ADA) Submitted to KIDS web application on EOYA collection.	445.65	431.79
Expenditure Per Pupil		
Total General Education Expenditures ÷ ADA <u>May use higher of</u> : Total General Education Expenditures or Expenditure per Pupil for MOE.	\$14,547	\$14,952

For more information, contact:

Sara (Barnes) McCullah Assistant Director School Finance (785) 296-4972 smccullah@ksde.org



Kansas State Department of Education 900 S.W. Jackson Street, Suite 356 Topeka, Kansas 66612-1212

(785) 296-3201

www.ksde.org

ITI F

(Revised 9-29-2023)


Maintenance of Effort

2023-2024 LOCAL CONSOLIDATED PLAN

The following are the USD's general education expenditures for Title I Maintenance of Effort. 2020-2021 expenditures are from the 2021-2022 USD budget and 2021-2022 expenditures are from the 2022-2023 USD budget.

D0207 Ft Leavenworth	2020-2021 Actuals	2021-2022 Actuals
General Fund (06) <u>Excludes:</u> all federal revenue (except PL 874), reimbursements, 460 repair of buildings, 700 property/equipment, 3300 community services, 4300 architectural and engineering services, and transfers (except Special Reserve Fund).	\$8,097,579	\$8,053,563
Supplemental General Fund (08) <u>Excludes:</u> reimbursements, 460 repair of buildings, 700 property/equipment, 3300 community services, 4300 architectural & engineering services & transfers.	\$3,028,152	\$2,957,482
Adult Education Fund (10) <u>Excludes:</u> federal aid & 700 property/equipment.	\$0	\$0
Preschool-Aged At-Risk (4 Year Olds) Fund (11) <u>Excludes:</u> federal aid, reimbursements & 700 property/equipment.	\$0	\$0
At Risk (K-12) Fund (13) <u>Excludes:</u> federal aid, reimbursements & 700 property/equipment.	\$0	\$146,616
Bilingual Education Fund (14) <u>Excludes:</u> federal aid & 700 property/equipment.	\$88,950	\$0
Virtual Education Fund (15) Excludes: 700 property/equipment.	\$0	\$0
Driver Training Fund (18) <u>Excludes:</u> 700 property/equipment.	\$0	\$0
Extraordinary School Program Fund (22) Excludes 700 property/equipment.	\$0	\$0
Food Service Fund (24) <u>Excludes:</u> student receipts, adult receipts, federal aid & 700 property/equipment.	\$0	\$0





D0207 Ft Leavenworth	2020-2021 Actuals	2021-2022 Actuals
Professional Development Fund (26) <u>Excludes:</u> federal aid & 700 property/equipment.	\$253,219	\$262,068
Parent Education Program Fund (28) Excludes federal aid and 700 property/equipment.	\$40,000	\$0
Summer School Fund (29) <u>Excludes:</u> federal aid, 700 property/equipment & 3300 community services.	\$0	\$0
Special Education Fund (30) <u>Excludes:</u> federal aid, 700 property/equipment & 3300 community services.	\$1,339,298	\$1,424,625
Career & Technical Education Fund (34) <u>Excludes:</u> federal aid, 700 property/equipment & 3300 community services.	\$0	\$0
Special Liability Expense Fund (42)	\$0	\$0
KPERS Special Retirement Contribution Fund (51)	\$1,832,473	\$1,805,643
Contingency Reserve Fund (53) <u>Excludes:</u> 460 repair of buildings, 700 property/equipment, 3300 community services & all transfers.	\$290,124	\$328,928
Activity Fund (56) Excludes all reimbursements and 700 property/equipment.	\$17,236	\$56,351
Total General Education Expenditures Sum of Funds 06-56 <u>May use higher of</u> : Total General Education Expenditures or ADA per Pupil for MOE.	\$14,987,031	\$15,035,276
Average Daily Attendance (ADA) Submitted to KIDS web application on EOYA collection.	1,335.84	1,448.27
Expenditure Per Pupil		
Total General Education Expenditures ÷ ADA <u>May use higher of</u> : Total General Education Expenditures or Expenditure per Pupil for MOE.	\$11,219	\$10,382

For more information, contact:

Sara (Barnes) McCullah Assistant Director School Finance (785) 296-4972 <u>smccullah@ksde.org</u>



Kansas State Department of Education 900 S.W. Jackson Street, Suite 356 Topeka, Kansas 66612-1212

(785) 296-3201

www.ksde.org

ITI F

(Revised 9-29-2023)

Maintenance of Effort

2023-2024 LOCAL CONSOLIDATED PLAN

The following are the USD's general education expenditures for Title I Maintenance of Effort. 2020-2021 expenditures are from the 2021-2022 USD budget and 2021-2022 expenditures are from the 2022-2023 USD budget.

D0208 Wakeeney	2020-2021 Actuals	2021-2022 Actuals
General Fund (06) <u>Excludes:</u> all federal revenue (except PL 874), reimbursements, 460 repair of buildings, 700 property/equipment, 3300 community services, 4300 architectural and engineering services, and transfers (except Special Reserve Fund).	\$2,587,344	\$2,512,059
Supplemental General Fund (08) <u>Excludes:</u> reimbursements, 460 repair of buildings, 700 property/equipment, 3300 community services, 4300 architectural & engineering services & transfers.	\$888,900	\$893,262
Adult Education Fund (10) <u>Excludes:</u> federal aid & 700 property/equipment.	\$0	\$0
Preschool-Aged At-Risk (4 Year Olds) Fund (11) <u>Excludes:</u> federal aid, reimbursements & 700 property/equipment.	\$0	\$0
At Risk (K-12) Fund (13) <u>Excludes:</u> federal aid, reimbursements & 700 property/equipment.	\$144,052	\$211,600
Bilingual Education Fund (14) <u>Excludes:</u> federal aid & 700 property/equipment.	\$0	\$0
Virtual Education Fund (15) Excludes: 700 property/equipment.	\$0	\$0
Driver Training Fund (18) <u>Excludes:</u> 700 property/equipment.	\$1,369	\$3,235
Extraordinary School Program Fund (22) Excludes 700 property/equipment.	\$0	\$0
Food Service Fund (24) <u>Excludes:</u> student receipts, adult receipts, federal aid & 700 property/equipment.	\$17	\$0





D0208 Wakeeney	2020-2021 Actuals	2021-2022 Actuals
Professional Development Fund (26) Excludes: federal aid & 700 property/equipment.	\$0	\$0
Parent Education Program Fund (28) Excludes federal aid and 700 property/equipment.	\$0	\$0
Summer School Fund (29) <u>Excludes:</u> federal aid, 700 property/equipment & 3300 community services.	\$0	\$0
Special Education Fund (30) <u>Excludes:</u> federal aid, 700 property/equipment & 3300 community services.	\$784,790	\$858,795
Career & Technical Education Fund (34) <u>Excludes:</u> federal aid, 700 property/equipment & 3300 community services.	\$108,886	\$114,326
Special Liability Expense Fund (42)	\$0	\$0
KPERS Special Retirement Contribution Fund (51)	\$405,628	\$418,342
Contingency Reserve Fund (53) <u>Excludes:</u> 460 repair of buildings, 700 property/equipment, 3300 community services & all transfers.	\$0	\$0
Activity Fund (56) Excludes all reimbursements and 700 property/equipment.	\$31,491	\$40,385
Total General Education Expenditures Sum of Funds 06-56 <u>May use higher of</u> : Total General Education Expenditures or ADA per Pupil for MOE.	\$4,952,477	\$5,052,004
Average Daily Attendance (ADA) Submitted to KIDS web application on EOYA collection.	350.99	361.26
Expenditure Per Pupil		
Total General Education Expenditures ÷ ADA <u>May use higher of:</u> Total General Education Expenditures or Expenditure per Pupil for MOE.	\$14,110	\$13,984

For more information, contact:

Sara (Barnes) McCullah Assistant Director School Finance (785) 296-4972 <u>smccullah@ksde.org</u>



Kansas State Department of Education 900 S.W. Jackson Street, Suite 356 Topeka, Kansas 66612-1212

(785) 296-3201

www.ksde.org

ITI F

(Revised 9-29-2023)

Maintenance of Effort

2023-2024 LOCAL CONSOLIDATED PLAN

The following are the USD's general education expenditures for Title I Maintenance of Effort. 2020-2021 expenditures are from the 2021-2022 USD budget and 2021-2022 expenditures are from the 2022-2023 USD budget.

D0209 Moscow Public Schools	2020-2021 Actuals	2021-2022 Actuals
General Fund (06) <u>Excludes:</u> all federal revenue (except PL 874), reimbursements, 460 repair of buildings, 700 property/equipment, 3300 community services, 4300 architectural and engineering services, and transfers (except Special Reserve Fund).	\$1,220,691	\$1,273,035
Supplemental General Fund (08) <u>Excludes:</u> reimbursements, 460 repair of buildings, 700 property/equipment, 3300 community services, 4300 architectural & engineering services & transfers.	\$551,618	\$523,145
Adult Education Fund (10) <u>Excludes:</u> federal aid & 700 property/equipment.	\$0	\$0
Preschool-Aged At-Risk (4 Year Olds) Fund (11) <u>Excludes:</u> federal aid, reimbursements & 700 property/equipment.	\$13,707	\$9,412
At Risk (K-12) Fund (13) <u>Excludes:</u> federal aid, reimbursements & 700 property/equipment.	\$171,795	\$105,885
Bilingual Education Fund (14) <u>Excludes:</u> federal aid & 700 property/equipment.	\$50,716	\$44,236
Virtual Education Fund (15) Excludes: 700 property/equipment.	\$0	\$0
Driver Training Fund (18) <u>Excludes:</u> 700 property/equipment.	\$4,338	\$4,514
Extraordinary School Program Fund (22) Excludes 700 property/equipment.	\$0	\$0
Food Service Fund (24) <u>Excludes:</u> student receipts, adult receipts, federal aid & 700 property/equipment.	\$81,639	\$92,877





D0209 Moscow Public Schools	2020-2021 Actuals	2021-2022 Actuals
Professional Development Fund (26) <u>Excludes:</u> federal aid & 700 property/equipment.	\$327	\$700
Parent Education Program Fund (28) Excludes federal aid and 700 property/equipment.	\$0	\$0
Summer School Fund (29) <u>Excludes:</u> federal aid, 700 property/equipment & 3300 community services.	\$0	\$0
Special Education Fund (30) <u>Excludes:</u> federal aid, 700 property/equipment & 3300 community services.	\$180,781	\$164,440
Career & Technical Education Fund (34) <u>Excludes:</u> federal aid, 700 property/equipment & 3300 community services.	\$0	\$0
Special Liability Expense Fund (42)	\$0	\$0
KPERS Special Retirement Contribution Fund (51)	\$215,523	\$220,750
Contingency Reserve Fund (53) <u>Excludes:</u> 460 repair of buildings, 700 property/equipment, 3300 community services & all transfers.	\$0	\$0
Activity Fund (56) Excludes all reimbursements and 700 property/equipment.	\$11,674	\$15,316
Total General Education Expenditures Sum of Funds 06-56 <u>May use higher of</u> : Total General Education Expenditures or ADA per Pupil for MOE.	\$2,502,809	\$2,454,310
Average Daily Attendance (ADA) Submitted to KIDS web application on EOYA collection.	154.84	136.32
Expenditure Per Pupil		
Total General Education Expenditures ÷ ADA <u>May use higher of</u> : Total General Education Expenditures or Expenditure per Pupil for MOE.	\$16,164	\$18,004

For more information, contact:

Sara (Barnes) McCullah Assistant Director School Finance (785) 296-4972 <u>smccullah@ksde.org</u>



Kansas State Department of Education 900 S.W. Jackson Street, Suite 356 Topeka, Kansas 66612-1212

(785) 296-3201

www.ksde.org

ITI F

(Revised 9-29-2023)


Maintenance of Effort

2023-2024 LOCAL CONSOLIDATED PLAN

The following are the USD's general education expenditures for Title I Maintenance of Effort. 2020-2021 expenditures are from the 2021-2022 USD budget and 2021-2022 expenditures are from the 2022-2023 USD budget.

D0210 Hugoton Public Schools	2020-2021 Actuals	2021-2022 Actuals
General Fund (06) <u>Excludes:</u> all federal revenue (except PL 874), reimbursements, 460 repair of buildings, 700 property/equipment, 3300 community services, 4300 architectural and engineering services, and transfers (except Special Reserve Fund).	\$6,693,155	\$6,251,455
Supplemental General Fund (08) <u>Excludes:</u> reimbursements, 460 repair of buildings, 700 property/equipment, 3300 community services, 4300 architectural & engineering services & transfers.	\$955,297	\$1,310,853
Adult Education Fund (10) <u>Excludes:</u> federal aid & 700 property/equipment.	\$0	\$0
Preschool-Aged At-Risk (4 Year Olds) Fund (11) <u>Excludes:</u> federal aid, reimbursements & 700 property/equipment.	\$113,459	\$105,501
At Risk (K-12) Fund (13) <u>Excludes:</u> federal aid, reimbursements & 700 property/equipment.	\$1,217,182	\$1,390,000
Bilingual Education Fund (14) <u>Excludes:</u> federal aid & 700 property/equipment.	\$312,063	\$292,713
Virtual Education Fund (15) Excludes: 700 property/equipment.	\$0	\$50,940
Driver Training Fund (18) <u>Excludes:</u> 700 property/equipment.	\$7,853	\$5,176
Extraordinary School Program Fund (22) Excludes 700 property/equipment.	\$0	\$0
Food Service Fund (24) <u>Excludes:</u> student receipts, adult receipts, federal aid & 700 property/equipment.	\$57,508	\$0





D0210 Hugoton Public Schools	2020-2021 Actuals	2021-2022 Actuals
Professional Development Fund (26) <u>Excludes:</u> federal aid & 700 property/equipment.	\$27,776	\$28,735
Parent Education Program Fund (28) Excludes federal aid and 700 property/equipment.	\$41,664	\$28,307
Summer School Fund (29) <u>Excludes:</u> federal aid, 700 property/equipment & 3300 community services.	\$0	\$0
Special Education Fund (30) <u>Excludes:</u> federal aid, 700 property/equipment & 3300 community services.	\$994,713	\$967,991
Career & Technical Education Fund (34) <u>Excludes:</u> federal aid, 700 property/equipment & 3300 community services.	\$91,551	\$106,121
Special Liability Expense Fund (42)	\$0	\$0
KPERS Special Retirement Contribution Fund (51)	\$957,545	\$956,294
Contingency Reserve Fund (53) <u>Excludes:</u> 460 repair of buildings, 700 property/equipment, 3300 community services & all transfers.	\$140,000	\$162,000
Activity Fund (56) Excludes all reimbursements and 700 property/equipment.	\$0	\$0
Total General Education Expenditures Sum of Funds 06-56 <u>May use higher of</u> : Total General Education Expenditures or ADA per Pupil for MOE.	\$11,609,766	\$11,656,086
Average Daily Attendance (ADA) Submitted to KIDS web application on EOYA collection.	977.36	907.07
Expenditure Per Pupil		
Total General Education Expenditures ÷ ADA <u>May use higher of</u> : Total General Education Expenditures or Expenditure per Pupil for MOE.	\$11,879	\$12,850

For more information, contact:

Sara (Barnes) McCullah Assistant Director School Finance (785) 296-4972 <u>smccullah@ksde.org</u>



Kansas State Department of Education 900 S.W. Jackson Street, Suite 356 Topeka, Kansas 66612-1212

(785) 296-3201

www.ksde.org

ITI F

(Revised 9-29-2023)

Maintenance of Effort

2023-2024 LOCAL CONSOLIDATED PLAN

The following are the USD's general education expenditures for Title I Maintenance of Effort. 2020-2021 expenditures are from the 2021-2022 USD budget and 2021-2022 expenditures are from the 2022-2023 USD budget.

D0211 Norton Community Schools	2020-2021 Actuals	2021-2022 Actuals
General Fund (06) <u>Excludes:</u> all federal revenue (except PL 874), reimbursements, 460 repair of buildings, 700 property/equipment, 3300 community services, 4300 architectural and engineering services, and transfers (except Special Reserve Fund).	\$4,551,229	\$4,228,131
Supplemental General Fund (08) <u>Excludes:</u> reimbursements, 460 repair of buildings, 700 property/equipment, 3300 community services, 4300 architectural & engineering services & transfers.	\$876,706	\$919,744
Adult Education Fund (10) <u>Excludes:</u> federal aid & 700 property/equipment.	\$0	\$0
Preschool-Aged At-Risk (4 Year Olds) Fund (11) <u>Excludes:</u> federal aid, reimbursements & 700 property/equipment.	\$0	\$0
At Risk (K-12) Fund (13) <u>Excludes:</u> federal aid, reimbursements & 700 property/equipment.	\$386,994	\$393,892
Bilingual Education Fund (14) <u>Excludes:</u> federal aid & 700 property/equipment.	\$3,198	\$904
Virtual Education Fund (15) Excludes: 700 property/equipment.	\$0	\$0
Driver Training Fund (18) <u>Excludes:</u> 700 property/equipment.	\$3,669	\$9,170
Extraordinary School Program Fund (22) Excludes 700 property/equipment.	\$0	\$0
Food Service Fund (24) <u>Excludes:</u> student receipts, adult receipts, federal aid & 700 property/equipment.	\$0	\$0





D0211 Norton Community Schools	2020-2021 Actuals	2021-2022 Actuals
Professional Development Fund (26) Excludes: federal aid & 700 property/equipment.	\$5,382	\$929
Parent Education Program Fund (28) Excludes federal aid and 700 property/equipment.	\$0	\$0
Summer School Fund (29) <u>Excludes:</u> federal aid, 700 property/equipment & 3300 community services.	\$7,961	\$8,439
Special Education Fund (30) <u>Excludes:</u> federal aid, 700 property/equipment & 3300 community services.	\$1,433,455	\$1,335,883
Career & Technical Education Fund (34) <u>Excludes:</u> federal aid, 700 property/equipment & 3300 community services.	\$120,428	\$154,950
Special Liability Expense Fund (42)	\$0	\$0
KPERS Special Retirement Contribution Fund (51)	\$637,058	\$631,707
Contingency Reserve Fund (53) <u>Excludes:</u> 460 repair of buildings, 700 property/equipment, 3300 community services & all transfers.	\$28,685	\$0
Activity Fund (56) Excludes all reimbursements and 700 property/equipment.	\$24,024	\$43,863
Total General Education Expenditures Sum of Funds 06-56 <u>May use higher of</u> : Total General Education Expenditures or ADA per Pupil for MOE.	\$8,078,789	\$7,727,612
Average Daily Attendance (ADA) Submitted to KIDS web application on EOYA collection.	599.44	616.41
Expenditure Per Pupil		
Total General Education Expenditures ÷ ADA <u>May use higher of</u> : Total General Education Expenditures or Expenditure per Pupil for MOE.	\$13,477	\$12,536

For more information, contact:

Sara (Barnes) McCullah Assistant Director School Finance (785) 296-4972 <u>smccullah@ksde.org</u>



Kansas State Department of Education 900 S.W. Jackson Street, Suite 356 Topeka, Kansas 66612-1212

(785) 296-3201

www.ksde.org

ITI F

(Revised 9-29-2023)

Maintenance of Effort

2023-2024 LOCAL CONSOLIDATED PLAN

The following are the USD's general education expenditures for Title I Maintenance of Effort. 2020-2021 expenditures are from the 2021-2022 USD budget and 2021-2022 expenditures are from the 2022-2023 USD budget.

D0212 Northern Valley	2020-2021 Actuals	2021-2022 Actuals
General Fund (06) <u>Excludes:</u> all federal revenue (except PL 874), reimbursements, 460 repair of buildings, 700 property/equipment, 3300 community services, 4300 architectural and engineering services, and transfers (except Special Reserve Fund).	\$1,208,334	\$1,188,892
Supplemental General Fund (08) <u>Excludes:</u> reimbursements, 460 repair of buildings, 700 property/equipment, 3300 community services, 4300 architectural & engineering services & transfers.	\$327,210	\$360,582
Adult Education Fund (10) <u>Excludes:</u> federal aid & 700 property/equipment.	\$0	\$0
Preschool-Aged At-Risk (4 Year Olds) Fund (11) <u>Excludes:</u> federal aid, reimbursements & 700 property/equipment.	\$52,971	\$56,615
At Risk (K-12) Fund (13) <u>Excludes:</u> federal aid, reimbursements & 700 property/equipment.	\$151,169	\$137,742
Bilingual Education Fund (14) <u>Excludes:</u> federal aid & 700 property/equipment.	\$0	\$0
Virtual Education Fund (15) Excludes: 700 property/equipment.	\$0	\$0
Driver Training Fund (18) <u>Excludes:</u> 700 property/equipment.	\$3,801	\$4,086
Extraordinary School Program Fund (22) Excludes 700 property/equipment.	\$0	\$0
Food Service Fund (24) <u>Excludes:</u> student receipts, adult receipts, federal aid & 700 property/equipment.	\$68,632	\$141,018





Maintenance of Effort

2023-2024 LOCAL CONSOLIDATED PLAN

D0212 Northern Valley	2020-2021 Actuals	2021-2022 Actuals
Professional Development Fund (26) Excludes: federal aid & 700 property/equipment.	\$5,280	\$5,396
Parent Education Program Fund (28) Excludes federal aid and 700 property/equipment.	\$0	\$0
Summer School Fund (29) <u>Excludes:</u> federal aid, 700 property/equipment & 3300 community services.	\$0	\$0
Special Education Fund (30) <u>Excludes:</u> federal aid, 700 property/equipment & 3300 community services.	\$291,114	\$278,101
Career & Technical Education Fund (34) <u>Excludes:</u> federal aid, 700 property/equipment & 3300 community services.	\$73,992	\$70,415
Special Liability Expense Fund (42)	\$0	\$0
KPERS Special Retirement Contribution Fund (51)	\$184,245	\$182,739
Contingency Reserve Fund (53) <u>Excludes:</u> 460 repair of buildings, 700 property/equipment, 3300 community services & all transfers.	\$6,902	\$0
Activity Fund (56) Excludes all reimbursements and 700 property/equipment.	\$8,730	\$18,471
Total General Education Expenditures Sum of Funds 06-56 <u>May use higher of</u> : Total General Education Expenditures or ADA per Pupil for MOE.	\$2,382,380	\$2,444,057
Average Daily Attendance (ADA) Submitted to KIDS web application on EOYA collection.	134.55	147.54
Expenditure Per Pupil		
Total General Education Expenditures ÷ ADA <u>May use higher of:</u> Total General Education Expenditures or Expenditure per Pupil for MOE.	\$17,706	\$16,565

For more information, contact:

Sara (Barnes) McCullah Assistant Director School Finance (785) 296-4972 <u>smccullah@ksde.org</u>



Kansas State Department of Education 900 S.W. Jackson Street, Suite 356 Topeka, Kansas 66612-1212

(785) 296-3201

www.ksde.org

ITI F

(Revised 9-29-2023)

Maintenance of Effort

2023-2024 LOCAL CONSOLIDATED PLAN

The following are the USD's general education expenditures for Title I Maintenance of Effort. 2020-2021 expenditures are from the 2021-2022 USD budget and 2021-2022 expenditures are from the 2022-2023 USD budget.

D0214 Ulysses	2020-2021 Actuals	2021-2022 Actuals
General Fund (06) <u>Excludes:</u> all federal revenue (except PL 874), reimbursements, 460 repair of buildings, 700 property/equipment, 3300 community services, 4300 architectural and engineering services, and transfers (except Special Reserve Fund).	\$7,909,687	\$7,363,639
Supplemental General Fund (08) <u>Excludes:</u> reimbursements, 460 repair of buildings, 700 property/equipment, 3300 community services, 4300 architectural & engineering services & transfers.	\$2,160,063	\$2,391,809
Adult Education Fund (10) <u>Excludes:</u> federal aid & 700 property/equipment.	\$47,485	\$58,391
Preschool-Aged At-Risk (4 Year Olds) Fund (11) <u>Excludes:</u> federal aid, reimbursements & 700 property/equipment.	\$113,340	\$117,893
At Risk (K-12) Fund (13) Excludes: federal aid, reimbursements & 700 property/equipment.	\$2,179,864	\$2,371,099
Bilingual Education Fund (14) <u>Excludes:</u> federal aid & 700 property/equipment.	\$353,383	\$382,756
Virtual Education Fund (15) Excludes: 700 property/equipment.	\$60,590	\$58,882
Driver Training Fund (18) <u>Excludes:</u> 700 property/equipment.	\$16,644	\$992
Extraordinary School Program Fund (22) Excludes 700 property/equipment.	\$0	\$0
Food Service Fund (24) <u>Excludes:</u> student receipts, adult receipts, federal aid & 700 property/equipment.	\$11,081	\$0





D0214 Ulysses	2020-2021 Actuals	2021-2022 Actuals
Professional Development Fund (26) <u>Excludes:</u> federal aid & 700 property/equipment.	\$47,983	\$58,352
Parent Education Program Fund (28) Excludes federal aid and 700 property/equipment.	\$0	\$0
Summer School Fund (29) <u>Excludes:</u> federal aid, 700 property/equipment & 3300 community services.	\$0	\$0
Special Education Fund (30) <u>Excludes:</u> federal aid, 700 property/equipment & 3300 community services.	\$1,519,750	\$1,485,870
Career & Technical Education Fund (34) <u>Excludes:</u> federal aid, 700 property/equipment & 3300 community services.	\$361,444	\$344,423
Special Liability Expense Fund (42)	\$0	\$0
KPERS Special Retirement Contribution Fund (51)	\$1,376,652	\$1,435,186
Contingency Reserve Fund (53) <u>Excludes:</u> 460 repair of buildings, 700 property/equipment, 3300 community services & all transfers.	\$0	\$0
Activity Fund (56) Excludes all reimbursements and 700 property/equipment.	\$55,544	\$85,499
Total General Education Expenditures Sum of Funds 06-56 <u>May use higher of</u> : Total General Education Expenditures or ADA per Pupil for MOE.	\$16,213,510	\$16,154,791
Average Daily Attendance (ADA) Submitted to KIDS web application on EOYA collection.	1,353.89	1,318.51
Expenditure Per Pupil		
Total General Education Expenditures ÷ ADA <u>May use higher of</u> : Total General Education Expenditures or Expenditure per Pupil for MOE.	\$11,976	\$12,252

For more information, contact:

Sara (Barnes) McCullah Assistant Director School Finance (785) 296-4972 <u>smccullah@ksde.org</u>



Kansas State Department of Education 900 S.W. Jackson Street, Suite 356 Topeka, Kansas 66612-1212

(785) 296-3201

www.ksde.org

Maintenance of Effort

2023-2024 LOCAL CONSOLIDATED PLAN

The following are the USD's general education expenditures for Title I Maintenance of Effort. 2020-2021 expenditures are from the 2021-2022 USD budget and 2021-2022 expenditures are from the 2022-2023 USD budget.

D0215 Lakin	2020-2021 Actuals	2021-2022 Actuals
General Fund (06) <u>Excludes:</u> all federal revenue (except PL 874), reimbursements, 460 repair of buildings, 700 property/equipment, 3300 community services, 4300 architectural and engineering services, and transfers (except Special Reserve Fund).	\$5,080,618	\$4,257,475
Supplemental General Fund (08) <u>Excludes:</u> reimbursements, 460 repair of buildings, 700 property/equipment, 3300 community services, 4300 architectural & engineering services & transfers.	\$687,028	\$1,274,044
Adult Education Fund (10) <u>Excludes:</u> federal aid & 700 property/equipment.	\$0	\$0
Preschool-Aged At-Risk (4 Year Olds) Fund (11) <u>Excludes:</u> federal aid, reimbursements & 700 property/equipment.	\$22,161	\$32,942
At Risk (K-12) Fund (13) <u>Excludes:</u> federal aid, reimbursements & 700 property/equipment.	\$638,461	\$757,905
Bilingual Education Fund (14) <u>Excludes:</u> federal aid & 700 property/equipment.	\$16,834	\$77,649
Virtual Education Fund (15) Excludes: 700 property/equipment.	\$0	\$0
Driver Training Fund (18) <u>Excludes:</u> 700 property/equipment.	\$12,681	\$12,708
Extraordinary School Program Fund (22) Excludes 700 property/equipment.	\$0	\$0
Food Service Fund (24) <u>Excludes:</u> student receipts, adult receipts, federal aid & 700 property/equipment.	\$22,306	\$0





D0215 Lakin	2020-2021 Actuals	2021-2022 Actuals
Professional Development Fund (26) <u>Excludes:</u> federal aid & 700 property/equipment.	\$23,703	\$11,261
Parent Education Program Fund (28) Excludes federal aid and 700 property/equipment.	\$0	\$0
Summer School Fund (29) <u>Excludes:</u> federal aid, 700 property/equipment & 3300 community services.	\$0	\$0
Special Education Fund (30) <u>Excludes:</u> federal aid, 700 property/equipment & 3300 community services.	\$627,333	\$627,139
Career & Technical Education Fund (34) <u>Excludes:</u> federal aid, 700 property/equipment & 3300 community services.	\$172,661	\$221,466
Special Liability Expense Fund (42)	\$0	\$0
KPERS Special Retirement Contribution Fund (51)	\$681,551	\$693,305
Contingency Reserve Fund (53) <u>Excludes:</u> 460 repair of buildings, 700 property/equipment, 3300 community services & all transfers.	\$208,743	\$54,866
Activity Fund (56) Excludes all reimbursements and 700 property/equipment.	\$24,454	\$30,775
Total General Education Expenditures Sum of Funds 06-56 <u>May use higher of</u> : Total General Education Expenditures or ADA per Pupil for MOE.	\$8,218,534	\$8,051,535
Average Daily Attendance (ADA) Submitted to KIDS web application on EOYA collection.	632.60	604.92
Expenditure Per Pupil		
Total General Education Expenditures ÷ ADA <u>May use higher of:</u> Total General Education Expenditures or Expenditure per Pupil for MOE.	\$12,992	\$13,310

For more information, contact:

Sara (Barnes) McCullah Assistant Director School Finance (785) 296-4972 <u>smccullah@ksde.org</u>



Kansas State Department of Education 900 S.W. Jackson Street, Suite 356 Topeka, Kansas 66612-1212

(785) 296-3201

www.ksde.org

ITI F

(Revised 9-29-2023)

Maintenance of Effort

2023-2024 LOCAL CONSOLIDATED PLAN

The following are the USD's general education expenditures for Title I Maintenance of Effort. 2020-2021 expenditures are from the 2021-2022 USD budget and 2021-2022 expenditures are from the 2022-2023 USD budget.

D0216 Deerfield	2020-2021 Actuals	2021-2022 Actuals
General Fund (06) <u>Excludes:</u> all federal revenue (except PL 874), reimbursements, 460 repair of buildings, 700 property/equipment, 3300 community services, 4300 architectural and engineering services, and transfers (except Special Reserve Fund).	\$1,682,605	\$1,546,238
Supplemental General Fund (08) <u>Excludes:</u> reimbursements, 460 repair of buildings, 700 property/equipment, 3300 community services, 4300 architectural & engineering services & transfers.	\$214,301	\$140,673
Adult Education Fund (10) <u>Excludes:</u> federal aid & 700 property/equipment.	\$0	\$0
Preschool-Aged At-Risk (4 Year Olds) Fund (11) <u>Excludes:</u> federal aid, reimbursements & 700 property/equipment.	\$32,735	\$44,607
At Risk (K-12) Fund (13) <u>Excludes:</u> federal aid, reimbursements & 700 property/equipment.	\$355,881	\$631,321
Bilingual Education Fund (14) <u>Excludes:</u> federal aid & 700 property/equipment.	\$145,473	\$144,161
Virtual Education Fund (15) Excludes: 700 property/equipment.	\$0	\$0
Driver Training Fund (18) <u>Excludes:</u> 700 property/equipment.	\$0	\$0
Extraordinary School Program Fund (22) Excludes 700 property/equipment.	\$0	\$0
Food Service Fund (24) <u>Excludes:</u> student receipts, adult receipts, federal aid & 700 property/equipment.	\$0	\$0





D0216 Deerfield	2020-2021 Actuals	2021-2022 Actuals
Professional Development Fund (26) Excludes: federal aid & 700 property/equipment.	\$26,109	\$28,945
Parent Education Program Fund (28) Excludes federal aid and 700 property/equipment.	\$0	\$0
Summer School Fund (29) <u>Excludes:</u> federal aid, 700 property/equipment & 3300 community services.	\$1,621	\$1,005
Special Education Fund (30) <u>Excludes:</u> federal aid, 700 property/equipment & 3300 community services.	\$205,517	\$199,571
Career & Technical Education Fund (34) <u>Excludes:</u> federal aid, 700 property/equipment & 3300 community services.	\$148,103	\$181,913
Special Liability Expense Fund (42)	\$0	\$0
KPERS Special Retirement Contribution Fund (51)	\$279,700	\$283,371
Contingency Reserve Fund (53) <u>Excludes:</u> 460 repair of buildings, 700 property/equipment, 3300 community services & all transfers.	\$24,626	\$3,847
Activity Fund (56) Excludes all reimbursements and 700 property/equipment.	\$23,553	\$31,787
Total General Education Expenditures Sum of Funds 06-56 <u>May use higher of</u> : Total General Education Expenditures or ADA per Pupil for MOE.	\$3,140,224	\$3,237,439
Average Daily Attendance (ADA) Submitted to KIDS web application on EOYA collection.	197.61	193.39
Expenditure Per Pupil		
Total General Education Expenditures ÷ ADA <u>May use higher of</u> : Total General Education Expenditures or Expenditure per Pupil for MOE.	\$15,891	\$16,740

For more information, contact:

Sara (Barnes) McCullah Assistant Director School Finance (785) 296-4972 <u>smccullah@ksde.org</u>



Kansas State Department of Education 900 S.W. Jackson Street, Suite 356 Topeka, Kansas 66612-1212

(785) 296-3201

www.ksde.org

Maintenance of Effort

2023-2024 LOCAL CONSOLIDATED PLAN

The following are the USD's general education expenditures for Title I Maintenance of Effort. 2020-2021 expenditures are from the 2021-2022 USD budget and 2021-2022 expenditures are from the 2022-2023 USD budget.

D0217 Rolla	2020-2021 Actuals	2021-2022 Actuals
General Fund (06) <u>Excludes:</u> all federal revenue (except PL 874), reimbursements, 460 repair of buildings, 700 property/equipment, 3300 community services, 4300 architectural and engineering services, and transfers (except Special Reserve Fund).	\$961,264	\$944,310
Supplemental General Fund (08) <u>Excludes:</u> reimbursements, 460 repair of buildings, 700 property/equipment, 3300 community services, 4300 architectural & engineering services & transfers.	\$295,669	\$302,697
Adult Education Fund (10) <u>Excludes:</u> federal aid & 700 property/equipment.	\$1,617	\$2,135
Preschool-Aged At-Risk (4 Year Olds) Fund (11) <u>Excludes:</u> federal aid, reimbursements & 700 property/equipment.	\$27,414	\$34,509
At Risk (K-12) Fund (13) <u>Excludes:</u> federal aid, reimbursements & 700 property/equipment.	\$120,000	\$167,300
Bilingual Education Fund (14) <u>Excludes:</u> federal aid & 700 property/equipment.	\$44,587	\$67,413
Virtual Education Fund (15) Excludes: 700 property/equipment.	\$0	\$0
Driver Training Fund (18) <u>Excludes:</u> 700 property/equipment.	\$5,193	\$5,175
Extraordinary School Program Fund (22) Excludes 700 property/equipment.	\$0	\$0
Food Service Fund (24) <u>Excludes:</u> student receipts, adult receipts, federal aid & 700 property/equipment.	\$38,893	\$33,319





D0217 Rolla	2020-2021 Actuals	2021-2022 Actuals
Professional Development Fund (26) <u>Excludes:</u> federal aid & 700 property/equipment.	\$7,829	\$7,999
Parent Education Program Fund (28) Excludes federal aid and 700 property/equipment.	\$0	\$0
Summer School Fund (29) <u>Excludes:</u> federal aid, 700 property/equipment & 3300 community services.	\$0	\$0
Special Education Fund (30) <u>Excludes:</u> federal aid, 700 property/equipment & 3300 community services.	\$132,847	\$132,855
Career & Technical Education Fund (34) <u>Excludes:</u> federal aid, 700 property/equipment & 3300 community services.	\$49,502	\$57,000
Special Liability Expense Fund (42)	\$0	\$0
KPERS Special Retirement Contribution Fund (51)	\$164,329	\$170,516
Contingency Reserve Fund (53) <u>Excludes:</u> 460 repair of buildings, 700 property/equipment, 3300 community services & all transfers.	\$0	\$0
Activity Fund (56) Excludes all reimbursements and 700 property/equipment.	\$5,828	\$6,432
Total General Education Expenditures Sum of Funds 06-56 <u>May use higher of</u> : Total General Education Expenditures or ADA per Pupil for MOE.	\$1,854,972	\$1,931,660
Average Daily Attendance (ADA) Submitted to KIDS web application on EOYA collection.	103.78	94.18
Expenditure Per Pupil		
Total General Education Expenditures ÷ ADA <u>May use higher of:</u> Total General Education Expenditures or Expenditure per Pupil for MOE.	\$17,874	\$20,510

For more information, contact:

Sara (Barnes) McCullah Assistant Director School Finance (785) 296-4972 <u>smccullah@ksde.org</u>



Kansas State Department of Education 900 S.W. Jackson Street, Suite 356 Topeka, Kansas 66612-1212

(785) 296-3201

www.ksde.org

ITI F

(Revised 9-29-2023)

Maintenance of Effort

2023-2024 LOCAL CONSOLIDATED PLAN

The following are the USD's general education expenditures for Title I Maintenance of Effort. 2020-2021 expenditures are from the 2021-2022 USD budget and 2021-2022 expenditures are from the 2022-2023 USD budget.

D0218 Elkhart	2020-2021 Actuals	2021-2022 Actuals
General Fund (06) <u>Excludes:</u> all federal revenue (except PL 874), reimbursements, 460 repair of buildings, 700 property/equipment, 3300 community services, 4300 architectural and engineering services, and transfers (except Special Reserve Fund).	\$3,002,737	\$3,028,169
Supplemental General Fund (08) <u>Excludes:</u> reimbursements, 460 repair of buildings, 700 property/equipment, 3300 community services, 4300 architectural & engineering services & transfers.	\$540,464	\$657,526
Adult Education Fund (10) <u>Excludes:</u> federal aid & 700 property/equipment.	\$0	\$0
Preschool-Aged At-Risk (4 Year Olds) Fund (11) <u>Excludes:</u> federal aid, reimbursements & 700 property/equipment.	\$74,160	\$63,938
At Risk (K-12) Fund (13) <u>Excludes:</u> federal aid, reimbursements & 700 property/equipment.	\$433,345	\$423,705
Bilingual Education Fund (14) <u>Excludes:</u> federal aid & 700 property/equipment.	\$107,477	\$101,656
Virtual Education Fund (15) Excludes: 700 property/equipment.	\$8,447,780	\$6,237,292
Driver Training Fund (18) <u>Excludes:</u> 700 property/equipment.	\$9,970	\$5,333
Extraordinary School Program Fund (22) Excludes 700 property/equipment.	\$0	\$407
Food Service Fund (24) <u>Excludes:</u> student receipts, adult receipts, federal aid & 700 property/equipment.	\$49,787	\$101,105





D0218 Elkhart	2020-2021 Actuals	2021-2022 Actuals
Professional Development Fund (26) Excludes: federal aid & 700 property/equipment.	\$1,647	\$1,000
Parent Education Program Fund (28) Excludes federal aid and 700 property/equipment.	\$0	\$0
Summer School Fund (29) <u>Excludes:</u> federal aid, 700 property/equipment & 3300 community services.	\$0	\$0
Special Education Fund (30) <u>Excludes:</u> federal aid, 700 property/equipment & 3300 community services.	\$414,443	\$428,646
Career & Technical Education Fund (34) <u>Excludes:</u> federal aid, 700 property/equipment & 3300 community services.	\$128,069	\$51,948
Special Liability Expense Fund (42)	\$0	\$0
KPERS Special Retirement Contribution Fund (51)	\$489,151	\$488,735
Contingency Reserve Fund (53) <u>Excludes:</u> 460 repair of buildings, 700 property/equipment, 3300 community services & all transfers.	\$0	\$0
Activity Fund (56) Excludes all reimbursements and 700 property/equipment.	\$8,946	\$9,458
Total General Education Expenditures Sum of Funds 06-56 <u>May use higher of</u> : Total General Education Expenditures or ADA per Pupil for MOE.	\$13,707,976	\$11,598,918
Average Daily Attendance (ADA) Submitted to KIDS web application on EOYA collection.	2,033.74	1,683.79
Expenditure Per Pupil		
Total General Education Expenditures ÷ ADA <u>May use higher of</u> : Total General Education Expenditures or Expenditure per Pupil for MOE.	\$6,740	\$6,889

For more information, contact:

Sara (Barnes) McCullah Assistant Director School Finance (785) 296-4972 <u>smccullah@ksde.org</u>



Kansas State Department of Education 900 S.W. Jackson Street, Suite 356 Topeka, Kansas 66612-1212

(785) 296-3201

www.ksde.org

ITI F

(Revised 9-29-2023)


Maintenance of Effort

2023-2024 LOCAL CONSOLIDATED PLAN

The following are the USD's general education expenditures for Title I Maintenance of Effort. 2020-2021 expenditures are from the 2021-2022 USD budget and 2021-2022 expenditures are from the 2022-2023 USD budget.

D0219 Minneola	2020-2021 Actuals	2021-2022 Actuals
General Fund (06) <u>Excludes:</u> all federal revenue (except PL 874), reimbursements, 460 repair of buildings, 700 property/equipment, 3300 community services, 4300 architectural and engineering services, and transfers (except Special Reserve Fund).	\$1,802,892	\$1,725,074
Supplemental General Fund (08) <u>Excludes:</u> reimbursements, 460 repair of buildings, 700 property/equipment, 3300 community services, 4300 architectural & engineering services & transfers.	\$638,800	\$645,482
Adult Education Fund (10) <u>Excludes:</u> federal aid & 700 property/equipment.	\$0	\$0
Preschool-Aged At-Risk (4 Year Olds) Fund (11) <u>Excludes:</u> federal aid, reimbursements & 700 property/equipment.	\$51,950	\$50,000
At Risk (K-12) Fund (13) <u>Excludes:</u> federal aid, reimbursements & 700 property/equipment.	\$272,000	\$320,865
Bilingual Education Fund (14) <u>Excludes:</u> federal aid & 700 property/equipment.	\$0	\$0
Virtual Education Fund (15) <u>Excludes:</u> 700 property/equipment.	\$0	\$0
Driver Training Fund (18) <u>Excludes:</u> 700 property/equipment.	\$0	\$8,799
Extraordinary School Program Fund (22) Excludes 700 property/equipment.	\$0	\$0
Food Service Fund (24) <u>Excludes:</u> student receipts, adult receipts, federal aid & 700 property/equipment.	\$54,635	\$44,633





D0219 Minneola	2020-2021 Actuals	2021-2022 Actuals
Professional Development Fund (26) Excludes: federal aid & 700 property/equipment.	\$4,687	\$2,639
Parent Education Program Fund (28) Excludes federal aid and 700 property/equipment.	\$0	\$0
Summer School Fund (29) <u>Excludes:</u> federal aid, 700 property/equipment & 3300 community services.	\$0	\$0
Special Education Fund (30) <u>Excludes:</u> federal aid, 700 property/equipment & 3300 community services.	\$289,165	\$268,194
Career & Technical Education Fund (34) <u>Excludes:</u> federal aid, 700 property/equipment & 3300 community services.	\$0	\$0
Special Liability Expense Fund (42)	\$0	\$0
KPERS Special Retirement Contribution Fund (51)	\$296,333	\$318,180
Contingency Reserve Fund (53) <u>Excludes:</u> 460 repair of buildings, 700 property/equipment, 3300 community services & all transfers.	\$0	\$0
Activity Fund (56) Excludes all reimbursements and 700 property/equipment.	\$0	\$209
Total General Education Expenditures Sum of Funds 06-56 <u>May use higher of</u> : Total General Education Expenditures or ADA per Pupil for MOE.	\$3,410,462	\$3,384,075
Average Daily Attendance (ADA) Submitted to KIDS web application on EOYA collection.	224.45	222.03
Expenditure Per Pupil		
Total General Education Expenditures ÷ ADA <u>May use higher of:</u> Total General Education Expenditures or Expenditure per Pupil for MOE.	\$15,195	\$15,242

For more information, contact:

Sara (Barnes) McCullah Assistant Director School Finance (785) 296-4972 <u>smccullah@ksde.org</u>



Kansas State Department of Education 900 S.W. Jackson Street, Suite 356 Topeka, Kansas 66612-1212

(785) 296-3201

www.ksde.org

ITI F

(Revised 9-29-2023)

Maintenance of Effort

2023-2024 LOCAL CONSOLIDATED PLAN

The following are the USD's general education expenditures for Title I Maintenance of Effort. 2020-2021 expenditures are from the 2021-2022 USD budget and 2021-2022 expenditures are from the 2022-2023 USD budget.

D0220 Ashland	2020-2021 Actuals	2021-2022 Actuals
General Fund (06) <u>Excludes:</u> all federal revenue (except PL 874), reimbursements, 460 repair of buildings, 700 property/equipment, 3300 community services, 4300 architectural and engineering services, and transfers (except Special Reserve Fund).	\$1,471,267	\$1,305,965
Supplemental General Fund (08) <u>Excludes:</u> reimbursements, 460 repair of buildings, 700 property/equipment, 3300 community services, 4300 architectural & engineering services & transfers.	\$569,625	\$561,136
Adult Education Fund (10) <u>Excludes:</u> federal aid & 700 property/equipment.	\$0	\$0
Preschool-Aged At-Risk (4 Year Olds) Fund (11) <u>Excludes:</u> federal aid, reimbursements & 700 property/equipment.	\$8,994	\$15,789
At Risk (K-12) Fund (13) <u>Excludes:</u> federal aid, reimbursements & 700 property/equipment.	\$185,872	\$159,772
Bilingual Education Fund (14) <u>Excludes:</u> federal aid & 700 property/equipment.	\$20,698	\$20,947
Virtual Education Fund (15) Excludes: 700 property/equipment.	\$0	\$0
Driver Training Fund (18) <u>Excludes:</u> 700 property/equipment.	\$0	\$0
Extraordinary School Program Fund (22) Excludes 700 property/equipment.	\$0	\$0
Food Service Fund (24) <u>Excludes:</u> student receipts, adult receipts, federal aid & 700 property/equipment.	\$20,558	\$57,900





D0220 Ashland	2020-2021 Actuals	2021-2022 Actuals
Professional Development Fund (26) Excludes: federal aid & 700 property/equipment.	\$18,319	\$6,827
Parent Education Program Fund (28) Excludes federal aid and 700 property/equipment.	\$0	\$0
Summer School Fund (29) <u>Excludes:</u> federal aid, 700 property/equipment & 3300 community services.	\$0	\$0
Special Education Fund (30) <u>Excludes:</u> federal aid, 700 property/equipment & 3300 community services.	\$262,159	\$228,604
Career & Technical Education Fund (34) <u>Excludes:</u> federal aid, 700 property/equipment & 3300 community services.	\$78,756	\$89,935
Special Liability Expense Fund (42)	\$0	\$0
KPERS Special Retirement Contribution Fund (51)	\$256,945	\$239,763
Contingency Reserve Fund (53) <u>Excludes:</u> 460 repair of buildings, 700 property/equipment, 3300 community services & all transfers.	\$0	\$0
Activity Fund (56) Excludes all reimbursements and 700 property/equipment.	\$78,431	\$0
Total General Education Expenditures Sum of Funds 06-56 <u>May use higher of</u> : Total General Education Expenditures or ADA per Pupil for MOE.	\$2,971,624	\$2,686,638
Average Daily Attendance (ADA) Submitted to KIDS web application on EOYA collection.	225.00	212.11
Expenditure Per Pupil		
Total General Education Expenditures ÷ ADA <u>May use higher of:</u> Total General Education Expenditures or Expenditure per Pupil for MOE.	\$13,207	\$12,666

For more information, contact:

Sara (Barnes) McCullah Assistant Director School Finance (785) 296-4972 <u>smccullah@ksde.org</u>



Kansas State Department of Education 900 S.W. Jackson Street, Suite 356 Topeka, Kansas 66612-1212

(785) 296-3201

www.ksde.org

ITI F

(Revised 9-29-2023)

Maintenance of Effort

2023-2024 LOCAL CONSOLIDATED PLAN

The following are the USD's general education expenditures for Title I Maintenance of Effort. 2020-2021 expenditures are from the 2021-2022 USD budget and 2021-2022 expenditures are from the 2022-2023 USD budget.

D0223 Barnes	2020-2021 Actuals	2021-2022 Actuals
General Fund (06) <u>Excludes:</u> all federal revenue (except PL 874), reimbursements, 460 repair of buildings, 700 property/equipment, 3300 community services, 4300 architectural and engineering services, and transfers (except Special Reserve Fund).	\$2,332,164	\$2,203,064
Supplemental General Fund (08) <u>Excludes:</u> reimbursements, 460 repair of buildings, 700 property/equipment, 3300 community services, 4300 architectural & engineering services & transfers.	\$763,111	\$865,519
Adult Education Fund (10) <u>Excludes:</u> federal aid & 700 property/equipment.	\$0	\$0
Preschool-Aged At-Risk (4 Year Olds) Fund (11) <u>Excludes:</u> federal aid, reimbursements & 700 property/equipment.	\$0	\$68,247
At Risk (K-12) Fund (13) <u>Excludes:</u> federal aid, reimbursements & 700 property/equipment.	\$235,000	\$299,945
Bilingual Education Fund (14) <u>Excludes:</u> federal aid & 700 property/equipment.	\$39,749	\$20,441
Virtual Education Fund (15) Excludes: 700 property/equipment.	\$0	\$0
Driver Training Fund (18) <u>Excludes:</u> 700 property/equipment.	\$318	\$3,994
Extraordinary School Program Fund (22) Excludes 700 property/equipment.	\$0	\$0
Food Service Fund (24) <u>Excludes:</u> student receipts, adult receipts, federal aid & 700 property/equipment.	\$5,204	\$0





D0223 Barnes	2020-2021 Actuals	2021-2022 Actuals
Professional Development Fund (26) Excludes: federal aid & 700 property/equipment.	\$9,878	\$7,714
Parent Education Program Fund (28) Excludes federal aid and 700 property/equipment.	\$0	\$0
Summer School Fund (29) <u>Excludes:</u> federal aid, 700 property/equipment & 3300 community services.	\$0	\$0
Special Education Fund (30) <u>Excludes:</u> federal aid, 700 property/equipment & 3300 community services.	\$742,317	\$730,916
Career & Technical Education Fund (34) <u>Excludes:</u> federal aid, 700 property/equipment & 3300 community services.	\$252,122	\$324,376
Special Liability Expense Fund (42)	\$0	\$0
KPERS Special Retirement Contribution Fund (51)	\$354,973	\$382,768
Contingency Reserve Fund (53) <u>Excludes:</u> 460 repair of buildings, 700 property/equipment, 3300 community services & all transfers.	\$0	\$2,183
Activity Fund (56) Excludes all reimbursements and 700 property/equipment.	\$32,044	\$47,653
Total General Education Expenditures Sum of Funds 06-56 <u>May use higher of</u> : Total General Education Expenditures or ADA per Pupil for MOE.	\$4,766,880	\$4,956,820
Average Daily Attendance (ADA) Submitted to KIDS web application on EOYA collection.	363.97	326.57
Expenditure Per Pupil		
Total General Education Expenditures ÷ ADA <u>May use higher of</u> : Total General Education Expenditures or Expenditure per Pupil for MOE.	\$13,097	\$15,178

For more information, contact:

Sara (Barnes) McCullah Assistant Director School Finance (785) 296-4972 <u>smccullah@ksde.org</u>



Kansas State Department of Education 900 S.W. Jackson Street, Suite 356 Topeka, Kansas 66612-1212

(785) 296-3201

www.ksde.org

ITI F

(Revised 9-29-2023)

Maintenance of Effort

2023-2024 LOCAL CONSOLIDATED PLAN

The following are the USD's general education expenditures for Title I Maintenance of Effort. 2020-2021 expenditures are from the 2021-2022 USD budget and 2021-2022 expenditures are from the 2022-2023 USD budget.

D0224 Clifton-Clyde	2020-2021 Actuals	2021-2022 Actuals
General Fund (06) <u>Excludes:</u> all federal revenue (except PL 874), reimbursements, 460 repair of buildings, 700 property/equipment, 3300 community services, 4300 architectural and engineering services, and transfers (except Special Reserve Fund).	\$2,144,811	\$2,160,671
Supplemental General Fund (08) <u>Excludes:</u> reimbursements, 460 repair of buildings, 700 property/equipment, 3300 community services, 4300 architectural & engineering services & transfers.	\$658,327	\$612,587
Adult Education Fund (10) <u>Excludes:</u> federal aid & 700 property/equipment.	\$0	\$0
Preschool-Aged At-Risk (4 Year Olds) Fund (11) <u>Excludes:</u> federal aid, reimbursements & 700 property/equipment.	\$26,644	\$39,290
At Risk (K-12) Fund (13) <u>Excludes:</u> federal aid, reimbursements & 700 property/equipment.	\$193,334	\$200,000
Bilingual Education Fund (14) <u>Excludes:</u> federal aid & 700 property/equipment.	\$0	\$0
Virtual Education Fund (15) Excludes: 700 property/equipment.	\$0	\$0
Driver Training Fund (18) <u>Excludes:</u> 700 property/equipment.	\$4,139	\$5,704
Extraordinary School Program Fund (22) Excludes 700 property/equipment.	\$0	\$0
Food Service Fund (24) <u>Excludes:</u> student receipts, adult receipts, federal aid & 700 property/equipment.	\$29,107	\$39,290





Maintenance of Effort

2023-2024 LOCAL CONSOLIDATED PLAN

D0224 Clifton-Clyde	2020-2021 Actuals	2021-2022 Actuals
Professional Development Fund (26) Excludes: federal aid & 700 property/equipment.	\$12,466	\$8,167
Parent Education Program Fund (28) Excludes federal aid and 700 property/equipment.	\$0	\$0
Summer School Fund (29) <u>Excludes:</u> federal aid, 700 property/equipment & 3300 community services.	\$0	\$0
Special Education Fund (30) <u>Excludes:</u> federal aid, 700 property/equipment & 3300 community services.	\$556,226	\$507,951
Career & Technical Education Fund (34) <u>Excludes:</u> federal aid, 700 property/equipment & 3300 community services.	\$151,848	\$167,541
Special Liability Expense Fund (42)	\$0	\$0
KPERS Special Retirement Contribution Fund (51)	\$346,538	\$365,269
Contingency Reserve Fund (53) <u>Excludes:</u> 460 repair of buildings, 700 property/equipment, 3300 community services & all transfers.	\$13,090	\$0
Activity Fund (56) Excludes all reimbursements and 700 property/equipment.	\$15,389	\$15,908
Total General Education Expenditures Sum of Funds 06-56 <u>May use higher of</u> : Total General Education Expenditures or ADA per Pupil for MOE.	\$4,151,919	\$4,122,378
Average Daily Attendance (ADA) Submitted to KIDS web application on EOYA collection.	295.17	302.63
Expenditure Per Pupil		
Total General Education Expenditures ÷ ADA <u>May use higher of</u> : Total General Education Expenditures or Expenditure per Pupil for MOE.	\$14,066	\$13,622

For more information, contact:

Sara (Barnes) McCullah Assistant Director School Finance (785) 296-4972 <u>smccullah@ksde.org</u>



Kansas State Department of Education 900 S.W. Jackson Street, Suite 356 Topeka, Kansas 66612-1212

(785) 296-3201

www.ksde.org

Maintenance of Effort

2023-2024 LOCAL CONSOLIDATED PLAN

The following are the USD's general education expenditures for Title I Maintenance of Effort. 2020-2021 expenditures are from the 2021-2022 USD budget and 2021-2022 expenditures are from the 2022-2023 USD budget.

D0225 Fowler	2020-2021 Actuals	2021-2022 Actuals
General Fund (06) <u>Excludes:</u> all federal revenue (except PL 874), reimbursements, 460 repair of buildings, 700 property/equipment, 3300 community services, 4300 architectural and engineering services, and transfers (except Special Reserve Fund).	\$1,163,186	\$983,700
Supplemental General Fund (08) <u>Excludes:</u> reimbursements, 460 repair of buildings, 700 property/equipment, 3300 community services, 4300 architectural & engineering services & transfers.	\$387,017	\$427,068
Adult Education Fund (10) <u>Excludes:</u> federal aid & 700 property/equipment.	\$0	\$0
Preschool-Aged At-Risk (4 Year Olds) Fund (11) <u>Excludes:</u> federal aid, reimbursements & 700 property/equipment.	\$5,885	\$0
At Risk (K-12) Fund (13) <u>Excludes:</u> federal aid, reimbursements & 700 property/equipment.	\$32,597	\$54,681
Bilingual Education Fund (14) <u>Excludes:</u> federal aid & 700 property/equipment.	\$0	\$13,625
Virtual Education Fund (15) Excludes: 700 property/equipment.	\$0	\$0
Driver Training Fund (18) <u>Excludes:</u> 700 property/equipment.	\$0	\$0
Extraordinary School Program Fund (22) Excludes 700 property/equipment.	\$0	\$0
Food Service Fund (24) <u>Excludes:</u> student receipts, adult receipts, federal aid & 700 property/equipment.	\$45,866	\$34,000





D0225 Fowler	2020-2021 Actuals	2021-2022 Actuals
Professional Development Fund (26) Excludes: federal aid & 700 property/equipment.	\$1,075	\$0
Parent Education Program Fund (28) Excludes federal aid and 700 property/equipment.	\$0	\$0
Summer School Fund (29) <u>Excludes:</u> federal aid, 700 property/equipment & 3300 community services.	\$0	\$0
Special Education Fund (30) <u>Excludes:</u> federal aid, 700 property/equipment & 3300 community services.	\$139,302	\$137,867
Career & Technical Education Fund (34) <u>Excludes:</u> federal aid, 700 property/equipment & 3300 community services.	\$0	\$406
Special Liability Expense Fund (42)	\$0	\$0
KPERS Special Retirement Contribution Fund (51)	\$153,518	\$138,132
Contingency Reserve Fund (53) <u>Excludes:</u> 460 repair of buildings, 700 property/equipment, 3300 community services & all transfers.	\$10,637	\$0
Activity Fund (56) Excludes all reimbursements and 700 property/equipment.	\$29,922	\$27,876
Total General Education Expenditures Sum of Funds 06-56 <u>May use higher of</u> : Total General Education Expenditures or ADA per Pupil for MOE.	\$1,969,005	\$1,817,355
Average Daily Attendance (ADA) Submitted to KIDS web application on EOYA collection.	106.58	101.66
Expenditure Per Pupil		
Total General Education Expenditures ÷ ADA <u>May use higher of:</u> Total General Education Expenditures or Expenditure per Pupil for MOE.	\$18,474	\$17,877

For more information, contact:

Sara (Barnes) McCullah Assistant Director School Finance (785) 296-4972 <u>smccullah@ksde.org</u>



Kansas State Department of Education 900 S.W. Jackson Street, Suite 356 Topeka, Kansas 66612-1212

(785) 296-3201

www.ksde.org

ITI F

(Revised 9-29-2023)

Maintenance of Effort

2023-2024 LOCAL CONSOLIDATED PLAN

The following are the USD's general education expenditures for Title I Maintenance of Effort. 2020-2021 expenditures are from the 2021-2022 USD budget and 2021-2022 expenditures are from the 2022-2023 USD budget.

D0226 Meade	2020-2021 Actuals	2021-2022 Actuals
General Fund (06) <u>Excludes:</u> all federal revenue (except PL 874), reimbursements, 460 repair of buildings, 700 property/equipment, 3300 community services, 4300 architectural and engineering services, and transfers (except Special Reserve Fund).	\$2,382,394	\$2,470,388
Supplemental General Fund (08) <u>Excludes:</u> reimbursements, 460 repair of buildings, 700 property/equipment, 3300 community services, 4300 architectural & engineering services & transfers.	\$719,139	\$915,155
Adult Education Fund (10) <u>Excludes:</u> federal aid & 700 property/equipment.	\$0	\$0
Preschool-Aged At-Risk (4 Year Olds) Fund (11) <u>Excludes:</u> federal aid, reimbursements & 700 property/equipment.	\$22,895	\$19,600
At Risk (K-12) Fund (13) <u>Excludes:</u> federal aid, reimbursements & 700 property/equipment.	\$384,597	\$462,785
Bilingual Education Fund (14) <u>Excludes:</u> federal aid & 700 property/equipment.	\$27,649	\$22,055
Virtual Education Fund (15) Excludes: 700 property/equipment.	\$0	\$0
Driver Training Fund (18) <u>Excludes:</u> 700 property/equipment.	\$4,937	\$14,030
Extraordinary School Program Fund (22) Excludes 700 property/equipment.	\$0	\$0
Food Service Fund (24) <u>Excludes:</u> student receipts, adult receipts, federal aid & 700 property/equipment.	\$80,169	\$55,986





D0226 Meade	2020-2021 Actuals	2021-2022 Actuals
Professional Development Fund (26) Excludes: federal aid & 700 property/equipment.	\$31,395	\$15,000
Parent Education Program Fund (28) Excludes federal aid and 700 property/equipment.	\$0	\$0
Summer School Fund (29) <u>Excludes:</u> federal aid, 700 property/equipment & 3300 community services.	\$1,820	\$17
Special Education Fund (30) <u>Excludes:</u> federal aid, 700 property/equipment & 3300 community services.	\$434,858	\$414,108
Career & Technical Education Fund (34) <u>Excludes:</u> federal aid, 700 property/equipment & 3300 community services.	\$72,002	\$33,891
Special Liability Expense Fund (42)	\$0	\$0
KPERS Special Retirement Contribution Fund (51)	\$410,278	\$412,266
Contingency Reserve Fund (53) <u>Excludes:</u> 460 repair of buildings, 700 property/equipment, 3300 community services & all transfers.	\$193,381	\$191,182
Activity Fund (56) Excludes all reimbursements and 700 property/equipment.	\$9,224	\$9,112
Total General Education Expenditures Sum of Funds 06-56 <u>May use higher of</u> : Total General Education Expenditures or ADA per Pupil for MOE.	\$4,774,738	\$5,035,575
Average Daily Attendance (ADA) Submitted to KIDS web application on EOYA collection.	331.47	344.10
Expenditure Per Pupil		
Total General Education Expenditures ÷ ADA <u>May use higher of:</u> Total General Education Expenditures or Expenditure per Pupil for MOE.	\$14,405	\$14,634

For more information, contact:

Sara (Barnes) McCullah Assistant Director School Finance (785) 296-4972 <u>smccullah@ksde.org</u>



Kansas State Department of Education 900 S.W. Jackson Street, Suite 356 Topeka, Kansas 66612-1212

(785) 296-3201

www.ksde.org

ITI F

(Revised 9-29-2023)

Maintenance of Effort

2023-2024 LOCAL CONSOLIDATED PLAN

The following are the USD's general education expenditures for Title I Maintenance of Effort. 2020-2021 expenditures are from the 2021-2022 USD budget and 2021-2022 expenditures are from the 2022-2023 USD budget.

D0227 Jetmore	2020-2021 Actuals	2021-2022 Actuals
General Fund (06) <u>Excludes:</u> all federal revenue (except PL 874), reimbursements, 460 repair of buildings, 700 property/equipment, 3300 community services, 4300 architectural and engineering services, and transfers (except Special Reserve Fund).	\$2,056,441	\$2,118,184
Supplemental General Fund (08) <u>Excludes:</u> reimbursements, 460 repair of buildings, 700 property/equipment, 3300 community services, 4300 architectural & engineering services & transfers.	\$476,064	\$659,306
Adult Education Fund (10) <u>Excludes:</u> federal aid & 700 property/equipment.	\$0	\$0
Preschool-Aged At-Risk (4 Year Olds) Fund (11) <u>Excludes:</u> federal aid, reimbursements & 700 property/equipment.	\$0	\$0
At Risk (K-12) Fund (13) <u>Excludes:</u> federal aid, reimbursements & 700 property/equipment.	\$178,894	\$154,828
Bilingual Education Fund (14) <u>Excludes:</u> federal aid & 700 property/equipment.	\$0	\$0
Virtual Education Fund (15) Excludes: 700 property/equipment.	\$0	\$0
Driver Training Fund (18) <u>Excludes:</u> 700 property/equipment.	\$2,640	\$204
Extraordinary School Program Fund (22) Excludes 700 property/equipment.	\$0	\$0
Food Service Fund (24) <u>Excludes:</u> student receipts, adult receipts, federal aid & 700 property/equipment.	\$35,277	\$0





D0227 Jetmore	2020-2021 Actuals	2021-2022 Actuals
Professional Development Fund (26) <u>Excludes:</u> federal aid & 700 property/equipment.	\$0	\$0
Parent Education Program Fund (28) Excludes federal aid and 700 property/equipment.	\$0	\$0
Summer School Fund (29) <u>Excludes:</u> federal aid, 700 property/equipment & 3300 community services.	\$0	\$0
Special Education Fund (30) <u>Excludes:</u> federal aid, 700 property/equipment & 3300 community services.	\$373,680	\$331,896
Career & Technical Education Fund (34) <u>Excludes:</u> federal aid, 700 property/equipment & 3300 community services.	\$53,374	\$54,419
Special Liability Expense Fund (42)	\$0	\$0
KPERS Special Retirement Contribution Fund (51)	\$276,323	\$299,980
Contingency Reserve Fund (53) <u>Excludes:</u> 460 repair of buildings, 700 property/equipment, 3300 community services & all transfers.	\$0	\$0
Activity Fund (56) Excludes all reimbursements and 700 property/equipment.	\$27,240	\$37,332
Total General Education Expenditures Sum of Funds 06-56 <u>May use higher of</u> : Total General Education Expenditures or ADA per Pupil for MOE.	\$3,479,933	\$3,656,149
Average Daily Attendance (ADA) Submitted to KIDS web application on EOYA collection.	284.62	267.79
Expenditure Per Pupil		
Total General Education Expenditures ÷ ADA <u>May use higher of</u> : Total General Education Expenditures or Expenditure per Pupil for MOE.	\$12,227	\$13,653

For more information, contact:

Sara (Barnes) McCullah Assistant Director School Finance (785) 296-4972 <u>smccullah@ksde.org</u>



Kansas State Department of Education 900 S.W. Jackson Street, Suite 356 Topeka, Kansas 66612-1212

(785) 296-3201

www.ksde.org

ITI F

(Revised 9-29-2023)

Maintenance of Effort

2023-2024 LOCAL CONSOLIDATED PLAN

The following are the USD's general education expenditures for Title I Maintenance of Effort. 2020-2021 expenditures are from the 2021-2022 USD budget and 2021-2022 expenditures are from the 2022-2023 USD budget.

D0229 Blue Valley	2020-2021 Actuals	2021-2022 Actuals
General Fund (06) <u>Excludes:</u> all federal revenue (except PL 874), reimbursements, 460 repair of buildings, 700 property/equipment, 3300 community services, 4300 architectural and engineering services, and transfers (except Special Reserve Fund).	\$96,594,211	\$103,145,608
Supplemental General Fund (08) <u>Excludes:</u> reimbursements, 460 repair of buildings, 700 property/equipment, 3300 community services, 4300 architectural & engineering services & transfers.	\$37,094,358	\$37,467,782
Adult Education Fund (10) <u>Excludes:</u> federal aid & 700 property/equipment.	\$0	\$0
Preschool-Aged At-Risk (4 Year Olds) Fund (11) <u>Excludes:</u> federal aid, reimbursements & 700 property/equipment.	\$0	\$0
At Risk (K-12) Fund (13) <u>Excludes:</u> federal aid, reimbursements & 700 property/equipment.	\$5,398,185	\$3,682,878
Bilingual Education Fund (14) <u>Excludes:</u> federal aid & 700 property/equipment.	\$1,819,792	\$1,902,233
Virtual Education Fund (15) Excludes: 700 property/equipment.	\$646,705	\$1,192,222
Driver Training Fund (18) <u>Excludes:</u> 700 property/equipment.	\$0	\$0
Extraordinary School Program Fund (22) Excludes 700 property/equipment.	\$729,930	\$0
Food Service Fund (24) <u>Excludes:</u> student receipts, adult receipts, federal aid & 700 property/equipment.	\$192,019	\$0





Maintenance of Effort 2023-2024 LOCAL CONSOLIDATED PLAN

D0229 Blue Valley	2020-2021 Actuals	2021-2022 Actuals
Professional Development Fund (26) Excludes: federal aid & 700 property/equipment.	\$348,231	\$416,870
Parent Education Program Fund (28) Excludes federal aid and 700 property/equipment.	\$757,141	\$811,106
Summer School Fund (29) <u>Excludes:</u> federal aid, 700 property/equipment & 3300 community services.	\$32,170	\$129,534
Special Education Fund (30) <u>Excludes:</u> federal aid, 700 property/equipment & 3300 community services.	\$44,264,914	\$46,360,225
Career & Technical Education Fund (34) <u>Excludes:</u> federal aid, 700 property/equipment & 3300 community services.	\$5,206,035	\$5,248,632
Special Liability Expense Fund (42)	\$693,551	\$947,268
KPERS Special Retirement Contribution Fund (51)	\$22,531,917	\$23,420,011
Contingency Reserve Fund (53) <u>Excludes:</u> 460 repair of buildings, 700 property/equipment, 3300 community services & all transfers.	\$0	\$0
Activity Fund (56) Excludes all reimbursements and 700 property/equipment.	\$313,925	\$662,165
Total General Education Expenditures Sum of Funds 06-56 <u>May use higher of</u> : Total General Education Expenditures or ADA per Pupil for MOE.	\$216,623,084	\$225,386,534
Average Daily Attendance (ADA) Submitted to KIDS web application on EOYA collection.	19,781.17	20,212.27
Expenditure Per Pupil Total General Education Expenditures ÷ ADA <u>May use higher of</u> : Total General Education Expenditures or Expenditure per Pupil for MOE.	\$10,951	\$11,151

For more information, contact:

Sara (Barnes) McCullah Assistant Director School Finance (785) 296-4972 <u>smccullah@ksde.org</u>



Kansas State Department of Education 900 S.W. Jackson Street, Suite 356 Topeka, Kansas 66612-1212

(785) 296-3201

www.ksde.org

ITI F

(Revised 9-29-2023)

Maintenance of Effort

2023-2024 LOCAL CONSOLIDATED PLAN

The following are the USD's general education expenditures for Title I Maintenance of Effort. 2020-2021 expenditures are from the 2021-2022 USD budget and 2021-2022 expenditures are from the 2022-2023 USD budget.

D0230 Spring Hill	2020-2021 Actuals	2021-2022 Actuals
General Fund (06) <u>Excludes:</u> all federal revenue (except PL 874), reimbursements, 460 repair of buildings, 700 property/equipment, 3300 community services, 4300 architectural and engineering services, and transfers (except Special Reserve Fund).	\$17,128,379	\$18,953,013
Supplemental General Fund (08) <u>Excludes:</u> reimbursements, 460 repair of buildings, 700 property/equipment, 3300 community services, 4300 architectural & engineering services & transfers.	\$7,167,550	\$7,392,114
Adult Education Fund (10) Excludes: federal aid & 700 property/equipment.	\$0	\$0
Preschool-Aged At-Risk (4 Year Olds) Fund (11) <u>Excludes:</u> federal aid, reimbursements & 700 property/equipment.	\$46,408	\$47,046
At Risk (K-12) Fund (13) <u>Excludes:</u> federal aid, reimbursements & 700 property/equipment.	\$979,964	\$859,736
Bilingual Education Fund (14) <u>Excludes:</u> federal aid & 700 property/equipment.	\$126,533	\$125,864
Virtual Education Fund (15) Excludes: 700 property/equipment.	\$11,685,400	\$8,468,840
Driver Training Fund (18) <u>Excludes:</u> 700 property/equipment.	\$31,265	\$43,148
Extraordinary School Program Fund (22) Excludes 700 property/equipment.	\$0	\$0
Food Service Fund (24) <u>Excludes:</u> student receipts, adult receipts, federal aid & 700 property/equipment.	\$0	\$0





D0230 Spring Hill	2020-2021 Actuals	2021-2022 Actuals
Professional Development Fund (26) <u>Excludes:</u> federal aid & 700 property/equipment.	\$151,099	\$132,170
Parent Education Program Fund (28) Excludes federal aid and 700 property/equipment.	\$32,000	\$36,000
Summer School Fund (29) <u>Excludes:</u> federal aid, 700 property/equipment & 3300 community services.	\$0	\$0
Special Education Fund (30) <u>Excludes:</u> federal aid, 700 property/equipment & 3300 community services.	\$5,883,480	\$5,600,804
Career & Technical Education Fund (34) <u>Excludes:</u> federal aid, 700 property/equipment & 3300 community services.	\$521,241	\$605,046
Special Liability Expense Fund (42)	\$56,795	\$38,801
KPERS Special Retirement Contribution Fund (51)	\$3,737,460	\$4,046,865
Contingency Reserve Fund (53) <u>Excludes:</u> 460 repair of buildings, 700 property/equipment, 3300 community services & all transfers.	\$0	\$0
Activity Fund (56) Excludes all reimbursements and 700 property/equipment.	\$283,430	\$298,324
Total General Education Expenditures Sum of Funds 06-56 <u>May use higher of</u> : Total General Education Expenditures or ADA per Pupil for MOE.	\$47,831,004	\$46,647,771
Average Daily Attendance (ADA) Submitted to KIDS web application on EOYA collection.	5,303.83	5,188.19
Expenditure Per Pupil Total General Education Expenditures ÷ ADA <u>May use higher of</u> : Total General Education Expenditures or Expenditure per Pupil for MOE.	\$9,018	\$8,991

For more information, contact:

Sara (Barnes) McCullah Assistant Director School Finance (785) 296-4972 <u>smccullah@ksde.org</u>



Kansas State Department of Education 900 S.W. Jackson Street, Suite 356 Topeka, Kansas 66612-1212

(785) 296-3201

www.ksde.org

ITI F

(Revised 9-29-2023)

Maintenance of Effort

2023-2024 LOCAL CONSOLIDATED PLAN

The following are the USD's general education expenditures for Title I Maintenance of Effort. 2020-2021 expenditures are from the 2021-2022 USD budget and 2021-2022 expenditures are from the 2022-2023 USD budget.

D0231 Gardner-Edgerton-Antioch	2020-2021 Actuals	2021-2022 Actuals
General Fund (06) <u>Excludes:</u> all federal revenue (except PL 874), reimbursements, 460 repair of buildings, 700 property/equipment, 3300 community services, 4300 architectural and engineering services, and transfers (except Special Reserve Fund).	\$24,403,173	\$24,409,308
Supplemental General Fund (08) <u>Excludes:</u> reimbursements, 460 repair of buildings, 700 property/equipment, 3300 community services, 4300 architectural & engineering services & transfers.	\$12,759,513	\$13,166,895
Adult Education Fund (10) <u>Excludes:</u> federal aid & 700 property/equipment.	\$0	\$0
Preschool-Aged At-Risk (4 Year Olds) Fund (11) <u>Excludes:</u> federal aid, reimbursements & 700 property/equipment.	\$0	\$46,895
At Risk (K-12) Fund (13) <u>Excludes:</u> federal aid, reimbursements & 700 property/equipment.	\$2,577,332	\$3,660,367
Bilingual Education Fund (14) <u>Excludes:</u> federal aid & 700 property/equipment.	\$249,985	\$282,865
Virtual Education Fund (15) Excludes: 700 property/equipment.	\$0	\$0
Driver Training Fund (18) <u>Excludes:</u> 700 property/equipment.	\$77,481	\$87,836
Extraordinary School Program Fund (22) Excludes 700 property/equipment.	\$31,936	\$233,506
Food Service Fund (24) <u>Excludes:</u> student receipts, adult receipts, federal aid & 700 property/equipment.	\$0	\$0





D0231 Gardner-Edgerton-Antioch	2020-2021 Actuals	2021-2022 Actuals
Professional Development Fund (26) Excludes: federal aid & 700 property/equipment.	\$70,705	\$34,447
Parent Education Program Fund (28) Excludes federal aid and 700 property/equipment.	\$114,275	\$127,497
Summer School Fund (29) <u>Excludes:</u> federal aid, 700 property/equipment & 3300 community services.	\$297	\$40,568
Special Education Fund (30) <u>Excludes:</u> federal aid, 700 property/equipment & 3300 community services.	\$13,071,884	\$14,416,464
Career & Technical Education Fund (34) <u>Excludes:</u> federal aid, 700 property/equipment & 3300 community services.	\$947,814	\$992,601
Special Liability Expense Fund (42)	\$125,000	\$229,595
KPERS Special Retirement Contribution Fund (51)	\$6,503,555	\$6,958,279
Contingency Reserve Fund (53) <u>Excludes:</u> 460 repair of buildings, 700 property/equipment, 3300 community services & all transfers.	\$245,773	\$1,243,801
Activity Fund (56) Excludes all reimbursements and 700 property/equipment.	\$65,438	\$192,680
Total General Education Expenditures Sum of Funds 06-56 <u>May use higher of</u> : Total General Education Expenditures or ADA per Pupil for MOE.	\$61,244,161	\$66,123,604
Average Daily Attendance (ADA) Submitted to KIDS web application on EOYA collection.	5,028.86	5,337.11
Expenditure Per Pupil		
Total General Education Expenditures ÷ ADA <u>May use higher of:</u> Total General Education Expenditures or Expenditure per Pupil for MOE.	\$12,179	\$12,389

For more information, contact:

Sara (Barnes) McCullah Assistant Director School Finance (785) 296-4972 <u>smccullah@ksde.org</u>



Kansas State Department of Education 900 S.W. Jackson Street, Suite 356 Topeka, Kansas 66612-1212

(785) 296-3201

www.ksde.org

Maintenance of Effort

2023-2024 LOCAL CONSOLIDATED PLAN

The following are the USD's general education expenditures for Title I Maintenance of Effort. 2020-2021 expenditures are from the 2021-2022 USD budget and 2021-2022 expenditures are from the 2022-2023 USD budget.

D0232 Desoto	2020-2021 Actuals	2021-2022 Actuals
General Fund (06) <u>Excludes:</u> all federal revenue (except PL 874), reimbursements, 460 repair of buildings, 700 property/equipment, 3300 community services, 4300 architectural and engineering services, and transfers (except Special Reserve Fund).	\$36,618,615	\$37,899,537
Supplemental General Fund (08) <u>Excludes:</u> reimbursements, 460 repair of buildings, 700 property/equipment, 3300 community services, 4300 architectural & engineering services & transfers.	\$7,595,799	\$8,081,901
Adult Education Fund (10) <u>Excludes:</u> federal aid & 700 property/equipment.	\$0	\$0
Preschool-Aged At-Risk (4 Year Olds) Fund (11) <u>Excludes:</u> federal aid, reimbursements & 700 property/equipment.	\$58,603	\$68,022
At Risk (K-12) Fund (13) <u>Excludes:</u> federal aid, reimbursements & 700 property/equipment.	\$2,613,032	\$2,543,460
Bilingual Education Fund (14) <u>Excludes:</u> federal aid & 700 property/equipment.	\$421,775	\$492,376
Virtual Education Fund (15) Excludes: 700 property/equipment.	\$0	\$103,188
Driver Training Fund (18) <u>Excludes:</u> 700 property/equipment.	\$50,794	\$37,370
Extraordinary School Program Fund (22) Excludes 700 property/equipment.	\$0	\$0
Food Service Fund (24) <u>Excludes:</u> student receipts, adult receipts, federal aid & 700 property/equipment.	\$0	\$0





D0232 Desoto	2020-2021 Actuals	2021-2022 Actuals
Professional Development Fund (26) Excludes: federal aid & 700 property/equipment.	\$38,264	\$41,705
Parent Education Program Fund (28) Excludes federal aid and 700 property/equipment.	\$133,192	\$181,406
Summer School Fund (29) <u>Excludes:</u> federal aid, 700 property/equipment & 3300 community services.	\$0	\$0
Special Education Fund (30) <u>Excludes:</u> federal aid, 700 property/equipment & 3300 community services.	\$10,862,006	\$11,131,816
Career & Technical Education Fund (34) <u>Excludes:</u> federal aid, 700 property/equipment & 3300 community services.	\$2,202,284	\$2,186,358
Special Liability Expense Fund (42)	\$0	\$0
KPERS Special Retirement Contribution Fund (51)	\$6,372,564	\$6,767,481
Contingency Reserve Fund (53) <u>Excludes:</u> 460 repair of buildings, 700 property/equipment, 3300 community services & all transfers.	\$0	\$0
Activity Fund (56) Excludes all reimbursements and 700 property/equipment.	\$140,748	\$134,715
Total General Education Expenditures Sum of Funds 06-56 <u>May use higher of</u> : Total General Education Expenditures or ADA per Pupil for MOE.	\$67,107,676	\$69,669,335
Average Daily Attendance (ADA) Submitted to KIDS web application on EOYA collection.	6,716.96	6,829.11
Expenditure Per Pupil		
Total General Education Expenditures ÷ ADA <u>May use higher of:</u> Total General Education Expenditures or Expenditure per Pupil for MOE.	\$9,991	\$10,202

For more information, contact:

Sara (Barnes) McCullah Assistant Director School Finance (785) 296-4972 <u>smccullah@ksde.org</u>



Kansas State Department of Education 900 S.W. Jackson Street, Suite 356 Topeka, Kansas 66612-1212

(785) 296-3201

www.ksde.org

Maintenance of Effort

2023-2024 LOCAL CONSOLIDATED PLAN

The following are the USD's general education expenditures for Title I Maintenance of Effort. 2020-2021 expenditures are from the 2021-2022 USD budget and 2021-2022 expenditures are from the 2022-2023 USD budget.

D0233 Olathe	2020-2021 Actuals	2021-2022 Actuals
General Fund (06) <u>Excludes:</u> all federal revenue (except PL 874), reimbursements, 460 repair of buildings, 700 property/equipment, 3300 community services, 4300 architectural and engineering services, and transfers (except Special Reserve Fund).	\$160,310,192	\$163,709,797
Supplemental General Fund (08) <u>Excludes:</u> reimbursements, 460 repair of buildings, 700 property/equipment, 3300 community services, 4300 architectural & engineering services & transfers.	\$36,854,693	\$35,865,745
Adult Education Fund (10) <u>Excludes:</u> federal aid & 700 property/equipment.	\$0	\$0
Preschool-Aged At-Risk (4 Year Olds) Fund (11) Excludes: federal aid, reimbursements & 700 property/equipment.	\$599,627	\$538,457
At Risk (K-12) Fund (13) Excludes: federal aid, reimbursements & 700 property/equipment.	\$23,725,034	\$27,043,226
Bilingual Education Fund (14) <u>Excludes:</u> federal aid & 700 property/equipment.	\$5,477,650	\$5,292,809
Virtual Education Fund (15) Excludes: 700 property/equipment.	\$190,499	\$228,784
Driver Training Fund (18) <u>Excludes:</u> 700 property/equipment.	\$110,711	\$122,767
Extraordinary School Program Fund (22) Excludes 700 property/equipment.	\$0	\$0
Food Service Fund (24) <u>Excludes:</u> student receipts, adult receipts, federal aid & 700 property/equipment.	\$1,447,388	\$0





D0233 Olathe	2020-2021 Actuals	2021-2022 Actuals
Professional Development Fund (26) Excludes: federal aid & 700 property/equipment.	\$276,410	\$338,647
Parent Education Program Fund (28) Excludes federal aid and 700 property/equipment.	\$1,840,736	\$1,821,363
Summer School Fund (29) <u>Excludes:</u> federal aid, 700 property/equipment & 3300 community services.	\$159,531	\$153,007
Special Education Fund (30) <u>Excludes:</u> federal aid, 700 property/equipment & 3300 community services.	\$65,905,490	\$64,676,894
Career & Technical Education Fund (34) <u>Excludes:</u> federal aid, 700 property/equipment & 3300 community services.	\$8,169,600	\$7,453,084
Special Liability Expense Fund (42)	\$609,203	\$512,636
KPERS Special Retirement Contribution Fund (51)	\$33,250,648	\$35,853,276
Contingency Reserve Fund (53) <u>Excludes:</u> 460 repair of buildings, 700 property/equipment, 3300 community services & all transfers.	\$5,263,068	\$0
Activity Fund (56) Excludes all reimbursements and 700 property/equipment.	\$933,327	\$1,772,116
Total General Education Expenditures Sum of Funds 06-56 <u>May use higher of</u> : Total General Education Expenditures or ADA per Pupil for MOE.	\$345,123,807	\$345,382,608
Average Daily Attendance (ADA) Submitted to KIDS web application on EOYA collection.	23,588.07	25,845.03
Expenditure Per Pupil		
Total General Education Expenditures ÷ ADA <u>May use higher of</u> : Total General Education Expenditures or Expenditure per Pupil for MOE.	\$14,631	\$13,364

For more information, contact:

Sara (Barnes) McCullah Assistant Director School Finance (785) 296-4972 <u>smccullah@ksde.org</u>



Kansas State Department of Education 900 S.W. Jackson Street, Suite 356 Topeka, Kansas 66612-1212

(785) 296-3201

www.ksde.org

ITI F

(Revised 9-29-2023)

Maintenance of Effort

2023-2024 LOCAL CONSOLIDATED PLAN

The following are the USD's general education expenditures for Title I Maintenance of Effort. 2020-2021 expenditures are from the 2021-2022 USD budget and 2021-2022 expenditures are from the 2022-2023 USD budget.

D0234 Fort Scott	2020-2021 Actuals	2021-2022 Actuals
General Fund (06) <u>Excludes:</u> all federal revenue (except PL 874), reimbursements, 460 repair of buildings, 700 property/equipment, 3300 community services, 4300 architectural and engineering services, and transfers (except Special Reserve Fund).	\$6,540,393	\$6,405,437
Supplemental General Fund (08) <u>Excludes:</u> reimbursements, 460 repair of buildings, 700 property/equipment, 3300 community services, 4300 architectural & engineering services & transfers.	\$1,570,499	\$1,572,163
Adult Education Fund (10) <u>Excludes:</u> federal aid & 700 property/equipment.	\$0	\$0
Preschool-Aged At-Risk (4 Year Olds) Fund (11) Excludes: federal aid, reimbursements & 700 property/equipment.	\$223,233	\$300,410
At Risk (K-12) Fund (13) Excludes: federal aid, reimbursements & 700 property/equipment.	\$5,002,860	\$5,430,199
Bilingual Education Fund (14) <u>Excludes:</u> federal aid & 700 property/equipment.	\$14,169	\$13,540
Virtual Education Fund (15) Excludes: 700 property/equipment.	\$8,838	\$8,954
Driver Training Fund (18) <u>Excludes:</u> 700 property/equipment.	\$17,538	\$12,605
Extraordinary School Program Fund (22) Excludes 700 property/equipment.	\$0	\$0
Food Service Fund (24) <u>Excludes:</u> student receipts, adult receipts, federal aid & 700 property/equipment.	\$0	\$0





D0234 Fort Scott	2020-2021 Actuals	2021-2022 Actuals
Professional Development Fund (26) Excludes: federal aid & 700 property/equipment.	\$20,191	\$12,878
Parent Education Program Fund (28) Excludes federal aid and 700 property/equipment.	\$24,000	\$13,500
Summer School Fund (29) <u>Excludes:</u> federal aid, 700 property/equipment & 3300 community services.	\$0	\$0
Special Education Fund (30) <u>Excludes:</u> federal aid, 700 property/equipment & 3300 community services.	\$2,807,347	\$2,772,256
Career & Technical Education Fund (34) <u>Excludes:</u> federal aid, 700 property/equipment & 3300 community services.	\$664,854	\$642,685
Special Liability Expense Fund (42)	\$0	\$0
KPERS Special Retirement Contribution Fund (51)	\$1,914,923	\$2,007,880
Contingency Reserve Fund (53) <u>Excludes:</u> 460 repair of buildings, 700 property/equipment, 3300 community services & all transfers.	\$65,731	\$120,390
Activity Fund (56) Excludes all reimbursements and 700 property/equipment.	\$0	\$73,067
Total General Education Expenditures Sum of Funds 06-56 <u>May use higher of</u> : Total General Education Expenditures or ADA per Pupil for MOE.	\$18,874,576	\$19,385,964
Average Daily Attendance (ADA) Submitted to KIDS web application on EOYA collection.	1,741.72	1,636.87
Expenditure Per Pupil		
Total General Education Expenditures ÷ ADA <u>May use higher of:</u> Total General Education Expenditures or Expenditure per Pupil for MOE.	\$10,837	\$11,843

For more information, contact:

Sara (Barnes) McCullah Assistant Director School Finance (785) 296-4972 <u>smccullah@ksde.org</u>



Kansas State Department of Education 900 S.W. Jackson Street, Suite 356 Topeka, Kansas 66612-1212

(785) 296-3201

www.ksde.org

ITI F

(Revised 9-29-2023)

Maintenance of Effort

2023-2024 LOCAL CONSOLIDATED PLAN

The following are the USD's general education expenditures for Title I Maintenance of Effort. 2020-2021 expenditures are from the 2021-2022 USD budget and 2021-2022 expenditures are from the 2022-2023 USD budget.

D0235 Uniontown	2020-2021 Actuals	2021-2022 Actuals
General Fund (06) <u>Excludes:</u> all federal revenue (except PL 874), reimbursements, 460 repair of buildings, 700 property/equipment, 3300 community services, 4300 architectural and engineering services, and transfers (except Special Reserve Fund).	\$3,335,602	\$3,287,688
Supplemental General Fund (08) <u>Excludes:</u> reimbursements, 460 repair of buildings, 700 property/equipment, 3300 community services, 4300 architectural & engineering services & transfers.	\$475,070	\$539,687
Adult Education Fund (10) <u>Excludes:</u> federal aid & 700 property/equipment.	\$0	\$0
Preschool-Aged At-Risk (4 Year Olds) Fund (11) <u>Excludes:</u> federal aid, reimbursements & 700 property/equipment.	\$74,204	\$72,808
At Risk (K-12) Fund (13) <u>Excludes:</u> federal aid, reimbursements & 700 property/equipment.	\$480,444	\$671,792
Bilingual Education Fund (14) <u>Excludes:</u> federal aid & 700 property/equipment.	\$0	\$0
Virtual Education Fund (15) Excludes: 700 property/equipment.	\$0	\$16,700
Driver Training Fund (18) <u>Excludes:</u> 700 property/equipment.	\$7,176	\$7,282
Extraordinary School Program Fund (22) Excludes 700 property/equipment.	\$0	\$0
Food Service Fund (24) <u>Excludes:</u> student receipts, adult receipts, federal aid & 700 property/equipment.	\$35,146	\$0





Maintenance of Effort

2023-2024 LOCAL CONSOLIDATED PLAN

D0235 Uniontown	2020-2021 Actuals	2021-2022 Actuals
Professional Development Fund (26) Excludes: federal aid & 700 property/equipment.	\$5,315	\$4,345
Parent Education Program Fund (28) Excludes federal aid and 700 property/equipment.	\$0	\$0
Summer School Fund (29) <u>Excludes:</u> federal aid, 700 property/equipment & 3300 community services.	\$0	\$0
Special Education Fund (30) <u>Excludes:</u> federal aid, 700 property/equipment & 3300 community services.	\$690,368	\$748,112
Career & Technical Education Fund (34) <u>Excludes:</u> federal aid, 700 property/equipment & 3300 community services.	\$121,288	\$135,186
Special Liability Expense Fund (42)	\$0	\$0
KPERS Special Retirement Contribution Fund (51)	\$454,004	\$472,226
Contingency Reserve Fund (53) <u>Excludes:</u> 460 repair of buildings, 700 property/equipment, 3300 community services & all transfers.	\$8,927	\$8,085
Activity Fund (56) Excludes all reimbursements and 700 property/equipment.	\$26,149	\$25,801
Total General Education Expenditures Sum of Funds 06-56 <u>May use higher of</u> : Total General Education Expenditures or ADA per Pupil for MOE.	\$5,713,693	\$5,989,712
Average Daily Attendance (ADA) Submitted to KIDS web application on EOYA collection.	422.89	431.26
Expenditure Per Pupil		
Total General Education Expenditures ÷ ADA <u>May use higher of</u> : Total General Education Expenditures or Expenditure per Pupil for MOE.	\$13,511	\$13,889

For more information, contact:

Sara (Barnes) McCullah Assistant Director School Finance (785) 296-4972 <u>smccullah@ksde.org</u>



Kansas State Department of Education 900 S.W. Jackson Street, Suite 356 Topeka, Kansas 66612-1212

(785) 296-3201

www.ksde.org

ITI F

(Revised 9-29-2023)

Maintenance of Effort

2023-2024 LOCAL CONSOLIDATED PLAN

The following are the USD's general education expenditures for Title I Maintenance of Effort. 2020-2021 expenditures are from the 2021-2022 USD budget and 2021-2022 expenditures are from the 2022-2023 USD budget.

D0237 Smith Center	2020-2021 Actuals	2021-2022 Actuals
General Fund (06) <u>Excludes:</u> all federal revenue (except PL 874), reimbursements, 460 repair of buildings, 700 property/equipment, 3300 community services, 4300 architectural and engineering services, and transfers (except Special Reserve Fund).	\$2,941,666	\$2,737,283
Supplemental General Fund (08) <u>Excludes:</u> reimbursements, 460 repair of buildings, 700 property/equipment, 3300 community services, 4300 architectural & engineering services & transfers.	\$770,178	\$755,326
Adult Education Fund (10) <u>Excludes:</u> federal aid & 700 property/equipment.	\$0	\$0
Preschool-Aged At-Risk (4 Year Olds) Fund (11) <u>Excludes:</u> federal aid, reimbursements & 700 property/equipment.	\$0	\$0
At Risk (K-12) Fund (13) <u>Excludes:</u> federal aid, reimbursements & 700 property/equipment.	\$370,039	\$504,835
Bilingual Education Fund (14) <u>Excludes:</u> federal aid & 700 property/equipment.	\$1,000	\$1,000
Virtual Education Fund (15) Excludes: 700 property/equipment.	\$0	\$0
Driver Training Fund (18) <u>Excludes:</u> 700 property/equipment.	\$6,280	\$6,787
Extraordinary School Program Fund (22) Excludes 700 property/equipment.	\$0	\$0
Food Service Fund (24) <u>Excludes:</u> student receipts, adult receipts, federal aid & 700 property/equipment.	\$0	\$31,863





D0237 Smith Center	2020-2021 Actuals	2021-2022 Actuals
Professional Development Fund (26) Excludes: federal aid & 700 property/equipment.	\$13,192	\$5,198
Parent Education Program Fund (28) Excludes federal aid and 700 property/equipment.	\$44,701	\$46,004
Summer School Fund (29) <u>Excludes:</u> federal aid, 700 property/equipment & 3300 community services.	\$0	\$0
Special Education Fund (30) <u>Excludes:</u> federal aid, 700 property/equipment & 3300 community services.	\$940,879	\$946,595
Career & Technical Education Fund (34) <u>Excludes:</u> federal aid, 700 property/equipment & 3300 community services.	\$157,029	\$158,031
Special Liability Expense Fund (42)	\$0	\$0
KPERS Special Retirement Contribution Fund (51)	\$425,144	\$437,280
Contingency Reserve Fund (53) <u>Excludes:</u> 460 repair of buildings, 700 property/equipment, 3300 community services & all transfers.	\$19,215	\$0
Activity Fund (56) Excludes all reimbursements and 700 property/equipment.	\$6,431	\$0
Total General Education Expenditures Sum of Funds 06-56 <u>May use higher of</u> : Total General Education Expenditures or ADA per Pupil for MOE.	\$5,695,754	\$5,630,202
Average Daily Attendance (ADA) Submitted to KIDS web application on EOYA collection.	432.91	427.66
Expenditure Per Pupil Total General Education Expenditures ÷ ADA <u>May use higher of</u> : Total General Education Expenditures or Expenditure per Pupil for MOE.	\$13,157	\$13,165

For more information, contact:

Sara (Barnes) McCullah Assistant Director School Finance (785) 296-4972 <u>smccullah@ksde.org</u>



Kansas State Department of Education 900 S.W. Jackson Street, Suite 356 Topeka, Kansas 66612-1212

(785) 296-3201

www.ksde.org

ITI F

(Revised 9-29-2023)


Maintenance of Effort

2023-2024 LOCAL CONSOLIDATED PLAN

The following are the USD's general education expenditures for Title I Maintenance of Effort. 2020-2021 expenditures are from the 2021-2022 USD budget and 2021-2022 expenditures are from the 2022-2023 USD budget.

D0239 North Ottawa County	2020-2021 Actuals	2021-2022 Actuals
General Fund (06) <u>Excludes:</u> all federal revenue (except PL 874), reimbursements, 460 repair of buildings, 700 property/equipment, 3300 community services, 4300 architectural and engineering services, and transfers (except Special Reserve Fund).	\$3,703,190	\$3,710,474
Supplemental General Fund (08) <u>Excludes:</u> reimbursements, 460 repair of buildings, 700 property/equipment, 3300 community services, 4300 architectural & engineering services & transfers.	\$1,212,625	\$1,290,907
Adult Education Fund (10) <u>Excludes:</u> federal aid & 700 property/equipment.	\$0	\$0
Preschool-Aged At-Risk (4 Year Olds) Fund (11) <u>Excludes:</u> federal aid, reimbursements & 700 property/equipment.	\$0	\$0
At Risk (K-12) Fund (13) <u>Excludes:</u> federal aid, reimbursements & 700 property/equipment.	\$495,804	\$525,000
Bilingual Education Fund (14) <u>Excludes:</u> federal aid & 700 property/equipment.	\$0	\$0
Virtual Education Fund (15) Excludes: 700 property/equipment.	\$0	\$0
Driver Training Fund (18) <u>Excludes:</u> 700 property/equipment.	\$9,823	\$20,000
Extraordinary School Program Fund (22) Excludes 700 property/equipment.	\$0	\$0
Food Service Fund (24) <u>Excludes:</u> student receipts, adult receipts, federal aid & 700 property/equipment.	\$0	\$0





D0239 North Ottawa County	2020-2021 Actuals	2021-2022 Actuals
Professional Development Fund (26) Excludes: federal aid & 700 property/equipment.	\$14,771	\$23,387
Parent Education Program Fund (28) Excludes federal aid and 700 property/equipment.	\$34,279	\$35,707
Summer School Fund (29) <u>Excludes:</u> federal aid, 700 property/equipment & 3300 community services.	\$0	\$0
Special Education Fund (30) <u>Excludes:</u> federal aid, 700 property/equipment & 3300 community services.	\$1,266,807	\$1,263,398
Career & Technical Education Fund (34) <u>Excludes:</u> federal aid, 700 property/equipment & 3300 community services.	\$98,192	\$95,748
Special Liability Expense Fund (42)	\$0	\$0
KPERS Special Retirement Contribution Fund (51)	\$587,163	\$596,181
Contingency Reserve Fund (53) <u>Excludes:</u> 460 repair of buildings, 700 property/equipment, 3300 community services & all transfers.	\$217,183	\$199,950
Activity Fund (56) Excludes all reimbursements and 700 property/equipment.	\$48,561	\$73,282
Total General Education Expenditures Sum of Funds 06-56 <u>May use higher of</u> : Total General Education Expenditures or ADA per Pupil for MOE.	\$7,688,398	\$7,834,034
Average Daily Attendance (ADA) Submitted to KIDS web application on EOYA collection.	560.57	593.02
Expenditure Per Pupil		
Total General Education Expenditures ÷ ADA <u>May use higher of</u> : Total General Education Expenditures or Expenditure per Pupil for MOE.	\$13,715	\$13,210

For more information, contact:

Sara (Barnes) McCullah Assistant Director School Finance (785) 296-4972 <u>smccullah@ksde.org</u>



Kansas State Department of Education 900 S.W. Jackson Street, Suite 356 Topeka, Kansas 66612-1212

(785) 296-3201

www.ksde.org

ITI F

(Revised 9-29-2023)

Maintenance of Effort

2023-2024 LOCAL CONSOLIDATED PLAN

The following are the USD's general education expenditures for Title I Maintenance of Effort. 2020-2021 expenditures are from the 2021-2022 USD budget and 2021-2022 expenditures are from the 2022-2023 USD budget.

D0240 Twin Valley	2020-2021 Actuals	2021-2022 Actuals
General Fund (06) <u>Excludes:</u> all federal revenue (except PL 874), reimbursements, 460 repair of buildings, 700 property/equipment, 3300 community services, 4300 architectural and engineering services, and transfers (except Special Reserve Fund).	\$4,235,955	\$3,836,714
Supplemental General Fund (08) <u>Excludes:</u> reimbursements, 460 repair of buildings, 700 property/equipment, 3300 community services, 4300 architectural & engineering services & transfers.	\$333,471	\$1,093,443
Adult Education Fund (10) <u>Excludes:</u> federal aid & 700 property/equipment.	\$0	\$0
Preschool-Aged At-Risk (4 Year Olds) Fund (11) <u>Excludes:</u> federal aid, reimbursements & 700 property/equipment.	\$91,204	\$82,280
At Risk (K-12) Fund (13) <u>Excludes:</u> federal aid, reimbursements & 700 property/equipment.	\$383,195	\$308,796
Bilingual Education Fund (14) <u>Excludes:</u> federal aid & 700 property/equipment.	\$0	\$0
Virtual Education Fund (15) Excludes: 700 property/equipment.	\$0	\$0
Driver Training Fund (18) <u>Excludes:</u> 700 property/equipment.	\$0	\$0
Extraordinary School Program Fund (22) Excludes 700 property/equipment.	\$0	\$0
Food Service Fund (24) <u>Excludes:</u> student receipts, adult receipts, federal aid & 700 property/equipment.	\$0	\$0





D0240 Twin Valley	2020-2021 Actuals	2021-2022 Actuals
Professional Development Fund (26) Excludes: federal aid & 700 property/equipment.	\$6,877	\$26,423
Parent Education Program Fund (28) Excludes federal aid and 700 property/equipment.	\$45,711	\$57,670
Summer School Fund (29) <u>Excludes:</u> federal aid, 700 property/equipment & 3300 community services.	\$0	\$0
Special Education Fund (30) <u>Excludes:</u> federal aid, 700 property/equipment & 3300 community services.	\$887,763	\$995,008
Career & Technical Education Fund (34) <u>Excludes:</u> federal aid, 700 property/equipment & 3300 community services.	\$171,072	\$159,988
Special Liability Expense Fund (42)	\$0	\$0
KPERS Special Retirement Contribution Fund (51)	\$553,167	\$574,212
Contingency Reserve Fund (53) <u>Excludes:</u> 460 repair of buildings, 700 property/equipment, 3300 community services & all transfers.	\$70,000	\$0
Activity Fund (56) Excludes all reimbursements and 700 property/equipment.	\$0	\$100,000
Total General Education Expenditures Sum of Funds 06-56 <u>May use higher of</u> : Total General Education Expenditures or ADA per Pupil for MOE.	\$6,778,415	\$7,234,534
Average Daily Attendance (ADA) Submitted to KIDS web application on EOYA collection.	541.46	545.65
Expenditure Per Pupil		
Total General Education Expenditures ÷ ADA <u>May use higher of</u> : Total General Education Expenditures or Expenditure per Pupil for MOE.	\$12,519	\$13,259

For more information, contact:

Sara (Barnes) McCullah Assistant Director School Finance (785) 296-4972 <u>smccullah@ksde.org</u>



Kansas State Department of Education 900 S.W. Jackson Street, Suite 356 Topeka, Kansas 66612-1212

(785) 296-3201

www.ksde.org

ITI F

(Revised 9-29-2023)

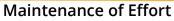
Maintenance of Effort

2023-2024 LOCAL CONSOLIDATED PLAN

The following are the USD's general education expenditures for Title I Maintenance of Effort. 2020-2021 expenditures are from the 2021-2022 USD budget and 2021-2022 expenditures are from the 2022-2023 USD budget.

D0241 Wallace County Schools	2020-2021 Actuals	2021-2022 Actuals
General Fund (06) <u>Excludes:</u> all federal revenue (except PL 874), reimbursements, 460 repair of buildings, 700 property/equipment, 3300 community services, 4300 architectural and engineering services, and transfers (except Special Reserve Fund).	\$1,638,493	\$1,730,528
Supplemental General Fund (08) <u>Excludes:</u> reimbursements, 460 repair of buildings, 700 property/equipment, 3300 community services, 4300 architectural & engineering services & transfers.	\$187,127	\$457,271
Adult Education Fund (10) Excludes: federal aid & 700 property/equipment.	\$0	\$0
Preschool-Aged At-Risk (4 Year Olds) Fund (11) <u>Excludes:</u> federal aid, reimbursements & 700 property/equipment.	\$0	\$0
At Risk (K-12) Fund (13) <u>Excludes:</u> federal aid, reimbursements & 700 property/equipment.	\$189,751	\$56,430
Bilingual Education Fund (14) <u>Excludes:</u> federal aid & 700 property/equipment.	\$0	\$0
Virtual Education Fund (15) <u>Excludes:</u> 700 property/equipment.	\$0	\$0
Driver Training Fund (18) <u>Excludes:</u> 700 property/equipment.	\$5,555	\$4,977
Extraordinary School Program Fund (22) Excludes 700 property/equipment.	\$0	\$0
Food Service Fund (24) <u>Excludes:</u> student receipts, adult receipts, federal aid & 700 property/equipment.	\$62,459	\$40,427





D0241 Wallace County Schools	2020-2021 Actuals	2021-2022 Actuals
Professional Development Fund (26) Excludes: federal aid & 700 property/equipment.	\$1,124	\$0
Parent Education Program Fund (28) Excludes federal aid and 700 property/equipment.	\$0	\$0
Summer School Fund (29) <u>Excludes:</u> federal aid, 700 property/equipment & 3300 community services.	\$0	\$0
Special Education Fund (30) <u>Excludes:</u> federal aid, 700 property/equipment & 3300 community services.	\$263,461	\$202,916
Career & Technical Education Fund (34) <u>Excludes:</u> federal aid, 700 property/equipment & 3300 community services.	\$0	\$0
Special Liability Expense Fund (42)	\$0	\$0
KPERS Special Retirement Contribution Fund (51)	\$218,261	\$224,658
Contingency Reserve Fund (53) <u>Excludes:</u> 460 repair of buildings, 700 property/equipment, 3300 community services & all transfers.	\$0	\$0
Activity Fund (56) Excludes all reimbursements and 700 property/equipment.	\$8,466	\$23,059
Total General Education Expenditures Sum of Funds 06-56 <u>May use higher of</u> : Total General Education Expenditures or ADA per Pupil for MOE.	\$2,574,697	\$2,740,266
Average Daily Attendance (ADA) Submitted to KIDS web application on EOYA collection.	170.26	167.84
Expenditure Per Pupil		
Total General Education Expenditures ÷ ADA <u>May use higher of</u> : Total General Education Expenditures or Expenditure per Pupil for MOE.	\$15,122	\$16,327

For more information, contact:

Sara (Barnes) McCullah Assistant Director School Finance (785) 296-4972 <u>smccullah@ksde.org</u>



Kansas State Department of Education 900 S.W. Jackson Street, Suite 356 Topeka, Kansas 66612-1212

(785) 296-3201

www.ksde.org

ITI F

(Revised 9-29-2023)

Maintenance of Effort

2023-2024 LOCAL CONSOLIDATED PLAN

The following are the USD's general education expenditures for Title I Maintenance of Effort. 2020-2021 expenditures are from the 2021-2022 USD budget and 2021-2022 expenditures are from the 2022-2023 USD budget.

D0242 Weskan	2020-2021 Actuals	2021-2022 Actuals
General Fund (06) <u>Excludes:</u> all federal revenue (except PL 874), reimbursements, 460 repair of buildings, 700 property/equipment, 3300 community services, 4300 architectural and engineering services, and transfers (except Special Reserve Fund).	\$880,143	\$902,022
Supplemental General Fund (08) <u>Excludes:</u> reimbursements, 460 repair of buildings, 700 property/equipment, 3300 community services, 4300 architectural & engineering services & transfers.	\$265,689	\$314,536
Adult Education Fund (10) <u>Excludes:</u> federal aid & 700 property/equipment.	\$0	\$0
Preschool-Aged At-Risk (4 Year Olds) Fund (11) <u>Excludes:</u> federal aid, reimbursements & 700 property/equipment.	\$0	\$0
At Risk (K-12) Fund (13) <u>Excludes:</u> federal aid, reimbursements & 700 property/equipment.	\$56,629	\$61,999
Bilingual Education Fund (14) <u>Excludes:</u> federal aid & 700 property/equipment.	\$4,504	\$4,070
Virtual Education Fund (15) Excludes: 700 property/equipment.	\$0	\$0
Driver Training Fund (18) <u>Excludes:</u> 700 property/equipment.	\$0	\$0
Extraordinary School Program Fund (22) Excludes 700 property/equipment.	\$0	\$0
Food Service Fund (24) <u>Excludes:</u> student receipts, adult receipts, federal aid & 700 property/equipment.	\$1,579	\$0





D0242 Weskan	2020-2021 Actuals	2021-2022 Actuals
Professional Development Fund (26) Excludes: federal aid & 700 property/equipment.	\$3,679	\$1,732
Parent Education Program Fund (28) Excludes federal aid and 700 property/equipment.	\$0	\$0
Summer School Fund (29) Excludes: federal aid, 700 property/equipment & 3300 community services.	\$0	\$0
Special Education Fund (30) <u>Excludes:</u> federal aid, 700 property/equipment & 3300 community services.	\$194,039	\$188,444
Career & Technical Education Fund (34) <u>Excludes:</u> federal aid, 700 property/equipment & 3300 community services.	\$18,646	\$26,612
Special Liability Expense Fund (42)	\$0	\$0
KPERS Special Retirement Contribution Fund (51)	\$115,054	\$116,454
Contingency Reserve Fund (53) <u>Excludes:</u> 460 repair of buildings, 700 property/equipment, 3300 community services & all transfers.	\$5,857	\$0
Activity Fund (56) Excludes all reimbursements and 700 property/equipment.	\$1,782	\$6,981
Total General Education Expenditures Sum of Funds 06-56 <u>May use higher of</u> : Total General Education Expenditures or ADA per Pupil for MOE.	\$1,547,601	\$1,622,850
Average Daily Attendance (ADA) Submitted to KIDS web application on EOYA collection.	94.23	101.27
Expenditure Per Pupil		
Total General Education Expenditures ÷ ADA <u>May use higher of:</u> Total General Education Expenditures or Expenditure per Pupil for MOE.	\$16,424	\$16,025

For more information, contact:

Sara (Barnes) McCullah Assistant Director School Finance (785) 296-4972 <u>smccullah@ksde.org</u>



Kansas State Department of Education 900 S.W. Jackson Street, Suite 356 Topeka, Kansas 66612-1212

(785) 296-3201

www.ksde.org

ITI F

(Revised 9-29-2023)

Maintenance of Effort

2023-2024 LOCAL CONSOLIDATED PLAN

The following are the USD's general education expenditures for Title I Maintenance of Effort. 2020-2021 expenditures are from the 2021-2022 USD budget and 2021-2022 expenditures are from the 2022-2023 USD budget.

D0243 Lebo-Waverly	2020-2021 Actuals	2021-2022 Actuals
General Fund (06) <u>Excludes:</u> all federal revenue (except PL 874), reimbursements, 460 repair of buildings, 700 property/equipment, 3300 community services, 4300 architectural and engineering services, and transfers (except Special Reserve Fund).	\$2,396,321	\$2,665,111
Supplemental General Fund (08) <u>Excludes:</u> reimbursements, 460 repair of buildings, 700 property/equipment, 3300 community services, 4300 architectural & engineering services & transfers.	\$1,017,074	\$731,557
Adult Education Fund (10) <u>Excludes:</u> federal aid & 700 property/equipment.	\$0	\$0
Preschool-Aged At-Risk (4 Year Olds) Fund (11) <u>Excludes:</u> federal aid, reimbursements & 700 property/equipment.	\$15,173	\$10,103
At Risk (K-12) Fund (13) <u>Excludes:</u> federal aid, reimbursements & 700 property/equipment.	\$397,086	\$420,276
Bilingual Education Fund (14) <u>Excludes:</u> federal aid & 700 property/equipment.	\$0	\$0
Virtual Education Fund (15) Excludes: 700 property/equipment.	\$0	\$0
Driver Training Fund (18) <u>Excludes:</u> 700 property/equipment.	\$64	\$8,718
Extraordinary School Program Fund (22) Excludes 700 property/equipment.	\$0	\$0
Food Service Fund (24) <u>Excludes:</u> student receipts, adult receipts, federal aid & 700 property/equipment.	\$44,769	\$0





D0243 Lebo-Waverly	2020-2021 Actuals	2021-2022 Actuals
Professional Development Fund (26) Excludes: federal aid & 700 property/equipment.	\$221	\$0
Parent Education Program Fund (28) Excludes federal aid and 700 property/equipment.	\$0	\$0
Summer School Fund (29) <u>Excludes:</u> federal aid, 700 property/equipment & 3300 community services.	\$0	\$0
Special Education Fund (30) <u>Excludes:</u> federal aid, 700 property/equipment & 3300 community services.	\$1,024,447	\$1,184,463
Career & Technical Education Fund (34) <u>Excludes:</u> federal aid, 700 property/equipment & 3300 community services.	\$173,715	\$184,796
Special Liability Expense Fund (42)	\$0	\$0
KPERS Special Retirement Contribution Fund (51)	\$455,646	\$482,833
Contingency Reserve Fund (53) <u>Excludes:</u> 460 repair of buildings, 700 property/equipment, 3300 community services & all transfers.	\$0	\$0
Activity Fund (56) Excludes all reimbursements and 700 property/equipment.	\$0	\$0
Total General Education Expenditures Sum of Funds 06-56 <u>May use higher of</u> : Total General Education Expenditures or ADA per Pupil for MOE.	\$5,524,516	\$5,687,857
Average Daily Attendance (ADA) Submitted to KIDS web application on EOYA collection.	400.48	431.09
Expenditure Per Pupil		
Total General Education Expenditures ÷ ADA <u>May use higher of:</u> Total General Education Expenditures or Expenditure per Pupil for MOE.	\$13,795	\$13,194

For more information, contact:

Sara (Barnes) McCullah Assistant Director School Finance (785) 296-4972 <u>smccullah@ksde.org</u>



Kansas State Department of Education 900 S.W. Jackson Street, Suite 356 Topeka, Kansas 66612-1212

(785) 296-3201

www.ksde.org

ITI F

(Revised 9-29-2023)

Maintenance of Effort

2023-2024 LOCAL CONSOLIDATED PLAN

The following are the USD's general education expenditures for Title I Maintenance of Effort. 2020-2021 expenditures are from the 2021-2022 USD budget and 2021-2022 expenditures are from the 2022-2023 USD budget.

D0244 Burlington	2020-2021 Actuals	2021-2022 Actuals
General Fund (06) <u>Excludes:</u> all federal revenue (except PL 874), reimbursements, 460 repair of buildings, 700 property/equipment, 3300 community services, 4300 architectural and engineering services, and transfers (except Special Reserve Fund).	\$5,721,257	\$4,804,974
Supplemental General Fund (08) <u>Excludes:</u> reimbursements, 460 repair of buildings, 700 property/equipment, 3300 community services, 4300 architectural & engineering services & transfers.	\$866,666	\$1,568,348
Adult Education Fund (10) <u>Excludes:</u> federal aid & 700 property/equipment.	\$0	\$0
Preschool-Aged At-Risk (4 Year Olds) Fund (11) <u>Excludes:</u> federal aid, reimbursements & 700 property/equipment.	\$51,114	\$40,609
At Risk (K-12) Fund (13) <u>Excludes:</u> federal aid, reimbursements & 700 property/equipment.	\$328,755	\$698,521
Bilingual Education Fund (14) <u>Excludes:</u> federal aid & 700 property/equipment.	\$0	\$10,000
Virtual Education Fund (15) Excludes: 700 property/equipment.	\$0	\$0
Driver Training Fund (18) <u>Excludes:</u> 700 property/equipment.	\$6,859	\$6,691
Extraordinary School Program Fund (22) Excludes 700 property/equipment.	\$0	\$0
Food Service Fund (24) <u>Excludes:</u> student receipts, adult receipts, federal aid & 700 property/equipment.	\$0	\$0





Maintenance of Effort

2023-2024 LOCAL CONSOLIDATED PLAN

D0244 Burlington	2020-2021 Actuals	2021-2022 Actuals
Professional Development Fund (26) Excludes: federal aid & 700 property/equipment.	\$47,272	\$33,724
Parent Education Program Fund (28) Excludes federal aid and 700 property/equipment.	\$0	\$0
Summer School Fund (29) <u>Excludes:</u> federal aid, 700 property/equipment & 3300 community services.	\$0	\$0
Special Education Fund (30) <u>Excludes:</u> federal aid, 700 property/equipment & 3300 community services.	\$2,321,614	\$2,054,390
Career & Technical Education Fund (34) <u>Excludes:</u> federal aid, 700 property/equipment & 3300 community services.	\$350,752	\$297,810
Special Liability Expense Fund (42)	\$0	\$0
KPERS Special Retirement Contribution Fund (51)	\$1,242,011	\$1,327,854
Contingency Reserve Fund (53) <u>Excludes:</u> 460 repair of buildings, 700 property/equipment, 3300 community services & all transfers.	\$0	\$0
Activity Fund (56) Excludes all reimbursements and 700 property/equipment.	\$45,530	\$55,145
Total General Education Expenditures Sum of Funds 06-56 <u>May use higher of</u> : Total General Education Expenditures or ADA per Pupil for MOE.	\$10,981,830	\$10,898,066
Average Daily Attendance (ADA) Submitted to KIDS web application on EOYA collection.	872.21	820.71
Expenditure Per Pupil		
Total General Education Expenditures ÷ ADA <u>May use higher of</u> : Total General Education Expenditures or Expenditure per Pupil for MOE.	\$12,591	\$13,279

For more information, contact:

Sara (Barnes) McCullah Assistant Director School Finance (785) 296-4972 <u>smccullah@ksde.org</u>



Kansas State Department of Education 900 S.W. Jackson Street, Suite 356 Topeka, Kansas 66612-1212

(785) 296-3201

www.ksde.org

ITI F

(Revised 9-29-2023)

Maintenance of Effort

2023-2024 LOCAL CONSOLIDATED PLAN

The following are the USD's general education expenditures for Title I Maintenance of Effort. 2020-2021 expenditures are from the 2021-2022 USD budget and 2021-2022 expenditures are from the 2022-2023 USD budget.

D0245 Leroy-Gridley	2020-2021 Actuals	2021-2022 Actuals
General Fund (06) <u>Excludes:</u> all federal revenue (except PL 874), reimbursements, 460 repair of buildings, 700 property/equipment, 3300 community services, 4300 architectural and engineering services, and transfers (except Special Reserve Fund).	\$1,567,191	\$1,559,439
Supplemental General Fund (08) <u>Excludes:</u> reimbursements, 460 repair of buildings, 700 property/equipment, 3300 community services, 4300 architectural & engineering services & transfers.	\$552,901	\$525,517
Adult Education Fund (10) Excludes: federal aid & 700 property/equipment.	\$0	\$0
Preschool-Aged At-Risk (4 Year Olds) Fund (11) <u>Excludes:</u> federal aid, reimbursements & 700 property/equipment.	\$0	\$0
At Risk (K-12) Fund (13) <u>Excludes:</u> federal aid, reimbursements & 700 property/equipment.	\$151,179	\$148,409
Bilingual Education Fund (14) <u>Excludes:</u> federal aid & 700 property/equipment.	\$0	\$0
Virtual Education Fund (15) <u>Excludes:</u> 700 property/equipment.	\$0	\$0
Driver Training Fund (18) <u>Excludes:</u> 700 property/equipment.	\$0	\$9,567
Extraordinary School Program Fund (22) Excludes 700 property/equipment.	\$0	\$0
Food Service Fund (24) <u>Excludes:</u> student receipts, adult receipts, federal aid & 700 property/equipment.	\$94,093	\$87,537





D0245 Leroy-Gridley	2020-2021 Actuals	2021-2022 Actuals
Professional Development Fund (26) Excludes: federal aid & 700 property/equipment.	\$12,281	\$16,855
Parent Education Program Fund (28) Excludes federal aid and 700 property/equipment.	\$0	\$0
Summer School Fund (29) <u>Excludes:</u> federal aid, 700 property/equipment & 3300 community services.	\$0	\$0
Special Education Fund (30) <u>Excludes:</u> federal aid, 700 property/equipment & 3300 community services.	\$413,705	\$395,677
Career & Technical Education Fund (34) <u>Excludes:</u> federal aid, 700 property/equipment & 3300 community services.	\$13,488	\$22,272
Special Liability Expense Fund (42)	\$0	\$0
KPERS Special Retirement Contribution Fund (51)	\$213,217	\$224,031
Contingency Reserve Fund (53) <u>Excludes:</u> 460 repair of buildings, 700 property/equipment, 3300 community services & all transfers.	\$0	\$0
Activity Fund (56) Excludes all reimbursements and 700 property/equipment.	\$141,759	\$102,000
Total General Education Expenditures Sum of Funds 06-56 <u>May use higher of</u> : Total General Education Expenditures or ADA per Pupil for MOE.	\$3,159,814	\$3,091,304
Average Daily Attendance (ADA) Submitted to KIDS web application on EOYA collection.	155.34	166.57
Expenditure Per Pupil		
Total General Education Expenditures ÷ ADA <u>May use higher of</u> : Total General Education Expenditures or Expenditure per Pupil for MOE.	\$20,341	\$18,559

For more information, contact:

Sara (Barnes) McCullah Assistant Director School Finance (785) 296-4972 <u>smccullah@ksde.org</u>



Kansas State Department of Education 900 S.W. Jackson Street, Suite 356 Topeka, Kansas 66612-1212

(785) 296-3201

www.ksde.org

ITI F

(Revised 9-29-2023)

Maintenance of Effort

2023-2024 LOCAL CONSOLIDATED PLAN

The following are the USD's general education expenditures for Title I Maintenance of Effort. 2020-2021 expenditures are from the 2021-2022 USD budget and 2021-2022 expenditures are from the 2022-2023 USD budget.

D0246 Northeast	2020-2021 Actuals	2021-2022 Actuals
General Fund (06) <u>Excludes:</u> all federal revenue (except PL 874), reimbursements, 460 repair of buildings, 700 property/equipment, 3300 community services, 4300 architectural and engineering services, and transfers (except Special Reserve Fund).	\$3,366,592	\$3,034,485
Supplemental General Fund (08) <u>Excludes:</u> reimbursements, 460 repair of buildings, 700 property/equipment, 3300 community services, 4300 architectural & engineering services & transfers.	\$531,709	\$810,828
Adult Education Fund (10) <u>Excludes:</u> federal aid & 700 property/equipment.	\$0	\$0
Preschool-Aged At-Risk (4 Year Olds) Fund (11) Excludes: federal aid, reimbursements & 700 property/equipment.	\$51,397	\$52,626
At Risk (K-12) Fund (13) <u>Excludes:</u> federal aid, reimbursements & 700 property/equipment.	\$702,343	\$927,622
Bilingual Education Fund (14) <u>Excludes:</u> federal aid & 700 property/equipment.	\$1,850	\$1,925
Virtual Education Fund (15) Excludes: 700 property/equipment.	\$25,000	\$7,750
Driver Training Fund (18) <u>Excludes:</u> 700 property/equipment.	\$4,774	\$3,575
Extraordinary School Program Fund (22) Excludes 700 property/equipment.	\$0	\$0
Food Service Fund (24) <u>Excludes:</u> student receipts, adult receipts, federal aid & 700 property/equipment.	\$0	\$0





D0246 Northeast	2020-2021 Actuals	2021-2022 Actuals
Professional Development Fund (26) Excludes: federal aid & 700 property/equipment.	\$1,625	\$6,204
Parent Education Program Fund (28) Excludes federal aid and 700 property/equipment.	\$0	\$0
Summer School Fund (29) <u>Excludes:</u> federal aid, 700 property/equipment & 3300 community services.	\$0	\$0
Special Education Fund (30) <u>Excludes:</u> federal aid, 700 property/equipment & 3300 community services.	\$793,771	\$785,842
Career & Technical Education Fund (34) <u>Excludes:</u> federal aid, 700 property/equipment & 3300 community services.	\$39,212	\$24,915
Special Liability Expense Fund (42)	\$0	\$0
KPERS Special Retirement Contribution Fund (51)	\$502,382	\$525,746
Contingency Reserve Fund (53) <u>Excludes:</u> 460 repair of buildings, 700 property/equipment, 3300 community services & all transfers.	\$17,458	\$15,260
Activity Fund (56) Excludes all reimbursements and 700 property/equipment.	\$39,148	\$31,234
Total General Education Expenditures Sum of Funds 06-56 <u>May use higher of</u> : Total General Education Expenditures or ADA per Pupil for MOE.	\$6,077,261	\$6,228,012
Average Daily Attendance (ADA) Submitted to KIDS web application on EOYA collection.	421.91	418.27
Expenditure Per Pupil		
Total General Education Expenditures ÷ ADA <u>May use higher of</u> : Total General Education Expenditures or Expenditure per Pupil for MOE.	\$14,404	\$14,890

For more information, contact:

Sara (Barnes) McCullah Assistant Director School Finance (785) 296-4972 <u>smccullah@ksde.org</u>



Kansas State Department of Education 900 S.W. Jackson Street, Suite 356 Topeka, Kansas 66612-1212

(785) 296-3201

www.ksde.org

ITI F

(Revised 9-29-2023)

Maintenance of Effort

2023-2024 LOCAL CONSOLIDATED PLAN

The following are the USD's general education expenditures for Title I Maintenance of Effort. 2020-2021 expenditures are from the 2021-2022 USD budget and 2021-2022 expenditures are from the 2022-2023 USD budget.

D0247 Cherokee	2020-2021 Actuals	2021-2022 Actuals
General Fund (06) <u>Excludes:</u> all federal revenue (except PL 874), reimbursements, 460 repair of buildings, 700 property/equipment, 3300 community services, 4300 architectural and engineering services, and transfers (except Special Reserve Fund).	\$3,556,222	\$3,621,072
Supplemental General Fund (08) <u>Excludes:</u> reimbursements, 460 repair of buildings, 700 property/equipment, 3300 community services, 4300 architectural & engineering services & transfers.	\$959,262	\$1,080,483
Adult Education Fund (10) <u>Excludes:</u> federal aid & 700 property/equipment.	\$0	\$0
Preschool-Aged At-Risk (4 Year Olds) Fund (11) <u>Excludes:</u> federal aid, reimbursements & 700 property/equipment.	\$69,323	\$64,706
At Risk (K-12) Fund (13) <u>Excludes:</u> federal aid, reimbursements & 700 property/equipment.	\$625,500	\$747,617
Bilingual Education Fund (14) <u>Excludes:</u> federal aid & 700 property/equipment.	\$0	\$0
Virtual Education Fund (15) Excludes: 700 property/equipment.	\$0	\$11,530
Driver Training Fund (18) <u>Excludes:</u> 700 property/equipment.	\$2	\$10
Extraordinary School Program Fund (22) Excludes 700 property/equipment.	\$0	\$0
Food Service Fund (24) <u>Excludes:</u> student receipts, adult receipts, federal aid & 700 property/equipment.	\$29,034	\$25,371





D0247 Cherokee	2020-2021 Actuals	2021-2022 Actuals
Professional Development Fund (26) Excludes: federal aid & 700 property/equipment.	\$819	\$17,787
Parent Education Program Fund (28) Excludes federal aid and 700 property/equipment.	\$0	\$16,000
Summer School Fund (29) <u>Excludes:</u> federal aid, 700 property/equipment & 3300 community services.	\$0	\$0
Special Education Fund (30) <u>Excludes:</u> federal aid, 700 property/equipment & 3300 community services.	\$751,879	\$745,203
Career & Technical Education Fund (34) <u>Excludes:</u> federal aid, 700 property/equipment & 3300 community services.	\$116,990	\$131,023
Special Liability Expense Fund (42)	\$0	\$0
KPERS Special Retirement Contribution Fund (51)	\$552,801	\$573,422
Contingency Reserve Fund (53) <u>Excludes:</u> 460 repair of buildings, 700 property/equipment, 3300 community services & all transfers.	\$0	\$0
Activity Fund (56) Excludes all reimbursements and 700 property/equipment.	\$23,281	\$23,933
Total General Education Expenditures Sum of Funds 06-56 <u>May use higher of</u> : Total General Education Expenditures or ADA per Pupil for MOE.	\$6,685,113	\$7,058,157
Average Daily Attendance (ADA) Submitted to KIDS web application on EOYA collection.	443.14	445.45
Expenditure Per Pupil		
Total General Education Expenditures ÷ ADA <u>May use higher of:</u> Total General Education Expenditures or Expenditure per Pupil for MOE.	\$15,086	\$15,845

For more information, contact:

Sara (Barnes) McCullah Assistant Director School Finance (785) 296-4972 <u>smccullah@ksde.org</u>



Kansas State Department of Education 900 S.W. Jackson Street, Suite 356 Topeka, Kansas 66612-1212

(785) 296-3201

www.ksde.org

Maintenance of Effort

2023-2024 LOCAL CONSOLIDATED PLAN

The following are the USD's general education expenditures for Title I Maintenance of Effort. 2020-2021 expenditures are from the 2021-2022 USD budget and 2021-2022 expenditures are from the 2022-2023 USD budget.

D0248 Girard	2020-2021 Actuals	2021-2022 Actuals
General Fund (06) <u>Excludes:</u> all federal revenue (except PL 874), reimbursements, 460 repair of buildings, 700 property/equipment, 3300 community services, 4300 architectural and engineering services, and transfers (except Special Reserve Fund).	\$6,861,034	\$5,674,534
Supplemental General Fund (08) <u>Excludes:</u> reimbursements, 460 repair of buildings, 700 property/equipment, 3300 community services, 4300 architectural & engineering services & transfers.	\$218,049	\$1,713,830
Adult Education Fund (10) <u>Excludes:</u> federal aid & 700 property/equipment.	\$0	\$0
Preschool-Aged At-Risk (4 Year Olds) Fund (11) <u>Excludes:</u> federal aid, reimbursements & 700 property/equipment.	\$14,599	\$22,865
At Risk (K-12) Fund (13) Excludes: federal aid, reimbursements & 700 property/equipment.	\$886,982	\$1,052,293
Bilingual Education Fund (14) <u>Excludes:</u> federal aid & 700 property/equipment.	\$18,150	\$19,432
Virtual Education Fund (15) Excludes: 700 property/equipment.	\$0	\$15,030
Driver Training Fund (18) <u>Excludes:</u> 700 property/equipment.	\$5,176	\$4,867
Extraordinary School Program Fund (22) Excludes 700 property/equipment.	\$0	\$0
Food Service Fund (24) <u>Excludes:</u> student receipts, adult receipts, federal aid & 700 property/equipment.	\$0	\$0





D0248 Girard	2020-2021 Actuals	2021-2022 Actuals
Professional Development Fund (26) Excludes: federal aid & 700 property/equipment.	\$36,747	\$12,624
Parent Education Program Fund (28) Excludes federal aid and 700 property/equipment.	\$20,000	\$20,000
Summer School Fund (29) <u>Excludes:</u> federal aid, 700 property/equipment & 3300 community services.	\$0	\$0
Special Education Fund (30) <u>Excludes:</u> federal aid, 700 property/equipment & 3300 community services.	\$1,582,965	\$1,641,105
Career & Technical Education Fund (34) <u>Excludes:</u> federal aid, 700 property/equipment & 3300 community services.	\$251,454	\$369,981
Special Liability Expense Fund (42)	\$0	\$0
KPERS Special Retirement Contribution Fund (51)	\$804,940	\$857,093
Contingency Reserve Fund (53) <u>Excludes:</u> 460 repair of buildings, 700 property/equipment, 3300 community services & all transfers.	\$0	\$0
Activity Fund (56) Excludes all reimbursements and 700 property/equipment.	\$31,087	\$47,978
Total General Education Expenditures Sum of Funds 06-56 <u>May use higher of</u> : Total General Education Expenditures or ADA per Pupil for MOE.	\$10,731,183	\$11,451,632
Average Daily Attendance (ADA) Submitted to KIDS web application on EOYA collection.	963.22	926.18
Expenditure Per Pupil		
Total General Education Expenditures ÷ ADA <u>May use higher of</u> : Total General Education Expenditures or Expenditure per Pupil for MOE.	\$11,141	\$12,364

For more information, contact:

Sara (Barnes) McCullah Assistant Director School Finance (785) 296-4972 <u>smccullah@ksde.org</u>



Kansas State Department of Education 900 S.W. Jackson Street, Suite 356 Topeka, Kansas 66612-1212

(785) 296-3201

www.ksde.org

ITI F

(Revised 9-29-2023)

Maintenance of Effort

2023-2024 LOCAL CONSOLIDATED PLAN

The following are the USD's general education expenditures for Title I Maintenance of Effort. 2020-2021 expenditures are from the 2021-2022 USD budget and 2021-2022 expenditures are from the 2022-2023 USD budget.

D0249 Frontenac Public Schools	2020-2021 Actuals	2021-2022 Actuals
General Fund (06) <u>Excludes:</u> all federal revenue (except PL 874), reimbursements, 460 repair of buildings, 700 property/equipment, 3300 community services, 4300 architectural and engineering services, and transfers (except Special Reserve Fund).	\$4,063,959	\$4,144,251
Supplemental General Fund (08) <u>Excludes:</u> reimbursements, 460 repair of buildings, 700 property/equipment, 3300 community services, 4300 architectural & engineering services & transfers.	\$1,955,883	\$2,238,670
Adult Education Fund (10) <u>Excludes:</u> federal aid & 700 property/equipment.	\$0	\$0
Preschool-Aged At-Risk (4 Year Olds) Fund (11) <u>Excludes:</u> federal aid, reimbursements & 700 property/equipment.	\$30,000	\$33,023
At Risk (K-12) Fund (13) <u>Excludes:</u> federal aid, reimbursements & 700 property/equipment.	\$741,579	\$840,000
Bilingual Education Fund (14) <u>Excludes:</u> federal aid & 700 property/equipment.	\$65,666	\$58,475
Virtual Education Fund (15) Excludes: 700 property/equipment.	\$9,750	\$32,918
Driver Training Fund (18) <u>Excludes:</u> 700 property/equipment.	\$5,539	\$5,770
Extraordinary School Program Fund (22) Excludes 700 property/equipment.	\$0	\$0
Food Service Fund (24) <u>Excludes:</u> student receipts, adult receipts, federal aid & 700 property/equipment.	\$0	\$0





D0249 Frontenac Public Schools	2020-2021 Actuals	2021-2022 Actuals
Professional Development Fund (26) Excludes: federal aid & 700 property/equipment.	\$40,568	\$23,434
Parent Education Program Fund (28) Excludes federal aid and 700 property/equipment.	\$0	\$0
Summer School Fund (29) <u>Excludes:</u> federal aid, 700 property/equipment & 3300 community services.	\$0	\$0
Special Education Fund (30) <u>Excludes:</u> federal aid, 700 property/equipment & 3300 community services.	\$1,489,486	\$1,529,142
Career & Technical Education Fund (34) <u>Excludes:</u> federal aid, 700 property/equipment & 3300 community services.	\$354,690	\$378,515
Special Liability Expense Fund (42)	\$0	\$0
KPERS Special Retirement Contribution Fund (51)	\$793,002	\$846,080
Contingency Reserve Fund (53) <u>Excludes:</u> 460 repair of buildings, 700 property/equipment, 3300 community services & all transfers.	\$0	\$0
Activity Fund (56) Excludes all reimbursements and 700 property/equipment.	\$40,618	\$67,595
Total General Education Expenditures Sum of Funds 06-56 <u>May use higher of</u> : Total General Education Expenditures or ADA per Pupil for MOE.	\$9,590,740	\$10,197,873
Average Daily Attendance (ADA) Submitted to KIDS web application on EOYA collection.	875.01	858.68
Expenditure Per Pupil		
Total General Education Expenditures ÷ ADA <u>May use higher of:</u> Total General Education Expenditures or Expenditure per Pupil for MOE.	\$10,961	\$11,876

For more information, contact:

Sara (Barnes) McCullah Assistant Director School Finance (785) 296-4972 <u>smccullah@ksde.org</u>



Kansas State Department of Education 900 S.W. Jackson Street, Suite 356 Topeka, Kansas 66612-1212

(785) 296-3201

www.ksde.org

Maintenance of Effort

2023-2024 LOCAL CONSOLIDATED PLAN

The following are the USD's general education expenditures for Title I Maintenance of Effort. 2020-2021 expenditures are from the 2021-2022 USD budget and 2021-2022 expenditures are from the 2022-2023 USD budget.

D0250 Pittsburg	2020-2021 Actuals	2021-2022 Actuals
General Fund (06) <u>Excludes:</u> all federal revenue (except PL 874), reimbursements, 460 repair of buildings, 700 property/equipment, 3300 community services, 4300 architectural and engineering services, and transfers (except Special Reserve Fund).	\$13,077,507	\$13,137,414
Supplemental General Fund (08) <u>Excludes:</u> reimbursements, 460 repair of buildings, 700 property/equipment, 3300 community services, 4300 architectural & engineering services & transfers.	\$4,232,438	\$6,049,352
Adult Education Fund (10) <u>Excludes:</u> federal aid & 700 property/equipment.	\$0	\$0
Preschool-Aged At-Risk (4 Year Olds) Fund (11) <u>Excludes:</u> federal aid, reimbursements & 700 property/equipment.	\$182,800	\$289,419
At Risk (K-12) Fund (13) <u>Excludes:</u> federal aid, reimbursements & 700 property/equipment.	\$6,374,661	\$6,022,480
Bilingual Education Fund (14) <u>Excludes:</u> federal aid & 700 property/equipment.	\$565,603	\$603,408
Virtual Education Fund (15) Excludes: 700 property/equipment.	\$199,412	\$167,771
Driver Training Fund (18) <u>Excludes:</u> 700 property/equipment.	\$33,044	\$21,386
Extraordinary School Program Fund (22) Excludes 700 property/equipment.	\$0	\$0
Food Service Fund (24) <u>Excludes:</u> student receipts, adult receipts, federal aid & 700 property/equipment.	\$0	\$0





D0250 Pittsburg	2020-2021 Actuals	2021-2022 Actuals
Professional Development Fund (26) Excludes: federal aid & 700 property/equipment.	\$64,735	\$61,839
Parent Education Program Fund (28) Excludes federal aid and 700 property/equipment.	\$0	\$0
Summer School Fund (29) <u>Excludes:</u> federal aid, 700 property/equipment & 3300 community services.	\$0	\$0
Special Education Fund (30) <u>Excludes:</u> federal aid, 700 property/equipment & 3300 community services.	\$5,054,157	\$5,337,381
Career & Technical Education Fund (34) <u>Excludes:</u> federal aid, 700 property/equipment & 3300 community services.	\$581,165	\$574,091
Special Liability Expense Fund (42)	\$0	\$0
KPERS Special Retirement Contribution Fund (51)	\$2,586,789	\$2,782,227
Contingency Reserve Fund (53) <u>Excludes:</u> 460 repair of buildings, 700 property/equipment, 3300 community services & all transfers.	\$0	\$0
Activity Fund (56) Excludes all reimbursements and 700 property/equipment.	\$163,720	\$300,865
Total General Education Expenditures Sum of Funds 06-56 <u>May use higher of</u> : Total General Education Expenditures or ADA per Pupil for MOE.	\$33,116,031	\$35,347,633
Average Daily Attendance (ADA) Submitted to KIDS web application on EOYA collection.	2,744.56	3,031.58
Expenditure Per Pupil		
Total General Education Expenditures ÷ ADA <u>May use higher of</u> : Total General Education Expenditures or Expenditure per Pupil for MOE.	\$12,066	\$11,660

For more information, contact:

Sara (Barnes) McCullah Assistant Director School Finance (785) 296-4972 <u>smccullah@ksde.org</u>



Kansas State Department of Education 900 S.W. Jackson Street, Suite 356 Topeka, Kansas 66612-1212

(785) 296-3201

www.ksde.org

ITI F

(Revised 9-29-2023)


Maintenance of Effort

2023-2024 LOCAL CONSOLIDATED PLAN

The following are the USD's general education expenditures for Title I Maintenance of Effort. 2020-2021 expenditures are from the 2021-2022 USD budget and 2021-2022 expenditures are from the 2022-2023 USD budget.

D0251 North Lyon County	2020-2021 Actuals	2021-2022 Actuals
General Fund (06) <u>Excludes:</u> all federal revenue (except PL 874), reimbursements, 460 repair of buildings, 700 property/equipment, 3300 community services, 4300 architectural and engineering services, and transfers (except Special Reserve Fund).	\$2,111,016	\$2,046,593
Supplemental General Fund (08) <u>Excludes:</u> reimbursements, 460 repair of buildings, 700 property/equipment, 3300 community services, 4300 architectural & engineering services & transfers.	\$988,603	\$985,270
Adult Education Fund (10) <u>Excludes:</u> federal aid & 700 property/equipment.	\$0	\$0
Preschool-Aged At-Risk (4 Year Olds) Fund (11) <u>Excludes:</u> federal aid, reimbursements & 700 property/equipment.	\$0	\$0
At Risk (K-12) Fund (13) <u>Excludes:</u> federal aid, reimbursements & 700 property/equipment.	\$251,996	\$440,552
Bilingual Education Fund (14) <u>Excludes:</u> federal aid & 700 property/equipment.	\$0	\$0
Virtual Education Fund (15) Excludes: 700 property/equipment.	\$0	\$4,200
Driver Training Fund (18) <u>Excludes:</u> 700 property/equipment.	\$26,840	\$26,806
Extraordinary School Program Fund (22) Excludes 700 property/equipment.	\$0	\$0
Food Service Fund (24) <u>Excludes:</u> student receipts, adult receipts, federal aid & 700 property/equipment.	\$14,258	\$29,983





D0251 North Lyon County	2020-2021 Actuals	2021-2022 Actuals
Professional Development Fund (26) Excludes: federal aid & 700 property/equipment.	\$31,321	\$12,217
Parent Education Program Fund (28) Excludes federal aid and 700 property/equipment.	\$0	\$0
Summer School Fund (29) <u>Excludes:</u> federal aid, 700 property/equipment & 3300 community services.	\$0	\$0
Special Education Fund (30) <u>Excludes:</u> federal aid, 700 property/equipment & 3300 community services.	\$770,088	\$717,119
Career & Technical Education Fund (34) <u>Excludes:</u> federal aid, 700 property/equipment & 3300 community services.	\$209,661	\$209,673
Special Liability Expense Fund (42)	\$0	\$0
KPERS Special Retirement Contribution Fund (51)	\$397,599	\$413,725
Contingency Reserve Fund (53) <u>Excludes:</u> 460 repair of buildings, 700 property/equipment, 3300 community services & all transfers.	\$0	\$62,061
Activity Fund (56) Excludes all reimbursements and 700 property/equipment.	\$19,345	\$16,082
Total General Education Expenditures Sum of Funds 06-56 <u>May use higher of</u> : Total General Education Expenditures or ADA per Pupil for MOE.	\$4,820,727	\$4,964,281
Average Daily Attendance (ADA) Submitted to KIDS web application on EOYA collection.	312.81	293.56
Expenditure Per Pupil		
Total General Education Expenditures ÷ ADA <u>May use higher of:</u> Total General Education Expenditures or Expenditure per Pupil for MOE.	\$15,411	\$16,911

For more information, contact:

Sara (Barnes) McCullah Assistant Director School Finance (785) 296-4972 <u>smccullah@ksde.org</u>



Kansas State Department of Education 900 S.W. Jackson Street, Suite 356 Topeka, Kansas 66612-1212

(785) 296-3201

www.ksde.org

ITI F

(Revised 9-29-2023)

Maintenance of Effort

2023-2024 LOCAL CONSOLIDATED PLAN

The following are the USD's general education expenditures for Title I Maintenance of Effort. 2020-2021 expenditures are from the 2021-2022 USD budget and 2021-2022 expenditures are from the 2022-2023 USD budget.

D0252 Southern Lyon County	2020-2021 Actuals	2021-2022 Actuals
General Fund (06) <u>Excludes:</u> all federal revenue (except PL 874), reimbursements, 460 repair of buildings, 700 property/equipment, 3300 community services, 4300 architectural and engineering services, and transfers (except Special Reserve Fund).	\$2,727,495	\$3,021,104
Supplemental General Fund (08) <u>Excludes:</u> reimbursements, 460 repair of buildings, 700 property/equipment, 3300 community services, 4300 architectural & engineering services & transfers.	\$972,894	\$814,316
Adult Education Fund (10) <u>Excludes:</u> federal aid & 700 property/equipment.	\$0	\$0
Preschool-Aged At-Risk (4 Year Olds) Fund (11) <u>Excludes:</u> federal aid, reimbursements & 700 property/equipment.	\$84,301	\$24,000
At Risk (K-12) Fund (13) <u>Excludes:</u> federal aid, reimbursements & 700 property/equipment.	\$534,012	\$645,000
Bilingual Education Fund (14) <u>Excludes:</u> federal aid & 700 property/equipment.	\$0	\$0
Virtual Education Fund (15) Excludes: 700 property/equipment.	\$0	\$0
Driver Training Fund (18) <u>Excludes:</u> 700 property/equipment.	\$15,788	\$8,270
Extraordinary School Program Fund (22) Excludes 700 property/equipment.	\$0	\$0
Food Service Fund (24) <u>Excludes:</u> student receipts, adult receipts, federal aid & 700 property/equipment.	\$28,022	\$48,265





D0252 Southern Lyon County	2020-2021 Actuals	2021-2022 Actuals
Professional Development Fund (26) Excludes: federal aid & 700 property/equipment.	\$16,428	\$29,817
Parent Education Program Fund (28) Excludes federal aid and 700 property/equipment.	\$0	\$0
Summer School Fund (29) <u>Excludes:</u> federal aid, 700 property/equipment & 3300 community services.	\$0	\$0
Special Education Fund (30) <u>Excludes:</u> federal aid, 700 property/equipment & 3300 community services.	\$955,660	\$922,061
Career & Technical Education Fund (34) <u>Excludes:</u> federal aid, 700 property/equipment & 3300 community services.	\$316,136	\$327,710
Special Liability Expense Fund (42)	\$0	\$0
KPERS Special Retirement Contribution Fund (51)	\$538,002	\$587,278
Contingency Reserve Fund (53) <u>Excludes:</u> 460 repair of buildings, 700 property/equipment, 3300 community services & all transfers.	\$0	\$0
Activity Fund (56) Excludes all reimbursements and 700 property/equipment.	\$33,888	\$75,000
Total General Education Expenditures Sum of Funds 06-56 <u>May use higher of</u> : Total General Education Expenditures or ADA per Pupil for MOE.	\$6,222,626	\$6,502,821
Average Daily Attendance (ADA) Submitted to KIDS web application on EOYA collection.	507.55	542.88
Expenditure Per Pupil		
Total General Education Expenditures ÷ ADA <u>May use higher of</u> : Total General Education Expenditures or Expenditure per Pupil for MOE.	\$12,260	\$11,978

For more information, contact:

Sara (Barnes) McCullah Assistant Director School Finance (785) 296-4972 <u>smccullah@ksde.org</u>



Kansas State Department of Education 900 S.W. Jackson Street, Suite 356 Topeka, Kansas 66612-1212

(785) 296-3201

www.ksde.org

ITI F

(Revised 9-29-2023)

Maintenance of Effort

2023-2024 LOCAL CONSOLIDATED PLAN

The following are the USD's general education expenditures for Title I Maintenance of Effort. 2020-2021 expenditures are from the 2021-2022 USD budget and 2021-2022 expenditures are from the 2022-2023 USD budget.

D0253 Emporia	2020-2021 Actuals	2021-2022 Actuals
General Fund (06) <u>Excludes:</u> all federal revenue (except PL 874), reimbursements, 460 repair of buildings, 700 property/equipment, 3300 community services, 4300 architectural and engineering services, and transfers (except Special Reserve Fund).	\$18,986,264	\$18,983,434
Supplemental General Fund (08) <u>Excludes:</u> reimbursements, 460 repair of buildings, 700 property/equipment, 3300 community services, 4300 architectural & engineering services & transfers.	\$7,847,791	\$7,599,663
Adult Education Fund (10) <u>Excludes:</u> federal aid & 700 property/equipment.	\$117,296	\$119,408
Preschool-Aged At-Risk (4 Year Olds) Fund (11) Excludes: federal aid, reimbursements & 700 property/equipment.	\$341,779	\$337,002
At Risk (K-12) Fund (13) Excludes: federal aid, reimbursements & 700 property/equipment.	\$5,480,258	\$5,367,192
Bilingual Education Fund (14) <u>Excludes:</u> federal aid & 700 property/equipment.	\$1,289,285	\$1,149,543
Virtual Education Fund (15) Excludes: 700 property/equipment.	\$0	\$0
Driver Training Fund (18) <u>Excludes:</u> 700 property/equipment.	\$797	\$39,593
Extraordinary School Program Fund (22) Excludes 700 property/equipment.	\$0	\$453
Food Service Fund (24) <u>Excludes:</u> student receipts, adult receipts, federal aid & 700 property/equipment.	\$0	\$0





D0253 Emporia	2020-2021 Actuals	2021-2022 Actuals
Professional Development Fund (26) Excludes: federal aid & 700 property/equipment.	\$99,399	\$131,273
Parent Education Program Fund (28) Excludes federal aid and 700 property/equipment.	\$0	\$0
Summer School Fund (29) <u>Excludes:</u> federal aid, 700 property/equipment & 3300 community services.	\$3,732	\$6,773
Special Education Fund (30) <u>Excludes:</u> federal aid, 700 property/equipment & 3300 community services.	\$7,107,905	\$6,568,914
Career & Technical Education Fund (34) <u>Excludes:</u> federal aid, 700 property/equipment & 3300 community services.	\$499,634	\$508,120
Special Liability Expense Fund (42)	\$0	\$0
KPERS Special Retirement Contribution Fund (51)	\$5,395,839	\$5,454,864
Contingency Reserve Fund (53) <u>Excludes:</u> 460 repair of buildings, 700 property/equipment, 3300 community services & all transfers.	\$0	\$0
Activity Fund (56) Excludes all reimbursements and 700 property/equipment.	\$79,507	\$110,755
Total General Education Expenditures Sum of Funds 06-56 <u>May use higher of</u> : Total General Education Expenditures or ADA per Pupil for MOE.	\$47,249,486	\$46,376,987
Average Daily Attendance (ADA) Submitted to KIDS web application on EOYA collection.	3,973.81	3,865.26
Expenditure Per Pupil		
Total General Education Expenditures ÷ ADA <u>May use higher of:</u> Total General Education Expenditures or Expenditure per Pupil for MOE.	\$11,890	\$11,998

For more information, contact:

Sara (Barnes) McCullah Assistant Director School Finance (785) 296-4972 <u>smccullah@ksde.org</u>



Kansas State Department of Education 900 S.W. Jackson Street, Suite 356 Topeka, Kansas 66612-1212

(785) 296-3201

www.ksde.org

ITI F

(Revised 9-29-2023)

Maintenance of Effort

2023-2024 LOCAL CONSOLIDATED PLAN

The following are the USD's general education expenditures for Title I Maintenance of Effort. 2020-2021 expenditures are from the 2021-2022 USD budget and 2021-2022 expenditures are from the 2022-2023 USD budget.

D0254 Barber County North	2020-2021 Actuals	2021-2022 Actuals
General Fund (06) <u>Excludes:</u> all federal revenue (except PL 874), reimbursements, 460 repair of buildings, 700 property/equipment, 3300 community services, 4300 architectural and engineering services, and transfers (except Special Reserve Fund).	\$3,244,201	\$3,297,216
Supplemental General Fund (08) <u>Excludes:</u> reimbursements, 460 repair of buildings, 700 property/equipment, 3300 community services, 4300 architectural & engineering services & transfers.	\$453,286	\$654,091
Adult Education Fund (10) <u>Excludes:</u> federal aid & 700 property/equipment.	\$0	\$0
Preschool-Aged At-Risk (4 Year Olds) Fund (11) <u>Excludes:</u> federal aid, reimbursements & 700 property/equipment.	\$70,125	\$76,466
At Risk (K-12) Fund (13) <u>Excludes:</u> federal aid, reimbursements & 700 property/equipment.	\$473,994	\$453,428
Bilingual Education Fund (14) <u>Excludes:</u> federal aid & 700 property/equipment.	\$5,332	\$5,556
Virtual Education Fund (15) Excludes: 700 property/equipment.	\$0	\$0
Driver Training Fund (18) <u>Excludes:</u> 700 property/equipment.	\$13,563	\$6,418
Extraordinary School Program Fund (22) Excludes 700 property/equipment.	\$0	\$0
Food Service Fund (24) <u>Excludes:</u> student receipts, adult receipts, federal aid & 700 property/equipment.	\$24,229	\$0





D0254 Barber County North	2020-2021 Actuals	2021-2022 Actuals
Professional Development Fund (26) Excludes: federal aid & 700 property/equipment.	\$23,058	\$30,356
Parent Education Program Fund (28) Excludes federal aid and 700 property/equipment.	\$0	\$0
Summer School Fund (29) <u>Excludes:</u> federal aid, 700 property/equipment & 3300 community services.	\$20,111	\$16,457
Special Education Fund (30) <u>Excludes:</u> federal aid, 700 property/equipment & 3300 community services.	\$908,269	\$912,046
Career & Technical Education Fund (34) <u>Excludes:</u> federal aid, 700 property/equipment & 3300 community services.	\$167,474	\$165,441
Special Liability Expense Fund (42)	\$0	\$0
KPERS Special Retirement Contribution Fund (51)	\$462,383	\$518,982
Contingency Reserve Fund (53) <u>Excludes:</u> 460 repair of buildings, 700 property/equipment, 3300 community services & all transfers.	\$17,167	\$206,515
Activity Fund (56) Excludes all reimbursements and 700 property/equipment.	\$100,000	\$132,000
Total General Education Expenditures Sum of Funds 06-56 <u>May use higher of</u> : Total General Education Expenditures or ADA per Pupil for MOE.	\$5,983,192	\$6,474,972
Average Daily Attendance (ADA) Submitted to KIDS web application on EOYA collection.	428.86	427.17
Expenditure Per Pupil		
Total General Education Expenditures ÷ ADA <u>May use higher of:</u> Total General Education Expenditures or Expenditure per Pupil for MOE.	\$13,951	\$15,158

For more information, contact:

Sara (Barnes) McCullah Assistant Director School Finance (785) 296-4972 <u>smccullah@ksde.org</u>



Kansas State Department of Education 900 S.W. Jackson Street, Suite 356 Topeka, Kansas 66612-1212

(785) 296-3201

www.ksde.org

ITI F

(Revised 9-29-2023)

Maintenance of Effort

2023-2024 LOCAL CONSOLIDATED PLAN

The following are the USD's general education expenditures for Title I Maintenance of Effort. 2020-2021 expenditures are from the 2021-2022 USD budget and 2021-2022 expenditures are from the 2022-2023 USD budget.

D0255 South Barber	2020-2021 Actuals	2021-2022 Actuals
General Fund (06) <u>Excludes:</u> all federal revenue (except PL 874), reimbursements, 460 repair of buildings, 700 property/equipment, 3300 community services, 4300 architectural and engineering services, and transfers (except Special Reserve Fund).	\$1,432,744	\$1,508,101
Supplemental General Fund (08) <u>Excludes:</u> reimbursements, 460 repair of buildings, 700 property/equipment, 3300 community services, 4300 architectural & engineering services & transfers.	\$654,354	\$631,434
Adult Education Fund (10) <u>Excludes:</u> federal aid & 700 property/equipment.	\$0	\$0
Preschool-Aged At-Risk (4 Year Olds) Fund (11) <u>Excludes:</u> federal aid, reimbursements & 700 property/equipment.	\$8,622	\$7,708
At Risk (K-12) Fund (13) <u>Excludes:</u> federal aid, reimbursements & 700 property/equipment.	\$203,321	\$188,384
Bilingual Education Fund (14) <u>Excludes:</u> federal aid & 700 property/equipment.	\$3,952	\$3,974
Virtual Education Fund (15) Excludes: 700 property/equipment.	\$0	\$0
Driver Training Fund (18) <u>Excludes:</u> 700 property/equipment.	\$2,821	\$3,340
Extraordinary School Program Fund (22) Excludes 700 property/equipment.	\$0	\$0
Food Service Fund (24) <u>Excludes:</u> student receipts, adult receipts, federal aid & 700 property/equipment.	\$29,539	\$13,800





D0255 South Barber	2020-2021 Actuals	2021-2022 Actuals
Professional Development Fund (26) Excludes: federal aid & 700 property/equipment.	\$2,000	\$0
Parent Education Program Fund (28) Excludes federal aid and 700 property/equipment.	\$0	\$0
Summer School Fund (29) <u>Excludes:</u> federal aid, 700 property/equipment & 3300 community services.	\$0	\$0
Special Education Fund (30) <u>Excludes:</u> federal aid, 700 property/equipment & 3300 community services.	\$410,288	\$426,674
Career & Technical Education Fund (34) <u>Excludes:</u> federal aid, 700 property/equipment & 3300 community services.	\$93,650	\$97,448
Special Liability Expense Fund (42)	\$0	\$0
KPERS Special Retirement Contribution Fund (51)	\$227,334	\$243,645
Contingency Reserve Fund (53) <u>Excludes:</u> 460 repair of buildings, 700 property/equipment, 3300 community services & all transfers.	\$0	\$0
Activity Fund (56) Excludes all reimbursements and 700 property/equipment.	\$41,501	\$64,569
Total General Education Expenditures Sum of Funds 06-56 <u>May use higher of</u> : Total General Education Expenditures or ADA per Pupil for MOE.	\$3,110,126	\$3,189,077
Average Daily Attendance (ADA) Submitted to KIDS web application on EOYA collection.	154.24	189.48
Expenditure Per Pupil		
Total General Education Expenditures ÷ ADA <u>May use higher of:</u> Total General Education Expenditures or Expenditure per Pupil for MOE.	\$20,164	\$16,831

For more information, contact:

Sara (Barnes) McCullah Assistant Director School Finance (785) 296-4972 smccullah@ksde.org



Kansas State Department of Education 900 S.W. Jackson Street, Suite 356 Topeka, Kansas 66612-1212

(785) 296-3201

www.ksde.org

ITI F

(Revised 9-29-2023)

Maintenance of Effort

2023-2024 LOCAL CONSOLIDATED PLAN

The following are the USD's general education expenditures for Title I Maintenance of Effort. 2020-2021 expenditures are from the 2021-2022 USD budget and 2021-2022 expenditures are from the 2022-2023 USD budget.

D0256 Marmaton Valley	2020-2021 Actuals	2021-2022 Actuals
General Fund (06) <u>Excludes:</u> all federal revenue (except PL 874), reimbursements, 460 repair of buildings, 700 property/equipment, 3300 community services, 4300 architectural and engineering services, and transfers (except Special Reserve Fund).	\$1,880,884	\$1,843,612
Supplemental General Fund (08) <u>Excludes:</u> reimbursements, 460 repair of buildings, 700 property/equipment, 3300 community services, 4300 architectural & engineering services & transfers.	\$515,000	\$572,564
Adult Education Fund (10) <u>Excludes:</u> federal aid & 700 property/equipment.	\$0	\$0
Preschool-Aged At-Risk (4 Year Olds) Fund (11) <u>Excludes:</u> federal aid, reimbursements & 700 property/equipment.	\$53,878	\$53,176
At Risk (K-12) Fund (13) <u>Excludes:</u> federal aid, reimbursements & 700 property/equipment.	\$181,311	\$300,069
Bilingual Education Fund (14) <u>Excludes:</u> federal aid & 700 property/equipment.	\$0	\$0
Virtual Education Fund (15) Excludes: 700 property/equipment.	\$0	\$16,190
Driver Training Fund (18) <u>Excludes:</u> 700 property/equipment.	\$3,931	\$2,779
Extraordinary School Program Fund (22) Excludes 700 property/equipment.	\$0	\$0
Food Service Fund (24) <u>Excludes:</u> student receipts, adult receipts, federal aid & 700 property/equipment.	\$39,834	\$2,900





D0256 Marmaton Valley	2020-2021 Actuals	2021-2022 Actuals
Professional Development Fund (26) Excludes: federal aid & 700 property/equipment.	\$2,055	\$1,972
Parent Education Program Fund (28) Excludes federal aid and 700 property/equipment.	\$4,000	\$4,500
Summer School Fund (29) <u>Excludes:</u> federal aid, 700 property/equipment & 3300 community services.	\$0	\$0
Special Education Fund (30) <u>Excludes:</u> federal aid, 700 property/equipment & 3300 community services.	\$544,750	\$463,137
Career & Technical Education Fund (34) <u>Excludes:</u> federal aid, 700 property/equipment & 3300 community services.	\$113,432	\$86,377
Special Liability Expense Fund (42)	\$0	\$0
KPERS Special Retirement Contribution Fund (51)	\$243,724	\$257,822
Contingency Reserve Fund (53) <u>Excludes:</u> 460 repair of buildings, 700 property/equipment, 3300 community services & all transfers.	\$0	\$0
Activity Fund (56) Excludes all reimbursements and 700 property/equipment.	\$83,498	\$127,016
Total General Education Expenditures Sum of Funds 06-56 <u>May use higher of</u> : Total General Education Expenditures or ADA per Pupil for MOE.	\$3,666,297	\$3,732,114
Average Daily Attendance (ADA) Submitted to KIDS web application on EOYA collection.	232.01	245.13
Expenditure Per Pupil		
Total General Education Expenditures ÷ ADA <u>May use higher of</u> : Total General Education Expenditures or Expenditure per Pupil for MOE.	\$15,802	\$15,225

For more information, contact:

Sara (Barnes) McCullah Assistant Director School Finance (785) 296-4972 <u>smccullah@ksde.org</u>



Kansas State Department of Education 900 S.W. Jackson Street, Suite 356 Topeka, Kansas 66612-1212

(785) 296-3201

www.ksde.org

ITI F

(Revised 9-29-2023)

Maintenance of Effort

2023-2024 LOCAL CONSOLIDATED PLAN

The following are the USD's general education expenditures for Title I Maintenance of Effort. 2020-2021 expenditures are from the 2021-2022 USD budget and 2021-2022 expenditures are from the 2022-2023 USD budget.

D0257 Iola	2020-2021 Actuals	2021-2022 Actuals
General Fund (06) <u>Excludes:</u> all federal revenue (except PL 874), reimbursements, 460 repair of buildings, 700 property/equipment, 3300 community services, 4300 architectural and engineering services, and transfers (except Special Reserve Fund).	\$5,758,951	\$6,100,478
Supplemental General Fund (08) <u>Excludes:</u> reimbursements, 460 repair of buildings, 700 property/equipment, 3300 community services, 4300 architectural & engineering services & transfers.	\$1,610,209	\$1,704,179
Adult Education Fund (10) <u>Excludes:</u> federal aid & 700 property/equipment.	\$0	\$0
Preschool-Aged At-Risk (4 Year Olds) Fund (11) <u>Excludes:</u> federal aid, reimbursements & 700 property/equipment.	\$66,880	\$110,265
At Risk (K-12) Fund (13) <u>Excludes:</u> federal aid, reimbursements & 700 property/equipment.	\$2,107,210	\$1,452,477
Bilingual Education Fund (14) <u>Excludes:</u> federal aid & 700 property/equipment.	\$590	\$2,298
Virtual Education Fund (15) Excludes: 700 property/equipment.	\$43,659	\$42,604
Driver Training Fund (18) <u>Excludes:</u> 700 property/equipment.	\$11,902	\$24,211
Extraordinary School Program Fund (22) Excludes 700 property/equipment.	\$0	\$0
Food Service Fund (24) <u>Excludes:</u> student receipts, adult receipts, federal aid & 700 property/equipment.	\$29,911	\$3,648





D0257 Iola	2020-2021 Actuals	2021-2022 Actuals
Professional Development Fund (26) <u>Excludes:</u> federal aid & 700 property/equipment.	\$0	\$1,669
Parent Education Program Fund (28) Excludes federal aid and 700 property/equipment.	\$0	\$13,500
Summer School Fund (29) <u>Excludes:</u> federal aid, 700 property/equipment & 3300 community services.	\$0	\$0
Special Education Fund (30) <u>Excludes:</u> federal aid, 700 property/equipment & 3300 community services.	\$2,447,904	\$2,125,471
Career & Technical Education Fund (34) <u>Excludes:</u> federal aid, 700 property/equipment & 3300 community services.	\$315,329	\$464,723
Special Liability Expense Fund (42)	\$0	\$0
KPERS Special Retirement Contribution Fund (51)	\$1,019,011	\$1,041,149
Contingency Reserve Fund (53) <u>Excludes:</u> 460 repair of buildings, 700 property/equipment, 3300 community services & all transfers.	\$0	\$0
Activity Fund (56) Excludes all reimbursements and 700 property/equipment.	\$212,155	\$169,535
Total General Education Expenditures Sum of Funds 06-56 <u>May use higher of</u> : Total General Education Expenditures or ADA per Pupil for MOE.	\$13,623,711	\$13,256,207
Average Daily Attendance (ADA) Submitted to KIDS web application on EOYA collection.	1,115.85	1,068.53
Expenditure Per Pupil		
Total General Education Expenditures ÷ ADA <u>May use higher of</u> : Total General Education Expenditures or Expenditure per Pupil for MOE.	\$12,209	\$12,406

For more information, contact:

Sara (Barnes) McCullah Assistant Director School Finance (785) 296-4972 <u>smccullah@ksde.org</u>



Kansas State Department of Education 900 S.W. Jackson Street, Suite 356 Topeka, Kansas 66612-1212

(785) 296-3201

www.ksde.org

ITI F

(Revised 9-29-2023)

Maintenance of Effort

2023-2024 LOCAL CONSOLIDATED PLAN

The following are the USD's general education expenditures for Title I Maintenance of Effort. 2020-2021 expenditures are from the 2021-2022 USD budget and 2021-2022 expenditures are from the 2022-2023 USD budget.

D0258 Humboldt	2020-2021 Actuals	2021-2022 Actuals
General Fund (06) <u>Excludes:</u> all federal revenue (except PL 874), reimbursements, 460 repair of buildings, 700 property/equipment, 3300 community services, 4300 architectural and engineering services, and transfers (except Special Reserve Fund).	\$4,499,186	\$3,994,911
Supplemental General Fund (08) <u>Excludes:</u> reimbursements, 460 repair of buildings, 700 property/equipment, 3300 community services, 4300 architectural & engineering services & transfers.	\$317,600	\$608,176
Adult Education Fund (10) <u>Excludes:</u> federal aid & 700 property/equipment.	\$0	\$0
Preschool-Aged At-Risk (4 Year Olds) Fund (11) <u>Excludes:</u> federal aid, reimbursements & 700 property/equipment.	\$35,226	\$43,539
At Risk (K-12) Fund (13) <u>Excludes:</u> federal aid, reimbursements & 700 property/equipment.	\$567,336	\$875,286
Bilingual Education Fund (14) <u>Excludes:</u> federal aid & 700 property/equipment.	\$0	\$0
Virtual Education Fund (15) Excludes: 700 property/equipment.	\$591,512	\$675,695
Driver Training Fund (18) <u>Excludes:</u> 700 property/equipment.	\$6,092	\$6,223
Extraordinary School Program Fund (22) Excludes 700 property/equipment.	\$0	\$0
Food Service Fund (24) <u>Excludes:</u> student receipts, adult receipts, federal aid & 700 property/equipment.	\$47,835	\$0





D0258 Humboldt	2020-2021 Actuals	2021-2022 Actuals
Professional Development Fund (26) <u>Excludes:</u> federal aid & 700 property/equipment.	\$0	\$4,558
Parent Education Program Fund (28) Excludes federal aid and 700 property/equipment.	\$0	\$0
Summer School Fund (29) <u>Excludes:</u> federal aid, 700 property/equipment & 3300 community services.	\$0	\$0
Special Education Fund (30) <u>Excludes:</u> federal aid, 700 property/equipment & 3300 community services.	\$1,150,012	\$1,313,375
Career & Technical Education Fund (34) <u>Excludes:</u> federal aid, 700 property/equipment & 3300 community services.	\$383,664	\$374,197
Special Liability Expense Fund (42)	\$0	\$0
KPERS Special Retirement Contribution Fund (51)	\$627,018	\$679,361
Contingency Reserve Fund (53) <u>Excludes:</u> 460 repair of buildings, 700 property/equipment, 3300 community services & all transfers.	\$0	\$0
Activity Fund (56) Excludes all reimbursements and 700 property/equipment.	\$33,740	\$35,089
Total General Education Expenditures Sum of Funds 06-56 <u>May use higher of</u> : Total General Education Expenditures or ADA per Pupil for MOE.	\$8,259,221	\$8,610,410
Average Daily Attendance (ADA) Submitted to KIDS web application on EOYA collection.	719.16	844.46
Expenditure Per Pupil		
Total General Education Expenditures ÷ ADA <u>May use higher of</u> : Total General Education Expenditures or Expenditure per Pupil for MOE.	\$11,484	\$10,196

For more information, contact:

Sara (Barnes) McCullah Assistant Director School Finance (785) 296-4972 <u>smccullah@ksde.org</u>



Kansas State Department of Education 900 S.W. Jackson Street, Suite 356 Topeka, Kansas 66612-1212

(785) 296-3201

www.ksde.org

ITI F

(Revised 9-29-2023)

Maintenance of Effort

2023-2024 LOCAL CONSOLIDATED PLAN

The following are the USD's general education expenditures for Title I Maintenance of Effort. 2020-2021 expenditures are from the 2021-2022 USD budget and 2021-2022 expenditures are from the 2022-2023 USD budget.

D0259 Wichita	2020-2021 Actuals	2021-2022 Actuals
General Fund (06) <u>Excludes:</u> all federal revenue (except PL 874), reimbursements, 460 repair of buildings, 700 property/equipment, 3300 community services, 4300 architectural and engineering services, and transfers (except Special Reserve Fund).	\$208,046,602	\$181,396,157
Supplemental General Fund (08) <u>Excludes:</u> reimbursements, 460 repair of buildings, 700 property/equipment, 3300 community services, 4300 architectural & engineering services & transfers.	\$41,663,449	\$48,885,324
Adult Education Fund (10) <u>Excludes:</u> federal aid & 700 property/equipment.	\$0	\$0
Preschool-Aged At-Risk (4 Year Olds) Fund (11) Excludes: federal aid, reimbursements & 700 property/equipment.	\$7,625,360	\$7,328,370
At Risk (K-12) Fund (13) Excludes: federal aid, reimbursements & 700 property/equipment.	\$91,799,159	\$103,538,340
Bilingual Education Fund (14) <u>Excludes:</u> federal aid & 700 property/equipment.	\$14,414,330	\$10,609,702
Virtual Education Fund (15) Excludes: 700 property/equipment.	\$1,552,684	\$1,995,681
Driver Training Fund (18) <u>Excludes:</u> 700 property/equipment.	\$0	\$0
Extraordinary School Program Fund (22) Excludes 700 property/equipment.	\$1,209,961	\$0
Food Service Fund (24) <u>Excludes:</u> student receipts, adult receipts, federal aid & 700 property/equipment.	\$1,706,117	\$0





D0259 Wichita	2020-2021 Actuals	2021-2022 Actuals
Professional Development Fund (26) Excludes: federal aid & 700 property/equipment.	\$1,503,815	\$1,421,088
Parent Education Program Fund (28) Excludes federal aid and 700 property/equipment.	\$352,374	\$403,393
Summer School Fund (29) <u>Excludes:</u> federal aid, 700 property/equipment & 3300 community services.	\$141,819	\$141,742
Special Education Fund (30) <u>Excludes:</u> federal aid, 700 property/equipment & 3300 community services.	\$102,058,407	\$104,874,417
Career & Technical Education Fund (34) <u>Excludes:</u> federal aid, 700 property/equipment & 3300 community services.	\$10,138,419	\$10,033,014
Special Liability Expense Fund (42)	\$189,685	\$1,110,008
KPERS Special Retirement Contribution Fund (51)	\$52,044,670	\$57,185,577
Contingency Reserve Fund (53) <u>Excludes:</u> 460 repair of buildings, 700 property/equipment, 3300 community services & all transfers.	\$0	\$0
Activity Fund (56) Excludes all reimbursements and 700 property/equipment.	\$0	\$0
Total General Education Expenditures Sum of Funds 06-56 <u>May use higher of</u> : Total General Education Expenditures or ADA per Pupil for MOE.	\$534,446,851	\$528,922,813
Average Daily Attendance (ADA) Submitted to KIDS web application on EOYA collection.	42,985.58	42,280.77
Expenditure Per Pupil		
Total General Education Expenditures ÷ ADA <u>May use higher of</u> : Total General Education Expenditures or Expenditure per Pupil for MOE.	\$12,433	\$12,510

For more information, contact:

Sara (Barnes) McCullah Assistant Director School Finance (785) 296-4972 <u>smccullah@ksde.org</u>



Kansas State Department of Education 900 S.W. Jackson Street, Suite 356 Topeka, Kansas 66612-1212

(785) 296-3201

www.ksde.org

Maintenance of Effort

2023-2024 LOCAL CONSOLIDATED PLAN

The following are the USD's general education expenditures for Title I Maintenance of Effort. 2020-2021 expenditures are from the 2021-2022 USD budget and 2021-2022 expenditures are from the 2022-2023 USD budget.

D0260 Derby	2020-2021 Actuals	2021-2022 Actuals
General Fund (06) <u>Excludes:</u> all federal revenue (except PL 874), reimbursements, 460 repair of buildings, 700 property/equipment, 3300 community services, 4300 architectural and engineering services, and transfers (except Special Reserve Fund).	\$29,689,010	\$28,690,324
Supplemental General Fund (08) <u>Excludes:</u> reimbursements, 460 repair of buildings, 700 property/equipment, 3300 community services, 4300 architectural & engineering services & transfers.	\$12,411,233	\$12,599,342
Adult Education Fund (10) <u>Excludes:</u> federal aid & 700 property/equipment.	\$0	\$0
Preschool-Aged At-Risk (4 Year Olds) Fund (11) <u>Excludes:</u> federal aid, reimbursements & 700 property/equipment.	\$162,760	\$168,249
At Risk (K-12) Fund (13) <u>Excludes:</u> federal aid, reimbursements & 700 property/equipment.	\$4,127,373	\$7,089,658
Bilingual Education Fund (14) <u>Excludes:</u> federal aid & 700 property/equipment.	\$1,045,384	\$1,067,669
Virtual Education Fund (15) Excludes: 700 property/equipment.	\$58,980	\$117,537
Driver Training Fund (18) <u>Excludes:</u> 700 property/equipment.	\$27,352	\$18,463
Extraordinary School Program Fund (22) Excludes 700 property/equipment.	\$0	\$0
Food Service Fund (24) <u>Excludes:</u> student receipts, adult receipts, federal aid & 700 property/equipment.	\$104,144	\$0





D0260 Derby	2020-2021 Actuals	2021-2022 Actuals
Professional Development Fund (26) Excludes: federal aid & 700 property/equipment.	\$97,747	\$149,281
Parent Education Program Fund (28) Excludes federal aid and 700 property/equipment.	\$323,798	\$326,234
Summer School Fund (29) <u>Excludes:</u> federal aid, 700 property/equipment & 3300 community services.	\$21,018	\$25,757
Special Education Fund (30) <u>Excludes:</u> federal aid, 700 property/equipment & 3300 community services.	\$9,436,279	\$9,959,676
Career & Technical Education Fund (34) <u>Excludes:</u> federal aid, 700 property/equipment & 3300 community services.	\$1,073,092	\$1,125,344
Special Liability Expense Fund (42)	\$0	\$0
KPERS Special Retirement Contribution Fund (51)	\$6,597,330	\$7,149,770
Contingency Reserve Fund (53) <u>Excludes:</u> 460 repair of buildings, 700 property/equipment, 3300 community services & all transfers.	\$133,300	\$0
Activity Fund (56) Excludes all reimbursements and 700 property/equipment.	\$45,933	\$170,865
Total General Education Expenditures Sum of Funds 06-56 <u>May use higher of</u> : Total General Education Expenditures or ADA per Pupil for MOE.	\$65,354,733	\$68,658,169
Average Daily Attendance (ADA) Submitted to KIDS web application on EOYA collection.	6,511.76	6,430.27
Expenditure Per Pupil		
Total General Education Expenditures ÷ ADA <u>May use higher of:</u> Total General Education Expenditures or Expenditure per Pupil for MOE.	\$10,036	\$10,677

For more information, contact:

Sara (Barnes) McCullah Assistant Director School Finance (785) 296-4972 <u>smccullah@ksde.org</u>



Kansas State Department of Education 900 S.W. Jackson Street, Suite 356 Topeka, Kansas 66612-1212

(785) 296-3201

www.ksde.org

ITI F

(Revised 9-29-2023)

Maintenance of Effort

2023-2024 LOCAL CONSOLIDATED PLAN

The following are the USD's general education expenditures for Title I Maintenance of Effort. 2020-2021 expenditures are from the 2021-2022 USD budget and 2021-2022 expenditures are from the 2022-2023 USD budget.

D0261 Haysville	2020-2021 Actuals	2021-2022 Actuals
General Fund (06) <u>Excludes:</u> all federal revenue (except PL 874), reimbursements, 460 repair of buildings, 700 property/equipment, 3300 community services, 4300 architectural and engineering services, and transfers (except Special Reserve Fund).	\$30,308,441	\$28,634,710
Supplemental General Fund (08) <u>Excludes:</u> reimbursements, 460 repair of buildings, 700 property/equipment, 3300 community services, 4300 architectural & engineering services & transfers.	\$2,592,846	\$3,004,021
Adult Education Fund (10) <u>Excludes:</u> federal aid & 700 property/equipment.	\$0	\$0
Preschool-Aged At-Risk (4 Year Olds) Fund (11) Excludes: federal aid, reimbursements & 700 property/equipment.	\$456,336	\$422,837
At Risk (K-12) Fund (13) Excludes: federal aid, reimbursements & 700 property/equipment.	\$6,677,901	\$8,800,657
Bilingual Education Fund (14) <u>Excludes:</u> federal aid & 700 property/equipment.	\$169,392	\$190,590
Virtual Education Fund (15) Excludes: 700 property/equipment.	\$0	\$121,754
Driver Training Fund (18) <u>Excludes:</u> 700 property/equipment.	\$75,877	\$69,066
Extraordinary School Program Fund (22) Excludes 700 property/equipment.	\$0	\$0
Food Service Fund (24) <u>Excludes:</u> student receipts, adult receipts, federal aid & 700 property/equipment.	\$0	\$0





D0261 Haysville	2020-2021 Actuals	2021-2022 Actuals
Professional Development Fund (26) <u>Excludes:</u> federal aid & 700 property/equipment.	\$91,763	\$90,524
Parent Education Program Fund (28) Excludes federal aid and 700 property/equipment.	\$340,557	\$475,270
Summer School Fund (29) <u>Excludes:</u> federal aid, 700 property/equipment & 3300 community services.	\$0	\$0
Special Education Fund (30) <u>Excludes:</u> federal aid, 700 property/equipment & 3300 community services.	\$11,285,338	\$11,601,643
Career & Technical Education Fund (34) <u>Excludes:</u> federal aid, 700 property/equipment & 3300 community services.	\$724,512	\$813,764
Special Liability Expense Fund (42)	\$0	\$0
KPERS Special Retirement Contribution Fund (51)	\$5,988,406	\$6,382,601
Contingency Reserve Fund (53) <u>Excludes:</u> 460 repair of buildings, 700 property/equipment, 3300 community services & all transfers.	\$0	\$0
Activity Fund (56) Excludes all reimbursements and 700 property/equipment.	\$231,633	\$347,648
Total General Education Expenditures Sum of Funds 06-56 <u>May use higher of</u> : Total General Education Expenditures or ADA per Pupil for MOE.	\$58,943,002	\$60,955,085
Average Daily Attendance (ADA) Submitted to KIDS web application on EOYA collection.	4,628.35	4,659.66
Expenditure Per Pupil		
Total General Education Expenditures ÷ ADA <u>May use higher of</u> : Total General Education Expenditures or Expenditure per Pupil for MOE.	\$12,735	\$13,081

For more information, contact:

Sara (Barnes) McCullah Assistant Director School Finance (785) 296-4972 <u>smccullah@ksde.org</u>



Kansas State Department of Education 900 S.W. Jackson Street, Suite 356 Topeka, Kansas 66612-1212

(785) 296-3201

www.ksde.org

ITI F

(Revised 9-29-2023)


Maintenance of Effort

2023-2024 LOCAL CONSOLIDATED PLAN

The following are the USD's general education expenditures for Title I Maintenance of Effort. 2020-2021 expenditures are from the 2021-2022 USD budget and 2021-2022 expenditures are from the 2022-2023 USD budget.

D0262 Valley Center Public Schools	2020-2021 Actuals	2021-2022 Actuals
General Fund (06) <u>Excludes:</u> all federal revenue (except PL 874), reimbursements, 460 repair of buildings, 700 property/equipment, 3300 community services, 4300 architectural and engineering services, and transfers (except Special Reserve Fund).	\$15,243,571	\$14,600,591
Supplemental General Fund (08) <u>Excludes:</u> reimbursements, 460 repair of buildings, 700 property/equipment, 3300 community services, 4300 architectural & engineering services & transfers.	\$2,606,315	\$3,814,425
Adult Education Fund (10) <u>Excludes:</u> federal aid & 700 property/equipment.	\$0	\$0
Preschool-Aged At-Risk (4 Year Olds) Fund (11) <u>Excludes:</u> federal aid, reimbursements & 700 property/equipment.	\$191,650	\$199,106
At Risk (K-12) Fund (13) <u>Excludes:</u> federal aid, reimbursements & 700 property/equipment.	\$1,654,019	\$2,502,881
Bilingual Education Fund (14) <u>Excludes:</u> federal aid & 700 property/equipment.	\$177,866	\$163,045
Virtual Education Fund (15) Excludes: 700 property/equipment.	\$120,332	\$163,892
Driver Training Fund (18) <u>Excludes:</u> 700 property/equipment.	\$10,856	\$37,859
Extraordinary School Program Fund (22) Excludes 700 property/equipment.	\$0	\$0
Food Service Fund (24) <u>Excludes:</u> student receipts, adult receipts, federal aid & 700 property/equipment.	\$0	\$0





D0262 Valley Center Public Schools	2020-2021 Actuals	2021-2022 Actuals
Professional Development Fund (26) <u>Excludes:</u> federal aid & 700 property/equipment.	\$35,932	\$50,446
Parent Education Program Fund (28) Excludes federal aid and 700 property/equipment.	\$97,447	\$100,369
Summer School Fund (29) <u>Excludes:</u> federal aid, 700 property/equipment & 3300 community services.	\$0	\$0
Special Education Fund (30) <u>Excludes:</u> federal aid, 700 property/equipment & 3300 community services.	\$5,473,426	\$6,638,614
Career & Technical Education Fund (34) <u>Excludes:</u> federal aid, 700 property/equipment & 3300 community services.	\$786,994	\$835,690
Special Liability Expense Fund (42)	\$0	\$0
KPERS Special Retirement Contribution Fund (51)	\$2,393,943	\$3,061,285
Contingency Reserve Fund (53) <u>Excludes:</u> 460 repair of buildings, 700 property/equipment, 3300 community services & all transfers.	\$0	\$0
Activity Fund (56) Excludes all reimbursements and 700 property/equipment.	\$240,248	\$280,962
Total General Education Expenditures Sum of Funds 06-56 <u>May use higher of</u> : Total General Education Expenditures or ADA per Pupil for MOE.	\$29,032,599	\$32,449,165
Average Daily Attendance (ADA) Submitted to KIDS web application on EOYA collection.	2,797.18	2,872.61
Expenditure Per Pupil		
Total General Education Expenditures ÷ ADA <u>May use higher of</u> : Total General Education Expenditures or Expenditure per Pupil for MOE.	\$10,379	\$11,296

For more information, contact:

Sara (Barnes) McCullah Assistant Director School Finance (785) 296-4972 <u>smccullah@ksde.org</u>



Kansas State Department of Education 900 S.W. Jackson Street, Suite 356 Topeka, Kansas 66612-1212

(785) 296-3201

www.ksde.org

ITI F

(Revised 9-29-2023)

Maintenance of Effort

2023-2024 LOCAL CONSOLIDATED PLAN

The following are the USD's general education expenditures for Title I Maintenance of Effort. 2020-2021 expenditures are from the 2021-2022 USD budget and 2021-2022 expenditures are from the 2022-2023 USD budget.

D0263 Mulvane	2020-2021 Actuals	2021-2022 Actuals
General Fund (06) <u>Excludes:</u> all federal revenue (except PL 874), reimbursements, 460 repair of buildings, 700 property/equipment, 3300 community services, 4300 architectural and engineering services, and transfers (except Special Reserve Fund).	\$8,005,627	\$8,310,411
Supplemental General Fund (08) <u>Excludes:</u> reimbursements, 460 repair of buildings, 700 property/equipment, 3300 community services, 4300 architectural & engineering services & transfers.	\$2,582,054	\$2,712,272
Adult Education Fund (10) <u>Excludes:</u> federal aid & 700 property/equipment.	\$0	\$0
Preschool-Aged At-Risk (4 Year Olds) Fund (11) <u>Excludes:</u> federal aid, reimbursements & 700 property/equipment.	\$94,634	\$102,632
At Risk (K-12) Fund (13) <u>Excludes:</u> federal aid, reimbursements & 700 property/equipment.	\$1,409,435	\$1,489,602
Bilingual Education Fund (14) <u>Excludes:</u> federal aid & 700 property/equipment.	\$24,366	\$21,600
Virtual Education Fund (15) Excludes: 700 property/equipment.	\$0	\$0
Driver Training Fund (18) <u>Excludes:</u> 700 property/equipment.	\$11,884	\$18,053
Extraordinary School Program Fund (22) Excludes 700 property/equipment.	\$0	\$0
Food Service Fund (24) <u>Excludes:</u> student receipts, adult receipts, federal aid & 700 property/equipment.	\$0	\$0





D0263 Mulvane	2020-2021 Actuals	2021-2022 Actuals
Professional Development Fund (26) Excludes: federal aid & 700 property/equipment.	\$18,396	\$28,196
Parent Education Program Fund (28) Excludes federal aid and 700 property/equipment.	\$40,775	\$35,796
Summer School Fund (29) <u>Excludes:</u> federal aid, 700 property/equipment & 3300 community services.	\$0	\$0
Special Education Fund (30) <u>Excludes:</u> federal aid, 700 property/equipment & 3300 community services.	\$2,819,931	\$2,965,170
Career & Technical Education Fund (34) <u>Excludes:</u> federal aid, 700 property/equipment & 3300 community services.	\$351,660	\$426,514
Special Liability Expense Fund (42)	\$0	\$0
KPERS Special Retirement Contribution Fund (51)	\$1,810,910	\$2,003,392
Contingency Reserve Fund (53) <u>Excludes:</u> 460 repair of buildings, 700 property/equipment, 3300 community services & all transfers.	\$7,200	\$0
Activity Fund (56) Excludes all reimbursements and 700 property/equipment.	\$50,994	\$0
Total General Education Expenditures Sum of Funds 06-56 <u>May use higher of</u> : Total General Education Expenditures or ADA per Pupil for MOE.	\$17,227,866	\$18,113,638
Average Daily Attendance (ADA) Submitted to KIDS web application on EOYA collection.	1,620.28	1,631.17
Expenditure Per Pupil		
Total General Education Expenditures ÷ ADA <u>May use higher of:</u> Total General Education Expenditures or Expenditure per Pupil for MOE.	\$10,633	\$11,105

For more information, contact:

Sara (Barnes) McCullah Assistant Director School Finance (785) 296-4972 <u>smccullah@ksde.org</u>



Kansas State Department of Education 900 S.W. Jackson Street, Suite 356 Topeka, Kansas 66612-1212

(785) 296-3201

www.ksde.org

ITI F

(Revised 9-29-2023)

Maintenance of Effort

2023-2024 LOCAL CONSOLIDATED PLAN

The following are the USD's general education expenditures for Title I Maintenance of Effort. 2020-2021 expenditures are from the 2021-2022 USD budget and 2021-2022 expenditures are from the 2022-2023 USD budget.

D0264 Clearwater	2020-2021 Actuals	2021-2022 Actuals
General Fund (06) <u>Excludes:</u> all federal revenue (except PL 874), reimbursements, 460 repair of buildings, 700 property/equipment, 3300 community services, 4300 architectural and engineering services, and transfers (except Special Reserve Fund).	\$6,020,844	\$6,076,387
Supplemental General Fund (08) <u>Excludes:</u> reimbursements, 460 repair of buildings, 700 property/equipment, 3300 community services, 4300 architectural & engineering services & transfers.	\$1,810,420	\$1,920,985
Adult Education Fund (10) <u>Excludes:</u> federal aid & 700 property/equipment.	\$0	\$0
Preschool-Aged At-Risk (4 Year Olds) Fund (11) <u>Excludes:</u> federal aid, reimbursements & 700 property/equipment.	\$23,410	\$26,038
At Risk (K-12) Fund (13) <u>Excludes:</u> federal aid, reimbursements & 700 property/equipment.	\$488,242	\$514,607
Bilingual Education Fund (14) <u>Excludes:</u> federal aid & 700 property/equipment.	\$4,113	\$2,626
Virtual Education Fund (15) Excludes: 700 property/equipment.	\$4,000	\$0
Driver Training Fund (18) <u>Excludes:</u> 700 property/equipment.	\$5,971	\$6,683
Extraordinary School Program Fund (22) Excludes 700 property/equipment.	\$0	\$0
Food Service Fund (24) <u>Excludes:</u> student receipts, adult receipts, federal aid & 700 property/equipment.	\$0	\$0





D0264 Clearwater	2020-2021 Actuals	2021-2022 Actuals
Professional Development Fund (26) <u>Excludes:</u> federal aid & 700 property/equipment.	\$14,608	\$24,971
Parent Education Program Fund (28) Excludes federal aid and 700 property/equipment.	\$0	\$0
Summer School Fund (29) <u>Excludes:</u> federal aid, 700 property/equipment & 3300 community services.	\$0	\$0
Special Education Fund (30) <u>Excludes:</u> federal aid, 700 property/equipment & 3300 community services.	\$1,995,729	\$2,170,265
Career & Technical Education Fund (34) <u>Excludes:</u> federal aid, 700 property/equipment & 3300 community services.	\$342,935	\$360,962
Special Liability Expense Fund (42)	\$0	\$0
KPERS Special Retirement Contribution Fund (51)	\$869,877	\$907,642
Contingency Reserve Fund (53) <u>Excludes:</u> 460 repair of buildings, 700 property/equipment, 3300 community services & all transfers.	\$47,039	\$0
Activity Fund (56) Excludes all reimbursements and 700 property/equipment.	\$194,587	\$308,870
Total General Education Expenditures Sum of Funds 06-56 <u>May use higher of</u> : Total General Education Expenditures or ADA per Pupil for MOE.	\$11,821,775	\$12,320,036
Average Daily Attendance (ADA) Submitted to KIDS web application on EOYA collection.	989.11	1,017.51
Expenditure Per Pupil		
Total General Education Expenditures ÷ ADA <u>May use higher of</u> : Total General Education Expenditures or Expenditure per Pupil for MOE.	\$11,952	\$12,108

For more information, contact:

Sara (Barnes) McCullah Assistant Director School Finance (785) 296-4972 <u>smccullah@ksde.org</u>



Kansas State Department of Education 900 S.W. Jackson Street, Suite 356 Topeka, Kansas 66612-1212

(785) 296-3201

www.ksde.org

ITI F

(Revised 9-29-2023)

Maintenance of Effort

2023-2024 LOCAL CONSOLIDATED PLAN

The following are the USD's general education expenditures for Title I Maintenance of Effort. 2020-2021 expenditures are from the 2021-2022 USD budget and 2021-2022 expenditures are from the 2022-2023 USD budget.

D0265 Goddard	2020-2021 Actuals	2021-2022 Actuals
General Fund (06) <u>Excludes:</u> all federal revenue (except PL 874), reimbursements, 460 repair of buildings, 700 property/equipment, 3300 community services, 4300 architectural and engineering services, and transfers (except Special Reserve Fund).	\$28,340,099	\$27,148,637
Supplemental General Fund (08) <u>Excludes:</u> reimbursements, 460 repair of buildings, 700 property/equipment, 3300 community services, 4300 architectural & engineering services & transfers.	\$8,636,780	\$10,630,497
Adult Education Fund (10) Excludes: federal aid & 700 property/equipment.	\$0	\$0
Preschool-Aged At-Risk (4 Year Olds) Fund (11) Excludes: federal aid, reimbursements & 700 property/equipment.	\$267,255	\$258,206
At Risk (K-12) Fund (13) Excludes: federal aid, reimbursements & 700 property/equipment.	\$2,043,152	\$2,498,406
Bilingual Education Fund (14) <u>Excludes:</u> federal aid & 700 property/equipment.	\$241,567	\$238,808
Virtual Education Fund (15) Excludes: 700 property/equipment.	\$152,670	\$349,418
Driver Training Fund (18) <u>Excludes:</u> 700 property/equipment.	\$126,750	\$135,424
Extraordinary School Program Fund (22) Excludes 700 property/equipment.	\$0	\$0
Food Service Fund (24) <u>Excludes:</u> student receipts, adult receipts, federal aid & 700 property/equipment.	\$0	\$0





D0265 Goddard	2020-2021 Actuals	2021-2022 Actuals
Professional Development Fund (26) Excludes: federal aid & 700 property/equipment.	\$5,719	\$45,874
Parent Education Program Fund (28) Excludes federal aid and 700 property/equipment.	\$116,872	\$117,055
Summer School Fund (29) <u>Excludes:</u> federal aid, 700 property/equipment & 3300 community services.	\$55,595	\$0
Special Education Fund (30) <u>Excludes:</u> federal aid, 700 property/equipment & 3300 community services.	\$10,241,735	\$10,804,194
Career & Technical Education Fund (34) <u>Excludes:</u> federal aid, 700 property/equipment & 3300 community services.	\$1,131,302	\$1,227,287
Special Liability Expense Fund (42)	\$0	\$0
KPERS Special Retirement Contribution Fund (51)	\$4,794,796	\$6,418,766
Contingency Reserve Fund (53) <u>Excludes:</u> 460 repair of buildings, 700 property/equipment, 3300 community services & all transfers.	\$505,108	\$0
Activity Fund (56) Excludes all reimbursements and 700 property/equipment.	\$374,165	\$87,121
Total General Education Expenditures Sum of Funds 06-56 <u>May use higher of</u> : Total General Education Expenditures or ADA per Pupil for MOE.	\$57,033,565	\$59,959,693
Average Daily Attendance (ADA) Submitted to KIDS web application on EOYA collection.	5,161.49	5,590.10
Expenditure Per Pupil		
Total General Education Expenditures ÷ ADA <u>May use higher of:</u> Total General Education Expenditures or Expenditure per Pupil for MOE.	\$11,050	\$10,726

For more information, contact:

Sara (Barnes) McCullah Assistant Director School Finance (785) 296-4972 <u>smccullah@ksde.org</u>



Kansas State Department of Education 900 S.W. Jackson Street, Suite 356 Topeka, Kansas 66612-1212

(785) 296-3201

www.ksde.org

Maintenance of Effort

2023-2024 LOCAL CONSOLIDATED PLAN

The following are the USD's general education expenditures for Title I Maintenance of Effort. 2020-2021 expenditures are from the 2021-2022 USD budget and 2021-2022 expenditures are from the 2022-2023 USD budget.

D0266 Maize	2020-2021 Actuals	2021-2022 Actuals
General Fund (06) <u>Excludes:</u> all federal revenue (except PL 874), reimbursements, 460 repair of buildings, 700 property/equipment, 3300 community services, 4300 architectural and engineering services, and transfers (except Special Reserve Fund).	\$31,372,097	\$30,619,446
Supplemental General Fund (08) <u>Excludes:</u> reimbursements, 460 repair of buildings, 700 property/equipment, 3300 community services, 4300 architectural & engineering services & transfers.	\$12,618,130	\$15,071,527
Adult Education Fund (10) <u>Excludes:</u> federal aid & 700 property/equipment.	\$0	\$0
Preschool-Aged At-Risk (4 Year Olds) Fund (11) Excludes: federal aid, reimbursements & 700 property/equipment.	\$138,224	\$188,332
At Risk (K-12) Fund (13) Excludes: federal aid, reimbursements & 700 property/equipment.	\$2,176,883	\$2,759,924
Bilingual Education Fund (14) <u>Excludes:</u> federal aid & 700 property/equipment.	\$446,746	\$350,339
Virtual Education Fund (15) Excludes: 700 property/equipment.	\$2,326,439	\$2,625,977
Driver Training Fund (18) <u>Excludes:</u> 700 property/equipment.	\$50,625	\$86,022
Extraordinary School Program Fund (22) Excludes 700 property/equipment.	\$0	\$0
Food Service Fund (24) <u>Excludes:</u> student receipts, adult receipts, federal aid & 700 property/equipment.	\$0	\$0





D0266 Maize	2020-2021 Actuals	2021-2022 Actuals
Professional Development Fund (26) Excludes: federal aid & 700 property/equipment.	\$92,799	\$149,588
Parent Education Program Fund (28) Excludes federal aid and 700 property/equipment.	\$219,276	\$207,862
Summer School Fund (29) <u>Excludes:</u> federal aid, 700 property/equipment & 3300 community services.	\$0	\$0
Special Education Fund (30) <u>Excludes:</u> federal aid, 700 property/equipment & 3300 community services.	\$12,759,731	\$13,717,154
Career & Technical Education Fund (34) <u>Excludes:</u> federal aid, 700 property/equipment & 3300 community services.	\$1,630,275	\$1,598,607
Special Liability Expense Fund (42)	\$0	\$0
KPERS Special Retirement Contribution Fund (51)	\$5,588,376	\$7,725,154
Contingency Reserve Fund (53) <u>Excludes:</u> 460 repair of buildings, 700 property/equipment, 3300 community services & all transfers.	\$218,355	\$0
Activity Fund (56) Excludes all reimbursements and 700 property/equipment.	\$195,572	\$392,397
Total General Education Expenditures Sum of Funds 06-56 <u>May use higher of:</u> Total General Education Expenditures or ADA per Pupil for MOE.	\$69,833,528	\$75,492,329
Average Daily Attendance (ADA) Submitted to KIDS web application on EOYA collection.	6,974.68	7,199.80
Expenditure Per Pupil		
Total General Education Expenditures ÷ ADA <u>May use higher of</u> : Total General Education Expenditures or Expenditure per Pupil for MOE.	\$10,012	\$10,485

For more information, contact:

Sara (Barnes) McCullah Assistant Director School Finance (785) 296-4972 <u>smccullah@ksde.org</u>



Kansas State Department of Education 900 S.W. Jackson Street, Suite 356 Topeka, Kansas 66612-1212

(785) 296-3201

www.ksde.org

ITI F

(Revised 9-29-2023)

Maintenance of Effort

2023-2024 LOCAL CONSOLIDATED PLAN

The following are the USD's general education expenditures for Title I Maintenance of Effort. 2020-2021 expenditures are from the 2021-2022 USD budget and 2021-2022 expenditures are from the 2022-2023 USD budget.

D0267 Renwick	2020-2021 Actuals	2021-2022 Actuals
General Fund (06) <u>Excludes:</u> all federal revenue (except PL 874), reimbursements, 460 repair of buildings, 700 property/equipment, 3300 community services, 4300 architectural and engineering services, and transfers (except Special Reserve Fund).	\$7,638,115	\$7,759,111
Supplemental General Fund (08) <u>Excludes:</u> reimbursements, 460 repair of buildings, 700 property/equipment, 3300 community services, 4300 architectural & engineering services & transfers.	\$3,769,043	\$3,847,563
Adult Education Fund (10) <u>Excludes:</u> federal aid & 700 property/equipment.	\$0	\$0
Preschool-Aged At-Risk (4 Year Olds) Fund (11) <u>Excludes:</u> federal aid, reimbursements & 700 property/equipment.	\$93,665	\$136,475
At Risk (K-12) Fund (13) <u>Excludes:</u> federal aid, reimbursements & 700 property/equipment.	\$542,316	\$828,778
Bilingual Education Fund (14) <u>Excludes:</u> federal aid & 700 property/equipment.	\$1,044	\$1,075
Virtual Education Fund (15) Excludes: 700 property/equipment.	\$154,734	\$48,721
Driver Training Fund (18) <u>Excludes:</u> 700 property/equipment.	\$46,216	\$36,851
Extraordinary School Program Fund (22) Excludes 700 property/equipment.	\$0	\$0
Food Service Fund (24) <u>Excludes:</u> student receipts, adult receipts, federal aid & 700 property/equipment.	\$0	\$0





D0267 Renwick	2020-2021 Actuals	2021-2022 Actuals
Professional Development Fund (26) Excludes: federal aid & 700 property/equipment.	\$13,940	\$12,090
Parent Education Program Fund (28) Excludes federal aid and 700 property/equipment.	\$0	\$0
Summer School Fund (29) <u>Excludes:</u> federal aid, 700 property/equipment & 3300 community services.	\$0	\$0
Special Education Fund (30) <u>Excludes:</u> federal aid, 700 property/equipment & 3300 community services.	\$2,928,400	\$3,710,791
Career & Technical Education Fund (34) <u>Excludes:</u> federal aid, 700 property/equipment & 3300 community services.	\$295,300	\$283,316
Special Liability Expense Fund (42)	\$0	\$0
KPERS Special Retirement Contribution Fund (51)	\$1,461,503	\$1,502,311
Contingency Reserve Fund (53) <u>Excludes:</u> 460 repair of buildings, 700 property/equipment, 3300 community services & all transfers.	\$109,641	\$0
Activity Fund (56) Excludes all reimbursements and 700 property/equipment.	\$58,928	\$66,802
Total General Education Expenditures Sum of Funds 06-56 <u>May use higher of</u> : Total General Education Expenditures or ADA per Pupil for MOE.	\$17,112,845	\$18,233,884
Average Daily Attendance (ADA) Submitted to KIDS web application on EOYA collection.	1,802.28	1,839.31
Expenditure Per Pupil		
Total General Education Expenditures ÷ ADA <u>May use higher of</u> : Total General Education Expenditures or Expenditure per Pupil for MOE.	\$9,495	\$9,913

For more information, contact:

Sara (Barnes) McCullah Assistant Director School Finance (785) 296-4972 <u>smccullah@ksde.org</u>



Kansas State Department of Education 900 S.W. Jackson Street, Suite 356 Topeka, Kansas 66612-1212

(785) 296-3201

www.ksde.org

Maintenance of Effort

2023-2024 LOCAL CONSOLIDATED PLAN

The following are the USD's general education expenditures for Title I Maintenance of Effort. 2020-2021 expenditures are from the 2021-2022 USD budget and 2021-2022 expenditures are from the 2022-2023 USD budget.

D0268 Cheney	2020-2021 Actuals	2021-2022 Actuals
General Fund (06) <u>Excludes:</u> all federal revenue (except PL 874), reimbursements, 460 repair of buildings, 700 property/equipment, 3300 community services, 4300 architectural and engineering services, and transfers (except Special Reserve Fund).	\$4,864,106	\$4,674,311
Supplemental General Fund (08) <u>Excludes:</u> reimbursements, 460 repair of buildings, 700 property/equipment, 3300 community services, 4300 architectural & engineering services & transfers.	\$969,004	\$1,103,156
Adult Education Fund (10) <u>Excludes:</u> federal aid & 700 property/equipment.	\$0	\$0
Preschool-Aged At-Risk (4 Year Olds) Fund (11) <u>Excludes:</u> federal aid, reimbursements & 700 property/equipment.	\$89,305	\$136,703
At Risk (K-12) Fund (13) <u>Excludes:</u> federal aid, reimbursements & 700 property/equipment.	\$484,877	\$542,112
Bilingual Education Fund (14) <u>Excludes:</u> federal aid & 700 property/equipment.	\$0	\$0
Virtual Education Fund (15) Excludes: 700 property/equipment.	\$0	\$0
Driver Training Fund (18) <u>Excludes:</u> 700 property/equipment.	\$17,757	\$15,886
Extraordinary School Program Fund (22) Excludes 700 property/equipment.	\$0	\$0
Food Service Fund (24) <u>Excludes:</u> student receipts, adult receipts, federal aid & 700 property/equipment.	\$0	\$65,077





D0268 Cheney	2020-2021 Actuals	2021-2022 Actuals
Professional Development Fund (26) <u>Excludes:</u> federal aid & 700 property/equipment.	\$29,880	\$30,074
Parent Education Program Fund (28) Excludes federal aid and 700 property/equipment.	\$0	\$0
Summer School Fund (29) <u>Excludes:</u> federal aid, 700 property/equipment & 3300 community services.	\$0	\$0
Special Education Fund (30) <u>Excludes:</u> federal aid, 700 property/equipment & 3300 community services.	\$1,334,480	\$1,354,423
Career & Technical Education Fund (34) <u>Excludes:</u> federal aid, 700 property/equipment & 3300 community services.	\$367,142	\$375,208
Special Liability Expense Fund (42)	\$0	\$0
KPERS Special Retirement Contribution Fund (51)	\$699,360	\$739,336
Contingency Reserve Fund (53) <u>Excludes:</u> 460 repair of buildings, 700 property/equipment, 3300 community services & all transfers.	\$0	\$107,585
Activity Fund (56) Excludes all reimbursements and 700 property/equipment.	\$162,743	\$210,168
Total General Education Expenditures Sum of Funds 06-56 <u>May use higher of</u> : Total General Education Expenditures or ADA per Pupil for MOE.	\$9,018,654	\$9,354,039
Average Daily Attendance (ADA) Submitted to KIDS web application on EOYA collection.	722.29	740.41
Expenditure Per Pupil		
Total General Education Expenditures ÷ ADA <u>May use higher of</u> : Total General Education Expenditures or Expenditure per Pupil for MOE.	\$12,486	\$12,634

For more information, contact:

Sara (Barnes) McCullah Assistant Director School Finance (785) 296-4972 <u>smccullah@ksde.org</u>



Kansas State Department of Education 900 S.W. Jackson Street, Suite 356 Topeka, Kansas 66612-1212

(785) 296-3201

www.ksde.org

Maintenance of Effort

2023-2024 LOCAL CONSOLIDATED PLAN

The following are the USD's general education expenditures for Title I Maintenance of Effort. 2020-2021 expenditures are from the 2021-2022 USD budget and 2021-2022 expenditures are from the 2022-2023 USD budget.

D0269 Palco	2020-2021 Actuals	2021-2022 Actuals
General Fund (06) <u>Excludes:</u> all federal revenue (except PL 874), reimbursements, 460 repair of buildings, 700 property/equipment, 3300 community services, 4300 architectural and engineering services, and transfers (except Special Reserve Fund).	\$804,953	\$886,558
Supplemental General Fund (08) <u>Excludes:</u> reimbursements, 460 repair of buildings, 700 property/equipment, 3300 community services, 4300 architectural & engineering services & transfers.	\$213,618	\$228,806
Adult Education Fund (10) <u>Excludes:</u> federal aid & 700 property/equipment.	\$0	\$0
Preschool-Aged At-Risk (4 Year Olds) Fund (11) <u>Excludes:</u> federal aid, reimbursements & 700 property/equipment.	\$40,000	\$40,000
At Risk (K-12) Fund (13) <u>Excludes:</u> federal aid, reimbursements & 700 property/equipment.	\$80,000	\$40,000
Bilingual Education Fund (14) <u>Excludes:</u> federal aid & 700 property/equipment.	\$0	\$0
Virtual Education Fund (15) <u>Excludes:</u> 700 property/equipment.	\$0	\$0
Driver Training Fund (18) <u>Excludes:</u> 700 property/equipment.	\$0	\$0
Extraordinary School Program Fund (22) Excludes 700 property/equipment.	\$0	\$0
Food Service Fund (24) <u>Excludes:</u> student receipts, adult receipts, federal aid & 700 property/equipment.	\$27,174	\$12,327





D0269 Palco	2020-2021 Actuals	2021-2022 Actuals
Professional Development Fund (26) Excludes: federal aid & 700 property/equipment.	\$5,984	\$5,541
Parent Education Program Fund (28) Excludes federal aid and 700 property/equipment.	\$0	\$0
Summer School Fund (29) <u>Excludes:</u> federal aid, 700 property/equipment & 3300 community services.	\$0	\$0
Special Education Fund (30) <u>Excludes:</u> federal aid, 700 property/equipment & 3300 community services.	\$227,623	\$190,956
Career & Technical Education Fund (34) <u>Excludes:</u> federal aid, 700 property/equipment & 3300 community services.	\$38,217	\$45,770
Special Liability Expense Fund (42)	\$0	\$0
KPERS Special Retirement Contribution Fund (51)	\$105,723	\$114,676
Contingency Reserve Fund (53) <u>Excludes:</u> 460 repair of buildings, 700 property/equipment, 3300 community services & all transfers.	\$0	\$0
Activity Fund (56) Excludes all reimbursements and 700 property/equipment.	\$34,567	\$15,232
Total General Education Expenditures Sum of Funds 06-56 <u>May use higher of</u> : Total General Education Expenditures or ADA per Pupil for MOE.	\$1,577,859	\$1,579,866
Average Daily Attendance (ADA) Submitted to KIDS web application on EOYA collection.	82.45	76.96
Expenditure Per Pupil		
Total General Education Expenditures ÷ ADA <u>May use higher of</u> : Total General Education Expenditures or Expenditure per Pupil for MOE.	\$19,137	\$20,528

For more information, contact:

Sara (Barnes) McCullah Assistant Director School Finance (785) 296-4972 <u>smccullah@ksde.org</u>



Kansas State Department of Education 900 S.W. Jackson Street, Suite 356 Topeka, Kansas 66612-1212

(785) 296-3201

www.ksde.org

ITI F

(Revised 9-29-2023)


Maintenance of Effort

2023-2024 LOCAL CONSOLIDATED PLAN

The following are the USD's general education expenditures for Title I Maintenance of Effort. 2020-2021 expenditures are from the 2021-2022 USD budget and 2021-2022 expenditures are from the 2022-2023 USD budget.

D0270 Plainville	2020-2021 Actuals	2021-2022 Actuals
General Fund (06) <u>Excludes:</u> all federal revenue (except PL 874), reimbursements, 460 repair of buildings, 700 property/equipment, 3300 community services, 4300 architectural and engineering services, and transfers (except Special Reserve Fund).	\$2,391,196	\$2,457,063
Supplemental General Fund (08) <u>Excludes:</u> reimbursements, 460 repair of buildings, 700 property/equipment, 3300 community services, 4300 architectural & engineering services & transfers.	\$392,046	\$496,160
Adult Education Fund (10) <u>Excludes:</u> federal aid & 700 property/equipment.	\$0	\$0
Preschool-Aged At-Risk (4 Year Olds) Fund (11) <u>Excludes:</u> federal aid, reimbursements & 700 property/equipment.	\$0	\$116
At Risk (K-12) Fund (13) <u>Excludes:</u> federal aid, reimbursements & 700 property/equipment.	\$318,587	\$287,817
Bilingual Education Fund (14) <u>Excludes:</u> federal aid & 700 property/equipment.	\$0	\$0
Virtual Education Fund (15) <u>Excludes:</u> 700 property/equipment.	\$0	\$0
Driver Training Fund (18) <u>Excludes:</u> 700 property/equipment.	\$7,182	\$5,784
Extraordinary School Program Fund (22) Excludes 700 property/equipment.	\$0	\$0
Food Service Fund (24) <u>Excludes:</u> student receipts, adult receipts, federal aid & 700 property/equipment.	\$2	\$0





D0270 Plainville	2020-2021 Actuals	2021-2022 Actuals
Professional Development Fund (26) <u>Excludes:</u> federal aid & 700 property/equipment.	\$0	\$3,291
Parent Education Program Fund (28) Excludes federal aid and 700 property/equipment.	\$0	\$0
Summer School Fund (29) <u>Excludes:</u> federal aid, 700 property/equipment & 3300 community services.	\$3,000	\$0
Special Education Fund (30) <u>Excludes:</u> federal aid, 700 property/equipment & 3300 community services.	\$736,670	\$726,724
Career & Technical Education Fund (34) <u>Excludes:</u> federal aid, 700 property/equipment & 3300 community services.	\$252,039	\$268,528
Special Liability Expense Fund (42)	\$0	\$0
KPERS Special Retirement Contribution Fund (51)	\$348,795	\$367,790
Contingency Reserve Fund (53) <u>Excludes:</u> 460 repair of buildings, 700 property/equipment, 3300 community services & all transfers.	\$20,831	\$0
Activity Fund (56) Excludes all reimbursements and 700 property/equipment.	\$29,133	\$23,335
Total General Education Expenditures Sum of Funds 06-56 <u>May use higher of</u> : Total General Education Expenditures or ADA per Pupil for MOE.	\$4,499,481	\$4,636,608
Average Daily Attendance (ADA) Submitted to KIDS web application on EOYA collection.	297.23	318.83
Expenditure Per Pupil		
Total General Education Expenditures ÷ ADA <u>May use higher of</u> : Total General Education Expenditures or Expenditure per Pupil for MOE.	\$15,138	\$14,543

For more information, contact:

Sara (Barnes) McCullah Assistant Director School Finance (785) 296-4972 <u>smccullah@ksde.org</u>



Kansas State Department of Education 900 S.W. Jackson Street, Suite 356 Topeka, Kansas 66612-1212

(785) 296-3201

www.ksde.org

ITI F

(Revised 9-29-2023)


Maintenance of Effort

2023-2024 LOCAL CONSOLIDATED PLAN

The following are the USD's general education expenditures for Title I Maintenance of Effort. 2020-2021 expenditures are from the 2021-2022 USD budget and 2021-2022 expenditures are from the 2022-2023 USD budget.

D0271 Stockton	2020-2021 Actuals	2021-2022 Actuals
General Fund (06) <u>Excludes:</u> all federal revenue (except PL 874), reimbursements, 460 repair of buildings, 700 property/equipment, 3300 community services, 4300 architectural and engineering services, and transfers (except Special Reserve Fund).	\$2,180,165	\$2,187,935
Supplemental General Fund (08) <u>Excludes:</u> reimbursements, 460 repair of buildings, 700 property/equipment, 3300 community services, 4300 architectural & engineering services & transfers.	\$626,371	\$916,702
Adult Education Fund (10) <u>Excludes:</u> federal aid & 700 property/equipment.	\$0	\$0
Preschool-Aged At-Risk (4 Year Olds) Fund (11) <u>Excludes:</u> federal aid, reimbursements & 700 property/equipment.	\$30,343	\$38,301
At Risk (K-12) Fund (13) <u>Excludes:</u> federal aid, reimbursements & 700 property/equipment.	\$368,891	\$249,439
Bilingual Education Fund (14) <u>Excludes:</u> federal aid & 700 property/equipment.	\$0	\$0
Virtual Education Fund (15) Excludes: 700 property/equipment.	\$0	\$0
Driver Training Fund (18) <u>Excludes:</u> 700 property/equipment.	\$9,423	\$9,916
Extraordinary School Program Fund (22) Excludes 700 property/equipment.	\$0	\$0
Food Service Fund (24) <u>Excludes:</u> student receipts, adult receipts, federal aid & 700 property/equipment.	\$22,557	\$33,456





D0271 Stockton	2020-2021 Actuals	2021-2022 Actuals
Professional Development Fund (26) Excludes: federal aid & 700 property/equipment.	\$692	\$19,527
Parent Education Program Fund (28) Excludes federal aid and 700 property/equipment.	\$0	\$0
Summer School Fund (29) <u>Excludes:</u> federal aid, 700 property/equipment & 3300 community services.	\$0	\$0
Special Education Fund (30) <u>Excludes:</u> federal aid, 700 property/equipment & 3300 community services.	\$705,483	\$711,675
Career & Technical Education Fund (34) <u>Excludes:</u> federal aid, 700 property/equipment & 3300 community services.	\$165,495	\$195,488
Special Liability Expense Fund (42)	\$0	\$0
KPERS Special Retirement Contribution Fund (51)	\$306,622	\$335,413
Contingency Reserve Fund (53) <u>Excludes:</u> 460 repair of buildings, 700 property/equipment, 3300 community services & all transfers.	\$12,888	\$85,515
Activity Fund (56) Excludes all reimbursements and 700 property/equipment.	\$16,513	\$51,118
Total General Education Expenditures Sum of Funds 06-56 <u>May use higher of</u> : Total General Education Expenditures or ADA per Pupil for MOE.	\$4,445,443	\$4,834,485
Average Daily Attendance (ADA) Submitted to KIDS web application on EOYA collection.	350.58	342.01
Expenditure Per Pupil		
Total General Education Expenditures ÷ ADA <u>May use higher of</u> : Total General Education Expenditures or Expenditure per Pupil for MOE.	\$12,680	\$14,136

For more information, contact:

Sara (Barnes) McCullah Assistant Director School Finance (785) 296-4972 <u>smccullah@ksde.org</u>



Kansas State Department of Education 900 S.W. Jackson Street, Suite 356 Topeka, Kansas 66612-1212

(785) 296-3201

www.ksde.org

ITI F

(Revised 9-29-2023)

Maintenance of Effort

2023-2024 LOCAL CONSOLIDATED PLAN

The following are the USD's general education expenditures for Title I Maintenance of Effort. 2020-2021 expenditures are from the 2021-2022 USD budget and 2021-2022 expenditures are from the 2022-2023 USD budget.

D0272 Waconda	2020-2021 Actuals	2021-2022 Actuals
General Fund (06) <u>Excludes:</u> all federal revenue (except PL 874), reimbursements, 460 repair of buildings, 700 property/equipment, 3300 community services, 4300 architectural and engineering services, and transfers (except Special Reserve Fund).	\$2,366,560	\$2,014,025
Supplemental General Fund (08) <u>Excludes:</u> reimbursements, 460 repair of buildings, 700 property/equipment, 3300 community services, 4300 architectural & engineering services & transfers.	\$298,982	\$538,164
Adult Education Fund (10) <u>Excludes:</u> federal aid & 700 property/equipment.	\$0	\$0
Preschool-Aged At-Risk (4 Year Olds) Fund (11) <u>Excludes:</u> federal aid, reimbursements & 700 property/equipment.	\$75,663	\$64,372
At Risk (K-12) Fund (13) <u>Excludes:</u> federal aid, reimbursements & 700 property/equipment.	\$205,605	\$227,568
Bilingual Education Fund (14) <u>Excludes:</u> federal aid & 700 property/equipment.	\$0	\$0
Virtual Education Fund (15) Excludes: 700 property/equipment.	\$0	\$0
Driver Training Fund (18) <u>Excludes:</u> 700 property/equipment.	\$2,774	\$4,436
Extraordinary School Program Fund (22) Excludes 700 property/equipment.	\$0	\$0
Food Service Fund (24) <u>Excludes:</u> student receipts, adult receipts, federal aid & 700 property/equipment.	\$55,313	\$19,546





D0272 Waconda	2020-2021 Actuals	2021-2022 Actuals
Professional Development Fund (26) Excludes: federal aid & 700 property/equipment.	\$13,688	\$12,436
Parent Education Program Fund (28) Excludes federal aid and 700 property/equipment.	\$0	\$0
Summer School Fund (29) <u>Excludes:</u> federal aid, 700 property/equipment & 3300 community services.	\$0	\$0
Special Education Fund (30) <u>Excludes:</u> federal aid, 700 property/equipment & 3300 community services.	\$646,172	\$621,566
Career & Technical Education Fund (34) <u>Excludes:</u> federal aid, 700 property/equipment & 3300 community services.	\$12,499	\$124,963
Special Liability Expense Fund (42)	\$0	\$0
KPERS Special Retirement Contribution Fund (51)	\$263,641	\$274,186
Contingency Reserve Fund (53) <u>Excludes:</u> 460 repair of buildings, 700 property/equipment, 3300 community services & all transfers.	\$4,731	\$0
Activity Fund (56) Excludes all reimbursements and 700 property/equipment.	\$91,972	\$140,655
Total General Education Expenditures Sum of Funds 06-56 <u>May use higher of</u> : Total General Education Expenditures or ADA per Pupil for MOE.	\$4,037,600	\$4,041,917
Average Daily Attendance (ADA) Submitted to KIDS web application on EOYA collection.	318.98	326.62
Expenditure Per Pupil		
Total General Education Expenditures ÷ ADA <u>May use higher of:</u> Total General Education Expenditures or Expenditure per Pupil for MOE.	\$12,658	\$12,375

For more information, contact:

Sara (Barnes) McCullah Assistant Director School Finance (785) 296-4972 <u>smccullah@ksde.org</u>



Kansas State Department of Education 900 S.W. Jackson Street, Suite 356 Topeka, Kansas 66612-1212

(785) 296-3201

www.ksde.org

Maintenance of Effort

2023-2024 LOCAL CONSOLIDATED PLAN

The following are the USD's general education expenditures for Title I Maintenance of Effort. 2020-2021 expenditures are from the 2021-2022 USD budget and 2021-2022 expenditures are from the 2022-2023 USD budget.

D0273 Beloit	2020-2021 Actuals	2021-2022 Actuals
General Fund (06) <u>Excludes:</u> all federal revenue (except PL 874), reimbursements, 460 repair of buildings, 700 property/equipment, 3300 community services, 4300 architectural and engineering services, and transfers (except Special Reserve Fund).	\$4,872,062	\$4,450,999
Supplemental General Fund (08) <u>Excludes:</u> reimbursements, 460 repair of buildings, 700 property/equipment, 3300 community services, 4300 architectural & engineering services & transfers.	\$1,014,205	\$785,715
Adult Education Fund (10) <u>Excludes:</u> federal aid & 700 property/equipment.	\$0	\$0
Preschool-Aged At-Risk (4 Year Olds) Fund (11) <u>Excludes:</u> federal aid, reimbursements & 700 property/equipment.	\$130,219	\$136,757
At Risk (K-12) Fund (13) <u>Excludes:</u> federal aid, reimbursements & 700 property/equipment.	\$440,239	\$855,074
Bilingual Education Fund (14) <u>Excludes:</u> federal aid & 700 property/equipment.	\$2,000	\$2,500
Virtual Education Fund (15) Excludes: 700 property/equipment.	\$0	\$0
Driver Training Fund (18) <u>Excludes:</u> 700 property/equipment.	\$21,806	\$19,340
Extraordinary School Program Fund (22) Excludes 700 property/equipment.	\$0	\$0
Food Service Fund (24) <u>Excludes:</u> student receipts, adult receipts, federal aid & 700 property/equipment.	\$0	\$0





D0273 Beloit	2020-2021 Actuals	2021-2022 Actuals
Professional Development Fund (26) Excludes: federal aid & 700 property/equipment.	\$13,813	\$11,436
Parent Education Program Fund (28) Excludes federal aid and 700 property/equipment.	\$182,545	\$192,817
Summer School Fund (29) <u>Excludes:</u> federal aid, 700 property/equipment & 3300 community services.	\$0	\$0
Special Education Fund (30) <u>Excludes:</u> federal aid, 700 property/equipment & 3300 community services.	\$1,820,605	\$1,780,570
Career & Technical Education Fund (34) <u>Excludes:</u> federal aid, 700 property/equipment & 3300 community services.	\$313,399	\$309,138
Special Liability Expense Fund (42)	\$0	\$0
KPERS Special Retirement Contribution Fund (51)	\$1,302,270	\$1,356,111
Contingency Reserve Fund (53) <u>Excludes:</u> 460 repair of buildings, 700 property/equipment, 3300 community services & all transfers.	\$0	\$80,000
Activity Fund (56) Excludes all reimbursements and 700 property/equipment.	\$75,999	\$91,752
Total General Education Expenditures Sum of Funds 06-56 <u>May use higher of</u> : Total General Education Expenditures or ADA per Pupil for MOE.	\$10,189,162	\$10,072,209
Average Daily Attendance (ADA) Submitted to KIDS web application on EOYA collection.	732.89	745.77
Expenditure Per Pupil		
Total General Education Expenditures ÷ ADA <u>May use higher of</u> : Total General Education Expenditures or Expenditure per Pupil for MOE.	\$13,903	\$13,506

For more information, contact:

Sara (Barnes) McCullah Assistant Director School Finance (785) 296-4972 <u>smccullah@ksde.org</u>



Kansas State Department of Education 900 S.W. Jackson Street, Suite 356 Topeka, Kansas 66612-1212

(785) 296-3201

www.ksde.org

ITI F

(Revised 9-29-2023)

Maintenance of Effort

2023-2024 LOCAL CONSOLIDATED PLAN

The following are the USD's general education expenditures for Title I Maintenance of Effort. 2020-2021 expenditures are from the 2021-2022 USD budget and 2021-2022 expenditures are from the 2022-2023 USD budget.

D0274 Oakley	2020-2021 Actuals	2021-2022 Actuals
General Fund (06) <u>Excludes:</u> all federal revenue (except PL 874), reimbursements, 460 repair of buildings, 700 property/equipment, 3300 community services, 4300 architectural and engineering services, and transfers (except Special Reserve Fund).	\$2,439,917	\$2,590,473
Supplemental General Fund (08) <u>Excludes:</u> reimbursements, 460 repair of buildings, 700 property/equipment, 3300 community services, 4300 architectural & engineering services & transfers.	\$1,018,373	\$1,015,621
Adult Education Fund (10) <u>Excludes:</u> federal aid & 700 property/equipment.	\$0	\$0
Preschool-Aged At-Risk (4 Year Olds) Fund (11) <u>Excludes:</u> federal aid, reimbursements & 700 property/equipment.	\$0	\$0
At Risk (K-12) Fund (13) <u>Excludes:</u> federal aid, reimbursements & 700 property/equipment.	\$375,736	\$310,433
Bilingual Education Fund (14) <u>Excludes:</u> federal aid & 700 property/equipment.	\$20,103	\$14,673
Virtual Education Fund (15) Excludes: 700 property/equipment.	\$0	\$0
Driver Training Fund (18) <u>Excludes:</u> 700 property/equipment.	\$6,752	\$6,276
Extraordinary School Program Fund (22) Excludes 700 property/equipment.	\$0	\$0
Food Service Fund (24) <u>Excludes:</u> student receipts, adult receipts, federal aid & 700 property/equipment.	\$115,743	\$53,486





D0274 Oakley	2020-2021 Actuals	2021-2022 Actuals
Professional Development Fund (26) Excludes: federal aid & 700 property/equipment.	\$2,265	\$2,948
Parent Education Program Fund (28) Excludes federal aid and 700 property/equipment.	\$0	\$0
Summer School Fund (29) <u>Excludes:</u> federal aid, 700 property/equipment & 3300 community services.	\$0	\$0
Special Education Fund (30) <u>Excludes:</u> federal aid, 700 property/equipment & 3300 community services.	\$752,400	\$677,033
Career & Technical Education Fund (34) <u>Excludes:</u> federal aid, 700 property/equipment & 3300 community services.	\$87,158	\$83,500
Special Liability Expense Fund (42)	\$0	\$0
KPERS Special Retirement Contribution Fund (51)	\$382,612	\$399,561
Contingency Reserve Fund (53) <u>Excludes:</u> 460 repair of buildings, 700 property/equipment, 3300 community services & all transfers.	\$18,269	\$0
Activity Fund (56) Excludes all reimbursements and 700 property/equipment.	\$66,052	\$81,453
Total General Education Expenditures Sum of Funds 06-56 <u>May use higher of</u> : Total General Education Expenditures or ADA per Pupil for MOE.	\$5,285,380	\$5,235,457
Average Daily Attendance (ADA) Submitted to KIDS web application on EOYA collection.	423.98	422.45
Expenditure Per Pupil		
Total General Education Expenditures ÷ ADA <u>May use higher of</u> : Total General Education Expenditures or Expenditure per Pupil for MOE.	\$12,466	\$12,393

For more information, contact:

Sara (Barnes) McCullah Assistant Director School Finance (785) 296-4972 <u>smccullah@ksde.org</u>



Kansas State Department of Education 900 S.W. Jackson Street, Suite 356 Topeka, Kansas 66612-1212

(785) 296-3201

www.ksde.org

ITI F

(Revised 9-29-2023)

Maintenance of Effort

2023-2024 LOCAL CONSOLIDATED PLAN

The following are the USD's general education expenditures for Title I Maintenance of Effort. 2020-2021 expenditures are from the 2021-2022 USD budget and 2021-2022 expenditures are from the 2022-2023 USD budget.

D0275 Triplains	2020-2021 Actuals	2021-2022 Actuals
General Fund (06) <u>Excludes:</u> all federal revenue (except PL 874), reimbursements, 460 repair of buildings, 700 property/equipment, 3300 community services, 4300 architectural and engineering services, and transfers (except Special Reserve Fund).	\$702,118	\$715,888
Supplemental General Fund (08) <u>Excludes:</u> reimbursements, 460 repair of buildings, 700 property/equipment, 3300 community services, 4300 architectural & engineering services & transfers.	\$239,766	\$201,617
Adult Education Fund (10) <u>Excludes:</u> federal aid & 700 property/equipment.	\$0	\$0
Preschool-Aged At-Risk (4 Year Olds) Fund (11) <u>Excludes:</u> federal aid, reimbursements & 700 property/equipment.	\$0	\$0
At Risk (K-12) Fund (13) <u>Excludes:</u> federal aid, reimbursements & 700 property/equipment.	\$48,437	\$51,254
Bilingual Education Fund (14) <u>Excludes:</u> federal aid & 700 property/equipment.	\$0	\$0
Virtual Education Fund (15) Excludes: 700 property/equipment.	\$0	\$0
Driver Training Fund (18) <u>Excludes:</u> 700 property/equipment.	\$2,236	\$1,150
Extraordinary School Program Fund (22) Excludes 700 property/equipment.	\$0	\$0
Food Service Fund (24) <u>Excludes:</u> student receipts, adult receipts, federal aid & 700 property/equipment.	\$9,094	\$5,380





D0275 Triplains	2020-2021 Actuals	2021-2022 Actuals
Professional Development Fund (26) Excludes: federal aid & 700 property/equipment.	\$299	\$1,521
Parent Education Program Fund (28) Excludes federal aid and 700 property/equipment.	\$0	\$0
Summer School Fund (29) <u>Excludes:</u> federal aid, 700 property/equipment & 3300 community services.	\$0	\$0
Special Education Fund (30) <u>Excludes:</u> federal aid, 700 property/equipment & 3300 community services.	\$193,108	\$150,301
Career & Technical Education Fund (34) <u>Excludes:</u> federal aid, 700 property/equipment & 3300 community services.	\$0	\$0
Special Liability Expense Fund (42)	\$0	\$0
KPERS Special Retirement Contribution Fund (51)	\$83,223	\$93,696
Contingency Reserve Fund (53) <u>Excludes:</u> 460 repair of buildings, 700 property/equipment, 3300 community services & all transfers.	\$0	\$40,534
Activity Fund (56) Excludes all reimbursements and 700 property/equipment.	\$16,268	\$42,684
Total General Education Expenditures Sum of Funds 06-56 <u>May use higher of</u> : Total General Education Expenditures or ADA per Pupil for MOE.	\$1,294,549	\$1,304,025
Average Daily Attendance (ADA) Submitted to KIDS web application on EOYA collection.	82.49	92.67
Expenditure Per Pupil		
Total General Education Expenditures ÷ ADA <u>May use higher of</u> : Total General Education Expenditures or Expenditure per Pupil for MOE.	\$15,693	\$14,072

For more information, contact:

Sara (Barnes) McCullah Assistant Director School Finance (785) 296-4972 <u>smccullah@ksde.org</u>



Kansas State Department of Education 900 S.W. Jackson Street, Suite 356 Topeka, Kansas 66612-1212

(785) 296-3201

www.ksde.org

ITI F

(Revised 9-29-2023)

Maintenance of Effort

2023-2024 LOCAL CONSOLIDATED PLAN

The following are the USD's general education expenditures for Title I Maintenance of Effort. 2020-2021 expenditures are from the 2021-2022 USD budget and 2021-2022 expenditures are from the 2022-2023 USD budget.

D0281 Hill City	2020-2021 Actuals	2021-2022 Actuals
General Fund (06) <u>Excludes:</u> all federal revenue (except PL 874), reimbursements, 460 repair of buildings, 700 property/equipment, 3300 community services, 4300 architectural and engineering services, and transfers (except Special Reserve Fund).	\$2,429,550	\$2,322,990
Supplemental General Fund (08) <u>Excludes:</u> reimbursements, 460 repair of buildings, 700 property/equipment, 3300 community services, 4300 architectural & engineering services & transfers.	\$844,376	\$828,444
Adult Education Fund (10) <u>Excludes:</u> federal aid & 700 property/equipment.	\$0	\$0
Preschool-Aged At-Risk (4 Year Olds) Fund (11) <u>Excludes:</u> federal aid, reimbursements & 700 property/equipment.	\$1,433	\$0
At Risk (K-12) Fund (13) <u>Excludes:</u> federal aid, reimbursements & 700 property/equipment.	\$361,863	\$404,157
Bilingual Education Fund (14) <u>Excludes:</u> federal aid & 700 property/equipment.	\$0	\$0
Virtual Education Fund (15) Excludes: 700 property/equipment.	\$0	\$0
Driver Training Fund (18) <u>Excludes:</u> 700 property/equipment.	\$8,593	\$5,926
Extraordinary School Program Fund (22) Excludes 700 property/equipment.	\$0	\$0
Food Service Fund (24) <u>Excludes:</u> student receipts, adult receipts, federal aid & 700 property/equipment.	\$0	\$0





D0281 Hill City	2020-2021 Actuals	2021-2022 Actuals
Professional Development Fund (26) Excludes: federal aid & 700 property/equipment.	\$23,051	\$11,801
Parent Education Program Fund (28) Excludes federal aid and 700 property/equipment.	\$0	\$0
Summer School Fund (29) <u>Excludes:</u> federal aid, 700 property/equipment & 3300 community services.	\$0	\$0
Special Education Fund (30) <u>Excludes:</u> federal aid, 700 property/equipment & 3300 community services.	\$540,375	\$739,642
Career & Technical Education Fund (34) <u>Excludes:</u> federal aid, 700 property/equipment & 3300 community services.	\$162,948	\$178,935
Special Liability Expense Fund (42)	\$0	\$0
KPERS Special Retirement Contribution Fund (51)	\$357,184	\$370,619
Contingency Reserve Fund (53) <u>Excludes:</u> 460 repair of buildings, 700 property/equipment, 3300 community services & all transfers.	\$11,134	\$0
Activity Fund (56) Excludes all reimbursements and 700 property/equipment.	\$23,756	\$0
Total General Education Expenditures Sum of Funds 06-56 <u>May use higher of</u> : Total General Education Expenditures or ADA per Pupil for MOE.	\$4,764,263	\$4,862,514
Average Daily Attendance (ADA) Submitted to KIDS web application on EOYA collection.	368.76	364.31
Expenditure Per Pupil		
Total General Education Expenditures ÷ ADA <u>May use higher of</u> : Total General Education Expenditures or Expenditure per Pupil for MOE.	\$12,920	\$13,347

For more information, contact:

Sara (Barnes) McCullah Assistant Director School Finance (785) 296-4972 <u>smccullah@ksde.org</u>



Kansas State Department of Education 900 S.W. Jackson Street, Suite 356 Topeka, Kansas 66612-1212

(785) 296-3201

www.ksde.org

ITI F

(Revised 9-29-2023)

Maintenance of Effort

2023-2024 LOCAL CONSOLIDATED PLAN

The following are the USD's general education expenditures for Title I Maintenance of Effort. 2020-2021 expenditures are from the 2021-2022 USD budget and 2021-2022 expenditures are from the 2022-2023 USD budget.

D0282 West Elk	2020-2021 Actuals	2021-2022 Actuals
General Fund (06) <u>Excludes:</u> all federal revenue (except PL 874), reimbursements, 460 repair of buildings, 700 property/equipment, 3300 community services, 4300 architectural and engineering services, and transfers (except Special Reserve Fund).	\$2,477,632	\$2,201,402
Supplemental General Fund (08) <u>Excludes:</u> reimbursements, 460 repair of buildings, 700 property/equipment, 3300 community services, 4300 architectural & engineering services & transfers.	\$530,516	\$434,219
Adult Education Fund (10) <u>Excludes:</u> federal aid & 700 property/equipment.	\$0	\$0
Preschool-Aged At-Risk (4 Year Olds) Fund (11) <u>Excludes:</u> federal aid, reimbursements & 700 property/equipment.	\$13,707	\$23,530
At Risk (K-12) Fund (13) <u>Excludes:</u> federal aid, reimbursements & 700 property/equipment.	\$400,101	\$596,874
Bilingual Education Fund (14) <u>Excludes:</u> federal aid & 700 property/equipment.	\$0	\$0
Virtual Education Fund (15) Excludes: 700 property/equipment.	\$0	\$556,150
Driver Training Fund (18) <u>Excludes:</u> 700 property/equipment.	\$5,169	\$25
Extraordinary School Program Fund (22) Excludes 700 property/equipment.	\$0	\$0
Food Service Fund (24) <u>Excludes:</u> student receipts, adult receipts, federal aid & 700 property/equipment.	\$4,264	\$0





D0282 West Elk	2020-2021 Actuals	2021-2022 Actuals
Professional Development Fund (26) Excludes: federal aid & 700 property/equipment.	\$14,139	\$0
Parent Education Program Fund (28) Excludes federal aid and 700 property/equipment.	\$0	\$0
Summer School Fund (29) <u>Excludes:</u> federal aid, 700 property/equipment & 3300 community services.	\$0	\$0
Special Education Fund (30) <u>Excludes:</u> federal aid, 700 property/equipment & 3300 community services.	\$1,248,885	\$1,572,046
Career & Technical Education Fund (34) <u>Excludes:</u> federal aid, 700 property/equipment & 3300 community services.	\$204,487	\$216,213
Special Liability Expense Fund (42)	\$0	\$0
KPERS Special Retirement Contribution Fund (51)	\$629,003	\$703,302
Contingency Reserve Fund (53) <u>Excludes:</u> 460 repair of buildings, 700 property/equipment, 3300 community services & all transfers.	\$0	\$0
Activity Fund (56) Excludes all reimbursements and 700 property/equipment.	\$21,791	\$22,830
Total General Education Expenditures Sum of Funds 06-56 <u>May use higher of</u> : Total General Education Expenditures or ADA per Pupil for MOE.	\$5,549,694	\$6,326,591
Average Daily Attendance (ADA) Submitted to KIDS web application on EOYA collection.	350.39	589.96
Expenditure Per Pupil		
Total General Education Expenditures ÷ ADA <u>May use higher of</u> : Total General Education Expenditures or Expenditure per Pupil for MOE.	\$15,839	\$10,724

For more information, contact:

Sara (Barnes) McCullah Assistant Director School Finance (785) 296-4972 <u>smccullah@ksde.org</u>



Kansas State Department of Education 900 S.W. Jackson Street, Suite 356 Topeka, Kansas 66612-1212

(785) 296-3201

www.ksde.org

ITI F

(Revised 9-29-2023)

Maintenance of Effort

2023-2024 LOCAL CONSOLIDATED PLAN

The following are the USD's general education expenditures for Title I Maintenance of Effort. 2020-2021 expenditures are from the 2021-2022 USD budget and 2021-2022 expenditures are from the 2022-2023 USD budget.

D0283 Elk Valley	2020-2021 Actuals	2021-2022 Actuals
General Fund (06) <u>Excludes:</u> all federal revenue (except PL 874), reimbursements, 460 repair of buildings, 700 property/equipment, 3300 community services, 4300 architectural and engineering services, and transfers (except Special Reserve Fund).	\$1,089,167	\$1,061,010
Supplemental General Fund (08) <u>Excludes:</u> reimbursements, 460 repair of buildings, 700 property/equipment, 3300 community services, 4300 architectural & engineering services & transfers.	\$206,068	\$243,305
Adult Education Fund (10) <u>Excludes:</u> federal aid & 700 property/equipment.	\$0	\$0
Preschool-Aged At-Risk (4 Year Olds) Fund (11) <u>Excludes:</u> federal aid, reimbursements & 700 property/equipment.	\$19,190	\$19,190
At Risk (K-12) Fund (13) <u>Excludes:</u> federal aid, reimbursements & 700 property/equipment.	\$170,000	\$245,976
Bilingual Education Fund (14) <u>Excludes:</u> federal aid & 700 property/equipment.	\$0	\$0
Virtual Education Fund (15) Excludes: 700 property/equipment.	\$0	\$0
Driver Training Fund (18) <u>Excludes:</u> 700 property/equipment.	\$3,563	\$2,400
Extraordinary School Program Fund (22) Excludes 700 property/equipment.	\$0	\$46,826
Food Service Fund (24) <u>Excludes:</u> student receipts, adult receipts, federal aid & 700 property/equipment.	\$42,952	\$28,450





D0283 Elk Valley	2020-2021 Actuals	2021-2022 Actuals
Professional Development Fund (26) <u>Excludes:</u> federal aid & 700 property/equipment.	\$15,304	\$19,280
Parent Education Program Fund (28) Excludes federal aid and 700 property/equipment.	\$0	\$0
Summer School Fund (29) <u>Excludes:</u> federal aid, 700 property/equipment & 3300 community services.	\$0	\$0
Special Education Fund (30) <u>Excludes:</u> federal aid, 700 property/equipment & 3300 community services.	\$509,571	\$529,271
Career & Technical Education Fund (34) <u>Excludes:</u> federal aid, 700 property/equipment & 3300 community services.	\$99,018	\$74,685
Special Liability Expense Fund (42)	\$0	\$0
KPERS Special Retirement Contribution Fund (51)	\$112,844	\$138,016
Contingency Reserve Fund (53) <u>Excludes:</u> 460 repair of buildings, 700 property/equipment, 3300 community services & all transfers.	\$0	\$0
Activity Fund (56) Excludes all reimbursements and 700 property/equipment.	\$0	\$1,259
Total General Education Expenditures Sum of Funds 06-56 <u>May use higher of</u> : Total General Education Expenditures or ADA per Pupil for MOE.	\$2,267,677	\$2,409,668
Average Daily Attendance (ADA) Submitted to KIDS web application on EOYA collection.	96.32	84.32
Expenditure Per Pupil		
Total General Education Expenditures ÷ ADA <u>May use higher of</u> : Total General Education Expenditures or Expenditure per Pupil for MOE.	\$23,543	\$28,578

For more information, contact:

Sara (Barnes) McCullah Assistant Director School Finance (785) 296-4972 <u>smccullah@ksde.org</u>



Kansas State Department of Education 900 S.W. Jackson Street, Suite 356 Topeka, Kansas 66612-1212

(785) 296-3201

www.ksde.org

ITI F

(Revised 9-29-2023)

Maintenance of Effort

2023-2024 LOCAL CONSOLIDATED PLAN

The following are the USD's general education expenditures for Title I Maintenance of Effort. 2020-2021 expenditures are from the 2021-2022 USD budget and 2021-2022 expenditures are from the 2022-2023 USD budget.

D0284 Chase County	2020-2021 Actuals	2021-2022 Actuals
General Fund (06) <u>Excludes:</u> all federal revenue (except PL 874), reimbursements, 460 repair of buildings, 700 property/equipment, 3300 community services, 4300 architectural and engineering services, and transfers (except Special Reserve Fund).	\$2,523,855	\$2,555,527
Supplemental General Fund (08) <u>Excludes:</u> reimbursements, 460 repair of buildings, 700 property/equipment, 3300 community services, 4300 architectural & engineering services & transfers.	\$695,075	\$687,633
Adult Education Fund (10) Excludes: federal aid & 700 property/equipment.	\$0	\$0
Preschool-Aged At-Risk (4 Year Olds) Fund (11) <u>Excludes:</u> federal aid, reimbursements & 700 property/equipment.	\$21,476	\$35,000
At Risk (K-12) Fund (13) <u>Excludes:</u> federal aid, reimbursements & 700 property/equipment.	\$209,011	\$257,195
Bilingual Education Fund (14) <u>Excludes:</u> federal aid & 700 property/equipment.	\$0	\$1,000
Virtual Education Fund (15) Excludes: 700 property/equipment.	\$0	\$17,250
Driver Training Fund (18) <u>Excludes:</u> 700 property/equipment.	\$0	\$0
Extraordinary School Program Fund (22) Excludes 700 property/equipment.	\$0	\$0
Food Service Fund (24) <u>Excludes:</u> student receipts, adult receipts, federal aid & 700 property/equipment.	\$24,091	\$0





Maintenance of Effort 2023-2024 LOCAL CONSOLIDATED PLAN

D0284 Chase County	2020-2021 Actuals	2021-2022 Actuals
Professional Development Fund (26) Excludes: federal aid & 700 property/equipment.	\$2,286	\$6,854
Parent Education Program Fund (28) Excludes federal aid and 700 property/equipment.	\$0	\$0
Summer School Fund (29) <u>Excludes:</u> federal aid, 700 property/equipment & 3300 community services.	\$0	\$0
Special Education Fund (30) <u>Excludes:</u> federal aid, 700 property/equipment & 3300 community services.	\$654,064	\$627,387
Career & Technical Education Fund (34) <u>Excludes:</u> federal aid, 700 property/equipment & 3300 community services.	\$159,240	\$152,500
Special Liability Expense Fund (42)	\$0	\$0
KPERS Special Retirement Contribution Fund (51)	\$389,665	\$408,275
Contingency Reserve Fund (53) <u>Excludes:</u> 460 repair of buildings, 700 property/equipment, 3300 community services & all transfers.	\$0	\$0
Activity Fund (56) Excludes all reimbursements and 700 property/equipment.	\$39,999	\$38,728
Total General Education Expenditures Sum of Funds 06-56 <u>May use higher of</u> : Total General Education Expenditures or ADA per Pupil for MOE.	\$4,718,762	\$4,787,349
Average Daily Attendance (ADA) Submitted to KIDS web application on EOYA collection.	340.61	349.29
Expenditure Per Pupil		
Total General Education Expenditures ÷ ADA <u>May use higher of:</u> Total General Education Expenditures or Expenditure per Pupil for MOE.	\$13,854	\$13,706

For more information, contact:

Sara (Barnes) McCullah Assistant Director School Finance (785) 296-4972 <u>smccullah@ksde.org</u>



Kansas State Department of Education 900 S.W. Jackson Street, Suite 356 Topeka, Kansas 66612-1212

(785) 296-3201

www.ksde.org

ITI F

(Revised 9-29-2023)

Maintenance of Effort

2023-2024 LOCAL CONSOLIDATED PLAN

The following are the USD's general education expenditures for Title I Maintenance of Effort. 2020-2021 expenditures are from the 2021-2022 USD budget and 2021-2022 expenditures are from the 2022-2023 USD budget.

D0285 Cedar Vale	2020-2021 Actuals	2021-2022 Actuals
General Fund (06) <u>Excludes:</u> all federal revenue (except PL 874), reimbursements, 460 repair of buildings, 700 property/equipment, 3300 community services, 4300 architectural and engineering services, and transfers (except Special Reserve Fund).	\$961,674	\$1,022,814
Supplemental General Fund (08) <u>Excludes:</u> reimbursements, 460 repair of buildings, 700 property/equipment, 3300 community services, 4300 architectural & engineering services & transfers.	\$375,000	\$390,000
Adult Education Fund (10) <u>Excludes:</u> federal aid & 700 property/equipment.	\$0	\$0
Preschool-Aged At-Risk (4 Year Olds) Fund (11) <u>Excludes:</u> federal aid, reimbursements & 700 property/equipment.	\$2,285	\$1,409
At Risk (K-12) Fund (13) <u>Excludes:</u> federal aid, reimbursements & 700 property/equipment.	\$295,000	\$311,100
Bilingual Education Fund (14) <u>Excludes:</u> federal aid & 700 property/equipment.	\$0	\$0
Virtual Education Fund (15) Excludes: 700 property/equipment.	\$0	\$0
Driver Training Fund (18) <u>Excludes:</u> 700 property/equipment.	\$1,754	\$2,576
Extraordinary School Program Fund (22) Excludes 700 property/equipment.	\$0	\$0
Food Service Fund (24) <u>Excludes:</u> student receipts, adult receipts, federal aid & 700 property/equipment.	\$39,883	\$32,806





D0285 Cedar Vale	2020-2021 Actuals	2021-2022 Actuals
Professional Development Fund (26) Excludes: federal aid & 700 property/equipment.	\$5,462	\$9,930
Parent Education Program Fund (28) Excludes federal aid and 700 property/equipment.	\$0	\$0
Summer School Fund (29) <u>Excludes:</u> federal aid, 700 property/equipment & 3300 community services.	\$0	\$0
Special Education Fund (30) <u>Excludes:</u> federal aid, 700 property/equipment & 3300 community services.	\$226,670	\$258,963
Career & Technical Education Fund (34) <u>Excludes:</u> federal aid, 700 property/equipment & 3300 community services.	\$17,327	\$22,491
Special Liability Expense Fund (42)	\$0	\$0
KPERS Special Retirement Contribution Fund (51)	\$176,533	\$193,595
Contingency Reserve Fund (53) <u>Excludes:</u> 460 repair of buildings, 700 property/equipment, 3300 community services & all transfers.	\$70,970	\$56,112
Activity Fund (56) Excludes all reimbursements and 700 property/equipment.	\$7,843	\$15,664
Total General Education Expenditures Sum of Funds 06-56 <u>May use higher of</u> : Total General Education Expenditures or ADA per Pupil for MOE.	\$2,180,401	\$2,317,460
Average Daily Attendance (ADA) Submitted to KIDS web application on EOYA collection.	154.26	134.98
Expenditure Per Pupil		
Total General Education Expenditures ÷ ADA <u>May use higher of</u> : Total General Education Expenditures or Expenditure per Pupil for MOE.	\$14,135	\$17,169

For more information, contact:

Sara (Barnes) McCullah Assistant Director School Finance (785) 296-4972 <u>smccullah@ksde.org</u>



Kansas State Department of Education 900 S.W. Jackson Street, Suite 356 Topeka, Kansas 66612-1212

(785) 296-3201

www.ksde.org

ITI F

(Revised 9-29-2023)

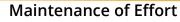
Maintenance of Effort

2023-2024 LOCAL CONSOLIDATED PLAN

The following are the USD's general education expenditures for Title I Maintenance of Effort. 2020-2021 expenditures are from the 2021-2022 USD budget and 2021-2022 expenditures are from the 2022-2023 USD budget.

D0286 Chautauqua County Community	2020-2021 Actuals	2021-2022 Actuals
General Fund (06) <u>Excludes:</u> all federal revenue (except PL 874), reimbursements, 460 repair of buildings, 700 property/equipment, 3300 community services, 4300 architectural and engineering services, and transfers (except Special Reserve Fund).	\$2,546,559	\$2,553,515
Supplemental General Fund (08) <u>Excludes:</u> reimbursements, 460 repair of buildings, 700 property/equipment, 3300 community services, 4300 architectural & engineering services & transfers.	\$374,439	\$576,652
Adult Education Fund (10) <u>Excludes:</u> federal aid & 700 property/equipment.	\$0	\$0
Preschool-Aged At-Risk (4 Year Olds) Fund (11) <u>Excludes:</u> federal aid, reimbursements & 700 property/equipment.	\$0	\$0
At Risk (K-12) Fund (13) <u>Excludes:</u> federal aid, reimbursements & 700 property/equipment.	\$457,917	\$507,207
Bilingual Education Fund (14) <u>Excludes:</u> federal aid & 700 property/equipment.	\$0	\$0
Virtual Education Fund (15) Excludes: 700 property/equipment.	\$0	\$0
Driver Training Fund (18) <u>Excludes:</u> 700 property/equipment.	\$4,864	\$5,027
Extraordinary School Program Fund (22) Excludes 700 property/equipment.	\$0	\$0
Food Service Fund (24) <u>Excludes:</u> student receipts, adult receipts, federal aid & 700 property/equipment.	\$0	\$0





D0286 Chautauqua County Community	2020-2021 Actuals	2021-2022 Actuals
Professional Development Fund (26) <u>Excludes:</u> federal aid & 700 property/equipment.	\$0	\$0
Parent Education Program Fund (28) Excludes federal aid and 700 property/equipment.	\$0	\$0
Summer School Fund (29) <u>Excludes:</u> federal aid, 700 property/equipment & 3300 community services.	\$0	\$0
Special Education Fund (30) <u>Excludes:</u> federal aid, 700 property/equipment & 3300 community services.	\$989,283	\$1,268,602
Career & Technical Education Fund (34) <u>Excludes:</u> federal aid, 700 property/equipment & 3300 community services.	\$117,894	\$129,277
Special Liability Expense Fund (42)	\$0	\$0
KPERS Special Retirement Contribution Fund (51)	\$331,891	\$431,153
Contingency Reserve Fund (53) <u>Excludes:</u> 460 repair of buildings, 700 property/equipment, 3300 community services & all transfers.	\$0	\$0
Activity Fund (56) Excludes all reimbursements and 700 property/equipment.	\$41,789	\$41,791
Total General Education Expenditures Sum of Funds 06-56 <u>May use higher of</u> : Total General Education Expenditures or ADA per Pupil for MOE.	\$4,864,636	\$5,513,224
Average Daily Attendance (ADA) Submitted to KIDS web application on EOYA collection.	331.22	344.77
Expenditure Per Pupil		
Total General Education Expenditures ÷ ADA <u>May use higher of</u> : Total General Education Expenditures or Expenditure per Pupil for MOE.	\$14,687	\$15,991

For more information, contact:

Sara (Barnes) McCullah Assistant Director School Finance (785) 296-4972 <u>smccullah@ksde.org</u>



Kansas State Department of Education 900 S.W. Jackson Street, Suite 356 Topeka, Kansas 66612-1212

(785) 296-3201

www.ksde.org

ITI F

(Revised 9-29-2023)

Maintenance of Effort

2023-2024 LOCAL CONSOLIDATED PLAN

The following are the USD's general education expenditures for Title I Maintenance of Effort. 2020-2021 expenditures are from the 2021-2022 USD budget and 2021-2022 expenditures are from the 2022-2023 USD budget.

D0287 West Franklin	2020-2021 Actuals	2021-2022 Actuals
General Fund (06) <u>Excludes:</u> all federal revenue (except PL 874), reimbursements, 460 repair of buildings, 700 property/equipment, 3300 community services, 4300 architectural and engineering services, and transfers (except Special Reserve Fund).	\$2,657,405	\$3,126,477
Supplemental General Fund (08) <u>Excludes:</u> reimbursements, 460 repair of buildings, 700 property/equipment, 3300 community services, 4300 architectural & engineering services & transfers.	\$1,163,749	\$1,232,902
Adult Education Fund (10) <u>Excludes:</u> federal aid & 700 property/equipment.	\$0	\$0
Preschool-Aged At-Risk (4 Year Olds) Fund (11) Excludes: federal aid, reimbursements & 700 property/equipment.	\$0	\$0
At Risk (K-12) Fund (13) Excludes: federal aid, reimbursements & 700 property/equipment.	\$1,554,316	\$1,198,838
Bilingual Education Fund (14) <u>Excludes:</u> federal aid & 700 property/equipment.	\$0	\$0
Virtual Education Fund (15) Excludes: 700 property/equipment.	\$0	\$0
Driver Training Fund (18) <u>Excludes:</u> 700 property/equipment.	\$5,840	\$11,769
Extraordinary School Program Fund (22) Excludes 700 property/equipment.	\$0	\$0
Food Service Fund (24) <u>Excludes:</u> student receipts, adult receipts, federal aid & 700 property/equipment.	\$153,494	\$100,749





D0287 West Franklin	2020-2021 Actuals	2021-2022 Actuals
Professional Development Fund (26) Excludes: federal aid & 700 property/equipment.	\$17,443	\$4,284
Parent Education Program Fund (28) Excludes federal aid and 700 property/equipment.	\$0	\$0
Summer School Fund (29) <u>Excludes:</u> federal aid, 700 property/equipment & 3300 community services.	\$0	\$0
Special Education Fund (30) <u>Excludes:</u> federal aid, 700 property/equipment & 3300 community services.	\$1,369,953	\$1,411,399
Career & Technical Education Fund (34) <u>Excludes:</u> federal aid, 700 property/equipment & 3300 community services.	\$285,751	\$290,156
Special Liability Expense Fund (42)	\$0	\$0
KPERS Special Retirement Contribution Fund (51)	\$622,826	\$627,691
Contingency Reserve Fund (53) <u>Excludes:</u> 460 repair of buildings, 700 property/equipment, 3300 community services & all transfers.	\$0	\$0
Activity Fund (56) Excludes all reimbursements and 700 property/equipment.	\$40,319	\$27,229
Total General Education Expenditures Sum of Funds 06-56 <u>May use higher of</u> : Total General Education Expenditures or ADA per Pupil for MOE.	\$7,871,096	\$8,031,494
Average Daily Attendance (ADA) Submitted to KIDS web application on EOYA collection.	518.98	493.57
Expenditure Per Pupil		
Total General Education Expenditures ÷ ADA <u>May use higher of</u> : Total General Education Expenditures or Expenditure per Pupil for MOE.	\$15,166	\$16,272

For more information, contact:

Sara (Barnes) McCullah Assistant Director School Finance (785) 296-4972 <u>smccullah@ksde.org</u>



Kansas State Department of Education 900 S.W. Jackson Street, Suite 356 Topeka, Kansas 66612-1212

(785) 296-3201

www.ksde.org

ITI F

(Revised 9-29-2023)

Maintenance of Effort

2023-2024 LOCAL CONSOLIDATED PLAN

The following are the USD's general education expenditures for Title I Maintenance of Effort. 2020-2021 expenditures are from the 2021-2022 USD budget and 2021-2022 expenditures are from the 2022-2023 USD budget.

D0288 Central Heights	2020-2021 Actuals	2021-2022 Actuals
General Fund (06) <u>Excludes:</u> all federal revenue (except PL 874), reimbursements, 460 repair of buildings, 700 property/equipment, 3300 community services, 4300 architectural and engineering services, and transfers (except Special Reserve Fund).	\$3,981,834	\$3,682,154
Supplemental General Fund (08) <u>Excludes:</u> reimbursements, 460 repair of buildings, 700 property/equipment, 3300 community services, 4300 architectural & engineering services & transfers.	\$606,721	\$747,676
Adult Education Fund (10) <u>Excludes:</u> federal aid & 700 property/equipment.	\$0	\$0
Preschool-Aged At-Risk (4 Year Olds) Fund (11) <u>Excludes:</u> federal aid, reimbursements & 700 property/equipment.	\$75,345	\$95,223
At Risk (K-12) Fund (13) <u>Excludes:</u> federal aid, reimbursements & 700 property/equipment.	\$392,900	\$491,892
Bilingual Education Fund (14) <u>Excludes:</u> federal aid & 700 property/equipment.	\$0	\$0
Virtual Education Fund (15) Excludes: 700 property/equipment.	\$0	\$0
Driver Training Fund (18) <u>Excludes:</u> 700 property/equipment.	\$13,243	\$26,616
Extraordinary School Program Fund (22) Excludes 700 property/equipment.	\$0	\$0
Food Service Fund (24) <u>Excludes:</u> student receipts, adult receipts, federal aid & 700 property/equipment.	\$3,532	\$0





D0288 Central Heights	2020-2021 Actuals	2021-2022 Actuals
Professional Development Fund (26) Excludes: federal aid & 700 property/equipment.	\$1,814	\$0
Parent Education Program Fund (28) Excludes federal aid and 700 property/equipment.	\$6,585	\$0
Summer School Fund (29) <u>Excludes:</u> federal aid, 700 property/equipment & 3300 community services.	\$0	\$0
Special Education Fund (30) <u>Excludes:</u> federal aid, 700 property/equipment & 3300 community services.	\$812,178	\$922,205
Career & Technical Education Fund (34) <u>Excludes:</u> federal aid, 700 property/equipment & 3300 community services.	\$226,977	\$324,124
Special Liability Expense Fund (42)	\$0	\$0
KPERS Special Retirement Contribution Fund (51)	\$496,872	\$502,924
Contingency Reserve Fund (53) <u>Excludes:</u> 460 repair of buildings, 700 property/equipment, 3300 community services & all transfers.	\$25,000	\$0
Activity Fund (56) Excludes all reimbursements and 700 property/equipment.	\$56,996	\$89,352
Total General Education Expenditures Sum of Funds 06-56 <u>May use higher of</u> : Total General Education Expenditures or ADA per Pupil for MOE.	\$6,699,997	\$6,882,166
Average Daily Attendance (ADA) Submitted to KIDS web application on EOYA collection.	480.51	475.41
Expenditure Per Pupil		
Total General Education Expenditures ÷ ADA <u>May use higher of</u> : Total General Education Expenditures or Expenditure per Pupil for MOE.	\$13,944	\$14,476

For more information, contact:

Sara (Barnes) McCullah Assistant Director School Finance (785) 296-4972 smccullah@ksde.org



Kansas State Department of Education 900 S.W. Jackson Street, Suite 356 Topeka, Kansas 66612-1212

(785) 296-3201

www.ksde.org

ITI F

(Revised 9-29-2023)

Maintenance of Effort

2023-2024 LOCAL CONSOLIDATED PLAN

The following are the USD's general education expenditures for Title I Maintenance of Effort. 2020-2021 expenditures are from the 2021-2022 USD budget and 2021-2022 expenditures are from the 2022-2023 USD budget.

D0289 Wellsville	2020-2021 Actuals	2021-2022 Actuals
General Fund (06) <u>Excludes:</u> all federal revenue (except PL 874), reimbursements, 460 repair of buildings, 700 property/equipment, 3300 community services, 4300 architectural and engineering services, and transfers (except Special Reserve Fund).	\$4,845,461	\$4,853,580
Supplemental General Fund (08) <u>Excludes:</u> reimbursements, 460 repair of buildings, 700 property/equipment, 3300 community services, 4300 architectural & engineering services & transfers.	\$758,972	\$776,795
Adult Education Fund (10) <u>Excludes:</u> federal aid & 700 property/equipment.	\$0	\$0
Preschool-Aged At-Risk (4 Year Olds) Fund (11) <u>Excludes:</u> federal aid, reimbursements & 700 property/equipment.	\$36,692	\$43,740
At Risk (K-12) Fund (13) <u>Excludes:</u> federal aid, reimbursements & 700 property/equipment.	\$694,232	\$712,560
Bilingual Education Fund (14) <u>Excludes:</u> federal aid & 700 property/equipment.	\$0	\$0
Virtual Education Fund (15) Excludes: 700 property/equipment.	\$0	\$0
Driver Training Fund (18) <u>Excludes:</u> 700 property/equipment.	\$7,330	\$5,962
Extraordinary School Program Fund (22) Excludes 700 property/equipment.	\$0	\$0
Food Service Fund (24) <u>Excludes:</u> student receipts, adult receipts, federal aid & 700 property/equipment.	\$0	\$0





D0289 Wellsville	2020-2021 Actuals	2021-2022 Actuals
Professional Development Fund (26) Excludes: federal aid & 700 property/equipment.	\$13,429	\$10,000
Parent Education Program Fund (28) Excludes federal aid and 700 property/equipment.	\$0	\$0
Summer School Fund (29) <u>Excludes:</u> federal aid, 700 property/equipment & 3300 community services.	\$0	\$0
Special Education Fund (30) <u>Excludes:</u> federal aid, 700 property/equipment & 3300 community services.	\$1,476,645	\$1,467,226
Career & Technical Education Fund (34) <u>Excludes:</u> federal aid, 700 property/equipment & 3300 community services.	\$246,373	\$240,412
Special Liability Expense Fund (42)	\$0	\$0
KPERS Special Retirement Contribution Fund (51)	\$686,663	\$701,496
Contingency Reserve Fund (53) <u>Excludes:</u> 460 repair of buildings, 700 property/equipment, 3300 community services & all transfers.	\$0	\$0
Activity Fund (56) Excludes all reimbursements and 700 property/equipment.	\$136,843	\$295,523
Total General Education Expenditures Sum of Funds 06-56 <u>May use higher of</u> : Total General Education Expenditures or ADA per Pupil for MOE.	\$8,902,640	\$9,107,294
Average Daily Attendance (ADA) Submitted to KIDS web application on EOYA collection.	726.00	825.27
Expenditure Per Pupil		
Total General Education Expenditures ÷ ADA <u>May use higher of:</u> Total General Education Expenditures or Expenditure per Pupil for MOE.	\$12,263	\$11,036

For more information, contact:

Sara (Barnes) McCullah Assistant Director School Finance (785) 296-4972 <u>smccullah@ksde.org</u>



Kansas State Department of Education 900 S.W. Jackson Street, Suite 356 Topeka, Kansas 66612-1212

(785) 296-3201

www.ksde.org

ITI F

(Revised 9-29-2023)

Maintenance of Effort

2023-2024 LOCAL CONSOLIDATED PLAN

The following are the USD's general education expenditures for Title I Maintenance of Effort. 2020-2021 expenditures are from the 2021-2022 USD budget and 2021-2022 expenditures are from the 2022-2023 USD budget.

D0290 Ottawa	2020-2021 Actuals	2021-2022 Actuals
General Fund (06) <u>Excludes:</u> all federal revenue (except PL 874), reimbursements, 460 repair of buildings, 700 property/equipment, 3300 community services, 4300 architectural and engineering services, and transfers (except Special Reserve Fund).	\$12,007,392	\$11,499,977
Supplemental General Fund (08) <u>Excludes:</u> reimbursements, 460 repair of buildings, 700 property/equipment, 3300 community services, 4300 architectural & engineering services & transfers.	\$2,716,839	\$2,799,556
Adult Education Fund (10) <u>Excludes:</u> federal aid & 700 property/equipment.	\$58,200	\$58,200
Preschool-Aged At-Risk (4 Year Olds) Fund (11) <u>Excludes:</u> federal aid, reimbursements & 700 property/equipment.	\$110,533	\$103,748
At Risk (K-12) Fund (13) <u>Excludes:</u> federal aid, reimbursements & 700 property/equipment.	\$2,023,374	\$2,654,780
Bilingual Education Fund (14) <u>Excludes:</u> federal aid & 700 property/equipment.	\$109,247	\$114,679
Virtual Education Fund (15) Excludes: 700 property/equipment.	\$79,209	\$67,388
Driver Training Fund (18) <u>Excludes:</u> 700 property/equipment.	\$20,015	\$24,519
Extraordinary School Program Fund (22) Excludes 700 property/equipment.	\$0	\$0
Food Service Fund (24) <u>Excludes:</u> student receipts, adult receipts, federal aid & 700 property/equipment.	\$0	\$0





D0290 Ottawa	2020-2021 Actuals	2021-2022 Actuals
Professional Development Fund (26) Excludes: federal aid & 700 property/equipment.	\$36,346	\$72,580
Parent Education Program Fund (28) Excludes federal aid and 700 property/equipment.	\$28,000	\$28,000
Summer School Fund (29) Excludes: federal aid, 700 property/equipment & 3300 community services.	\$0	\$0
Special Education Fund (30) <u>Excludes:</u> federal aid, 700 property/equipment & 3300 community services.	\$4,453,175	\$4,274,801
Career & Technical Education Fund (34) <u>Excludes:</u> federal aid, 700 property/equipment & 3300 community services.	\$757,145	\$786,457
Special Liability Expense Fund (42)	\$0	\$0
KPERS Special Retirement Contribution Fund (51)	\$2,542,026	\$2,635,333
Contingency Reserve Fund (53) <u>Excludes:</u> 460 repair of buildings, 700 property/equipment, 3300 community services & all transfers.	\$0	\$58,990
Activity Fund (56) Excludes all reimbursements and 700 property/equipment.	\$43,926	\$70,712
Total General Education Expenditures Sum of Funds 06-56 <u>May use higher of</u> : Total General Education Expenditures or ADA per Pupil for MOE.	\$24,985,427	\$25,249,720
Average Daily Attendance (ADA) Submitted to KIDS web application on EOYA collection.	2,147.13	2,086.05
Expenditure Per Pupil		
Total General Education Expenditures ÷ ADA <u>May use higher of:</u> Total General Education Expenditures or Expenditure per Pupil for MOE.	\$11,637	\$12,104

For more information, contact:

Sara (Barnes) McCullah Assistant Director School Finance (785) 296-4972 <u>smccullah@ksde.org</u>



Kansas State Department of Education 900 S.W. Jackson Street, Suite 356 Topeka, Kansas 66612-1212

(785) 296-3201

www.ksde.org

ITI F

(Revised 9-29-2023)

Maintenance of Effort

2023-2024 LOCAL CONSOLIDATED PLAN

The following are the USD's general education expenditures for Title I Maintenance of Effort. 2020-2021 expenditures are from the 2021-2022 USD budget and 2021-2022 expenditures are from the 2022-2023 USD budget.

D0291 Grinnell Public Schools	2020-2021 Actuals	2021-2022 Actuals
General Fund (06) <u>Excludes:</u> all federal revenue (except PL 874), reimbursements, 460 repair of buildings, 700 property/equipment, 3300 community services, 4300 architectural and engineering services, and transfers (except Special Reserve Fund).	\$648,181	\$664,600
Supplemental General Fund (08) <u>Excludes:</u> reimbursements, 460 repair of buildings, 700 property/equipment, 3300 community services, 4300 architectural & engineering services & transfers.	\$137,850	\$176,135
Adult Education Fund (10) <u>Excludes:</u> federal aid & 700 property/equipment.	\$0	\$0
Preschool-Aged At-Risk (4 Year Olds) Fund (11) <u>Excludes:</u> federal aid, reimbursements & 700 property/equipment.	\$30,124	\$33,237
At Risk (K-12) Fund (13) <u>Excludes:</u> federal aid, reimbursements & 700 property/equipment.	\$80,070	\$69,244
Bilingual Education Fund (14) <u>Excludes:</u> federal aid & 700 property/equipment.	\$0	\$0
Virtual Education Fund (15) Excludes: 700 property/equipment.	\$0	\$0
Driver Training Fund (18) <u>Excludes:</u> 700 property/equipment.	\$0	\$0
Extraordinary School Program Fund (22) Excludes 700 property/equipment.	\$0	\$0
Food Service Fund (24) <u>Excludes:</u> student receipts, adult receipts, federal aid & 700 property/equipment.	\$7,003	\$0





D0291 Grinnell Public Schools	2020-2021 Actuals	2021-2022 Actuals
Professional Development Fund (26) Excludes: federal aid & 700 property/equipment.	\$3,444	\$6,724
Parent Education Program Fund (28) Excludes federal aid and 700 property/equipment.	\$0	\$0
Summer School Fund (29) <u>Excludes:</u> federal aid, 700 property/equipment & 3300 community services.	\$0	\$0
Special Education Fund (30) <u>Excludes:</u> federal aid, 700 property/equipment & 3300 community services.	\$206,159	\$174,425
Career & Technical Education Fund (34) <u>Excludes:</u> federal aid, 700 property/equipment & 3300 community services.	\$3,198	\$4,235
Special Liability Expense Fund (42)	\$0	\$0
KPERS Special Retirement Contribution Fund (51)	\$96,205	\$105,462
Contingency Reserve Fund (53) <u>Excludes:</u> 460 repair of buildings, 700 property/equipment, 3300 community services & all transfers.	\$10,181	\$3,348
Activity Fund (56) Excludes all reimbursements and 700 property/equipment.	\$10,106	\$10,779
Total General Education Expenditures Sum of Funds 06-56 <u>May use higher of</u> : Total General Education Expenditures or ADA per Pupil for MOE.	\$1,232,521	\$1,248,189
Average Daily Attendance (ADA) Submitted to KIDS web application on EOYA collection.	89.97	80.28
Expenditure Per Pupil Total General Education Expenditures ÷ ADA <u>May use higher of</u> : Total General Education Expenditures or Expenditure per Pupil for MOE.	\$13,699	\$15,548

For more information, contact:

Sara (Barnes) McCullah Assistant Director School Finance (785) 296-4972 <u>smccullah@ksde.org</u>



Kansas State Department of Education 900 S.W. Jackson Street, Suite 356 Topeka, Kansas 66612-1212

(785) 296-3201

www.ksde.org

ITI F

(Revised 9-29-2023)

Maintenance of Effort

2023-2024 LOCAL CONSOLIDATED PLAN

The following are the USD's general education expenditures for Title I Maintenance of Effort. 2020-2021 expenditures are from the 2021-2022 USD budget and 2021-2022 expenditures are from the 2022-2023 USD budget.

D0292 Wheatland	2020-2021 Actuals	2021-2022 Actuals
General Fund (06) <u>Excludes:</u> all federal revenue (except PL 874), reimbursements, 460 repair of buildings, 700 property/equipment, 3300 community services, 4300 architectural and engineering services, and transfers (except Special Reserve Fund).	\$1,143,986	\$1,132,781
Supplemental General Fund (08) <u>Excludes:</u> reimbursements, 460 repair of buildings, 700 property/equipment, 3300 community services, 4300 architectural & engineering services & transfers.	\$318,094	\$411,667
Adult Education Fund (10) <u>Excludes:</u> federal aid & 700 property/equipment.	\$0	\$0
Preschool-Aged At-Risk (4 Year Olds) Fund (11) <u>Excludes:</u> federal aid, reimbursements & 700 property/equipment.	\$0	\$0
At Risk (K-12) Fund (13) Excludes: federal aid, reimbursements & 700 property/equipment.	\$119,923	\$104,806
Bilingual Education Fund (14) <u>Excludes:</u> federal aid & 700 property/equipment.	\$0	\$0
Virtual Education Fund (15) Excludes: 700 property/equipment.	\$0	\$0
Driver Training Fund (18) <u>Excludes:</u> 700 property/equipment.	\$3,811	\$4,785
Extraordinary School Program Fund (22) Excludes 700 property/equipment.	\$0	\$0
Food Service Fund (24) <u>Excludes:</u> student receipts, adult receipts, federal aid & 700 property/equipment.	\$15,840	\$7,828





D0292 Wheatland	2020-2021 Actuals	2021-2022 Actuals
Professional Development Fund (26) Excludes: federal aid & 700 property/equipment.	\$3,486	\$3,104
Parent Education Program Fund (28) Excludes federal aid and 700 property/equipment.	\$0	\$0
Summer School Fund (29) <u>Excludes:</u> federal aid, 700 property/equipment & 3300 community services.	\$0	\$0
Special Education Fund (30) <u>Excludes:</u> federal aid, 700 property/equipment & 3300 community services.	\$221,602	\$220,001
Career & Technical Education Fund (34) <u>Excludes:</u> federal aid, 700 property/equipment & 3300 community services.	\$70,665	\$73,177
Special Liability Expense Fund (42)	\$0	\$0
KPERS Special Retirement Contribution Fund (51)	\$175,174	\$182,310
Contingency Reserve Fund (53) <u>Excludes:</u> 460 repair of buildings, 700 property/equipment, 3300 community services & all transfers.	\$10,422	\$3,525
Activity Fund (56) Excludes all reimbursements and 700 property/equipment.	\$15,702	\$20,499
Total General Education Expenditures Sum of Funds 06-56 <u>May use higher of</u> : Total General Education Expenditures or ADA per Pupil for MOE.	\$2,098,705	\$2,164,483
Average Daily Attendance (ADA) Submitted to KIDS web application on EOYA collection.	90.96	90.90
Expenditure Per Pupil		
Total General Education Expenditures ÷ ADA <u>May use higher of</u> : Total General Education Expenditures or Expenditure per Pupil for MOE.	\$23,072	\$23,812

For more information, contact:

Sara (Barnes) McCullah Assistant Director School Finance (785) 296-4972 <u>smccullah@ksde.org</u>



Kansas State Department of Education 900 S.W. Jackson Street, Suite 356 Topeka, Kansas 66612-1212

(785) 296-3201

www.ksde.org

ITI F

(Revised 9-29-2023)

Maintenance of Effort

2023-2024 LOCAL CONSOLIDATED PLAN

The following are the USD's general education expenditures for Title I Maintenance of Effort. 2020-2021 expenditures are from the 2021-2022 USD budget and 2021-2022 expenditures are from the 2022-2023 USD budget.

D0293 Quinter Public Schools	2020-2021 Actuals	2021-2022 Actuals
General Fund (06) <u>Excludes:</u> all federal revenue (except PL 874), reimbursements, 460 repair of buildings, 700 property/equipment, 3300 community services, 4300 architectural and engineering services, and transfers (except Special Reserve Fund).	\$1,906,039	\$1,936,267
Supplemental General Fund (08) <u>Excludes:</u> reimbursements, 460 repair of buildings, 700 property/equipment, 3300 community services, 4300 architectural & engineering services & transfers.	\$693,890	\$740,281
Adult Education Fund (10) <u>Excludes:</u> federal aid & 700 property/equipment.	\$0	\$0
Preschool-Aged At-Risk (4 Year Olds) Fund (11) <u>Excludes:</u> federal aid, reimbursements & 700 property/equipment.	\$35,000	\$35,000
At Risk (K-12) Fund (13) <u>Excludes:</u> federal aid, reimbursements & 700 property/equipment.	\$167,885	\$152,001
Bilingual Education Fund (14) <u>Excludes:</u> federal aid & 700 property/equipment.	\$11,496	\$12,039
Virtual Education Fund (15) Excludes: 700 property/equipment.	\$0	\$0
Driver Training Fund (18) <u>Excludes:</u> 700 property/equipment.	\$8,720	\$5,259
Extraordinary School Program Fund (22) Excludes 700 property/equipment.	\$0	\$0
Food Service Fund (24) <u>Excludes:</u> student receipts, adult receipts, federal aid & 700 property/equipment.	\$0	\$2,725





D0293 Quinter Public Schools	2020-2021 Actuals	2021-2022 Actuals
Professional Development Fund (26) Excludes: federal aid & 700 property/equipment.	\$8,478	\$4,366
Parent Education Program Fund (28) Excludes federal aid and 700 property/equipment.	\$0	\$0
Summer School Fund (29) <u>Excludes:</u> federal aid, 700 property/equipment & 3300 community services.	\$0	\$0
Special Education Fund (30) <u>Excludes:</u> federal aid, 700 property/equipment & 3300 community services.	\$675,372	\$655,210
Career & Technical Education Fund (34) <u>Excludes:</u> federal aid, 700 property/equipment & 3300 community services.	\$135,952	\$141,373
Special Liability Expense Fund (42)	\$0	\$0
KPERS Special Retirement Contribution Fund (51)	\$306,457	\$332,104
Contingency Reserve Fund (53) <u>Excludes:</u> 460 repair of buildings, 700 property/equipment, 3300 community services & all transfers.	\$21,184	\$0
Activity Fund (56) Excludes all reimbursements and 700 property/equipment.	\$30,522	\$69,620
Total General Education Expenditures Sum of Funds 06-56 <u>May use higher of</u> : Total General Education Expenditures or ADA per Pupil for MOE.	\$4,000,995	\$4,086,245
Average Daily Attendance (ADA) Submitted to KIDS web application on EOYA collection.	293.33	301.88
Expenditure Per Pupil		
Total General Education Expenditures ÷ ADA <u>May use higher of:</u> Total General Education Expenditures or Expenditure per Pupil for MOE.	\$13,640	\$13,536

For more information, contact:

Sara (Barnes) McCullah Assistant Director School Finance (785) 296-4972 <u>smccullah@ksde.org</u>



Kansas State Department of Education 900 S.W. Jackson Street, Suite 356 Topeka, Kansas 66612-1212

(785) 296-3201

www.ksde.org

ITI F

(Revised 9-29-2023)

Maintenance of Effort

2023-2024 LOCAL CONSOLIDATED PLAN

The following are the USD's general education expenditures for Title I Maintenance of Effort. 2020-2021 expenditures are from the 2021-2022 USD budget and 2021-2022 expenditures are from the 2022-2023 USD budget.

D0294 Oberlin	2020-2021 Actuals	2021-2022 Actuals
General Fund (06) <u>Excludes:</u> all federal revenue (except PL 874), reimbursements, 460 repair of buildings, 700 property/equipment, 3300 community services, 4300 architectural and engineering services, and transfers (except Special Reserve Fund).	\$2,197,651	\$2,549,430
Supplemental General Fund (08) <u>Excludes:</u> reimbursements, 460 repair of buildings, 700 property/equipment, 3300 community services, 4300 architectural & engineering services & transfers.	\$711,287	\$685,083
Adult Education Fund (10) <u>Excludes:</u> federal aid & 700 property/equipment.	\$0	\$0
Preschool-Aged At-Risk (4 Year Olds) Fund (11) <u>Excludes:</u> federal aid, reimbursements & 700 property/equipment.	\$65,663	\$63,983
At Risk (K-12) Fund (13) <u>Excludes:</u> federal aid, reimbursements & 700 property/equipment.	\$144,065	\$499,128
Bilingual Education Fund (14) <u>Excludes:</u> federal aid & 700 property/equipment.	\$0	\$0
Virtual Education Fund (15) Excludes: 700 property/equipment.	\$0	\$0
Driver Training Fund (18) <u>Excludes:</u> 700 property/equipment.	\$16,361	\$6,129
Extraordinary School Program Fund (22) Excludes 700 property/equipment.	\$0	\$0
Food Service Fund (24) <u>Excludes:</u> student receipts, adult receipts, federal aid & 700 property/equipment.	\$305,514	\$322,458





D0294 Oberlin	2020-2021 Actuals	2021-2022 Actuals
Professional Development Fund (26) Excludes: federal aid & 700 property/equipment.	\$26,065	\$37,858
Parent Education Program Fund (28) Excludes federal aid and 700 property/equipment.	\$0	\$0
Summer School Fund (29) <u>Excludes:</u> federal aid, 700 property/equipment & 3300 community services.	\$0	\$0
Special Education Fund (30) <u>Excludes:</u> federal aid, 700 property/equipment & 3300 community services.	\$257,640	\$414,319
Career & Technical Education Fund (34) <u>Excludes:</u> federal aid, 700 property/equipment & 3300 community services.	\$88,671	\$105,620
Special Liability Expense Fund (42)	\$0	\$0
KPERS Special Retirement Contribution Fund (51)	\$347,888	\$383,715
Contingency Reserve Fund (53) <u>Excludes:</u> 460 repair of buildings, 700 property/equipment, 3300 community services & all transfers.	\$0	\$7,096
Activity Fund (56) Excludes all reimbursements and 700 property/equipment.	\$0	\$10,467
Total General Education Expenditures Sum of Funds 06-56 <u>May use higher of</u> : Total General Education Expenditures or ADA per Pupil for MOE.	\$4,160,805	\$5,085,286
Average Daily Attendance (ADA) Submitted to KIDS web application on EOYA collection.	362.63	345.38
Expenditure Per Pupil		
Total General Education Expenditures ÷ ADA <u>May use higher of:</u> Total General Education Expenditures or Expenditure per Pupil for MOE.	\$11,474	\$14,724

For more information, contact:

Sara (Barnes) McCullah Assistant Director School Finance (785) 296-4972 <u>smccullah@ksde.org</u>



Kansas State Department of Education 900 S.W. Jackson Street, Suite 356 Topeka, Kansas 66612-1212

(785) 296-3201

www.ksde.org

ITI F

(Revised 9-29-2023)

Maintenance of Effort

2023-2024 LOCAL CONSOLIDATED PLAN

The following are the USD's general education expenditures for Title I Maintenance of Effort. 2020-2021 expenditures are from the 2021-2022 USD budget and 2021-2022 expenditures are from the 2022-2023 USD budget.

D0297 St Francis Community Schools	2020-2021 Actuals	2021-2022 Actuals
General Fund (06) <u>Excludes:</u> all federal revenue (except PL 874), reimbursements, 460 repair of buildings, 700 property/equipment, 3300 community services, 4300 architectural and engineering services, and transfers (except Special Reserve Fund).	\$1,847,562	\$1,579,374
Supplemental General Fund (08) <u>Excludes:</u> reimbursements, 460 repair of buildings, 700 property/equipment, 3300 community services, 4300 architectural & engineering services & transfers.	\$599,345	\$582,975
Adult Education Fund (10) <u>Excludes:</u> federal aid & 700 property/equipment.	\$0	\$0
Preschool-Aged At-Risk (4 Year Olds) Fund (11) <u>Excludes:</u> federal aid, reimbursements & 700 property/equipment.	\$0	\$0
At Risk (K-12) Fund (13) <u>Excludes:</u> federal aid, reimbursements & 700 property/equipment.	\$50,265	\$238,734
Bilingual Education Fund (14) <u>Excludes:</u> federal aid & 700 property/equipment.	\$0	\$40,980
Virtual Education Fund (15) <u>Excludes:</u> 700 property/equipment.	\$0	\$0
Driver Training Fund (18) <u>Excludes:</u> 700 property/equipment.	\$642	\$646
Extraordinary School Program Fund (22) Excludes 700 property/equipment.	\$0	\$0
Food Service Fund (24) <u>Excludes:</u> student receipts, adult receipts, federal aid & 700 property/equipment.	\$54,280	\$111,003





D0297 St Francis Community Schools	2020-2021 Actuals	2021-2022 Actuals
Professional Development Fund (26) Excludes: federal aid & 700 property/equipment.	\$13,495	\$9,746
Parent Education Program Fund (28) Excludes federal aid and 700 property/equipment.	\$0	\$0
Summer School Fund (29) <u>Excludes:</u> federal aid, 700 property/equipment & 3300 community services.	\$0	\$0
Special Education Fund (30) <u>Excludes:</u> federal aid, 700 property/equipment & 3300 community services.	\$361,781	\$370,024
Career & Technical Education Fund (34) <u>Excludes:</u> federal aid, 700 property/equipment & 3300 community services.	\$118,189	\$131,051
Special Liability Expense Fund (42)	\$0	\$0
KPERS Special Retirement Contribution Fund (51)	\$291,560	\$294,138
Contingency Reserve Fund (53) <u>Excludes:</u> 460 repair of buildings, 700 property/equipment, 3300 community services & all transfers.	\$0	\$0
Activity Fund (56) Excludes all reimbursements and 700 property/equipment.	\$23,653	\$25,418
Total General Education Expenditures Sum of Funds 06-56 <u>May use higher of</u> : Total General Education Expenditures or ADA per Pupil for MOE.	\$3,360,772	\$3,384,089
Average Daily Attendance (ADA) Submitted to KIDS web application on EOYA collection.	260.23	261.34
Expenditure Per Pupil		
Total General Education Expenditures ÷ ADA <u>May use higher of:</u> Total General Education Expenditures or Expenditure per Pupil for MOE.	\$12,915	\$12,949

For more information, contact:

Sara (Barnes) McCullah Assistant Director School Finance (785) 296-4972 <u>smccullah@ksde.org</u>



Kansas State Department of Education 900 S.W. Jackson Street, Suite 356 Topeka, Kansas 66612-1212

(785) 296-3201

www.ksde.org

ITI F

(Revised 9-29-2023)

Maintenance of Effort

2023-2024 LOCAL CONSOLIDATED PLAN

The following are the USD's general education expenditures for Title I Maintenance of Effort. 2020-2021 expenditures are from the 2021-2022 USD budget and 2021-2022 expenditures are from the 2022-2023 USD budget.

D0298 Lincoln	2020-2021 Actuals	2021-2022 Actuals
General Fund (06) <u>Excludes:</u> all federal revenue (except PL 874), reimbursements, 460 repair of buildings, 700 property/equipment, 3300 community services, 4300 architectural and engineering services, and transfers (except Special Reserve Fund).	\$2,475,539	\$2,320,112
Supplemental General Fund (08) <u>Excludes:</u> reimbursements, 460 repair of buildings, 700 property/equipment, 3300 community services, 4300 architectural & engineering services & transfers.	\$312,973	\$318,973
Adult Education Fund (10) <u>Excludes:</u> federal aid & 700 property/equipment.	\$0	\$0
Preschool-Aged At-Risk (4 Year Olds) Fund (11) <u>Excludes:</u> federal aid, reimbursements & 700 property/equipment.	\$34,268	\$24,536
At Risk (K-12) Fund (13) <u>Excludes:</u> federal aid, reimbursements & 700 property/equipment.	\$291,503	\$450,967
Bilingual Education Fund (14) <u>Excludes:</u> federal aid & 700 property/equipment.	\$0	\$0
Virtual Education Fund (15) Excludes: 700 property/equipment.	\$0	\$0
Driver Training Fund (18) <u>Excludes:</u> 700 property/equipment.	\$5,871	\$4,176
Extraordinary School Program Fund (22) Excludes 700 property/equipment.	\$0	\$0
Food Service Fund (24) <u>Excludes:</u> student receipts, adult receipts, federal aid & 700 property/equipment.	\$0	\$0





D0298 Lincoln	2020-2021 Actuals	2021-2022 Actuals
Professional Development Fund (26) Excludes: federal aid & 700 property/equipment.	\$8,864	\$4,914
Parent Education Program Fund (28) Excludes federal aid and 700 property/equipment.	\$13,662	\$13,662
Summer School Fund (29) <u>Excludes:</u> federal aid, 700 property/equipment & 3300 community services.	\$0	\$0
Special Education Fund (30) <u>Excludes:</u> federal aid, 700 property/equipment & 3300 community services.	\$765,611	\$705,897
Career & Technical Education Fund (34) <u>Excludes:</u> federal aid, 700 property/equipment & 3300 community services.	\$46,841	\$52,537
Special Liability Expense Fund (42)	\$0	\$0
KPERS Special Retirement Contribution Fund (51)	\$323,090	\$323,321
Contingency Reserve Fund (53) <u>Excludes:</u> 460 repair of buildings, 700 property/equipment, 3300 community services & all transfers.	\$0	\$0
Activity Fund (56) Excludes all reimbursements and 700 property/equipment.	\$32,060	\$54,819
Total General Education Expenditures Sum of Funds 06-56 <u>May use higher of</u> : Total General Education Expenditures or ADA per Pupil for MOE.	\$4,310,282	\$4,273,914
Average Daily Attendance (ADA) Submitted to KIDS web application on EOYA collection.	314.04	306.46
Expenditure Per Pupil		
Total General Education Expenditures ÷ ADA <u>May use higher of</u> : Total General Education Expenditures or Expenditure per Pupil for MOE.	\$13,725	\$13,946

For more information, contact:

Sara (Barnes) McCullah Assistant Director School Finance (785) 296-4972 <u>smccullah@ksde.org</u>



Kansas State Department of Education 900 S.W. Jackson Street, Suite 356 Topeka, Kansas 66612-1212

(785) 296-3201

www.ksde.org

ITI F

(Revised 9-29-2023)

Maintenance of Effort

2023-2024 LOCAL CONSOLIDATED PLAN

The following are the USD's general education expenditures for Title I Maintenance of Effort. 2020-2021 expenditures are from the 2021-2022 USD budget and 2021-2022 expenditures are from the 2022-2023 USD budget.

D0299 Sylvan Grove	2020-2021 Actuals	2021-2022 Actuals
General Fund (06) <u>Excludes:</u> all federal revenue (except PL 874), reimbursements, 460 repair of buildings, 700 property/equipment, 3300 community services, 4300 architectural and engineering services, and transfers (except Special Reserve Fund).	\$2,030,463	\$2,007,306
Supplemental General Fund (08) <u>Excludes:</u> reimbursements, 460 repair of buildings, 700 property/equipment, 3300 community services, 4300 architectural & engineering services & transfers.	\$27,648	\$108,177
Adult Education Fund (10) <u>Excludes:</u> federal aid & 700 property/equipment.	\$0	\$0
Preschool-Aged At-Risk (4 Year Olds) Fund (11) <u>Excludes:</u> federal aid, reimbursements & 700 property/equipment.	\$27,288	\$31,665
At Risk (K-12) Fund (13) <u>Excludes:</u> federal aid, reimbursements & 700 property/equipment.	\$101,502	\$191,421
Bilingual Education Fund (14) <u>Excludes:</u> federal aid & 700 property/equipment.	\$0	\$0
Virtual Education Fund (15) Excludes: 700 property/equipment.	\$0	\$0
Driver Training Fund (18) <u>Excludes:</u> 700 property/equipment.	\$7,459	\$3,919
Extraordinary School Program Fund (22) Excludes 700 property/equipment.	\$0	\$0
Food Service Fund (24) <u>Excludes:</u> student receipts, adult receipts, federal aid & 700 property/equipment.	\$16,367	\$21,910





D0299 Sylvan Grove	2020-2021 Actuals	2021-2022 Actuals
Professional Development Fund (26) <u>Excludes:</u> federal aid & 700 property/equipment.	\$2,221	\$709
Parent Education Program Fund (28) Excludes federal aid and 700 property/equipment.	\$0	\$0
Summer School Fund (29) <u>Excludes:</u> federal aid, 700 property/equipment & 3300 community services.	\$0	\$0
Special Education Fund (30) <u>Excludes:</u> federal aid, 700 property/equipment & 3300 community services.	\$508,296	\$497,442
Career & Technical Education Fund (34) <u>Excludes:</u> federal aid, 700 property/equipment & 3300 community services.	\$92,759	\$89,439
Special Liability Expense Fund (42)	\$0	\$0
KPERS Special Retirement Contribution Fund (51)	\$219,979	\$231,456
Contingency Reserve Fund (53) <u>Excludes:</u> 460 repair of buildings, 700 property/equipment, 3300 community services & all transfers.	\$14,704	\$0
Activity Fund (56) Excludes all reimbursements and 700 property/equipment.	\$92,876	\$0
Total General Education Expenditures Sum of Funds 06-56 <u>May use higher of</u> : Total General Education Expenditures or ADA per Pupil for MOE.	\$3,141,562	\$3,183,444
Average Daily Attendance (ADA) Submitted to KIDS web application on EOYA collection.	222.17	222.76
Expenditure Per Pupil		
Total General Education Expenditures ÷ ADA <u>May use higher of</u> : Total General Education Expenditures or Expenditure per Pupil for MOE.	\$14,140	\$14,291

For more information, contact:

Sara (Barnes) McCullah Assistant Director School Finance (785) 296-4972 <u>smccullah@ksde.org</u>



Kansas State Department of Education 900 S.W. Jackson Street, Suite 356 Topeka, Kansas 66612-1212

(785) 296-3201

www.ksde.org

ITI F

(Revised 9-29-2023)


Maintenance of Effort

2023-2024 LOCAL CONSOLIDATED PLAN

The following are the USD's general education expenditures for Title I Maintenance of Effort. 2020-2021 expenditures are from the 2021-2022 USD budget and 2021-2022 expenditures are from the 2022-2023 USD budget.

D0300 Comanche County	2020-2021 Actuals	2021-2022 Actuals
General Fund (06) <u>Excludes:</u> all federal revenue (except PL 874), reimbursements, 460 repair of buildings, 700 property/equipment, 3300 community services, 4300 architectural and engineering services, and transfers (except Special Reserve Fund).	\$2,535,095	\$2,518,745
Supplemental General Fund (08) <u>Excludes:</u> reimbursements, 460 repair of buildings, 700 property/equipment, 3300 community services, 4300 architectural & engineering services & transfers.	\$381,120	\$541,702
Adult Education Fund (10) <u>Excludes:</u> federal aid & 700 property/equipment.	\$0	\$0
Preschool-Aged At-Risk (4 Year Olds) Fund (11) <u>Excludes:</u> federal aid, reimbursements & 700 property/equipment.	\$0	\$0
At Risk (K-12) Fund (13) <u>Excludes:</u> federal aid, reimbursements & 700 property/equipment.	\$276,274	\$328,147
Bilingual Education Fund (14) <u>Excludes:</u> federal aid & 700 property/equipment.	\$0	\$0
Virtual Education Fund (15) Excludes: 700 property/equipment.	\$0	\$0
Driver Training Fund (18) <u>Excludes:</u> 700 property/equipment.	\$5,008	\$5,235
Extraordinary School Program Fund (22) Excludes 700 property/equipment.	\$0	\$0
Food Service Fund (24) <u>Excludes:</u> student receipts, adult receipts, federal aid & 700 property/equipment.	\$120,761	\$126,891





D0300 Comanche County	2020-2021 Actuals	2021-2022 Actuals
Professional Development Fund (26) <u>Excludes:</u> federal aid & 700 property/equipment.	\$0	\$0
Parent Education Program Fund (28) Excludes federal aid and 700 property/equipment.	\$0	\$0
Summer School Fund (29) <u>Excludes:</u> federal aid, 700 property/equipment & 3300 community services.	\$0	\$0
Special Education Fund (30) <u>Excludes:</u> federal aid, 700 property/equipment & 3300 community services.	\$627,055	\$623,207
Career & Technical Education Fund (34) <u>Excludes:</u> federal aid, 700 property/equipment & 3300 community services.	\$43,536	\$42,243
Special Liability Expense Fund (42)	\$0	\$0
KPERS Special Retirement Contribution Fund (51)	\$248,850	\$283,467
Contingency Reserve Fund (53) <u>Excludes:</u> 460 repair of buildings, 700 property/equipment, 3300 community services & all transfers.	\$0	\$5,586
Activity Fund (56) Excludes all reimbursements and 700 property/equipment.	\$167,856	\$116,021
Total General Education Expenditures Sum of Funds 06-56 <u>May use higher of</u> : Total General Education Expenditures or ADA per Pupil for MOE.	\$4,405,555	\$4,591,244
Average Daily Attendance (ADA) Submitted to KIDS web application on EOYA collection.	279.54	292.33
Expenditure Per Pupil		
Total General Education Expenditures ÷ ADA <u>May use higher of</u> : Total General Education Expenditures or Expenditure per Pupil for MOE.	\$15,760	\$15,706

For more information, contact:

Sara (Barnes) McCullah Assistant Director School Finance (785) 296-4972 <u>smccullah@ksde.org</u>



Kansas State Department of Education 900 S.W. Jackson Street, Suite 356 Topeka, Kansas 66612-1212

(785) 296-3201

www.ksde.org

ITI F

(Revised 9-29-2023)

Maintenance of Effort

2023-2024 LOCAL CONSOLIDATED PLAN

The following are the USD's general education expenditures for Title I Maintenance of Effort. 2020-2021 expenditures are from the 2021-2022 USD budget and 2021-2022 expenditures are from the 2022-2023 USD budget.

D0303 Ness City	2020-2021 Actuals	2021-2022 Actuals
General Fund (06) <u>Excludes:</u> all federal revenue (except PL 874), reimbursements, 460 repair of buildings, 700 property/equipment, 3300 community services, 4300 architectural and engineering services, and transfers (except Special Reserve Fund).	\$2,281,146	\$2,125,007
Supplemental General Fund (08) <u>Excludes:</u> reimbursements, 460 repair of buildings, 700 property/equipment, 3300 community services, 4300 architectural & engineering services & transfers.	\$264,788	\$503,512
Adult Education Fund (10) <u>Excludes:</u> federal aid & 700 property/equipment.	\$0	\$0
Preschool-Aged At-Risk (4 Year Olds) Fund (11) <u>Excludes:</u> federal aid, reimbursements & 700 property/equipment.	\$44,675	\$38,635
At Risk (K-12) Fund (13) <u>Excludes:</u> federal aid, reimbursements & 700 property/equipment.	\$143,316	\$235,655
Bilingual Education Fund (14) <u>Excludes:</u> federal aid & 700 property/equipment.	\$39,320	\$36,565
Virtual Education Fund (15) Excludes: 700 property/equipment.	\$0	\$0
Driver Training Fund (18) <u>Excludes:</u> 700 property/equipment.	\$3,920	\$5,902
Extraordinary School Program Fund (22) Excludes 700 property/equipment.	\$0	\$0
Food Service Fund (24) <u>Excludes:</u> student receipts, adult receipts, federal aid & 700 property/equipment.	\$46,251	\$7,062





D0303 Ness City	2020-2021 Actuals	2021-2022 Actuals
Professional Development Fund (26) Excludes: federal aid & 700 property/equipment.	\$22,744	\$23,789
Parent Education Program Fund (28) Excludes federal aid and 700 property/equipment.	\$0	\$0
Summer School Fund (29) <u>Excludes:</u> federal aid, 700 property/equipment & 3300 community services.	\$0	\$0
Special Education Fund (30) <u>Excludes:</u> federal aid, 700 property/equipment & 3300 community services.	\$332,444	\$335,964
Career & Technical Education Fund (34) <u>Excludes:</u> federal aid, 700 property/equipment & 3300 community services.	\$136,824	\$182,706
Special Liability Expense Fund (42)	\$0	\$0
KPERS Special Retirement Contribution Fund (51)	\$278,664	\$290,723
Contingency Reserve Fund (53) <u>Excludes:</u> 460 repair of buildings, 700 property/equipment, 3300 community services & all transfers.	\$0	\$0
Activity Fund (56) Excludes all reimbursements and 700 property/equipment.	\$1,771	\$45,215
Total General Education Expenditures Sum of Funds 06-56 <u>May use higher of</u> : Total General Education Expenditures or ADA per Pupil for MOE.	\$3,595,863	\$3,830,735
Average Daily Attendance (ADA) Submitted to KIDS web application on EOYA collection.	256.66	260.43
Expenditure Per Pupil		
Total General Education Expenditures ÷ ADA <u>May use higher of:</u> Total General Education Expenditures or Expenditure per Pupil for MOE.	\$14,010	\$14,709

For more information, contact:

Sara (Barnes) McCullah Assistant Director School Finance (785) 296-4972 smccullah@ksde.org



Kansas State Department of Education 900 S.W. Jackson Street, Suite 356 Topeka, Kansas 66612-1212

(785) 296-3201

www.ksde.org

ITI F

(Revised 9-29-2023)

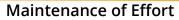
Maintenance of Effort

2023-2024 LOCAL CONSOLIDATED PLAN

The following are the USD's general education expenditures for Title I Maintenance of Effort. 2020-2021 expenditures are from the 2021-2022 USD budget and 2021-2022 expenditures are from the 2022-2023 USD budget.

D0305 Salina	2020-2021 Actuals	2021-2022 Actuals
General Fund (06) <u>Excludes:</u> all federal revenue (except PL 874), reimbursements, 460 repair of buildings, 700 property/equipment, 3300 community services, 4300 architectural and engineering services, and transfers (except Special Reserve Fund).	\$33,734,309	\$33,273,838
Supplemental General Fund (08) <u>Excludes:</u> reimbursements, 460 repair of buildings, 700 property/equipment, 3300 community services, 4300 architectural & engineering services & transfers.	\$6,021,384	\$5,743,793
Adult Education Fund (10) <u>Excludes:</u> federal aid & 700 property/equipment.	\$345,876	\$409,989
Preschool-Aged At-Risk (4 Year Olds) Fund (11) <u>Excludes:</u> federal aid, reimbursements & 700 property/equipment.	\$277,936	\$209,500
At Risk (K-12) Fund (13) <u>Excludes:</u> federal aid, reimbursements & 700 property/equipment.	\$10,600,000	\$11,160,500
Bilingual Education Fund (14) <u>Excludes:</u> federal aid & 700 property/equipment.	\$1,069,491	\$1,126,444
Virtual Education Fund (15) Excludes: 700 property/equipment.	\$87,403	\$470,376
Driver Training Fund (18) <u>Excludes:</u> 700 property/equipment.	\$3,537	\$33,071
Extraordinary School Program Fund (22) Excludes 700 property/equipment.	\$0	\$0
Food Service Fund (24) <u>Excludes:</u> student receipts, adult receipts, federal aid & 700 property/equipment.	\$0	\$0





D0305 Salina	2020-2021 Actuals	2021-2022 Actuals
Professional Development Fund (26) <u>Excludes:</u> federal aid & 700 property/equipment.	\$290,664	\$271,286
Parent Education Program Fund (28) Excludes federal aid and 700 property/equipment.	\$132,323	\$132,171
Summer School Fund (29) <u>Excludes:</u> federal aid, 700 property/equipment & 3300 community services.	\$649	\$11,988
Special Education Fund (30) <u>Excludes:</u> federal aid, 700 property/equipment & 3300 community services.	\$13,296,464	\$13,572,721
Career & Technical Education Fund (34) <u>Excludes:</u> federal aid, 700 property/equipment & 3300 community services.	\$1,133,219	\$1,160,914
Special Liability Expense Fund (42)	\$0	\$0
KPERS Special Retirement Contribution Fund (51)	\$9,523,018	\$10,236,553
Contingency Reserve Fund (53) <u>Excludes:</u> 460 repair of buildings, 700 property/equipment, 3300 community services & all transfers.	\$0	\$0
Activity Fund (56) Excludes all reimbursements and 700 property/equipment.	\$161,310	\$189,701
Total General Education Expenditures Sum of Funds 06-56 <u>May use higher of</u> : Total General Education Expenditures or ADA per Pupil for MOE.	\$76,677,583	\$78,002,845
Average Daily Attendance (ADA) Submitted to KIDS web application on EOYA collection.	6,261.37	6,007.92
Expenditure Per Pupil		
Total General Education Expenditures ÷ ADA <u>May use higher of</u> : Total General Education Expenditures or Expenditure per Pupil for MOE.	\$12,246	\$12,983

For more information, contact:

Sara (Barnes) McCullah Assistant Director School Finance (785) 296-4972 <u>smccullah@ksde.org</u>



Kansas State Department of Education 900 S.W. Jackson Street, Suite 356 Topeka, Kansas 66612-1212

(785) 296-3201

www.ksde.org

ITI F

(Revised 9-29-2023)

Maintenance of Effort

2023-2024 LOCAL CONSOLIDATED PLAN

The following are the USD's general education expenditures for Title I Maintenance of Effort. 2020-2021 expenditures are from the 2021-2022 USD budget and 2021-2022 expenditures are from the 2022-2023 USD budget.

D0306 Southeast Of Saline	2020-2021 Actuals	2021-2022 Actuals
General Fund (06) <u>Excludes:</u> all federal revenue (except PL 874), reimbursements, 460 repair of buildings, 700 property/equipment, 3300 community services, 4300 architectural and engineering services, and transfers (except Special Reserve Fund).	\$4,567,750	\$4,685,383
Supplemental General Fund (08) <u>Excludes:</u> reimbursements, 460 repair of buildings, 700 property/equipment, 3300 community services, 4300 architectural & engineering services & transfers.	\$739,836	\$799,476
Adult Education Fund (10) <u>Excludes:</u> federal aid & 700 property/equipment.	\$0	\$0
Preschool-Aged At-Risk (4 Year Olds) Fund (11) <u>Excludes:</u> federal aid, reimbursements & 700 property/equipment.	\$0	\$0
At Risk (K-12) Fund (13) <u>Excludes:</u> federal aid, reimbursements & 700 property/equipment.	\$238,947	\$310,212
Bilingual Education Fund (14) <u>Excludes:</u> federal aid & 700 property/equipment.	\$0	\$0
Virtual Education Fund (15) Excludes: 700 property/equipment.	\$0	\$0
Driver Training Fund (18) <u>Excludes:</u> 700 property/equipment.	\$8,340	\$11,918
Extraordinary School Program Fund (22) Excludes 700 property/equipment.	\$0	\$0
Food Service Fund (24) <u>Excludes:</u> student receipts, adult receipts, federal aid & 700 property/equipment.	\$38,967	\$0





D0306 Southeast Of Saline	2020-2021 Actuals	2021-2022 Actuals
Professional Development Fund (26) <u>Excludes:</u> federal aid & 700 property/equipment.	\$7,182	\$16,290
Parent Education Program Fund (28) Excludes federal aid and 700 property/equipment.	\$57,926	\$59,772
Summer School Fund (29) <u>Excludes:</u> federal aid, 700 property/equipment & 3300 community services.	\$0	\$0
Special Education Fund (30) <u>Excludes:</u> federal aid, 700 property/equipment & 3300 community services.	\$1,227,427	\$1,202,749
Career & Technical Education Fund (34) <u>Excludes:</u> federal aid, 700 property/equipment & 3300 community services.	\$255,420	\$282,047
Special Liability Expense Fund (42)	\$0	\$0
KPERS Special Retirement Contribution Fund (51)	\$637,658	\$684,605
Contingency Reserve Fund (53) <u>Excludes:</u> 460 repair of buildings, 700 property/equipment, 3300 community services & all transfers.	\$0	\$0
Activity Fund (56) Excludes all reimbursements and 700 property/equipment.	\$36,441	\$38,441
Total General Education Expenditures Sum of Funds 06-56 <u>May use higher of</u> : Total General Education Expenditures or ADA per Pupil for MOE.	\$7,815,894	\$8,090,893
Average Daily Attendance (ADA) Submitted to KIDS web application on EOYA collection.	623.38	621.09
Expenditure Per Pupil		
Total General Education Expenditures ÷ ADA <u>May use higher of</u> : Total General Education Expenditures or Expenditure per Pupil for MOE.	\$12,538	\$13,027

For more information, contact:

Sara (Barnes) McCullah Assistant Director School Finance (785) 296-4972 <u>smccullah@ksde.org</u>



Kansas State Department of Education 900 S.W. Jackson Street, Suite 356 Topeka, Kansas 66612-1212

(785) 296-3201

www.ksde.org

ITI F

(Revised 9-29-2023)

Maintenance of Effort

2023-2024 LOCAL CONSOLIDATED PLAN

The following are the USD's general education expenditures for Title I Maintenance of Effort. 2020-2021 expenditures are from the 2021-2022 USD budget and 2021-2022 expenditures are from the 2022-2023 USD budget.

D0307 Ell-Saline	2020-2021 Actuals	2021-2022 Actuals
General Fund (06) <u>Excludes:</u> all federal revenue (except PL 874), reimbursements, 460 repair of buildings, 700 property/equipment, 3300 community services, 4300 architectural and engineering services, and transfers (except Special Reserve Fund).	\$3,266,677	\$3,369,787
Supplemental General Fund (08) <u>Excludes:</u> reimbursements, 460 repair of buildings, 700 property/equipment, 3300 community services, 4300 architectural & engineering services & transfers.	\$569,889	\$761,906
Adult Education Fund (10) <u>Excludes:</u> federal aid & 700 property/equipment.	\$0	\$0
Preschool-Aged At-Risk (4 Year Olds) Fund (11) <u>Excludes:</u> federal aid, reimbursements & 700 property/equipment.	\$45,712	\$57,370
At Risk (K-12) Fund (13) <u>Excludes:</u> federal aid, reimbursements & 700 property/equipment.	\$122,295	\$139,378
Bilingual Education Fund (14) <u>Excludes:</u> federal aid & 700 property/equipment.	\$4,773	\$2,184
Virtual Education Fund (15) Excludes: 700 property/equipment.	\$0	\$0
Driver Training Fund (18) <u>Excludes:</u> 700 property/equipment.	\$1,968	\$5,721
Extraordinary School Program Fund (22) Excludes 700 property/equipment.	\$0	\$0
Food Service Fund (24) <u>Excludes:</u> student receipts, adult receipts, federal aid & 700 property/equipment.	\$0	\$0





D0307 Ell-Saline	2020-2021 Actuals	2021-2022 Actuals
Professional Development Fund (26) Excludes: federal aid & 700 property/equipment.	\$5,418	\$4,315
Parent Education Program Fund (28) Excludes federal aid and 700 property/equipment.	\$0	\$0
Summer School Fund (29) <u>Excludes:</u> federal aid, 700 property/equipment & 3300 community services.	\$0	\$0
Special Education Fund (30) <u>Excludes:</u> federal aid, 700 property/equipment & 3300 community services.	\$865,329	\$872,100
Career & Technical Education Fund (34) <u>Excludes:</u> federal aid, 700 property/equipment & 3300 community services.	\$120,526	\$136,515
Special Liability Expense Fund (42)	\$0	\$0
KPERS Special Retirement Contribution Fund (51)	\$385,145	\$400,972
Contingency Reserve Fund (53) <u>Excludes:</u> 460 repair of buildings, 700 property/equipment, 3300 community services & all transfers.	\$0	\$0
Activity Fund (56) Excludes all reimbursements and 700 property/equipment.	\$16,621	\$26,777
Total General Education Expenditures Sum of Funds 06-56 <u>May use higher of</u> : Total General Education Expenditures or ADA per Pupil for MOE.	\$5,404,353	\$5,777,025
Average Daily Attendance (ADA) Submitted to KIDS web application on EOYA collection.	425.36	386.73
Expenditure Per Pupil		
Total General Education Expenditures ÷ ADA <u>May use higher of</u> : Total General Education Expenditures or Expenditure per Pupil for MOE.	\$12,705	\$14,938

For more information, contact:

Sara (Barnes) McCullah Assistant Director School Finance (785) 296-4972 <u>smccullah@ksde.org</u>



Kansas State Department of Education 900 S.W. Jackson Street, Suite 356 Topeka, Kansas 66612-1212

(785) 296-3201

www.ksde.org

ITI F

(Revised 9-29-2023)

Maintenance of Effort

2023-2024 LOCAL CONSOLIDATED PLAN

The following are the USD's general education expenditures for Title I Maintenance of Effort. 2020-2021 expenditures are from the 2021-2022 USD budget and 2021-2022 expenditures are from the 2022-2023 USD budget.

D0308 Hutchinson Public Schools	2020-2021 Actuals	2021-2022 Actuals
General Fund (06) <u>Excludes:</u> all federal revenue (except PL 874), reimbursements, 460 repair of buildings, 700 property/equipment, 3300 community services, 4300 architectural and engineering services, and transfers (except Special Reserve Fund).	\$22,009,419	\$18,705,589
Supplemental General Fund (08) <u>Excludes:</u> reimbursements, 460 repair of buildings, 700 property/equipment, 3300 community services, 4300 architectural & engineering services & transfers.	\$2,966,085	\$3,549,799
Adult Education Fund (10) <u>Excludes:</u> federal aid & 700 property/equipment.	\$0	\$0
Preschool-Aged At-Risk (4 Year Olds) Fund (11) <u>Excludes:</u> federal aid, reimbursements & 700 property/equipment.	\$285,678	\$388,145
At Risk (K-12) Fund (13) <u>Excludes:</u> federal aid, reimbursements & 700 property/equipment.	\$4,667,311	\$8,315,751
Bilingual Education Fund (14) <u>Excludes:</u> federal aid & 700 property/equipment.	\$364,098	\$373,584
Virtual Education Fund (15) Excludes: 700 property/equipment.	\$0	\$218,781
Driver Training Fund (18) <u>Excludes:</u> 700 property/equipment.	\$0	\$0
Extraordinary School Program Fund (22) Excludes 700 property/equipment.	\$0	\$0
Food Service Fund (24) <u>Excludes:</u> student receipts, adult receipts, federal aid & 700 property/equipment.	\$0	\$0





D0308 Hutchinson Public Schools	2020-2021 Actuals	2021-2022 Actuals
Professional Development Fund (26) <u>Excludes:</u> federal aid & 700 property/equipment.	\$223,704	\$160,533
Parent Education Program Fund (28) Excludes federal aid and 700 property/equipment.	\$268,615	\$275,920
Summer School Fund (29) <u>Excludes:</u> federal aid, 700 property/equipment & 3300 community services.	\$0	\$0
Special Education Fund (30) <u>Excludes:</u> federal aid, 700 property/equipment & 3300 community services.	\$9,050,681	\$9,423,197
Career & Technical Education Fund (34) <u>Excludes:</u> federal aid, 700 property/equipment & 3300 community services.	\$2,769,469	\$2,923,408
Special Liability Expense Fund (42)	\$0	\$0
KPERS Special Retirement Contribution Fund (51)	\$4,924,770	\$5,266,570
Contingency Reserve Fund (53) <u>Excludes:</u> 460 repair of buildings, 700 property/equipment, 3300 community services & all transfers.	\$112,936	\$0
Activity Fund (56) Excludes all reimbursements and 700 property/equipment.	\$241,181	\$521,500
Total General Education Expenditures Sum of Funds 06-56 <u>May use higher of</u> : Total General Education Expenditures or ADA per Pupil for MOE.	\$47,883,947	\$50,122,777
Average Daily Attendance (ADA) Submitted to KIDS web application on EOYA collection.	3,997.39	3,960.49
Expenditure Per Pupil		
Total General Education Expenditures ÷ ADA <u>May use higher of</u> : Total General Education Expenditures or Expenditure per Pupil for MOE.	\$11,979	\$12,656

For more information, contact:

Sara (Barnes) McCullah Assistant Director School Finance (785) 296-4972 <u>smccullah@ksde.org</u>



Kansas State Department of Education 900 S.W. Jackson Street, Suite 356 Topeka, Kansas 66612-1212

(785) 296-3201

www.ksde.org

ITI F

(Revised 9-29-2023)

Maintenance of Effort

2023-2024 LOCAL CONSOLIDATED PLAN

The following are the USD's general education expenditures for Title I Maintenance of Effort. 2020-2021 expenditures are from the 2021-2022 USD budget and 2021-2022 expenditures are from the 2022-2023 USD budget.

D0309 Nickerson	2020-2021 Actuals	2021-2022 Actuals
General Fund (06) <u>Excludes:</u> all federal revenue (except PL 874), reimbursements, 460 repair of buildings, 700 property/equipment, 3300 community services, 4300 architectural and engineering services, and transfers (except Special Reserve Fund).	\$6,673,523	\$6,581,126
Supplemental General Fund (08) <u>Excludes:</u> reimbursements, 460 repair of buildings, 700 property/equipment, 3300 community services, 4300 architectural & engineering services & transfers.	\$1,410,271	\$1,613,274
Adult Education Fund (10) <u>Excludes:</u> federal aid & 700 property/equipment.	\$0	\$0
Preschool-Aged At-Risk (4 Year Olds) Fund (11) <u>Excludes:</u> federal aid, reimbursements & 700 property/equipment.	\$75,334	\$58,897
At Risk (K-12) Fund (13) <u>Excludes:</u> federal aid, reimbursements & 700 property/equipment.	\$1,252,602	\$1,164,617
Bilingual Education Fund (14) <u>Excludes:</u> federal aid & 700 property/equipment.	\$42,149	\$50,520
Virtual Education Fund (15) <u>Excludes:</u> 700 property/equipment.	\$86,844	\$169,807
Driver Training Fund (18) <u>Excludes:</u> 700 property/equipment.	\$16,047	\$19,927
Extraordinary School Program Fund (22) Excludes 700 property/equipment.	\$0	\$0
Food Service Fund (24) <u>Excludes:</u> student receipts, adult receipts, federal aid & 700 property/equipment.	\$0	\$0





D0309 Nickerson	2020-2021 Actuals	2021-2022 Actuals
Professional Development Fund (26) Excludes: federal aid & 700 property/equipment.	\$35,475	\$30,270
Parent Education Program Fund (28) Excludes federal aid and 700 property/equipment.	\$13,711	\$14,598
Summer School Fund (29) <u>Excludes:</u> federal aid, 700 property/equipment & 3300 community services.	\$0	\$0
Special Education Fund (30) <u>Excludes:</u> federal aid, 700 property/equipment & 3300 community services.	\$1,924,467	\$1,896,148
Career & Technical Education Fund (34) <u>Excludes:</u> federal aid, 700 property/equipment & 3300 community services.	\$374,140	\$384,611
Special Liability Expense Fund (42)	\$0	\$0
KPERS Special Retirement Contribution Fund (51)	\$1,073,319	\$1,129,938
Contingency Reserve Fund (53) <u>Excludes:</u> 460 repair of buildings, 700 property/equipment, 3300 community services & all transfers.	\$42,984	\$0
Activity Fund (56) Excludes all reimbursements and 700 property/equipment.	\$34,800	\$44,598
Total General Education Expenditures Sum of Funds 06-56 <u>May use higher of</u> : Total General Education Expenditures or ADA per Pupil for MOE.	\$13,055,666	\$13,158,331
Average Daily Attendance (ADA) Submitted to KIDS web application on EOYA collection.	1,052.06	942.10
Expenditure Per Pupil		
Total General Education Expenditures ÷ ADA <u>May use higher of</u> : Total General Education Expenditures or Expenditure per Pupil for MOE.	\$12,410	\$13,967

For more information, contact:

Sara (Barnes) McCullah Assistant Director School Finance (785) 296-4972 <u>smccullah@ksde.org</u>



Kansas State Department of Education 900 S.W. Jackson Street, Suite 356 Topeka, Kansas 66612-1212

(785) 296-3201

www.ksde.org

ITI F

(Revised 9-29-2023)

Maintenance of Effort

2023-2024 LOCAL CONSOLIDATED PLAN

The following are the USD's general education expenditures for Title I Maintenance of Effort. 2020-2021 expenditures are from the 2021-2022 USD budget and 2021-2022 expenditures are from the 2022-2023 USD budget.

D0310 Fairfield	2020-2021 Actuals	2021-2022 Actuals
General Fund (06) <u>Excludes:</u> all federal revenue (except PL 874), reimbursements, 460 repair of buildings, 700 property/equipment, 3300 community services, 4300 architectural and engineering services, and transfers (except Special Reserve Fund).	\$2,052,762	\$2,180,523
Supplemental General Fund (08) <u>Excludes:</u> reimbursements, 460 repair of buildings, 700 property/equipment, 3300 community services, 4300 architectural & engineering services & transfers.	\$328,184	\$297,690
Adult Education Fund (10) <u>Excludes:</u> federal aid & 700 property/equipment.	\$0	\$0
Preschool-Aged At-Risk (4 Year Olds) Fund (11) <u>Excludes:</u> federal aid, reimbursements & 700 property/equipment.	\$36,552	\$47,060
At Risk (K-12) Fund (13) <u>Excludes:</u> federal aid, reimbursements & 700 property/equipment.	\$819,883	\$744,085
Bilingual Education Fund (14) <u>Excludes:</u> federal aid & 700 property/equipment.	\$13,000	\$13,500
Virtual Education Fund (15) Excludes: 700 property/equipment.	\$0	\$0
Driver Training Fund (18) <u>Excludes:</u> 700 property/equipment.	\$14,270	\$14,931
Extraordinary School Program Fund (22) Excludes 700 property/equipment.	\$0	\$0
Food Service Fund (24) <u>Excludes:</u> student receipts, adult receipts, federal aid & 700 property/equipment.	\$0	\$0





D0310 Fairfield	2020-2021 Actuals	2021-2022 Actuals
Professional Development Fund (26) Excludes: federal aid & 700 property/equipment.	\$174	\$1,010
Parent Education Program Fund (28) Excludes federal aid and 700 property/equipment.	\$0	\$0
Summer School Fund (29) <u>Excludes:</u> federal aid, 700 property/equipment & 3300 community services.	\$0	\$0
Special Education Fund (30) <u>Excludes:</u> federal aid, 700 property/equipment & 3300 community services.	\$498,092	\$472,217
Career & Technical Education Fund (34) <u>Excludes:</u> federal aid, 700 property/equipment & 3300 community services.	\$55,160	\$56,800
Special Liability Expense Fund (42)	\$0	\$0
KPERS Special Retirement Contribution Fund (51)	\$355,624	\$349,898
Contingency Reserve Fund (53) <u>Excludes:</u> 460 repair of buildings, 700 property/equipment, 3300 community services & all transfers.	\$0	\$0
Activity Fund (56) Excludes all reimbursements and 700 property/equipment.	\$14,131	\$21,379
Total General Education Expenditures Sum of Funds 06-56 <u>May use higher of</u> : Total General Education Expenditures or ADA per Pupil for MOE.	\$4,187,832	\$4,199,093
Average Daily Attendance (ADA) Submitted to KIDS web application on EOYA collection.	249.61	240.93
Expenditure Per Pupil		
Total General Education Expenditures ÷ ADA <u>May use higher of</u> : Total General Education Expenditures or Expenditure per Pupil for MOE.	\$16,778	\$17,429

For more information, contact:

Sara (Barnes) McCullah Assistant Director School Finance (785) 296-4972 <u>smccullah@ksde.org</u>



Kansas State Department of Education 900 S.W. Jackson Street, Suite 356 Topeka, Kansas 66612-1212

(785) 296-3201

www.ksde.org

ITI F

(Revised 9-29-2023)

Maintenance of Effort

2023-2024 LOCAL CONSOLIDATED PLAN

The following are the USD's general education expenditures for Title I Maintenance of Effort. 2020-2021 expenditures are from the 2021-2022 USD budget and 2021-2022 expenditures are from the 2022-2023 USD budget.

D0311 Pretty Prairie	2020-2021 Actuals	2021-2022 Actuals
General Fund (06) <u>Excludes:</u> all federal revenue (except PL 874), reimbursements, 460 repair of buildings, 700 property/equipment, 3300 community services, 4300 architectural and engineering services, and transfers (except Special Reserve Fund).	\$2,404,743	\$2,215,365
Supplemental General Fund (08) <u>Excludes:</u> reimbursements, 460 repair of buildings, 700 property/equipment, 3300 community services, 4300 architectural & engineering services & transfers.	\$193,799	\$426,684
Adult Education Fund (10) Excludes: federal aid & 700 property/equipment.	\$0	\$0
Preschool-Aged At-Risk (4 Year Olds) Fund (11) Excludes: federal aid, reimbursements & 700 property/equipment.	\$75,084	\$9,969
At Risk (K-12) Fund (13) <u>Excludes:</u> federal aid, reimbursements & 700 property/equipment.	\$252,325	\$232,475
Bilingual Education Fund (14) <u>Excludes:</u> federal aid & 700 property/equipment.	\$0	\$0
Virtual Education Fund (15) Excludes: 700 property/equipment.	\$0	\$0
Driver Training Fund (18) <u>Excludes:</u> 700 property/equipment.	\$0	\$0
Extraordinary School Program Fund (22) Excludes 700 property/equipment.	\$0	\$0
Food Service Fund (24) <u>Excludes:</u> student receipts, adult receipts, federal aid & 700 property/equipment.	\$0	\$0





Maintenance of Effort

2023-2024 LOCAL CONSOLIDATED PLAN

D0311 Pretty Prairie	2020-2021 Actuals	2021-2022 Actuals
Professional Development Fund (26) Excludes: federal aid & 700 property/equipment.	\$8,177	\$13,184
Parent Education Program Fund (28) Excludes federal aid and 700 property/equipment.	\$0	\$0
Summer School Fund (29) <u>Excludes:</u> federal aid, 700 property/equipment & 3300 community services.	\$0	\$0
Special Education Fund (30) <u>Excludes:</u> federal aid, 700 property/equipment & 3300 community services.	\$490,149	\$478,661
Career & Technical Education Fund (34) <u>Excludes:</u> federal aid, 700 property/equipment & 3300 community services.	\$210,322	\$186,160
Special Liability Expense Fund (42)	\$0	\$0
KPERS Special Retirement Contribution Fund (51)	\$309,068	\$316,587
Contingency Reserve Fund (53) <u>Excludes:</u> 460 repair of buildings, 700 property/equipment, 3300 community services & all transfers.	\$0	\$15,392
Activity Fund (56) Excludes all reimbursements and 700 property/equipment.	\$4,000	\$13
Total General Education Expenditures Sum of Funds 06-56 <u>May use higher of</u> : Total General Education Expenditures or ADA per Pupil for MOE.	\$3,947,667	\$3,894,490
Average Daily Attendance (ADA) Submitted to KIDS web application on EOYA collection.	296.95	291.84
Expenditure Per Pupil		
Total General Education Expenditures ÷ ADA <u>May use higher of:</u> Total General Education Expenditures or Expenditure per Pupil for MOE.	\$13,294	\$13,345

For more information, contact:

Sara (Barnes) McCullah Assistant Director School Finance (785) 296-4972 <u>smccullah@ksde.org</u>



Kansas State Department of Education 900 S.W. Jackson Street, Suite 356 Topeka, Kansas 66612-1212

(785) 296-3201

www.ksde.org

ITI F

(Revised 9-29-2023)

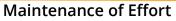
Maintenance of Effort

2023-2024 LOCAL CONSOLIDATED PLAN

The following are the USD's general education expenditures for Title I Maintenance of Effort. 2020-2021 expenditures are from the 2021-2022 USD budget and 2021-2022 expenditures are from the 2022-2023 USD budget.

D0312 Haven Public Schools	2020-2021 Actuals	2021-2022 Actuals
General Fund (06) <u>Excludes:</u> all federal revenue (except PL 874), reimbursements, 460 repair of buildings, 700 property/equipment, 3300 community services, 4300 architectural and engineering services, and transfers (except Special Reserve Fund).	\$4,397,733	\$4,446,057
Supplemental General Fund (08) <u>Excludes:</u> reimbursements, 460 repair of buildings, 700 property/equipment, 3300 community services, 4300 architectural & engineering services & transfers.	\$1,232,647	\$1,469,941
Adult Education Fund (10) <u>Excludes:</u> federal aid & 700 property/equipment.	\$0	\$0
Preschool-Aged At-Risk (4 Year Olds) Fund (11) <u>Excludes:</u> federal aid, reimbursements & 700 property/equipment.	\$83,781	\$44,873
At Risk (K-12) Fund (13) <u>Excludes:</u> federal aid, reimbursements & 700 property/equipment.	\$576,589	\$647,909
Bilingual Education Fund (14) <u>Excludes:</u> federal aid & 700 property/equipment.	\$73,927	\$64,750
Virtual Education Fund (15) Excludes: 700 property/equipment.	\$309,872	\$291,120
Driver Training Fund (18) <u>Excludes:</u> 700 property/equipment.	\$11,391	\$10,393
Extraordinary School Program Fund (22) Excludes 700 property/equipment.	\$0	\$0
Food Service Fund (24) <u>Excludes:</u> student receipts, adult receipts, federal aid & 700 property/equipment.	\$508,759	\$528,142





D0312 Haven Public Schools	2020-2021 Actuals	2021-2022 Actuals
Professional Development Fund (26) Excludes: federal aid & 700 property/equipment.	\$18,356	\$37,095
Parent Education Program Fund (28) Excludes federal aid and 700 property/equipment.	\$0	\$0
Summer School Fund (29) <u>Excludes:</u> federal aid, 700 property/equipment & 3300 community services.	\$0	\$0
Special Education Fund (30) <u>Excludes:</u> federal aid, 700 property/equipment & 3300 community services.	\$1,287,959	\$1,284,042
Career & Technical Education Fund (34) <u>Excludes:</u> federal aid, 700 property/equipment & 3300 community services.	\$311,238	\$308,994
Special Liability Expense Fund (42)	\$0	\$0
KPERS Special Retirement Contribution Fund (51)	\$750,334	\$775,304
Contingency Reserve Fund (53) <u>Excludes:</u> 460 repair of buildings, 700 property/equipment, 3300 community services & all transfers.	\$190,335	\$0
Activity Fund (56) Excludes all reimbursements and 700 property/equipment.	\$28,722	\$45,487
Total General Education Expenditures Sum of Funds 06-56 <u>May use higher of</u> : Total General Education Expenditures or ADA per Pupil for MOE.	\$9,781,643	\$9,954,107
Average Daily Attendance (ADA) Submitted to KIDS web application on EOYA collection.	712.38	667.85
Expenditure Per Pupil		
Total General Education Expenditures ÷ ADA <u>May use higher of</u> : Total General Education Expenditures or Expenditure per Pupil for MOE.	\$13,731	\$14,905

For more information, contact:

Sara (Barnes) McCullah Assistant Director School Finance (785) 296-4972 <u>smccullah@ksde.org</u>



Kansas State Department of Education 900 S.W. Jackson Street, Suite 356 Topeka, Kansas 66612-1212

(785) 296-3201

www.ksde.org

Maintenance of Effort

2023-2024 LOCAL CONSOLIDATED PLAN

The following are the USD's general education expenditures for Title I Maintenance of Effort. 2020-2021 expenditures are from the 2021-2022 USD budget and 2021-2022 expenditures are from the 2022-2023 USD budget.

D0313 Buhler	2020-2021 Actuals	2021-2022 Actuals
General Fund (06) <u>Excludes:</u> all federal revenue (except PL 874), reimbursements, 460 repair of buildings, 700 property/equipment, 3300 community services, 4300 architectural and engineering services, and transfers (except Special Reserve Fund).	\$11,123,466	\$10,709,192
Supplemental General Fund (08) <u>Excludes:</u> reimbursements, 460 repair of buildings, 700 property/equipment, 3300 community services, 4300 architectural & engineering services & transfers.	\$2,229,860	\$3,134,429
Adult Education Fund (10) <u>Excludes:</u> federal aid & 700 property/equipment.	\$0	\$0
Preschool-Aged At-Risk (4 Year Olds) Fund (11) <u>Excludes:</u> federal aid, reimbursements & 700 property/equipment.	\$195,000	\$158,000
At Risk (K-12) Fund (13) <u>Excludes:</u> federal aid, reimbursements & 700 property/equipment.	\$1,405,173	\$1,739,608
Bilingual Education Fund (14) <u>Excludes:</u> federal aid & 700 property/equipment.	\$24,134	\$12,115
Virtual Education Fund (15) Excludes: 700 property/equipment.	\$0	\$80,053
Driver Training Fund (18) <u>Excludes:</u> 700 property/equipment.	\$62,170	\$52,084
Extraordinary School Program Fund (22) Excludes 700 property/equipment.	\$0	\$0
Food Service Fund (24) <u>Excludes:</u> student receipts, adult receipts, federal aid & 700 property/equipment.	\$0	\$0





D0313 Buhler	2020-2021 Actuals	2021-2022 Actuals
Professional Development Fund (26) Excludes: federal aid & 700 property/equipment.	\$28,673	\$65,351
Parent Education Program Fund (28) Excludes federal aid and 700 property/equipment.	\$13,711	\$14,598
Summer School Fund (29) <u>Excludes:</u> federal aid, 700 property/equipment & 3300 community services.	\$0	\$0
Special Education Fund (30) <u>Excludes:</u> federal aid, 700 property/equipment & 3300 community services.	\$3,658,012	\$3,575,308
Career & Technical Education Fund (34) <u>Excludes:</u> federal aid, 700 property/equipment & 3300 community services.	\$632,185	\$624,567
Special Liability Expense Fund (42)	\$0	\$0
KPERS Special Retirement Contribution Fund (51)	\$1,652,326	\$1,761,081
Contingency Reserve Fund (53) <u>Excludes:</u> 460 repair of buildings, 700 property/equipment, 3300 community services & all transfers.	\$75,230	\$0
Activity Fund (56) Excludes all reimbursements and 700 property/equipment.	\$660,505	\$779,989
Total General Education Expenditures Sum of Funds 06-56 <u>May use higher of</u> : Total General Education Expenditures or ADA per Pupil for MOE.	\$21,760,445	\$22,706,375
Average Daily Attendance (ADA) Submitted to KIDS web application on EOYA collection.	2,138.34	2,215.33
Expenditure Per Pupil		
Total General Education Expenditures ÷ ADA <u>May use higher of:</u> Total General Education Expenditures or Expenditure per Pupil for MOE.	\$10,176	\$10,250

For more information, contact:

Sara (Barnes) McCullah Assistant Director School Finance (785) 296-4972 <u>smccullah@ksde.org</u>



Kansas State Department of Education 900 S.W. Jackson Street, Suite 356 Topeka, Kansas 66612-1212

(785) 296-3201

www.ksde.org

ITI F

(Revised 9-29-2023)

Maintenance of Effort

2023-2024 LOCAL CONSOLIDATED PLAN

The following are the USD's general education expenditures for Title I Maintenance of Effort. 2020-2021 expenditures are from the 2021-2022 USD budget and 2021-2022 expenditures are from the 2022-2023 USD budget.

D0314 Brewster	2020-2021 Actuals	2021-2022 Actuals
General Fund (06) <u>Excludes:</u> all federal revenue (except PL 874), reimbursements, 460 repair of buildings, 700 property/equipment, 3300 community services, 4300 architectural and engineering services, and transfers (except Special Reserve Fund).	\$1,162,234	\$1,147,975
Supplemental General Fund (08) <u>Excludes:</u> reimbursements, 460 repair of buildings, 700 property/equipment, 3300 community services, 4300 architectural & engineering services & transfers.	\$398,716	\$374,186
Adult Education Fund (10) <u>Excludes:</u> federal aid & 700 property/equipment.	\$0	\$0
Preschool-Aged At-Risk (4 Year Olds) Fund (11) <u>Excludes:</u> federal aid, reimbursements & 700 property/equipment.	\$0	\$0
At Risk (K-12) Fund (13) Excludes: federal aid, reimbursements & 700 property/equipment.	\$114,188	\$195,563
Bilingual Education Fund (14) <u>Excludes:</u> federal aid & 700 property/equipment.	\$0	\$0
Virtual Education Fund (15) Excludes: 700 property/equipment.	\$44,000	\$52,000
Driver Training Fund (18) <u>Excludes:</u> 700 property/equipment.	\$2,259	\$3,067
Extraordinary School Program Fund (22) Excludes 700 property/equipment.	\$0	\$0
Food Service Fund (24) <u>Excludes:</u> student receipts, adult receipts, federal aid & 700 property/equipment.	\$13,652	\$0





D0314 Brewster	2020-2021 Actuals	2021-2022 Actuals
Professional Development Fund (26) Excludes: federal aid & 700 property/equipment.	\$10,754	\$7,427
Parent Education Program Fund (28) Excludes federal aid and 700 property/equipment.	\$0	\$0
Summer School Fund (29) <u>Excludes:</u> federal aid, 700 property/equipment & 3300 community services.	\$0	\$0
Special Education Fund (30) <u>Excludes:</u> federal aid, 700 property/equipment & 3300 community services.	\$297,273	\$378,585
Career & Technical Education Fund (34) <u>Excludes:</u> federal aid, 700 property/equipment & 3300 community services.	\$0	\$0
Special Liability Expense Fund (42)	\$0	\$0
KPERS Special Retirement Contribution Fund (51)	\$154,859	\$160,900
Contingency Reserve Fund (53) <u>Excludes:</u> 460 repair of buildings, 700 property/equipment, 3300 community services & all transfers.	\$0	\$0
Activity Fund (56) Excludes all reimbursements and 700 property/equipment.	\$8,320	\$5,591
Total General Education Expenditures Sum of Funds 06-56 <u>May use higher of</u> : Total General Education Expenditures or ADA per Pupil for MOE.	\$2,206,255	\$2,325,294
Average Daily Attendance (ADA) Submitted to KIDS web application on EOYA collection.	117.18	115.55
Expenditure Per Pupil		
Total General Education Expenditures ÷ ADA <u>May use higher of:</u> Total General Education Expenditures or Expenditure per Pupil for MOE.	\$18,828	\$20,124

For more information, contact:

Sara (Barnes) McCullah Assistant Director School Finance (785) 296-4972 <u>smccullah@ksde.org</u>



Kansas State Department of Education 900 S.W. Jackson Street, Suite 356 Topeka, Kansas 66612-1212

(785) 296-3201

www.ksde.org

ITI F

(Revised 9-29-2023)


Maintenance of Effort

2023-2024 LOCAL CONSOLIDATED PLAN

The following are the USD's general education expenditures for Title I Maintenance of Effort. 2020-2021 expenditures are from the 2021-2022 USD budget and 2021-2022 expenditures are from the 2022-2023 USD budget.

D0315 Colby Public Schools	2020-2021 Actuals	2021-2022 Actuals
General Fund (06) <u>Excludes:</u> all federal revenue (except PL 874), reimbursements, 460 repair of buildings, 700 property/equipment, 3300 community services, 4300 architectural and engineering services, and transfers (except Special Reserve Fund).	\$5,053,115	\$4,830,812
Supplemental General Fund (08) <u>Excludes:</u> reimbursements, 460 repair of buildings, 700 property/equipment, 3300 community services, 4300 architectural & engineering services & transfers.	\$1,761,115	\$1,898,481
Adult Education Fund (10) Excludes: federal aid & 700 property/equipment.	\$0	\$0
Preschool-Aged At-Risk (4 Year Olds) Fund (11) <u>Excludes:</u> federal aid, reimbursements & 700 property/equipment.	\$16,588	\$28,393
At Risk (K-12) Fund (13) <u>Excludes:</u> federal aid, reimbursements & 700 property/equipment.	\$618,061	\$923,989
Bilingual Education Fund (14) <u>Excludes:</u> federal aid & 700 property/equipment.	\$61,629	\$75,436
Virtual Education Fund (15) Excludes: 700 property/equipment.	\$4,859	\$0
Driver Training Fund (18) <u>Excludes:</u> 700 property/equipment.	\$16,733	\$22,611
Extraordinary School Program Fund (22) Excludes 700 property/equipment.	\$0	\$0
Food Service Fund (24) <u>Excludes:</u> student receipts, adult receipts, federal aid & 700 property/equipment.	\$0	\$11,309





D0315 Colby Public Schools	2020-2021 Actuals	2021-2022 Actuals
Professional Development Fund (26) <u>Excludes:</u> federal aid & 700 property/equipment.	\$63,118	\$73,567
Parent Education Program Fund (28) Excludes federal aid and 700 property/equipment.	\$0	\$0
Summer School Fund (29) <u>Excludes:</u> federal aid, 700 property/equipment & 3300 community services.	\$0	\$0
Special Education Fund (30) <u>Excludes:</u> federal aid, 700 property/equipment & 3300 community services.	\$1,341,441	\$1,303,115
Career & Technical Education Fund (34) <u>Excludes:</u> federal aid, 700 property/equipment & 3300 community services.	\$334,692	\$321,997
Special Liability Expense Fund (42)	\$0	\$0
KPERS Special Retirement Contribution Fund (51)	\$775,069	\$856,455
Contingency Reserve Fund (53) <u>Excludes:</u> 460 repair of buildings, 700 property/equipment, 3300 community services & all transfers.	\$30,846	\$18,650
Activity Fund (56) Excludes all reimbursements and 700 property/equipment.	\$129,650	\$106,474
Total General Education Expenditures Sum of Funds 06-56 <u>May use higher of</u> : Total General Education Expenditures or ADA per Pupil for MOE.	\$10,206,916	\$10,471,289
Average Daily Attendance (ADA) Submitted to KIDS web application on EOYA collection.	877.75	876.57
Expenditure Per Pupil		
Total General Education Expenditures ÷ ADA <u>May use higher of</u> : Total General Education Expenditures or Expenditure per Pupil for MOE.	\$11,629	\$11,946

For more information, contact:

Sara (Barnes) McCullah Assistant Director School Finance (785) 296-4972 <u>smccullah@ksde.org</u>



Kansas State Department of Education 900 S.W. Jackson Street, Suite 356 Topeka, Kansas 66612-1212

(785) 296-3201

www.ksde.org

ITI F

(Revised 9-29-2023)

Maintenance of Effort

2023-2024 LOCAL CONSOLIDATED PLAN

The following are the USD's general education expenditures for Title I Maintenance of Effort. 2020-2021 expenditures are from the 2021-2022 USD budget and 2021-2022 expenditures are from the 2022-2023 USD budget.

D0316 Golden Plains	2020-2021 Actuals	2021-2022 Actuals
General Fund (06) <u>Excludes:</u> all federal revenue (except PL 874), reimbursements, 460 repair of buildings, 700 property/equipment, 3300 community services, 4300 architectural and engineering services, and transfers (except Special Reserve Fund).	\$1,501,379	\$1,442,145
Supplemental General Fund (08) <u>Excludes:</u> reimbursements, 460 repair of buildings, 700 property/equipment, 3300 community services, 4300 architectural & engineering services & transfers.	\$191,475	\$431,063
Adult Education Fund (10) <u>Excludes:</u> federal aid & 700 property/equipment.	\$0	\$0
Preschool-Aged At-Risk (4 Year Olds) Fund (11) <u>Excludes:</u> federal aid, reimbursements & 700 property/equipment.	\$8,877	\$12,844
At Risk (K-12) Fund (13) <u>Excludes:</u> federal aid, reimbursements & 700 property/equipment.	\$242,379	\$221,757
Bilingual Education Fund (14) <u>Excludes:</u> federal aid & 700 property/equipment.	\$26,150	\$2,255
Virtual Education Fund (15) Excludes: 700 property/equipment.	\$0	\$0
Driver Training Fund (18) <u>Excludes:</u> 700 property/equipment.	\$12,232	\$12,496
Extraordinary School Program Fund (22) Excludes 700 property/equipment.	\$0	\$0
Food Service Fund (24) <u>Excludes:</u> student receipts, adult receipts, federal aid & 700 property/equipment.	\$47,814	\$27,721





Maintenance of Effort

2023-2024 LOCAL CONSOLIDATED PLAN

D0316 Golden Plains	2020-2021 Actuals	2021-2022 Actuals
Professional Development Fund (26) Excludes: federal aid & 700 property/equipment.	\$3,493	\$11,939
Parent Education Program Fund (28) Excludes federal aid and 700 property/equipment.	\$0	\$0
Summer School Fund (29) <u>Excludes:</u> federal aid, 700 property/equipment & 3300 community services.	\$0	\$0
Special Education Fund (30) <u>Excludes:</u> federal aid, 700 property/equipment & 3300 community services.	\$486,830	\$429,891
Career & Technical Education Fund (34) <u>Excludes:</u> federal aid, 700 property/equipment & 3300 community services.	\$35,797	\$67,998
Special Liability Expense Fund (42)	\$0	\$0
KPERS Special Retirement Contribution Fund (51)	\$243,537	\$252,660
Contingency Reserve Fund (53) <u>Excludes:</u> 460 repair of buildings, 700 property/equipment, 3300 community services & all transfers.	\$28,833	\$15,874
Activity Fund (56) Excludes all reimbursements and 700 property/equipment.	\$13,145	\$11,508
Total General Education Expenditures Sum of Funds 06-56 <u>May use higher of</u> : Total General Education Expenditures or ADA per Pupil for MOE.	\$2,841,941	\$2,940,151
Average Daily Attendance (ADA) Submitted to KIDS web application on EOYA collection.	160.21	155.26
Expenditure Per Pupil		
Total General Education Expenditures ÷ ADA <u>May use higher of</u> : Total General Education Expenditures or Expenditure per Pupil for MOE.	\$17,738	\$18,937

For more information, contact:

Sara (Barnes) McCullah Assistant Director School Finance (785) 296-4972 <u>smccullah@ksde.org</u>



Kansas State Department of Education 900 S.W. Jackson Street, Suite 356 Topeka, Kansas 66612-1212

(785) 296-3201

www.ksde.org

ITI F

(Revised 9-29-2023)

Maintenance of Effort

2023-2024 LOCAL CONSOLIDATED PLAN

The following are the USD's general education expenditures for Title I Maintenance of Effort. 2020-2021 expenditures are from the 2021-2022 USD budget and 2021-2022 expenditures are from the 2022-2023 USD budget.

D0320 Wamego	2020-2021 Actuals	2021-2022 Actuals
General Fund (06) <u>Excludes:</u> all federal revenue (except PL 874), reimbursements, 460 repair of buildings, 700 property/equipment, 3300 community services, 4300 architectural and engineering services, and transfers (except Special Reserve Fund).	\$8,316,885	\$7,967,796
Supplemental General Fund (08) <u>Excludes:</u> reimbursements, 460 repair of buildings, 700 property/equipment, 3300 community services, 4300 architectural & engineering services & transfers.	\$1,479,868	\$1,918,578
Adult Education Fund (10) <u>Excludes:</u> federal aid & 700 property/equipment.	\$0	\$0
Preschool-Aged At-Risk (4 Year Olds) Fund (11) <u>Excludes:</u> federal aid, reimbursements & 700 property/equipment.	\$0	\$0
At Risk (K-12) Fund (13) <u>Excludes:</u> federal aid, reimbursements & 700 property/equipment.	\$567,555	\$952,691
Bilingual Education Fund (14) <u>Excludes:</u> federal aid & 700 property/equipment.	\$45,344	\$48,528
Virtual Education Fund (15) Excludes: 700 property/equipment.	\$65,658	\$74,144
Driver Training Fund (18) <u>Excludes:</u> 700 property/equipment.	\$411	\$14,476
Extraordinary School Program Fund (22) Excludes 700 property/equipment.	\$0	\$0
Food Service Fund (24) <u>Excludes:</u> student receipts, adult receipts, federal aid & 700 property/equipment.	\$0	\$0





D0320 Wamego	2020-2021 Actuals	2021-2022 Actuals
Professional Development Fund (26) Excludes: federal aid & 700 property/equipment.	\$53,591	\$60,264
Parent Education Program Fund (28) Excludes federal aid and 700 property/equipment.	\$48,392	\$51,718
Summer School Fund (29) <u>Excludes:</u> federal aid, 700 property/equipment & 3300 community services.	\$0	\$0
Special Education Fund (30) <u>Excludes:</u> federal aid, 700 property/equipment & 3300 community services.	\$2,463,666	\$2,386,323
Career & Technical Education Fund (34) <u>Excludes:</u> federal aid, 700 property/equipment & 3300 community services.	\$398,586	\$393,444
Special Liability Expense Fund (42)	\$0	\$0
KPERS Special Retirement Contribution Fund (51)	\$1,758,579	\$1,847,464
Contingency Reserve Fund (53) <u>Excludes:</u> 460 repair of buildings, 700 property/equipment, 3300 community services & all transfers.	\$28,762	\$0
Activity Fund (56) Excludes all reimbursements and 700 property/equipment.	\$180,974	\$196,158
Total General Education Expenditures Sum of Funds 06-56 <u>May use higher of</u> : Total General Education Expenditures or ADA per Pupil for MOE.	\$15,408,271	\$15,911,584
Average Daily Attendance (ADA) Submitted to KIDS web application on EOYA collection.	1,460.61	1,458.54
Expenditure Per Pupil		
Total General Education Expenditures ÷ ADA <u>May use higher of:</u> Total General Education Expenditures or Expenditure per Pupil for MOE.	\$10,549	\$10,909

For more information, contact:

Sara (Barnes) McCullah Assistant Director School Finance (785) 296-4972 <u>smccullah@ksde.org</u>



Kansas State Department of Education 900 S.W. Jackson Street, Suite 356 Topeka, Kansas 66612-1212

(785) 296-3201

www.ksde.org

ITI F

(Revised 9-29-2023)


Maintenance of Effort

2023-2024 LOCAL CONSOLIDATED PLAN

The following are the USD's general education expenditures for Title I Maintenance of Effort. 2020-2021 expenditures are from the 2021-2022 USD budget and 2021-2022 expenditures are from the 2022-2023 USD budget.

D0321 Kaw Valley	2020-2021 Actuals	2021-2022 Actuals
General Fund (06) <u>Excludes:</u> all federal revenue (except PL 874), reimbursements, 460 repair of buildings, 700 property/equipment, 3300 community services, 4300 architectural and engineering services, and transfers (except Special Reserve Fund).	\$5,838,025	\$5,763,798
Supplemental General Fund (08) <u>Excludes:</u> reimbursements, 460 repair of buildings, 700 property/equipment, 3300 community services, 4300 architectural & engineering services & transfers.	\$1,706,046	\$1,615,544
Adult Education Fund (10) <u>Excludes:</u> federal aid & 700 property/equipment.	\$0	\$0
Preschool-Aged At-Risk (4 Year Olds) Fund (11) <u>Excludes:</u> federal aid, reimbursements & 700 property/equipment.	\$11,000	\$11,000
At Risk (K-12) Fund (13) <u>Excludes:</u> federal aid, reimbursements & 700 property/equipment.	\$630,697	\$1,191,149
Bilingual Education Fund (14) <u>Excludes:</u> federal aid & 700 property/equipment.	\$0	\$0
Virtual Education Fund (15) Excludes: 700 property/equipment.	\$0	\$0
Driver Training Fund (18) <u>Excludes:</u> 700 property/equipment.	\$18,285	\$26,385
Extraordinary School Program Fund (22) Excludes 700 property/equipment.	\$0	\$0
Food Service Fund (24) <u>Excludes:</u> student receipts, adult receipts, federal aid & 700 property/equipment.	\$9,859	\$0





D0321 Kaw Valley	2020-2021 Actuals	2021-2022 Actuals
Professional Development Fund (26) Excludes: federal aid & 700 property/equipment.	\$12,805	\$0
Parent Education Program Fund (28) Excludes federal aid and 700 property/equipment.	\$50,420	\$48,361
Summer School Fund (29) <u>Excludes:</u> federal aid, 700 property/equipment & 3300 community services.	\$0	\$0
Special Education Fund (30) <u>Excludes:</u> federal aid, 700 property/equipment & 3300 community services.	\$2,848,064	\$2,781,675
Career & Technical Education Fund (34) <u>Excludes:</u> federal aid, 700 property/equipment & 3300 community services.	\$373,192	\$464,812
Special Liability Expense Fund (42)	\$0	\$0
KPERS Special Retirement Contribution Fund (51)	\$1,321,878	\$1,383,409
Contingency Reserve Fund (53) <u>Excludes:</u> 460 repair of buildings, 700 property/equipment, 3300 community services & all transfers.	\$229,000	\$0
Activity Fund (56) Excludes all reimbursements and 700 property/equipment.	\$64,589	\$78,652
Total General Education Expenditures Sum of Funds 06-56 <u>May use higher of</u> : Total General Education Expenditures or ADA per Pupil for MOE.	\$13,113,860	\$13,364,785
Average Daily Attendance (ADA) Submitted to KIDS web application on EOYA collection.	1,040.67	1,040.22
Expenditure Per Pupil		
Total General Education Expenditures ÷ ADA <u>May use higher of</u> : Total General Education Expenditures or Expenditure per Pupil for MOE.	\$12,601	\$12,848

For more information, contact:

Sara (Barnes) McCullah Assistant Director School Finance (785) 296-4972 <u>smccullah@ksde.org</u>



Kansas State Department of Education 900 S.W. Jackson Street, Suite 356 Topeka, Kansas 66612-1212

(785) 296-3201

www.ksde.org

ITI F

(Revised 9-29-2023)

Maintenance of Effort

2023-2024 LOCAL CONSOLIDATED PLAN

The following are the USD's general education expenditures for Title I Maintenance of Effort. 2020-2021 expenditures are from the 2021-2022 USD budget and 2021-2022 expenditures are from the 2022-2023 USD budget.

D0322 Onaga-Havensville-Wheaton	2020-2021 Actuals	2021-2022 Actuals
General Fund (06) <u>Excludes:</u> all federal revenue (except PL 874), reimbursements, 460 repair of buildings, 700 property/equipment, 3300 community services, 4300 architectural and engineering services, and transfers (except Special Reserve Fund).	\$2,328,945	\$2,369,551
Supplemental General Fund (08) <u>Excludes:</u> reimbursements, 460 repair of buildings, 700 property/equipment, 3300 community services, 4300 architectural & engineering services & transfers.	\$335,861	\$519,998
Adult Education Fund (10) <u>Excludes:</u> federal aid & 700 property/equipment.	\$0	\$0
Preschool-Aged At-Risk (4 Year Olds) Fund (11) <u>Excludes:</u> federal aid, reimbursements & 700 property/equipment.	\$31,170	\$37,764
At Risk (K-12) Fund (13) <u>Excludes:</u> federal aid, reimbursements & 700 property/equipment.	\$235,379	\$250,085
Bilingual Education Fund (14) <u>Excludes:</u> federal aid & 700 property/equipment.	\$0	\$0
Virtual Education Fund (15) <u>Excludes:</u> 700 property/equipment.	\$0	\$8,700
Driver Training Fund (18) <u>Excludes:</u> 700 property/equipment.	\$3,284	\$1,078
Extraordinary School Program Fund (22) Excludes 700 property/equipment.	\$0	\$0
Food Service Fund (24) <u>Excludes:</u> student receipts, adult receipts, federal aid & 700 property/equipment.	\$0	\$0





D0322 Onaga-Havensville-Wheaton	2020-2021 Actuals	2021-2022 Actuals
Professional Development Fund (26) <u>Excludes:</u> federal aid & 700 property/equipment.	\$6,868	\$6,575
Parent Education Program Fund (28) Excludes federal aid and 700 property/equipment.	\$0	\$0
Summer School Fund (29) <u>Excludes:</u> federal aid, 700 property/equipment & 3300 community services.	\$0	\$0
Special Education Fund (30) <u>Excludes:</u> federal aid, 700 property/equipment & 3300 community services.	\$391,577	\$375,074
Career & Technical Education Fund (34) <u>Excludes:</u> federal aid, 700 property/equipment & 3300 community services.	\$61,212	\$57,468
Special Liability Expense Fund (42)	\$0	\$0
KPERS Special Retirement Contribution Fund (51)	\$310,275	\$320,841
Contingency Reserve Fund (53) <u>Excludes:</u> 460 repair of buildings, 700 property/equipment, 3300 community services & all transfers.	\$0	\$0
Activity Fund (56) Excludes all reimbursements and 700 property/equipment.	\$0	\$28,415
Total General Education Expenditures Sum of Funds 06-56 <u>May use higher of</u> : Total General Education Expenditures or ADA per Pupil for MOE.	\$3,704,571	\$3,975,549
Average Daily Attendance (ADA) Submitted to KIDS web application on EOYA collection.	289.69	296.68
Expenditure Per Pupil		
Total General Education Expenditures ÷ ADA <u>May use higher of:</u> Total General Education Expenditures or Expenditure per Pupil for MOE.	\$12,788	\$13,400

For more information, contact:

Sara (Barnes) McCullah Assistant Director School Finance (785) 296-4972 smccullah@ksde.org



Kansas State Department of Education 900 S.W. Jackson Street, Suite 356 Topeka, Kansas 66612-1212

(785) 296-3201

www.ksde.org

ITI F

(Revised 9-29-2023)

Maintenance of Effort

2023-2024 LOCAL CONSOLIDATED PLAN

The following are the USD's general education expenditures for Title I Maintenance of Effort. 2020-2021 expenditures are from the 2021-2022 USD budget and 2021-2022 expenditures are from the 2022-2023 USD budget.

D0323 Rock Creek	2020-2021 Actuals	2021-2022 Actuals
General Fund (06) <u>Excludes:</u> all federal revenue (except PL 874), reimbursements, 460 repair of buildings, 700 property/equipment, 3300 community services, 4300 architectural and engineering services, and transfers (except Special Reserve Fund).	\$7,125,287	\$7,179,025
Supplemental General Fund (08) <u>Excludes:</u> reimbursements, 460 repair of buildings, 700 property/equipment, 3300 community services, 4300 architectural & engineering services & transfers.	\$1,085,427	\$1,431,280
Adult Education Fund (10) <u>Excludes:</u> federal aid & 700 property/equipment.	\$0	\$0
Preschool-Aged At-Risk (4 Year Olds) Fund (11) <u>Excludes:</u> federal aid, reimbursements & 700 property/equipment.	\$59,806	\$62,154
At Risk (K-12) Fund (13) <u>Excludes:</u> federal aid, reimbursements & 700 property/equipment.	\$457,266	\$547,294
Bilingual Education Fund (14) <u>Excludes:</u> federal aid & 700 property/equipment.	\$5,527	\$0
Virtual Education Fund (15) Excludes: 700 property/equipment.	\$0	\$17,500
Driver Training Fund (18) <u>Excludes:</u> 700 property/equipment.	\$0	\$0
Extraordinary School Program Fund (22) Excludes 700 property/equipment.	\$0	\$0
Food Service Fund (24) <u>Excludes:</u> student receipts, adult receipts, federal aid & 700 property/equipment.	\$0	\$0





D0323 Rock Creek	2020-2021 Actuals	2021-2022 Actuals
Professional Development Fund (26) Excludes: federal aid & 700 property/equipment.	\$45,883	\$93,845
Parent Education Program Fund (28) Excludes federal aid and 700 property/equipment.	\$59,238	\$58,997
Summer School Fund (29) <u>Excludes:</u> federal aid, 700 property/equipment & 3300 community services.	\$0	\$0
Special Education Fund (30) <u>Excludes:</u> federal aid, 700 property/equipment & 3300 community services.	\$1,721,157	\$1,723,021
Career & Technical Education Fund (34) <u>Excludes:</u> federal aid, 700 property/equipment & 3300 community services.	\$282,959	\$374,631
Special Liability Expense Fund (42)	\$0	\$0
KPERS Special Retirement Contribution Fund (51)	\$880,331	\$984,326
Contingency Reserve Fund (53) <u>Excludes:</u> 460 repair of buildings, 700 property/equipment, 3300 community services & all transfers.	\$18,114	\$35,735
Activity Fund (56) Excludes all reimbursements and 700 property/equipment.	\$0	\$57,000
Total General Education Expenditures Sum of Funds 06-56 <u>May use higher of</u> : Total General Education Expenditures or ADA per Pupil for MOE.	\$11,740,995	\$12,564,808
Average Daily Attendance (ADA) Submitted to KIDS web application on EOYA collection.	1,096.17	1,181.62
Expenditure Per Pupil		
Total General Education Expenditures ÷ ADA <u>May use higher of</u> : Total General Education Expenditures or Expenditure per Pupil for MOE.	\$10,711	\$10,634

For more information, contact:

Sara (Barnes) McCullah Assistant Director School Finance (785) 296-4972 <u>smccullah@ksde.org</u>



Kansas State Department of Education 900 S.W. Jackson Street, Suite 356 Topeka, Kansas 66612-1212

(785) 296-3201

www.ksde.org

ITI F

(Revised 9-29-2023)

Maintenance of Effort

2023-2024 LOCAL CONSOLIDATED PLAN

The following are the USD's general education expenditures for Title I Maintenance of Effort. 2020-2021 expenditures are from the 2021-2022 USD budget and 2021-2022 expenditures are from the 2022-2023 USD budget.

D0325 Phillipsburg	2020-2021 Actuals	2021-2022 Actuals
General Fund (06) <u>Excludes:</u> all federal revenue (except PL 874), reimbursements, 460 repair of buildings, 700 property/equipment, 3300 community services, 4300 architectural and engineering services, and transfers (except Special Reserve Fund).	\$3,691,988	\$3,493,838
Supplemental General Fund (08) <u>Excludes:</u> reimbursements, 460 repair of buildings, 700 property/equipment, 3300 community services, 4300 architectural & engineering services & transfers.	\$666,388	\$753,644
Adult Education Fund (10) <u>Excludes:</u> federal aid & 700 property/equipment.	\$0	\$0
Preschool-Aged At-Risk (4 Year Olds) Fund (11) <u>Excludes:</u> federal aid, reimbursements & 700 property/equipment.	\$0	\$0
At Risk (K-12) Fund (13) <u>Excludes:</u> federal aid, reimbursements & 700 property/equipment.	\$475,575	\$603,040
Bilingual Education Fund (14) <u>Excludes:</u> federal aid & 700 property/equipment.	\$0	\$0
Virtual Education Fund (15) <u>Excludes:</u> 700 property/equipment.	\$0	\$0
Driver Training Fund (18) <u>Excludes:</u> 700 property/equipment.	\$13,399	\$10,776
Extraordinary School Program Fund (22) Excludes 700 property/equipment.	\$0	\$0
Food Service Fund (24) <u>Excludes:</u> student receipts, adult receipts, federal aid & 700 property/equipment.	\$93,043	\$12,045





D0325 Phillipsburg	2020-2021 Actuals	2021-2022 Actuals
Professional Development Fund (26) Excludes: federal aid & 700 property/equipment.	\$85	\$128
Parent Education Program Fund (28) Excludes federal aid and 700 property/equipment.	\$0	\$0
Summer School Fund (29) <u>Excludes:</u> federal aid, 700 property/equipment & 3300 community services.	\$0	\$0
Special Education Fund (30) <u>Excludes:</u> federal aid, 700 property/equipment & 3300 community services.	\$1,244,316	\$1,262,425
Career & Technical Education Fund (34) <u>Excludes:</u> federal aid, 700 property/equipment & 3300 community services.	\$286,686	\$279,017
Special Liability Expense Fund (42)	\$0	\$0
KPERS Special Retirement Contribution Fund (51)	\$521,044	\$509,477
Contingency Reserve Fund (53) <u>Excludes:</u> 460 repair of buildings, 700 property/equipment, 3300 community services & all transfers.	\$12,056	\$0
Activity Fund (56) Excludes all reimbursements and 700 property/equipment.	\$30,388	\$101,762
Total General Education Expenditures Sum of Funds 06-56 <u>May use higher of</u> : Total General Education Expenditures or ADA per Pupil for MOE.	\$7,034,968	\$7,026,152
Average Daily Attendance (ADA) Submitted to KIDS web application on EOYA collection.	534.38	527.66
Expenditure Per Pupil		
Total General Education Expenditures ÷ ADA <u>May use higher of</u> : Total General Education Expenditures or Expenditure per Pupil for MOE.	\$13,165	\$13,316

For more information, contact:

Sara (Barnes) McCullah Assistant Director School Finance (785) 296-4972 <u>smccullah@ksde.org</u>



Kansas State Department of Education 900 S.W. Jackson Street, Suite 356 Topeka, Kansas 66612-1212

(785) 296-3201

www.ksde.org

Maintenance of Effort

2023-2024 LOCAL CONSOLIDATED PLAN

The following are the USD's general education expenditures for Title I Maintenance of Effort. 2020-2021 expenditures are from the 2021-2022 USD budget and 2021-2022 expenditures are from the 2022-2023 USD budget.

D0326 Logan	2020-2021 Actuals	2021-2022 Actuals
General Fund (06) <u>Excludes:</u> all federal revenue (except PL 874), reimbursements, 460 repair of buildings, 700 property/equipment, 3300 community services, 4300 architectural and engineering services, and transfers (except Special Reserve Fund).	\$1,282,000	\$1,229,198
Supplemental General Fund (08) <u>Excludes:</u> reimbursements, 460 repair of buildings, 700 property/equipment, 3300 community services, 4300 architectural & engineering services & transfers.	\$229,199	\$262,780
Adult Education Fund (10) <u>Excludes:</u> federal aid & 700 property/equipment.	\$0	\$0
Preschool-Aged At-Risk (4 Year Olds) Fund (11) <u>Excludes:</u> federal aid, reimbursements & 700 property/equipment.	\$30,584	\$35,222
At Risk (K-12) Fund (13) <u>Excludes:</u> federal aid, reimbursements & 700 property/equipment.	\$149,090	\$130,101
Bilingual Education Fund (14) <u>Excludes:</u> federal aid & 700 property/equipment.	\$0	\$0
Virtual Education Fund (15) Excludes: 700 property/equipment.	\$0	\$0
Driver Training Fund (18) <u>Excludes:</u> 700 property/equipment.	\$3,038	\$3,329
Extraordinary School Program Fund (22) Excludes 700 property/equipment.	\$0	\$0
Food Service Fund (24) <u>Excludes:</u> student receipts, adult receipts, federal aid & 700 property/equipment.	\$69,250	\$10,920





D0326 Logan	2020-2021 Actuals	2021-2022 Actuals
Professional Development Fund (26) <u>Excludes:</u> federal aid & 700 property/equipment.	\$3,286	\$8,150
Parent Education Program Fund (28) Excludes federal aid and 700 property/equipment.	\$0	\$0
Summer School Fund (29) <u>Excludes:</u> federal aid, 700 property/equipment & 3300 community services.	\$0	\$0
Special Education Fund (30) <u>Excludes:</u> federal aid, 700 property/equipment & 3300 community services.	\$257,248	\$283,775
Career & Technical Education Fund (34) <u>Excludes:</u> federal aid, 700 property/equipment & 3300 community services.	\$95,466	\$83,285
Special Liability Expense Fund (42)	\$0	\$0
KPERS Special Retirement Contribution Fund (51)	\$167,664	\$170,361
Contingency Reserve Fund (53) <u>Excludes:</u> 460 repair of buildings, 700 property/equipment, 3300 community services & all transfers.	\$18,202	\$0
Activity Fund (56) Excludes all reimbursements and 700 property/equipment.	\$19,000	\$36,485
Total General Education Expenditures Sum of Funds 06-56 <u>May use higher of</u> : Total General Education Expenditures or ADA per Pupil for MOE.	\$2,324,027	\$2,253,606
Average Daily Attendance (ADA) Submitted to KIDS web application on EOYA collection.	133.49	106.14
Expenditure Per Pupil		
Total General Education Expenditures ÷ ADA <u>May use higher of</u> : Total General Education Expenditures or Expenditure per Pupil for MOE.	\$17,410	\$21,232

For more information, contact:

Sara (Barnes) McCullah Assistant Director School Finance (785) 296-4972 <u>smccullah@ksde.org</u>



Kansas State Department of Education 900 S.W. Jackson Street, Suite 356 Topeka, Kansas 66612-1212

(785) 296-3201

www.ksde.org

ITI F

(Revised 9-29-2023)

Maintenance of Effort

2023-2024 LOCAL CONSOLIDATED PLAN

The following are the USD's general education expenditures for Title I Maintenance of Effort. 2020-2021 expenditures are from the 2021-2022 USD budget and 2021-2022 expenditures are from the 2022-2023 USD budget.

D0327 Ellsworth	2020-2021 Actuals	2021-2022 Actuals
General Fund (06) <u>Excludes:</u> all federal revenue (except PL 874), reimbursements, 460 repair of buildings, 700 property/equipment, 3300 community services, 4300 architectural and engineering services, and transfers (except Special Reserve Fund).	\$4,334,822	\$4,199,224
Supplemental General Fund (08) <u>Excludes:</u> reimbursements, 460 repair of buildings, 700 property/equipment, 3300 community services, 4300 architectural & engineering services & transfers.	\$929,893	\$983,976
Adult Education Fund (10) <u>Excludes:</u> federal aid & 700 property/equipment.	\$0	\$0
Preschool-Aged At-Risk (4 Year Olds) Fund (11) <u>Excludes:</u> federal aid, reimbursements & 700 property/equipment.	\$0	\$0
At Risk (K-12) Fund (13) <u>Excludes:</u> federal aid, reimbursements & 700 property/equipment.	\$248,293	\$385,721
Bilingual Education Fund (14) <u>Excludes:</u> federal aid & 700 property/equipment.	\$4,150	\$1,500
Virtual Education Fund (15) Excludes: 700 property/equipment.	\$0	\$0
Driver Training Fund (18) <u>Excludes:</u> 700 property/equipment.	\$2,528	\$2,556
Extraordinary School Program Fund (22) Excludes 700 property/equipment.	\$0	\$0
Food Service Fund (24) <u>Excludes:</u> student receipts, adult receipts, federal aid & 700 property/equipment.	\$19,064	\$0





D0327 Ellsworth	2020-2021 Actuals	2021-2022 Actuals
Professional Development Fund (26) Excludes: federal aid & 700 property/equipment.	\$10,400	\$14,818
Parent Education Program Fund (28) Excludes federal aid and 700 property/equipment.	\$0	\$0
Summer School Fund (29) <u>Excludes:</u> federal aid, 700 property/equipment & 3300 community services.	\$0	\$0
Special Education Fund (30) <u>Excludes:</u> federal aid, 700 property/equipment & 3300 community services.	\$1,145,415	\$1,085,448
Career & Technical Education Fund (34) <u>Excludes:</u> federal aid, 700 property/equipment & 3300 community services.	\$134,950	\$136,240
Special Liability Expense Fund (42)	\$0	\$0
KPERS Special Retirement Contribution Fund (51)	\$557,233	\$565,377
Contingency Reserve Fund (53) <u>Excludes:</u> 460 repair of buildings, 700 property/equipment, 3300 community services & all transfers.	\$19,978	\$22,000
Activity Fund (56) Excludes all reimbursements and 700 property/equipment.	\$141,794	\$222,680
Total General Education Expenditures Sum of Funds 06-56 <u>May use higher of</u> : Total General Education Expenditures or ADA per Pupil for MOE.	\$7,548,520	\$7,619,540
Average Daily Attendance (ADA) Submitted to KIDS web application on EOYA collection.	579.89	573.91
Expenditure Per Pupil		
Total General Education Expenditures ÷ ADA <u>May use higher of:</u> Total General Education Expenditures or Expenditure per Pupil for MOE.	\$13,017	\$13,277

For more information, contact:

Sara (Barnes) McCullah Assistant Director School Finance (785) 296-4972 <u>smccullah@ksde.org</u>



Kansas State Department of Education 900 S.W. Jackson Street, Suite 356 Topeka, Kansas 66612-1212

(785) 296-3201

www.ksde.org

ITI F

(Revised 9-29-2023)

Maintenance of Effort

2023-2024 LOCAL CONSOLIDATED PLAN

The following are the USD's general education expenditures for Title I Maintenance of Effort. 2020-2021 expenditures are from the 2021-2022 USD budget and 2021-2022 expenditures are from the 2022-2023 USD budget.

D0329 Mill Creek Valley	2020-2021 Actuals	2021-2022 Actuals
General Fund (06) <u>Excludes:</u> all federal revenue (except PL 874), reimbursements, 460 repair of buildings, 700 property/equipment, 3300 community services, 4300 architectural and engineering services, and transfers (except Special Reserve Fund).	\$3,146,919	\$3,233,517
Supplemental General Fund (08) <u>Excludes:</u> reimbursements, 460 repair of buildings, 700 property/equipment, 3300 community services, 4300 architectural & engineering services & transfers.	\$679,034	\$722,865
Adult Education Fund (10) Excludes: federal aid & 700 property/equipment.	\$0	\$0
Preschool-Aged At-Risk (4 Year Olds) Fund (11) <u>Excludes:</u> federal aid, reimbursements & 700 property/equipment.	\$43,751	\$8,905
At Risk (K-12) Fund (13) <u>Excludes:</u> federal aid, reimbursements & 700 property/equipment.	\$187,757	\$126,801
Bilingual Education Fund (14) <u>Excludes:</u> federal aid & 700 property/equipment.	\$0	\$0
Virtual Education Fund (15) Excludes: 700 property/equipment.	\$0	\$0
Driver Training Fund (18) <u>Excludes:</u> 700 property/equipment.	\$5,006	\$6,987
Extraordinary School Program Fund (22) Excludes 700 property/equipment.	\$14,318	\$13,955
Food Service Fund (24) <u>Excludes:</u> student receipts, adult receipts, federal aid & 700 property/equipment.	\$4,783	\$0





Maintenance of Effort

2023-2024 LOCAL CONSOLIDATED PLAN

D0329 Mill Creek Valley	2020-2021 Actuals	2021-2022 Actuals
Professional Development Fund (26) <u>Excludes:</u> federal aid & 700 property/equipment.	\$19,930	\$13,871
Parent Education Program Fund (28) Excludes federal aid and 700 property/equipment.	\$0	\$0
Summer School Fund (29) <u>Excludes:</u> federal aid, 700 property/equipment & 3300 community services.	\$0	\$0
Special Education Fund (30) <u>Excludes:</u> federal aid, 700 property/equipment & 3300 community services.	\$696,809	\$681,863
Career & Technical Education Fund (34) <u>Excludes:</u> federal aid, 700 property/equipment & 3300 community services.	\$280,504	\$308,081
Special Liability Expense Fund (42)	\$0	\$0
KPERS Special Retirement Contribution Fund (51)	\$430,347	\$433,603
Contingency Reserve Fund (53) <u>Excludes:</u> 460 repair of buildings, 700 property/equipment, 3300 community services & all transfers.	\$0	\$0
Activity Fund (56) Excludes all reimbursements and 700 property/equipment.	\$21,284	\$35,726
Total General Education Expenditures Sum of Funds 06-56 <u>May use higher of</u> : Total General Education Expenditures or ADA per Pupil for MOE.	\$5,530,442	\$5,586,174
Average Daily Attendance (ADA) Submitted to KIDS web application on EOYA collection.	391.41	364.78
Expenditure Per Pupil		
Total General Education Expenditures ÷ ADA <u>May use higher of</u> : Total General Education Expenditures or Expenditure per Pupil for MOE.	\$14,130	\$15,314

For more information, contact:

Sara (Barnes) McCullah Assistant Director School Finance (785) 296-4972 <u>smccullah@ksde.org</u>



Kansas State Department of Education 900 S.W. Jackson Street, Suite 356 Topeka, Kansas 66612-1212

(785) 296-3201

www.ksde.org

ITI F

(Revised 9-29-2023)

Maintenance of Effort

2023-2024 LOCAL CONSOLIDATED PLAN

The following are the USD's general education expenditures for Title I Maintenance of Effort. 2020-2021 expenditures are from the 2021-2022 USD budget and 2021-2022 expenditures are from the 2022-2023 USD budget.

D0330 Mission Valley	2020-2021 Actuals	2021-2022 Actuals
General Fund (06) <u>Excludes:</u> all federal revenue (except PL 874), reimbursements, 460 repair of buildings, 700 property/equipment, 3300 community services, 4300 architectural and engineering services, and transfers (except Special Reserve Fund).	\$2,580,143	\$2,856,576
Supplemental General Fund (08) <u>Excludes:</u> reimbursements, 460 repair of buildings, 700 property/equipment, 3300 community services, 4300 architectural & engineering services & transfers.	\$986,712	\$1,128,130
Adult Education Fund (10) <u>Excludes:</u> federal aid & 700 property/equipment.	\$0	\$0
Preschool-Aged At-Risk (4 Year Olds) Fund (11) <u>Excludes:</u> federal aid, reimbursements & 700 property/equipment.	\$0	\$40,395
At Risk (K-12) Fund (13) <u>Excludes:</u> federal aid, reimbursements & 700 property/equipment.	\$234,581	\$209,643
Bilingual Education Fund (14) <u>Excludes:</u> federal aid & 700 property/equipment.	\$0	\$0
Virtual Education Fund (15) Excludes: 700 property/equipment.	\$0	\$8,000
Driver Training Fund (18) <u>Excludes:</u> 700 property/equipment.	\$7,438	\$6,004
Extraordinary School Program Fund (22) Excludes 700 property/equipment.	\$0	\$0
Food Service Fund (24) <u>Excludes:</u> student receipts, adult receipts, federal aid & 700 property/equipment.	\$31,607	\$0





D0330 Mission Valley	2020-2021 Actuals	2021-2022 Actuals
Professional Development Fund (26) Excludes: federal aid & 700 property/equipment.	\$1,274	\$13,192
Parent Education Program Fund (28) Excludes federal aid and 700 property/equipment.	\$0	\$0
Summer School Fund (29) <u>Excludes:</u> federal aid, 700 property/equipment & 3300 community services.	\$0	\$0
Special Education Fund (30) <u>Excludes:</u> federal aid, 700 property/equipment & 3300 community services.	\$1,220,892	\$1,064,506
Career & Technical Education Fund (34) <u>Excludes:</u> federal aid, 700 property/equipment & 3300 community services.	\$333,676	\$375,378
Special Liability Expense Fund (42)	\$0	\$0
KPERS Special Retirement Contribution Fund (51)	\$553,897	\$587,330
Contingency Reserve Fund (53) <u>Excludes:</u> 460 repair of buildings, 700 property/equipment, 3300 community services & all transfers.	\$110,001	\$8,500
Activity Fund (56) Excludes all reimbursements and 700 property/equipment.	\$102,904	\$127,450
Total General Education Expenditures Sum of Funds 06-56 <u>May use higher of</u> : Total General Education Expenditures or ADA per Pupil for MOE.	\$6,163,125	\$6,425,104
Average Daily Attendance (ADA) Submitted to KIDS web application on EOYA collection.	409.09	414.36
Expenditure Per Pupil		
Total General Education Expenditures ÷ ADA <u>May use higher of:</u> Total General Education Expenditures or Expenditure per Pupil for MOE.	\$15,065	\$15,506

For more information, contact:

Sara (Barnes) McCullah Assistant Director School Finance (785) 296-4972 smccullah@ksde.org



Kansas State Department of Education 900 S.W. Jackson Street, Suite 356 Topeka, Kansas 66612-1212

(785) 296-3201

www.ksde.org

ITI F

(Revised 9-29-2023)

Maintenance of Effort

2023-2024 LOCAL CONSOLIDATED PLAN

The following are the USD's general education expenditures for Title I Maintenance of Effort. 2020-2021 expenditures are from the 2021-2022 USD budget and 2021-2022 expenditures are from the 2022-2023 USD budget.

D0331 Kingman-Norwich	2020-2021 Actuals	2021-2022 Actuals
General Fund (06) <u>Excludes:</u> all federal revenue (except PL 874), reimbursements, 460 repair of buildings, 700 property/equipment, 3300 community services, 4300 architectural and engineering services, and transfers (except Special Reserve Fund).	\$4,417,903	\$4,914,206
Supplemental General Fund (08) <u>Excludes:</u> reimbursements, 460 repair of buildings, 700 property/equipment, 3300 community services, 4300 architectural & engineering services & transfers.	\$1,972,312	\$1,909,788
Adult Education Fund (10) <u>Excludes:</u> federal aid & 700 property/equipment.	\$0	\$0
Preschool-Aged At-Risk (4 Year Olds) Fund (11) <u>Excludes:</u> federal aid, reimbursements & 700 property/equipment.	\$43,405	\$72,943
At Risk (K-12) Fund (13) <u>Excludes:</u> federal aid, reimbursements & 700 property/equipment.	\$1,100,037	\$698,923
Bilingual Education Fund (14) <u>Excludes:</u> federal aid & 700 property/equipment.	\$0	\$0
Virtual Education Fund (15) Excludes: 700 property/equipment.	\$158,253	\$162,760
Driver Training Fund (18) <u>Excludes:</u> 700 property/equipment.	\$17,892	\$8,144
Extraordinary School Program Fund (22) Excludes 700 property/equipment.	\$0	\$0
Food Service Fund (24) <u>Excludes:</u> student receipts, adult receipts, federal aid & 700 property/equipment.	\$0	\$0





Maintenance of Effort

2023-2024 LOCAL CONSOLIDATED PLAN

D0331 Kingman-Norwich	2020-2021 Actuals	2021-2022 Actuals
Professional Development Fund (26) Excludes: federal aid & 700 property/equipment.	\$6,287	\$13,177
Parent Education Program Fund (28) Excludes federal aid and 700 property/equipment.	\$0	\$0
Summer School Fund (29) <u>Excludes:</u> federal aid, 700 property/equipment & 3300 community services.	\$0	\$0
Special Education Fund (30) <u>Excludes:</u> federal aid, 700 property/equipment & 3300 community services.	\$1,639,802	\$1,694,570
Career & Technical Education Fund (34) <u>Excludes:</u> federal aid, 700 property/equipment & 3300 community services.	\$572,725	\$635,356
Special Liability Expense Fund (42)	\$0	\$0
KPERS Special Retirement Contribution Fund (51)	\$825,470	\$868,896
Contingency Reserve Fund (53) <u>Excludes:</u> 460 repair of buildings, 700 property/equipment, 3300 community services & all transfers.	\$0	\$0
Activity Fund (56) Excludes all reimbursements and 700 property/equipment.	\$45,975	\$75,936
Total General Education Expenditures Sum of Funds 06-56 <u>May use higher of</u> : Total General Education Expenditures or ADA per Pupil for MOE.	\$10,800,061	\$11,054,699
Average Daily Attendance (ADA) Submitted to KIDS web application on EOYA collection.	795.63	851.03
Expenditure Per Pupil		
Total General Education Expenditures ÷ ADA <u>May use higher of</u> : Total General Education Expenditures or Expenditure per Pupil for MOE.	\$13,574	\$12,990

For more information, contact:

Sara (Barnes) McCullah Assistant Director School Finance (785) 296-4972 <u>smccullah@ksde.org</u>



Kansas State Department of Education 900 S.W. Jackson Street, Suite 356 Topeka, Kansas 66612-1212

(785) 296-3201

www.ksde.org

ITI F

(Revised 9-29-2023)

Maintenance of Effort

2023-2024 LOCAL CONSOLIDATED PLAN

The following are the USD's general education expenditures for Title I Maintenance of Effort. 2020-2021 expenditures are from the 2021-2022 USD budget and 2021-2022 expenditures are from the 2022-2023 USD budget.

D0332 Cunningham	2020-2021 Actuals	2021-2022 Actuals
General Fund (06) <u>Excludes:</u> all federal revenue (except PL 874), reimbursements, 460 repair of buildings, 700 property/equipment, 3300 community services, 4300 architectural and engineering services, and transfers (except Special Reserve Fund).	\$1,546,187	\$1,499,565
Supplemental General Fund (08) <u>Excludes:</u> reimbursements, 460 repair of buildings, 700 property/equipment, 3300 community services, 4300 architectural & engineering services & transfers.	\$421,667	\$493,510
Adult Education Fund (10) <u>Excludes:</u> federal aid & 700 property/equipment.	\$0	\$0
Preschool-Aged At-Risk (4 Year Olds) Fund (11) <u>Excludes:</u> federal aid, reimbursements & 700 property/equipment.	\$9,138	\$9,412
At Risk (K-12) Fund (13) <u>Excludes:</u> federal aid, reimbursements & 700 property/equipment.	\$86,354	\$139,877
Bilingual Education Fund (14) <u>Excludes:</u> federal aid & 700 property/equipment.	\$0	\$0
Virtual Education Fund (15) Excludes: 700 property/equipment.	\$0	\$0
Driver Training Fund (18) <u>Excludes:</u> 700 property/equipment.	\$2,905	\$1,791
Extraordinary School Program Fund (22) Excludes 700 property/equipment.	\$0	\$0
Food Service Fund (24) <u>Excludes:</u> student receipts, adult receipts, federal aid & 700 property/equipment.	\$6,364	\$0





D0332 Cunningham	2020-2021 Actuals	2021-2022 Actuals
Professional Development Fund (26) Excludes: federal aid & 700 property/equipment.	\$1,111	\$6,844
Parent Education Program Fund (28) Excludes federal aid and 700 property/equipment.	\$0	\$0
Summer School Fund (29) <u>Excludes:</u> federal aid, 700 property/equipment & 3300 community services.	\$0	\$0
Special Education Fund (30) <u>Excludes:</u> federal aid, 700 property/equipment & 3300 community services.	\$338,340	\$389,056
Career & Technical Education Fund (34) <u>Excludes:</u> federal aid, 700 property/equipment & 3300 community services.	\$50,220	\$50,661
Special Liability Expense Fund (42)	\$0	\$0
KPERS Special Retirement Contribution Fund (51)	\$206,286	\$215,705
Contingency Reserve Fund (53) <u>Excludes:</u> 460 repair of buildings, 700 property/equipment, 3300 community services & all transfers.	\$0	\$0
Activity Fund (56) Excludes all reimbursements and 700 property/equipment.	\$22,381	\$72,853
Total General Education Expenditures Sum of Funds 06-56 <u>May use higher of</u> : Total General Education Expenditures or ADA per Pupil for MOE.	\$2,690,953	\$2,879,274
Average Daily Attendance (ADA) Submitted to KIDS web application on EOYA collection.	158.27	214.21
Expenditure Per Pupil		
Total General Education Expenditures ÷ ADA <u>May use higher of</u> : Total General Education Expenditures or Expenditure per Pupil for MOE.	\$17,002	\$13,441

For more information, contact:

Sara (Barnes) McCullah Assistant Director School Finance (785) 296-4972 <u>smccullah@ksde.org</u>



Kansas State Department of Education 900 S.W. Jackson Street, Suite 356 Topeka, Kansas 66612-1212

(785) 296-3201

www.ksde.org

ITI F

(Revised 9-29-2023)

Maintenance of Effort

2023-2024 LOCAL CONSOLIDATED PLAN

The following are the USD's general education expenditures for Title I Maintenance of Effort. 2020-2021 expenditures are from the 2021-2022 USD budget and 2021-2022 expenditures are from the 2022-2023 USD budget.

D0333 Concordia	2020-2021 Actuals	2021-2022 Actuals
General Fund (06) <u>Excludes:</u> all federal revenue (except PL 874), reimbursements, 460 repair of buildings, 700 property/equipment, 3300 community services, 4300 architectural and engineering services, and transfers (except Special Reserve Fund).	\$4,811,637	\$4,551,306
Supplemental General Fund (08) <u>Excludes:</u> reimbursements, 460 repair of buildings, 700 property/equipment, 3300 community services, 4300 architectural & engineering services & transfers.	\$2,358,018	\$2,514,190
Adult Education Fund (10) <u>Excludes:</u> federal aid & 700 property/equipment.	\$0	\$0
Preschool-Aged At-Risk (4 Year Olds) Fund (11) <u>Excludes:</u> federal aid, reimbursements & 700 property/equipment.	\$108,442	\$113,316
At Risk (K-12) Fund (13) <u>Excludes:</u> federal aid, reimbursements & 700 property/equipment.	\$994,046	\$1,311,500
Bilingual Education Fund (14) <u>Excludes:</u> federal aid & 700 property/equipment.	\$25,276	\$39,470
Virtual Education Fund (15) <u>Excludes:</u> 700 property/equipment.	\$0	\$0
Driver Training Fund (18) <u>Excludes:</u> 700 property/equipment.	\$13,555	\$26,329
Extraordinary School Program Fund (22) Excludes 700 property/equipment.	\$0	\$0
Food Service Fund (24) <u>Excludes:</u> student receipts, adult receipts, federal aid & 700 property/equipment.	\$0	\$0





D0333 Concordia	2020-2021 Actuals	2021-2022 Actuals
Professional Development Fund (26) Excludes: federal aid & 700 property/equipment.	\$20,907	\$71,767
Parent Education Program Fund (28) Excludes federal aid and 700 property/equipment.	\$154,049	\$156,204
Summer School Fund (29) <u>Excludes:</u> federal aid, 700 property/equipment & 3300 community services.	\$0	\$0
Special Education Fund (30) <u>Excludes:</u> federal aid, 700 property/equipment & 3300 community services.	\$1,821,425	\$1,804,940
Career & Technical Education Fund (34) <u>Excludes:</u> federal aid, 700 property/equipment & 3300 community services.	\$243,808	\$159,129
Special Liability Expense Fund (42)	\$0	\$0
KPERS Special Retirement Contribution Fund (51)	\$1,351,944	\$1,405,899
Contingency Reserve Fund (53) <u>Excludes:</u> 460 repair of buildings, 700 property/equipment, 3300 community services & all transfers.	\$25,110	\$0
Activity Fund (56) Excludes all reimbursements and 700 property/equipment.	\$199,961	\$205,045
Total General Education Expenditures Sum of Funds 06-56 <u>May use higher of</u> : Total General Education Expenditures or ADA per Pupil for MOE.	\$12,128,178	\$12,359,095
Average Daily Attendance (ADA) Submitted to KIDS web application on EOYA collection.	960.30	1,006.31
Expenditure Per Pupil		
Total General Education Expenditures ÷ ADA <u>May use higher of:</u> Total General Education Expenditures or Expenditure per Pupil for MOE.	\$12,630	\$12,282

For more information, contact:

Sara (Barnes) McCullah Assistant Director School Finance (785) 296-4972 <u>smccullah@ksde.org</u>



Kansas State Department of Education 900 S.W. Jackson Street, Suite 356 Topeka, Kansas 66612-1212

(785) 296-3201

www.ksde.org

ITI F

(Revised 9-29-2023)

Maintenance of Effort

2023-2024 LOCAL CONSOLIDATED PLAN

The following are the USD's general education expenditures for Title I Maintenance of Effort. 2020-2021 expenditures are from the 2021-2022 USD budget and 2021-2022 expenditures are from the 2022-2023 USD budget.

D0334 Southern Cloud	2020-2021 Actuals	2021-2022 Actuals
General Fund (06) <u>Excludes:</u> all federal revenue (except PL 874), reimbursements, 460 repair of buildings, 700 property/equipment, 3300 community services, 4300 architectural and engineering services, and transfers (except Special Reserve Fund).	\$1,540,397	\$1,466,606
Supplemental General Fund (08) <u>Excludes:</u> reimbursements, 460 repair of buildings, 700 property/equipment, 3300 community services, 4300 architectural & engineering services & transfers.	\$288,962	\$285,853
Adult Education Fund (10) <u>Excludes:</u> federal aid & 700 property/equipment.	\$0	\$0
Preschool-Aged At-Risk (4 Year Olds) Fund (11) <u>Excludes:</u> federal aid, reimbursements & 700 property/equipment.	\$0	\$0
At Risk (K-12) Fund (13) <u>Excludes:</u> federal aid, reimbursements & 700 property/equipment.	\$127,450	\$228,844
Bilingual Education Fund (14) <u>Excludes:</u> federal aid & 700 property/equipment.	\$0	\$0
Virtual Education Fund (15) Excludes: 700 property/equipment.	\$0	\$0
Driver Training Fund (18) <u>Excludes:</u> 700 property/equipment.	\$12,030	\$6,499
Extraordinary School Program Fund (22) Excludes 700 property/equipment.	\$0	\$0
Food Service Fund (24) <u>Excludes:</u> student receipts, adult receipts, federal aid & 700 property/equipment.	\$82,688	\$62,529





Maintenance of Effort

2023-2024 LOCAL CONSOLIDATED PLAN

D0334 Southern Cloud	2020-2021 Actuals	2021-2022 Actuals
Professional Development Fund (26) Excludes: federal aid & 700 property/equipment.	\$6,926	\$3,044
Parent Education Program Fund (28) Excludes federal aid and 700 property/equipment.	\$0	\$0
Summer School Fund (29) <u>Excludes:</u> federal aid, 700 property/equipment & 3300 community services.	\$0	\$0
Special Education Fund (30) <u>Excludes:</u> federal aid, 700 property/equipment & 3300 community services.	\$419,961	\$410,394
Career & Technical Education Fund (34) <u>Excludes:</u> federal aid, 700 property/equipment & 3300 community services.	\$31,743	\$33,546
Special Liability Expense Fund (42)	\$0	\$0
KPERS Special Retirement Contribution Fund (51)	\$250,366	\$269,233
Contingency Reserve Fund (53) <u>Excludes:</u> 460 repair of buildings, 700 property/equipment, 3300 community services & all transfers.	\$0	\$70,480
Activity Fund (56) Excludes all reimbursements and 700 property/equipment.	\$2,976	\$6,458
Total General Education Expenditures Sum of Funds 06-56 <u>May use higher of</u> : Total General Education Expenditures or ADA per Pupil for MOE.	\$2,763,499	\$2,843,486
Average Daily Attendance (ADA) Submitted to KIDS web application on EOYA collection.	150.10	164.36
Expenditure Per Pupil		
Total General Education Expenditures ÷ ADA <u>May use higher of</u> : Total General Education Expenditures or Expenditure per Pupil for MOE.	\$18,411	\$17,300

For more information, contact:

Sara (Barnes) McCullah Assistant Director School Finance (785) 296-4972 <u>smccullah@ksde.org</u>



Kansas State Department of Education 900 S.W. Jackson Street, Suite 356 Topeka, Kansas 66612-1212

(785) 296-3201

www.ksde.org

ITI F

(Revised 9-29-2023)

Maintenance of Effort

2023-2024 LOCAL CONSOLIDATED PLAN

The following are the USD's general education expenditures for Title I Maintenance of Effort. 2020-2021 expenditures are from the 2021-2022 USD budget and 2021-2022 expenditures are from the 2022-2023 USD budget.

D0335 North Jackson	2020-2021 Actuals	2021-2022 Actuals
General Fund (06) <u>Excludes:</u> all federal revenue (except PL 874), reimbursements, 460 repair of buildings, 700 property/equipment, 3300 community services, 4300 architectural and engineering services, and transfers (except Special Reserve Fund).	\$2,978,560	\$2,778,939
Supplemental General Fund (08) <u>Excludes:</u> reimbursements, 460 repair of buildings, 700 property/equipment, 3300 community services, 4300 architectural & engineering services & transfers.	\$339,985	\$642,247
Adult Education Fund (10) <u>Excludes:</u> federal aid & 700 property/equipment.	\$0	\$0
Preschool-Aged At-Risk (4 Year Olds) Fund (11) <u>Excludes:</u> federal aid, reimbursements & 700 property/equipment.	\$22,999	\$4,815
At Risk (K-12) Fund (13) Excludes: federal aid, reimbursements & 700 property/equipment.	\$367,887	\$368,412
Bilingual Education Fund (14) <u>Excludes:</u> federal aid & 700 property/equipment.	\$0	\$0
Virtual Education Fund (15) Excludes: 700 property/equipment.	\$35,246	\$0
Driver Training Fund (18) <u>Excludes:</u> 700 property/equipment.	\$5,689	\$5,450
Extraordinary School Program Fund (22) Excludes 700 property/equipment.	\$0	\$0
Food Service Fund (24) <u>Excludes:</u> student receipts, adult receipts, federal aid & 700 property/equipment.	\$0	\$0





Maintenance of Effort

2023-2024 LOCAL CONSOLIDATED PLAN

D0335 North Jackson	2020-2021 Actuals	2021-2022 Actuals
Professional Development Fund (26) Excludes: federal aid & 700 property/equipment.	\$14,527	\$26,844
Parent Education Program Fund (28) Excludes federal aid and 700 property/equipment.	\$0	\$0
Summer School Fund (29) <u>Excludes:</u> federal aid, 700 property/equipment & 3300 community services.	\$0	\$0
Special Education Fund (30) <u>Excludes:</u> federal aid, 700 property/equipment & 3300 community services.	\$620,894	\$446,028
Career & Technical Education Fund (34) <u>Excludes:</u> federal aid, 700 property/equipment & 3300 community services.	\$183,678	\$193,277
Special Liability Expense Fund (42)	\$0	\$0
KPERS Special Retirement Contribution Fund (51)	\$356,570	\$370,466
Contingency Reserve Fund (53) <u>Excludes:</u> 460 repair of buildings, 700 property/equipment, 3300 community services & all transfers.	\$0	\$0
Activity Fund (56) Excludes all reimbursements and 700 property/equipment.	\$10,600	\$89,191
Total General Education Expenditures Sum of Funds 06-56 <u>May use higher of</u> : Total General Education Expenditures or ADA per Pupil for MOE.	\$4,936,635	\$4,925,669
Average Daily Attendance (ADA) Submitted to KIDS web application on EOYA collection.	343.15	359.13
Expenditure Per Pupil		
Total General Education Expenditures ÷ ADA <u>May use higher of</u> : Total General Education Expenditures or Expenditure per Pupil for MOE.	\$14,386	\$13,716

For more information, contact:

Sara (Barnes) McCullah Assistant Director School Finance (785) 296-4972 <u>smccullah@ksde.org</u>



Kansas State Department of Education 900 S.W. Jackson Street, Suite 356 Topeka, Kansas 66612-1212

(785) 296-3201

www.ksde.org

Maintenance of Effort

2023-2024 LOCAL CONSOLIDATED PLAN

The following are the USD's general education expenditures for Title I Maintenance of Effort. 2020-2021 expenditures are from the 2021-2022 USD budget and 2021-2022 expenditures are from the 2022-2023 USD budget.

D0336 Holton	2020-2021 Actuals	2021-2022 Actuals
General Fund (06) <u>Excludes:</u> all federal revenue (except PL 874), reimbursements, 460 repair of buildings, 700 property/equipment, 3300 community services, 4300 architectural and engineering services, and transfers (except Special Reserve Fund).	\$6,074,241	\$5,424,489
Supplemental General Fund (08) <u>Excludes:</u> reimbursements, 460 repair of buildings, 700 property/equipment, 3300 community services, 4300 architectural & engineering services & transfers.	\$1,489,325	\$1,451,019
Adult Education Fund (10) <u>Excludes:</u> federal aid & 700 property/equipment.	\$0	\$0
Preschool-Aged At-Risk (4 Year Olds) Fund (11) <u>Excludes:</u> federal aid, reimbursements & 700 property/equipment.	\$298,108	\$215,429
At Risk (K-12) Fund (13) <u>Excludes:</u> federal aid, reimbursements & 700 property/equipment.	\$822,169	\$1,632,726
Bilingual Education Fund (14) <u>Excludes:</u> federal aid & 700 property/equipment.	\$65,000	\$21,486
Virtual Education Fund (15) Excludes: 700 property/equipment.	\$107,292	\$132,727
Driver Training Fund (18) <u>Excludes:</u> 700 property/equipment.	\$11,152	\$11,921
Extraordinary School Program Fund (22) Excludes 700 property/equipment.	\$0	\$0
Food Service Fund (24) <u>Excludes:</u> student receipts, adult receipts, federal aid & 700 property/equipment.	\$0	\$0





D0336 Holton	2020-2021 Actuals	2021-2022 Actuals
Professional Development Fund (26) Excludes: federal aid & 700 property/equipment.	\$72,945	\$77,734
Parent Education Program Fund (28) Excludes federal aid and 700 property/equipment.	\$18,000	\$19,500
Summer School Fund (29) <u>Excludes:</u> federal aid, 700 property/equipment & 3300 community services.	\$21,128	\$1,793
Special Education Fund (30) <u>Excludes:</u> federal aid, 700 property/equipment & 3300 community services.	\$1,321,549	\$1,260,511
Career & Technical Education Fund (34) <u>Excludes:</u> federal aid, 700 property/equipment & 3300 community services.	\$383,482	\$385,000
Special Liability Expense Fund (42)	\$0	\$0
KPERS Special Retirement Contribution Fund (51)	\$1,600,676	\$1,635,312
Contingency Reserve Fund (53) <u>Excludes:</u> 460 repair of buildings, 700 property/equipment, 3300 community services & all transfers.	\$0	\$0
Activity Fund (56) Excludes all reimbursements and 700 property/equipment.	\$84,174	\$170,423
Total General Education Expenditures Sum of Funds 06-56 <u>May use higher of</u> : Total General Education Expenditures or ADA per Pupil for MOE.	\$12,369,241	\$12,440,070
Average Daily Attendance (ADA) Submitted to KIDS web application on EOYA collection.	1,028.27	1,031.04
Expenditure Per Pupil		
Total General Education Expenditures ÷ ADA <u>May use higher of:</u> Total General Education Expenditures or Expenditure per Pupil for MOE.	\$12,029	\$12,066

For more information, contact:

Sara (Barnes) McCullah Assistant Director School Finance (785) 296-4972 <u>smccullah@ksde.org</u>



Kansas State Department of Education 900 S.W. Jackson Street, Suite 356 Topeka, Kansas 66612-1212

(785) 296-3201

www.ksde.org

ITI F

(Revised 9-29-2023)

Maintenance of Effort

2023-2024 LOCAL CONSOLIDATED PLAN

The following are the USD's general education expenditures for Title I Maintenance of Effort. 2020-2021 expenditures are from the 2021-2022 USD budget and 2021-2022 expenditures are from the 2022-2023 USD budget.

D0337 Royal Valley	2020-2021 Actuals	2021-2022 Actuals
General Fund (06) <u>Excludes:</u> all federal revenue (except PL 874), reimbursements, 460 repair of buildings, 700 property/equipment, 3300 community services, 4300 architectural and engineering services, and transfers (except Special Reserve Fund).	\$4,782,266	\$4,901,940
Supplemental General Fund (08) <u>Excludes:</u> reimbursements, 460 repair of buildings, 700 property/equipment, 3300 community services, 4300 architectural & engineering services & transfers.	\$1,471,887	\$1,584,550
Adult Education Fund (10) <u>Excludes:</u> federal aid & 700 property/equipment.	\$0	\$0
Preschool-Aged At-Risk (4 Year Olds) Fund (11) <u>Excludes:</u> federal aid, reimbursements & 700 property/equipment.	\$74,740	\$77,092
At Risk (K-12) Fund (13) <u>Excludes:</u> federal aid, reimbursements & 700 property/equipment.	\$943,996	\$976,457
Bilingual Education Fund (14) <u>Excludes:</u> federal aid & 700 property/equipment.	\$0	\$0
Virtual Education Fund (15) Excludes: 700 property/equipment.	\$0	\$14,350
Driver Training Fund (18) <u>Excludes:</u> 700 property/equipment.	\$9,152	\$13,639
Extraordinary School Program Fund (22) Excludes 700 property/equipment.	\$12,424	\$63,859
Food Service Fund (24) <u>Excludes:</u> student receipts, adult receipts, federal aid & 700 property/equipment.	\$0	\$0





D0337 Royal Valley	2020-2021 Actuals	2021-2022 Actuals
Professional Development Fund (26) Excludes: federal aid & 700 property/equipment.	\$20,105	\$26,547
Parent Education Program Fund (28) Excludes federal aid and 700 property/equipment.	\$49,156	\$60,354
Summer School Fund (29) <u>Excludes:</u> federal aid, 700 property/equipment & 3300 community services.	\$0	\$0
Special Education Fund (30) <u>Excludes:</u> federal aid, 700 property/equipment & 3300 community services.	\$1,163,661	\$1,199,406
Career & Technical Education Fund (34) <u>Excludes:</u> federal aid, 700 property/equipment & 3300 community services.	\$209,527	\$191,293
Special Liability Expense Fund (42)	\$0	\$0
KPERS Special Retirement Contribution Fund (51)	\$824,597	\$896,005
Contingency Reserve Fund (53) <u>Excludes:</u> 460 repair of buildings, 700 property/equipment, 3300 community services & all transfers.	\$70,000	\$0
Activity Fund (56) Excludes all reimbursements and 700 property/equipment.	\$89,005	\$311,566
Total General Education Expenditures Sum of Funds 06-56 <u>May use higher of</u> : Total General Education Expenditures or ADA per Pupil for MOE.	\$9,720,516	\$10,317,058
Average Daily Attendance (ADA) Submitted to KIDS web application on EOYA collection.	734.75	764.51
Expenditure Per Pupil		
Total General Education Expenditures ÷ ADA <u>May use higher of</u> : Total General Education Expenditures or Expenditure per Pupil for MOE.	\$13,230	\$13,495

For more information, contact:

Sara (Barnes) McCullah Assistant Director School Finance (785) 296-4972 <u>smccullah@ksde.org</u>



Kansas State Department of Education 900 S.W. Jackson Street, Suite 356 Topeka, Kansas 66612-1212

(785) 296-3201

www.ksde.org

ITI F

(Revised 9-29-2023)

Maintenance of Effort

2023-2024 LOCAL CONSOLIDATED PLAN

The following are the USD's general education expenditures for Title I Maintenance of Effort. 2020-2021 expenditures are from the 2021-2022 USD budget and 2021-2022 expenditures are from the 2022-2023 USD budget.

D0338 Valley Falls	2020-2021 Actuals	2021-2022 Actuals
General Fund (06) <u>Excludes:</u> all federal revenue (except PL 874), reimbursements, 460 repair of buildings, 700 property/equipment, 3300 community services, 4300 architectural and engineering services, and transfers (except Special Reserve Fund).	\$2,723,719	\$2,731,341
Supplemental General Fund (08) <u>Excludes:</u> reimbursements, 460 repair of buildings, 700 property/equipment, 3300 community services, 4300 architectural & engineering services & transfers.	\$621,277	\$710,449
Adult Education Fund (10) <u>Excludes:</u> federal aid & 700 property/equipment.	\$0	\$0
Preschool-Aged At-Risk (4 Year Olds) Fund (11) <u>Excludes:</u> federal aid, reimbursements & 700 property/equipment.	\$48,758	\$60,497
At Risk (K-12) Fund (13) <u>Excludes:</u> federal aid, reimbursements & 700 property/equipment.	\$231,456	\$264,459
Bilingual Education Fund (14) <u>Excludes:</u> federal aid & 700 property/equipment.	\$0	\$0
Virtual Education Fund (15) Excludes: 700 property/equipment.	\$0	\$0
Driver Training Fund (18) <u>Excludes:</u> 700 property/equipment.	\$8,754	\$6,221
Extraordinary School Program Fund (22) Excludes 700 property/equipment.	\$0	\$0
Food Service Fund (24) <u>Excludes:</u> student receipts, adult receipts, federal aid & 700 property/equipment.	\$3,425	\$0





D0338 Valley Falls	2020-2021 Actuals	2021-2022 Actuals
Professional Development Fund (26) Excludes: federal aid & 700 property/equipment.	\$41,926	\$38,369
Parent Education Program Fund (28) Excludes federal aid and 700 property/equipment.	\$0	\$0
Summer School Fund (29) <u>Excludes:</u> federal aid, 700 property/equipment & 3300 community services.	\$0	\$0
Special Education Fund (30) <u>Excludes:</u> federal aid, 700 property/equipment & 3300 community services.	\$809,867	\$805,088
Career & Technical Education Fund (34) <u>Excludes:</u> federal aid, 700 property/equipment & 3300 community services.	\$72,588	\$182,369
Special Liability Expense Fund (42)	\$0	\$0
KPERS Special Retirement Contribution Fund (51)	\$342,520	\$380,868
Contingency Reserve Fund (53) <u>Excludes:</u> 460 repair of buildings, 700 property/equipment, 3300 community services & all transfers.	\$13,054	\$28,994
Activity Fund (56) Excludes all reimbursements and 700 property/equipment.	\$42,640	\$0
Total General Education Expenditures Sum of Funds 06-56 <u>May use higher of</u> : Total General Education Expenditures or ADA per Pupil for MOE.	\$4,959,984	\$5,208,655
Average Daily Attendance (ADA) Submitted to KIDS web application on EOYA collection.	399.91	367.44
Expenditure Per Pupil		
Total General Education Expenditures ÷ ADA <u>May use higher of</u> : Total General Education Expenditures or Expenditure per Pupil for MOE.	\$12,403	\$14,176

For more information, contact:

Sara (Barnes) McCullah Assistant Director School Finance (785) 296-4972 <u>smccullah@ksde.org</u>



Kansas State Department of Education 900 S.W. Jackson Street, Suite 356 Topeka, Kansas 66612-1212

(785) 296-3201

www.ksde.org

ITI F

(Revised 9-29-2023)


Maintenance of Effort

2023-2024 LOCAL CONSOLIDATED PLAN

The following are the USD's general education expenditures for Title I Maintenance of Effort. 2020-2021 expenditures are from the 2021-2022 USD budget and 2021-2022 expenditures are from the 2022-2023 USD budget.

D0339 Jefferson County North	2020-2021 Actuals	2021-2022 Actuals
General Fund (06) <u>Excludes:</u> all federal revenue (except PL 874), reimbursements, 460 repair of buildings, 700 property/equipment, 3300 community services, 4300 architectural and engineering services, and transfers (except Special Reserve Fund).	\$3,300,625	\$3,318,268
Supplemental General Fund (08) <u>Excludes:</u> reimbursements, 460 repair of buildings, 700 property/equipment, 3300 community services, 4300 architectural & engineering services & transfers.	\$717,683	\$851,172
Adult Education Fund (10) <u>Excludes:</u> federal aid & 700 property/equipment.	\$0	\$0
Preschool-Aged At-Risk (4 Year Olds) Fund (11) <u>Excludes:</u> federal aid, reimbursements & 700 property/equipment.	\$57,328	\$43,704
At Risk (K-12) Fund (13) <u>Excludes:</u> federal aid, reimbursements & 700 property/equipment.	\$302,552	\$303,724
Bilingual Education Fund (14) <u>Excludes:</u> federal aid & 700 property/equipment.	\$0	\$0
Virtual Education Fund (15) Excludes: 700 property/equipment.	\$0	\$8,000
Driver Training Fund (18) <u>Excludes:</u> 700 property/equipment.	\$9,715	\$7,066
Extraordinary School Program Fund (22) Excludes 700 property/equipment.	\$13,299	\$13,046
Food Service Fund (24) <u>Excludes:</u> student receipts, adult receipts, federal aid & 700 property/equipment.	\$18,960	\$0





D0339 Jefferson County North	2020-2021 Actuals	2021-2022 Actuals
Professional Development Fund (26) <u>Excludes:</u> federal aid & 700 property/equipment.	\$20,182	\$8,707
Parent Education Program Fund (28) Excludes federal aid and 700 property/equipment.	\$6,000	\$6,000
Summer School Fund (29) <u>Excludes:</u> federal aid, 700 property/equipment & 3300 community services.	\$0	\$0
Special Education Fund (30) <u>Excludes:</u> federal aid, 700 property/equipment & 3300 community services.	\$918,719	\$966,611
Career & Technical Education Fund (34) <u>Excludes:</u> federal aid, 700 property/equipment & 3300 community services.	\$108,480	\$84,424
Special Liability Expense Fund (42)	\$0	\$0
KPERS Special Retirement Contribution Fund (51)	\$430,644	\$460,702
Contingency Reserve Fund (53) <u>Excludes:</u> 460 repair of buildings, 700 property/equipment, 3300 community services & all transfers.	\$0	\$0
Activity Fund (56) Excludes all reimbursements and 700 property/equipment.	\$20,691	\$22,852
Total General Education Expenditures Sum of Funds 06-56 <u>May use higher of</u> : Total General Education Expenditures or ADA per Pupil for MOE.	\$5,924,878	\$6,094,276
Average Daily Attendance (ADA) Submitted to KIDS web application on EOYA collection.	451.68	425.83
Expenditure Per Pupil		
Total General Education Expenditures ÷ ADA <u>May use higher of</u> : Total General Education Expenditures or Expenditure per Pupil for MOE.	\$13,117	\$14,312

For more information, contact:

Sara (Barnes) McCullah Assistant Director School Finance (785) 296-4972 <u>smccullah@ksde.org</u>



Kansas State Department of Education 900 S.W. Jackson Street, Suite 356 Topeka, Kansas 66612-1212

(785) 296-3201

www.ksde.org

ITI F

(Revised 9-29-2023)


Maintenance of Effort

2023-2024 LOCAL CONSOLIDATED PLAN

The following are the USD's general education expenditures for Title I Maintenance of Effort. 2020-2021 expenditures are from the 2021-2022 USD budget and 2021-2022 expenditures are from the 2022-2023 USD budget.

D0340 Jefferson West	2020-2021 Actuals	2021-2022 Actuals
General Fund (06) <u>Excludes:</u> all federal revenue (except PL 874), reimbursements, 460 repair of buildings, 700 property/equipment, 3300 community services, 4300 architectural and engineering services, and transfers (except Special Reserve Fund).	\$5,585,383	\$5,650,870
Supplemental General Fund (08) <u>Excludes:</u> reimbursements, 460 repair of buildings, 700 property/equipment, 3300 community services, 4300 architectural & engineering services & transfers.	\$1,106,170	\$1,326,742
Adult Education Fund (10) <u>Excludes:</u> federal aid & 700 property/equipment.	\$0	\$0
Preschool-Aged At-Risk (4 Year Olds) Fund (11) <u>Excludes:</u> federal aid, reimbursements & 700 property/equipment.	\$0	\$0
At Risk (K-12) Fund (13) <u>Excludes:</u> federal aid, reimbursements & 700 property/equipment.	\$700,177	\$564,560
Bilingual Education Fund (14) <u>Excludes:</u> federal aid & 700 property/equipment.	\$0	\$0
Virtual Education Fund (15) Excludes: 700 property/equipment.	\$0	\$25,000
Driver Training Fund (18) <u>Excludes:</u> 700 property/equipment.	\$15,885	\$21,355
Extraordinary School Program Fund (22) Excludes 700 property/equipment.	\$0	\$0
Food Service Fund (24) <u>Excludes:</u> student receipts, adult receipts, federal aid & 700 property/equipment.	\$0	\$0





D0340 Jefferson West	2020-2021 Actuals	2021-2022 Actuals
Professional Development Fund (26) Excludes: federal aid & 700 property/equipment.	\$12,922	\$1,970
Parent Education Program Fund (28) Excludes federal aid and 700 property/equipment.	\$0	\$0
Summer School Fund (29) <u>Excludes:</u> federal aid, 700 property/equipment & 3300 community services.	\$0	\$0
Special Education Fund (30) <u>Excludes:</u> federal aid, 700 property/equipment & 3300 community services.	\$1,726,005	\$1,627,334
Career & Technical Education Fund (34) <u>Excludes:</u> federal aid, 700 property/equipment & 3300 community services.	\$264,904	\$298,736
Special Liability Expense Fund (42)	\$0	\$0
KPERS Special Retirement Contribution Fund (51)	\$720,601	\$751,606
Contingency Reserve Fund (53) <u>Excludes:</u> 460 repair of buildings, 700 property/equipment, 3300 community services & all transfers.	\$0	\$0
Activity Fund (56) Excludes all reimbursements and 700 property/equipment.	\$70,312	\$48,398
Total General Education Expenditures Sum of Funds 06-56 <u>May use higher of</u> : Total General Education Expenditures or ADA per Pupil for MOE.	\$10,202,359	\$10,316,571
Average Daily Attendance (ADA) Submitted to KIDS web application on EOYA collection.	790.13	747.35
Expenditure Per Pupil		
Total General Education Expenditures ÷ ADA <u>May use higher of:</u> Total General Education Expenditures or Expenditure per Pupil for MOE.	\$12,912	\$13,804

For more information, contact:

Sara (Barnes) McCullah Assistant Director School Finance (785) 296-4972 <u>smccullah@ksde.org</u>



Kansas State Department of Education 900 S.W. Jackson Street, Suite 356 Topeka, Kansas 66612-1212

(785) 296-3201

www.ksde.org

ITI F

(Revised 9-29-2023)

Maintenance of Effort

2023-2024 LOCAL CONSOLIDATED PLAN

The following are the USD's general education expenditures for Title I Maintenance of Effort. 2020-2021 expenditures are from the 2021-2022 USD budget and 2021-2022 expenditures are from the 2022-2023 USD budget.

D0341 Oskaloosa Public Schools	2020-2021 Actuals	2021-2022 Actuals
General Fund (06) <u>Excludes:</u> all federal revenue (except PL 874), reimbursements, 460 repair of buildings, 700 property/equipment, 3300 community services, 4300 architectural and engineering services, and transfers (except Special Reserve Fund).	\$4,475,738	\$3,985,177
Supplemental General Fund (08) <u>Excludes:</u> reimbursements, 460 repair of buildings, 700 property/equipment, 3300 community services, 4300 architectural & engineering services & transfers.	\$207,453	\$747,114
Adult Education Fund (10) <u>Excludes:</u> federal aid & 700 property/equipment.	\$0	\$0
Preschool-Aged At-Risk (4 Year Olds) Fund (11) <u>Excludes:</u> federal aid, reimbursements & 700 property/equipment.	\$100,161	\$96,640
At Risk (K-12) Fund (13) <u>Excludes:</u> federal aid, reimbursements & 700 property/equipment.	\$865,517	\$898,699
Bilingual Education Fund (14) <u>Excludes:</u> federal aid & 700 property/equipment.	\$0	\$0
Virtual Education Fund (15) <u>Excludes:</u> 700 property/equipment.	\$0	\$0
Driver Training Fund (18) <u>Excludes:</u> 700 property/equipment.	\$13,900	\$6,477
Extraordinary School Program Fund (22) Excludes 700 property/equipment.	\$0	\$0
Food Service Fund (24) <u>Excludes:</u> student receipts, adult receipts, federal aid & 700 property/equipment.	\$125,447	\$68,870





D0341 Oskaloosa Public Schools	2020-2021 Actuals	2021-2022 Actuals
Professional Development Fund (26) Excludes: federal aid & 700 property/equipment.	\$14,581	\$20,311
Parent Education Program Fund (28) Excludes federal aid and 700 property/equipment.	\$0	\$0
Summer School Fund (29) <u>Excludes:</u> federal aid, 700 property/equipment & 3300 community services.	\$0	\$0
Special Education Fund (30) <u>Excludes:</u> federal aid, 700 property/equipment & 3300 community services.	\$1,389,400	\$1,391,519
Career & Technical Education Fund (34) <u>Excludes:</u> federal aid, 700 property/equipment & 3300 community services.	\$87,531	\$97,605
Special Liability Expense Fund (42)	\$0	\$0
KPERS Special Retirement Contribution Fund (51)	\$597,769	\$612,893
Contingency Reserve Fund (53) <u>Excludes:</u> 460 repair of buildings, 700 property/equipment, 3300 community services & all transfers.	\$92,374	\$39,885
Activity Fund (56) Excludes all reimbursements and 700 property/equipment.	\$36,925	\$0
Total General Education Expenditures Sum of Funds 06-56 <u>May use higher of</u> : Total General Education Expenditures or ADA per Pupil for MOE.	\$8,006,796	\$7,965,190
Average Daily Attendance (ADA) Submitted to KIDS web application on EOYA collection.	517.61	550.25
Expenditure Per Pupil		
Total General Education Expenditures ÷ ADA <u>May use higher of</u> : Total General Education Expenditures or Expenditure per Pupil for MOE.	\$15,469	\$14,476

For more information, contact:

Sara (Barnes) McCullah Assistant Director School Finance (785) 296-4972 <u>smccullah@ksde.org</u>



Kansas State Department of Education 900 S.W. Jackson Street, Suite 356 Topeka, Kansas 66612-1212

(785) 296-3201

www.ksde.org

ITI F

(Revised 9-29-2023)

Maintenance of Effort

2023-2024 LOCAL CONSOLIDATED PLAN

The following are the USD's general education expenditures for Title I Maintenance of Effort. 2020-2021 expenditures are from the 2021-2022 USD budget and 2021-2022 expenditures are from the 2022-2023 USD budget.

D0342 Mclouth	2020-2021 Actuals	2021-2022 Actuals
General Fund (06) <u>Excludes:</u> all federal revenue (except PL 874), reimbursements, 460 repair of buildings, 700 property/equipment, 3300 community services, 4300 architectural and engineering services, and transfers (except Special Reserve Fund).	\$3,070,947	\$3,110,500
Supplemental General Fund (08) <u>Excludes:</u> reimbursements, 460 repair of buildings, 700 property/equipment, 3300 community services, 4300 architectural & engineering services & transfers.	\$1,019,232	\$978,549
Adult Education Fund (10) <u>Excludes:</u> federal aid & 700 property/equipment.	\$0	\$0
Preschool-Aged At-Risk (4 Year Olds) Fund (11) Excludes: federal aid, reimbursements & 700 property/equipment.	\$64,231	\$86,714
At Risk (K-12) Fund (13) Excludes: federal aid, reimbursements & 700 property/equipment.	\$307,498	\$339,704
Bilingual Education Fund (14) <u>Excludes:</u> federal aid & 700 property/equipment.	\$0	\$0
Virtual Education Fund (15) Excludes: 700 property/equipment.	\$0	\$4,000
Driver Training Fund (18) <u>Excludes:</u> 700 property/equipment.	\$8,157	\$3,093
Extraordinary School Program Fund (22) Excludes 700 property/equipment.	\$0	\$0
Food Service Fund (24) <u>Excludes:</u> student receipts, adult receipts, federal aid & 700 property/equipment.	\$27,143	\$0





D0342 Mclouth	2020-2021 Actuals	2021-2022 Actuals
Professional Development Fund (26) Excludes: federal aid & 700 property/equipment.	\$208	\$4,808
Parent Education Program Fund (28) Excludes federal aid and 700 property/equipment.	\$0	\$0
Summer School Fund (29) <u>Excludes:</u> federal aid, 700 property/equipment & 3300 community services.	\$0	\$0
Special Education Fund (30) <u>Excludes:</u> federal aid, 700 property/equipment & 3300 community services.	\$1,052,427	\$1,042,476
Career & Technical Education Fund (34) <u>Excludes:</u> federal aid, 700 property/equipment & 3300 community services.	\$132,126	\$174,715
Special Liability Expense Fund (42)	\$0	\$0
KPERS Special Retirement Contribution Fund (51)	\$418,309	\$464,544
Contingency Reserve Fund (53) <u>Excludes:</u> 460 repair of buildings, 700 property/equipment, 3300 community services & all transfers.	\$0	\$0
Activity Fund (56) Excludes all reimbursements and 700 property/equipment.	\$12,589	\$18,780
Total General Education Expenditures Sum of Funds 06-56 <u>May use higher of</u> : Total General Education Expenditures or ADA per Pupil for MOE.	\$6,112,867	\$6,227,883
Average Daily Attendance (ADA) Submitted to KIDS web application on EOYA collection.	421.47	407.39
Expenditure Per Pupil		
Total General Education Expenditures ÷ ADA <u>May use higher of</u> : Total General Education Expenditures or Expenditure per Pupil for MOE.	\$14,504	\$15,287

For more information, contact:

Sara (Barnes) McCullah Assistant Director School Finance (785) 296-4972 <u>smccullah@ksde.org</u>



Kansas State Department of Education 900 S.W. Jackson Street, Suite 356 Topeka, Kansas 66612-1212

(785) 296-3201

www.ksde.org

ITI F

(Revised 9-29-2023)

Maintenance of Effort

2023-2024 LOCAL CONSOLIDATED PLAN

The following are the USD's general education expenditures for Title I Maintenance of Effort. 2020-2021 expenditures are from the 2021-2022 USD budget and 2021-2022 expenditures are from the 2022-2023 USD budget.

D0343 Perry Public Schools	2020-2021 Actuals	2021-2022 Actuals
General Fund (06) <u>Excludes:</u> all federal revenue (except PL 874), reimbursements, 460 repair of buildings, 700 property/equipment, 3300 community services, 4300 architectural and engineering services, and transfers (except Special Reserve Fund).	\$4,461,764	\$4,898,158
Supplemental General Fund (08) <u>Excludes:</u> reimbursements, 460 repair of buildings, 700 property/equipment, 3300 community services, 4300 architectural & engineering services & transfers.	\$1,212,495	\$1,184,185
Adult Education Fund (10) <u>Excludes:</u> federal aid & 700 property/equipment.	\$0	\$0
Preschool-Aged At-Risk (4 Year Olds) Fund (11) <u>Excludes:</u> federal aid, reimbursements & 700 property/equipment.	\$72,705	\$67,829
At Risk (K-12) Fund (13) <u>Excludes:</u> federal aid, reimbursements & 700 property/equipment.	\$406,505	\$606,600
Bilingual Education Fund (14) <u>Excludes:</u> federal aid & 700 property/equipment.	\$0	\$778
Virtual Education Fund (15) Excludes: 700 property/equipment.	\$0	\$0
Driver Training Fund (18) <u>Excludes:</u> 700 property/equipment.	\$6,302	\$6,249
Extraordinary School Program Fund (22) Excludes 700 property/equipment.	\$0	\$0
Food Service Fund (24) <u>Excludes:</u> student receipts, adult receipts, federal aid & 700 property/equipment.	\$86,715	\$0





D0343 Perry Public Schools	2020-2021 Actuals	2021-2022 Actuals
Professional Development Fund (26) Excludes: federal aid & 700 property/equipment.	\$10,989	\$16,722
Parent Education Program Fund (28) Excludes federal aid and 700 property/equipment.	\$0	\$0
Summer School Fund (29) <u>Excludes:</u> federal aid, 700 property/equipment & 3300 community services.	\$0	\$0
Special Education Fund (30) <u>Excludes:</u> federal aid, 700 property/equipment & 3300 community services.	\$1,453,839	\$1,431,372
Career & Technical Education Fund (34) <u>Excludes:</u> federal aid, 700 property/equipment & 3300 community services.	\$205,000	\$79,679
Special Liability Expense Fund (42)	\$0	\$0
KPERS Special Retirement Contribution Fund (51)	\$649,901	\$681,694
Contingency Reserve Fund (53) <u>Excludes:</u> 460 repair of buildings, 700 property/equipment, 3300 community services & all transfers.	\$0	\$0
Activity Fund (56) Excludes all reimbursements and 700 property/equipment.	\$171,313	\$196,588
Total General Education Expenditures Sum of Funds 06-56 <u>May use higher of</u> : Total General Education Expenditures or ADA per Pupil for MOE.	\$8,737,528	\$9,169,854
Average Daily Attendance (ADA) Submitted to KIDS web application on EOYA collection.	725.01	697.91
Expenditure Per Pupil		
Total General Education Expenditures ÷ ADA <u>May use higher of</u> : Total General Education Expenditures or Expenditure per Pupil for MOE.	\$12,052	\$13,139

For more information, contact:

Sara (Barnes) McCullah Assistant Director School Finance (785) 296-4972 <u>smccullah@ksde.org</u>



Kansas State Department of Education 900 S.W. Jackson Street, Suite 356 Topeka, Kansas 66612-1212

(785) 296-3201

www.ksde.org

ITI F

(Revised 9-29-2023)

Maintenance of Effort

2023-2024 LOCAL CONSOLIDATED PLAN

The following are the USD's general education expenditures for Title I Maintenance of Effort. 2020-2021 expenditures are from the 2021-2022 USD budget and 2021-2022 expenditures are from the 2022-2023 USD budget.

D0344 Pleasanton	2020-2021 Actuals	2021-2022 Actuals
General Fund (06) <u>Excludes:</u> all federal revenue (except PL 874), reimbursements, 460 repair of buildings, 700 property/equipment, 3300 community services, 4300 architectural and engineering services, and transfers (except Special Reserve Fund).	\$2,033,723	\$2,158,220
Supplemental General Fund (08) <u>Excludes:</u> reimbursements, 460 repair of buildings, 700 property/equipment, 3300 community services, 4300 architectural & engineering services & transfers.	\$607,296	\$431,501
Adult Education Fund (10) <u>Excludes:</u> federal aid & 700 property/equipment.	\$0	\$0
Preschool-Aged At-Risk (4 Year Olds) Fund (11) <u>Excludes:</u> federal aid, reimbursements & 700 property/equipment.	\$46,000	\$46,000
At Risk (K-12) Fund (13) <u>Excludes:</u> federal aid, reimbursements & 700 property/equipment.	\$475,107	\$615,107
Bilingual Education Fund (14) <u>Excludes:</u> federal aid & 700 property/equipment.	\$0	\$0
Virtual Education Fund (15) Excludes: 700 property/equipment.	\$0	\$0
Driver Training Fund (18) <u>Excludes:</u> 700 property/equipment.	\$1,943	\$11,028
Extraordinary School Program Fund (22) Excludes 700 property/equipment.	\$0	\$0
Food Service Fund (24) <u>Excludes:</u> student receipts, adult receipts, federal aid & 700 property/equipment.	\$170,010	\$213,418





D0344 Pleasanton	2020-2021 Actuals	2021-2022 Actuals
Professional Development Fund (26) Excludes: federal aid & 700 property/equipment.	\$103	\$25
Parent Education Program Fund (28) Excludes federal aid and 700 property/equipment.	\$0	\$0
Summer School Fund (29) <u>Excludes:</u> federal aid, 700 property/equipment & 3300 community services.	\$0	\$0
Special Education Fund (30) <u>Excludes:</u> federal aid, 700 property/equipment & 3300 community services.	\$601,687	\$564,929
Career & Technical Education Fund (34) <u>Excludes:</u> federal aid, 700 property/equipment & 3300 community services.	\$65,000	\$65,000
Special Liability Expense Fund (42)	\$0	\$0
KPERS Special Retirement Contribution Fund (51)	\$354,374	\$377,302
Contingency Reserve Fund (53) <u>Excludes:</u> 460 repair of buildings, 700 property/equipment, 3300 community services & all transfers.	\$0	\$0
Activity Fund (56) Excludes all reimbursements and 700 property/equipment.	\$10,795	\$12,982
Total General Education Expenditures Sum of Funds 06-56 <u>May use higher of</u> : Total General Education Expenditures or ADA per Pupil for MOE.	\$4,366,038	\$4,495,512
Average Daily Attendance (ADA) Submitted to KIDS web application on EOYA collection.	233.89	316.79
Expenditure Per Pupil		
Total General Education Expenditures ÷ ADA <u>May use higher of:</u> Total General Education Expenditures or Expenditure per Pupil for MOE.	\$18,667	\$14,191

For more information, contact:

Sara (Barnes) McCullah Assistant Director School Finance (785) 296-4972 <u>smccullah@ksde.org</u>



Kansas State Department of Education 900 S.W. Jackson Street, Suite 356 Topeka, Kansas 66612-1212

(785) 296-3201

www.ksde.org

ITI F

(Revised 9-29-2023)

Maintenance of Effort

2023-2024 LOCAL CONSOLIDATED PLAN

The following are the USD's general education expenditures for Title I Maintenance of Effort. 2020-2021 expenditures are from the 2021-2022 USD budget and 2021-2022 expenditures are from the 2022-2023 USD budget.

D0345 Seaman	2020-2021 Actuals	2021-2022 Actuals
General Fund (06) <u>Excludes:</u> all federal revenue (except PL 874), reimbursements, 460 repair of buildings, 700 property/equipment, 3300 community services, 4300 architectural and engineering services, and transfers (except Special Reserve Fund).	\$19,280,713	\$19,477,594
Supplemental General Fund (08) <u>Excludes:</u> reimbursements, 460 repair of buildings, 700 property/equipment, 3300 community services, 4300 architectural & engineering services & transfers.	\$4,721,734	\$5,735,722
Adult Education Fund (10) <u>Excludes:</u> federal aid & 700 property/equipment.	\$0	\$0
Preschool-Aged At-Risk (4 Year Olds) Fund (11) <u>Excludes:</u> federal aid, reimbursements & 700 property/equipment.	\$103,804	\$110,000
At Risk (K-12) Fund (13) <u>Excludes:</u> federal aid, reimbursements & 700 property/equipment.	\$2,293,472	\$2,262,511
Bilingual Education Fund (14) <u>Excludes:</u> federal aid & 700 property/equipment.	\$7,900	\$8,000
Virtual Education Fund (15) Excludes: 700 property/equipment.	\$0	\$0
Driver Training Fund (18) <u>Excludes:</u> 700 property/equipment.	\$18,864	\$25,323
Extraordinary School Program Fund (22) Excludes 700 property/equipment.	\$0	\$0
Food Service Fund (24) <u>Excludes:</u> student receipts, adult receipts, federal aid & 700 property/equipment.	\$0	\$0





D0345 Seaman	2020-2021 Actuals	2021-2022 Actuals
Professional Development Fund (26) Excludes: federal aid & 700 property/equipment.	\$26,016	\$11,573
Parent Education Program Fund (28) Excludes federal aid and 700 property/equipment.	\$42,000	\$33,000
Summer School Fund (29) <u>Excludes:</u> federal aid, 700 property/equipment & 3300 community services.	\$7,285	\$6,230
Special Education Fund (30) <u>Excludes:</u> federal aid, 700 property/equipment & 3300 community services.	\$7,024,127	\$7,277,881
Career & Technical Education Fund (34) <u>Excludes:</u> federal aid, 700 property/equipment & 3300 community services.	\$450,436	\$470,857
Special Liability Expense Fund (42)	\$0	\$0
KPERS Special Retirement Contribution Fund (51)	\$3,936,184	\$4,099,691
Contingency Reserve Fund (53) <u>Excludes:</u> 460 repair of buildings, 700 property/equipment, 3300 community services & all transfers.	\$81,426	\$26,731
Activity Fund (56) Excludes all reimbursements and 700 property/equipment.	\$15,061	\$0
Total General Education Expenditures Sum of Funds 06-56 <u>May use higher of</u> : Total General Education Expenditures or ADA per Pupil for MOE.	\$38,009,022	\$39,545,113
Average Daily Attendance (ADA) Submitted to KIDS web application on EOYA collection.	3,767.68	3,573.35
Expenditure Per Pupil		
Total General Education Expenditures ÷ ADA <u>May use higher of:</u> Total General Education Expenditures or Expenditure per Pupil for MOE.	\$10,088	\$11,067

For more information, contact:

Sara (Barnes) McCullah Assistant Director School Finance (785) 296-4972 <u>smccullah@ksde.org</u>



Kansas State Department of Education 900 S.W. Jackson Street, Suite 356 Topeka, Kansas 66612-1212

(785) 296-3201

www.ksde.org

ITI F

(Revised 9-29-2023)

Maintenance of Effort

2023-2024 LOCAL CONSOLIDATED PLAN

The following are the USD's general education expenditures for Title I Maintenance of Effort. 2020-2021 expenditures are from the 2021-2022 USD budget and 2021-2022 expenditures are from the 2022-2023 USD budget.

D0346 Jayhawk	2020-2021 Actuals	2021-2022 Actuals
General Fund (06) <u>Excludes:</u> all federal revenue (except PL 874), reimbursements, 460 repair of buildings, 700 property/equipment, 3300 community services, 4300 architectural and engineering services, and transfers (except Special Reserve Fund).	\$3,752,155	\$3,706,949
Supplemental General Fund (08) <u>Excludes:</u> reimbursements, 460 repair of buildings, 700 property/equipment, 3300 community services, 4300 architectural & engineering services & transfers.	\$659,831	\$773,178
Adult Education Fund (10) <u>Excludes:</u> federal aid & 700 property/equipment.	\$0	\$0
Preschool-Aged At-Risk (4 Year Olds) Fund (11) <u>Excludes:</u> federal aid, reimbursements & 700 property/equipment.	\$63,006	\$68,500
At Risk (K-12) Fund (13) <u>Excludes:</u> federal aid, reimbursements & 700 property/equipment.	\$899,570	\$957,974
Bilingual Education Fund (14) <u>Excludes:</u> federal aid & 700 property/equipment.	\$8,050	\$6,753
Virtual Education Fund (15) Excludes: 700 property/equipment.	\$0	\$0
Driver Training Fund (18) <u>Excludes:</u> 700 property/equipment.	\$7,582	\$5,013
Extraordinary School Program Fund (22) Excludes 700 property/equipment.	\$0	\$0
Food Service Fund (24) <u>Excludes:</u> student receipts, adult receipts, federal aid & 700 property/equipment.	\$0	\$36,271





D0346 Jayhawk	2020-2021 Actuals	2021-2022 Actuals
Professional Development Fund (26) Excludes: federal aid & 700 property/equipment.	\$16,797	\$7,671
Parent Education Program Fund (28) Excludes federal aid and 700 property/equipment.	\$4,390	\$4,390
Summer School Fund (29) <u>Excludes:</u> federal aid, 700 property/equipment & 3300 community services.	\$0	\$0
Special Education Fund (30) <u>Excludes:</u> federal aid, 700 property/equipment & 3300 community services.	\$1,519,254	\$1,524,878
Career & Technical Education Fund (34) <u>Excludes:</u> federal aid, 700 property/equipment & 3300 community services.	\$292,243	\$327,722
Special Liability Expense Fund (42)	\$0	\$0
KPERS Special Retirement Contribution Fund (51)	\$580,366	\$601,088
Contingency Reserve Fund (53) <u>Excludes:</u> 460 repair of buildings, 700 property/equipment, 3300 community services & all transfers.	\$5,610	\$0
Activity Fund (56) Excludes all reimbursements and 700 property/equipment.	\$12,914	\$11,699
Total General Education Expenditures Sum of Funds 06-56 <u>May use higher of</u> : Total General Education Expenditures or ADA per Pupil for MOE.	\$7,821,768	\$8,032,086
Average Daily Attendance (ADA) Submitted to KIDS web application on EOYA collection.	509.15	489.24
Expenditure Per Pupil		
Total General Education Expenditures ÷ ADA <u>May use higher of:</u> Total General Education Expenditures or Expenditure per Pupil for MOE.	\$15,362	\$16,417

For more information, contact:

Sara (Barnes) McCullah Assistant Director School Finance (785) 296-4972 <u>smccullah@ksde.org</u>



Kansas State Department of Education 900 S.W. Jackson Street, Suite 356 Topeka, Kansas 66612-1212

(785) 296-3201

www.ksde.org

ITI F

(Revised 9-29-2023)

Maintenance of Effort

2023-2024 LOCAL CONSOLIDATED PLAN

The following are the USD's general education expenditures for Title I Maintenance of Effort. 2020-2021 expenditures are from the 2021-2022 USD budget and 2021-2022 expenditures are from the 2022-2023 USD budget.

D0347 Kinsley-Offerle	2020-2021 Actuals	2021-2022 Actuals
General Fund (06) <u>Excludes:</u> all federal revenue (except PL 874), reimbursements, 460 repair of buildings, 700 property/equipment, 3300 community services, 4300 architectural and engineering services, and transfers (except Special Reserve Fund).	\$2,398,071	\$2,275,307
Supplemental General Fund (08) <u>Excludes:</u> reimbursements, 460 repair of buildings, 700 property/equipment, 3300 community services, 4300 architectural & engineering services & transfers.	\$297,812	\$425,001
Adult Education Fund (10) <u>Excludes:</u> federal aid & 700 property/equipment.	\$0	\$0
Preschool-Aged At-Risk (4 Year Olds) Fund (11) <u>Excludes:</u> federal aid, reimbursements & 700 property/equipment.	\$78,751	\$74,366
At Risk (K-12) Fund (13) <u>Excludes:</u> federal aid, reimbursements & 700 property/equipment.	\$260,615	\$270,212
Bilingual Education Fund (14) <u>Excludes:</u> federal aid & 700 property/equipment.	\$56,764	\$49,235
Virtual Education Fund (15) Excludes: 700 property/equipment.	\$0	\$0
Driver Training Fund (18) <u>Excludes:</u> 700 property/equipment.	\$1,962	\$4,066
Extraordinary School Program Fund (22) Excludes 700 property/equipment.	\$0	\$0
Food Service Fund (24) <u>Excludes:</u> student receipts, adult receipts, federal aid & 700 property/equipment.	\$0	\$0





Maintenance of Effort

2023-2024 LOCAL CONSOLIDATED PLAN

D0347 Kinsley-Offerle	2020-2021 Actuals	2021-2022 Actuals
Professional Development Fund (26) Excludes: federal aid & 700 property/equipment.	\$16,102	\$19,793
Parent Education Program Fund (28) Excludes federal aid and 700 property/equipment.	\$0	\$0
Summer School Fund (29) <u>Excludes:</u> federal aid, 700 property/equipment & 3300 community services.	\$0	\$0
Special Education Fund (30) <u>Excludes:</u> federal aid, 700 property/equipment & 3300 community services.	\$613,115	\$562,385
Career & Technical Education Fund (34) <u>Excludes:</u> federal aid, 700 property/equipment & 3300 community services.	\$136,196	\$185,730
Special Liability Expense Fund (42)	\$0	\$0
KPERS Special Retirement Contribution Fund (51)	\$316,596	\$333,285
Contingency Reserve Fund (53) <u>Excludes:</u> 460 repair of buildings, 700 property/equipment, 3300 community services & all transfers.	\$7,917	\$0
Activity Fund (56) Excludes all reimbursements and 700 property/equipment.	\$35,000	\$45,500
Total General Education Expenditures Sum of Funds 06-56 <u>May use higher of</u> : Total General Education Expenditures or ADA per Pupil for MOE.	\$4,218,901	\$4,244,880
Average Daily Attendance (ADA) Submitted to KIDS web application on EOYA collection.	253.97	284.25
Expenditure Per Pupil		
Total General Education Expenditures ÷ ADA <u>May use higher of</u> : Total General Education Expenditures or Expenditure per Pupil for MOE.	\$16,612	\$14,934

For more information, contact:

Sara (Barnes) McCullah Assistant Director School Finance (785) 296-4972 <u>smccullah@ksde.org</u>



Kansas State Department of Education 900 S.W. Jackson Street, Suite 356 Topeka, Kansas 66612-1212

(785) 296-3201

www.ksde.org

ITI F

(Revised 9-29-2023)

Maintenance of Effort

2023-2024 LOCAL CONSOLIDATED PLAN

The following are the USD's general education expenditures for Title I Maintenance of Effort. 2020-2021 expenditures are from the 2021-2022 USD budget and 2021-2022 expenditures are from the 2022-2023 USD budget.

D0348 Baldwin City	2020-2021 Actuals	2021-2022 Actuals
General Fund (06) <u>Excludes:</u> all federal revenue (except PL 874), reimbursements, 460 repair of buildings, 700 property/equipment, 3300 community services, 4300 architectural and engineering services, and transfers (except Special Reserve Fund).	\$6,621,295	\$7,020,114
Supplemental General Fund (08) <u>Excludes:</u> reimbursements, 460 repair of buildings, 700 property/equipment, 3300 community services, 4300 architectural & engineering services & transfers.	\$1,754,374	\$1,784,782
Adult Education Fund (10) Excludes: federal aid & 700 property/equipment.	\$0	\$0
Preschool-Aged At-Risk (4 Year Olds) Fund (11) Excludes: federal aid, reimbursements & 700 property/equipment.	\$83,036	\$65,560
At Risk (K-12) Fund (13) Excludes: federal aid, reimbursements & 700 property/equipment.	\$822,795	\$701,941
Bilingual Education Fund (14) Excludes: federal aid & 700 property/equipment.	\$0	\$3,394
Virtual Education Fund (15) Excludes: 700 property/equipment.	\$19,150	\$124,528
Driver Training Fund (18) Excludes: 700 property/equipment.	\$6,153	\$8,342
Extraordinary School Program Fund (22) Excludes 700 property/equipment.	\$0	\$0
Food Service Fund (24) <u>Excludes:</u> student receipts, adult receipts, federal aid & 700 property/equipment.	\$0	\$0





Maintenance of Effort

2023-2024 LOCAL CONSOLIDATED PLAN

D0348 Baldwin City	2020-2021 Actuals	2021-2022 Actuals
Professional Development Fund (26) Excludes: federal aid & 700 property/equipment.	\$11,883	\$11,474
Parent Education Program Fund (28) Excludes federal aid and 700 property/equipment.	\$197,857	\$205,000
Summer School Fund (29) <u>Excludes:</u> federal aid, 700 property/equipment & 3300 community services.	\$0	\$0
Special Education Fund (30) <u>Excludes:</u> federal aid, 700 property/equipment & 3300 community services.	\$2,523,993	\$2,611,284
Career & Technical Education Fund (34) <u>Excludes:</u> federal aid, 700 property/equipment & 3300 community services.	\$588,392	\$585,737
Special Liability Expense Fund (42)	\$0	\$0
KPERS Special Retirement Contribution Fund (51)	\$1,086,116	\$1,091,141
Contingency Reserve Fund (53) <u>Excludes:</u> 460 repair of buildings, 700 property/equipment, 3300 community services & all transfers.	\$32,653	\$0
Activity Fund (56) Excludes all reimbursements and 700 property/equipment.	\$38,366	\$99,732
Total General Education Expenditures Sum of Funds 06-56 <u>May use higher of</u> : Total General Education Expenditures or ADA per Pupil for MOE.	\$13,786,063	\$14,313,029
Average Daily Attendance (ADA) Submitted to KIDS web application on EOYA collection.	1,357.36	1,316.57
Expenditure Per Pupil		
Total General Education Expenditures ÷ ADA <u>May use higher of:</u> Total General Education Expenditures or Expenditure per Pupil for MOE.	\$10,157	\$10,871

For more information, contact:

Sara (Barnes) McCullah Assistant Director School Finance (785) 296-4972 smccullah@ksde.org



Kansas State Department of Education 900 S.W. Jackson Street, Suite 356 Topeka, Kansas 66612-1212

(785) 296-3201

www.ksde.org

ITI F

(Revised 9-29-2023)

Maintenance of Effort

2023-2024 LOCAL CONSOLIDATED PLAN

The following are the USD's general education expenditures for Title I Maintenance of Effort. 2020-2021 expenditures are from the 2021-2022 USD budget and 2021-2022 expenditures are from the 2022-2023 USD budget.

D0349 Stafford	2020-2021 Actuals	2021-2022 Actuals
General Fund (06) <u>Excludes:</u> all federal revenue (except PL 874), reimbursements, 460 repair of buildings, 700 property/equipment, 3300 community services, 4300 architectural and engineering services, and transfers (except Special Reserve Fund).	\$1,785,164	\$1,891,223
Supplemental General Fund (08) <u>Excludes:</u> reimbursements, 460 repair of buildings, 700 property/equipment, 3300 community services, 4300 architectural & engineering services & transfers.	\$0	\$0
Adult Education Fund (10) <u>Excludes:</u> federal aid & 700 property/equipment.	\$0	\$0
Preschool-Aged At-Risk (4 Year Olds) Fund (11) <u>Excludes:</u> federal aid, reimbursements & 700 property/equipment.	\$33,556	\$0
At Risk (K-12) Fund (13) <u>Excludes:</u> federal aid, reimbursements & 700 property/equipment.	\$467,736	\$512,248
Bilingual Education Fund (14) <u>Excludes:</u> federal aid & 700 property/equipment.	\$56,844	\$35,343
Virtual Education Fund (15) Excludes: 700 property/equipment.	\$0	\$0
Driver Training Fund (18) <u>Excludes:</u> 700 property/equipment.	\$4,361	\$3,534
Extraordinary School Program Fund (22) Excludes 700 property/equipment.	\$0	\$0
Food Service Fund (24) <u>Excludes:</u> student receipts, adult receipts, federal aid & 700 property/equipment.	\$47,631	\$120,923





D0349 Stafford	2020-2021 Actuals	2021-2022 Actuals
Professional Development Fund (26) Excludes: federal aid & 700 property/equipment.	\$15,326	\$12,326
Parent Education Program Fund (28) Excludes federal aid and 700 property/equipment.	\$35,470	\$35,546
Summer School Fund (29) <u>Excludes:</u> federal aid, 700 property/equipment & 3300 community services.	\$0	\$0
Special Education Fund (30) <u>Excludes:</u> federal aid, 700 property/equipment & 3300 community services.	\$432,842	\$510,242
Career & Technical Education Fund (34) <u>Excludes:</u> federal aid, 700 property/equipment & 3300 community services.	\$276,379	\$323,929
Special Liability Expense Fund (42)	\$0	\$0
KPERS Special Retirement Contribution Fund (51)	\$278,921	\$318,787
Contingency Reserve Fund (53) <u>Excludes:</u> 460 repair of buildings, 700 property/equipment, 3300 community services & all transfers.	\$0	\$0
Activity Fund (56) Excludes all reimbursements and 700 property/equipment.	\$0	\$0
Total General Education Expenditures Sum of Funds 06-56 <u>May use higher of</u> : Total General Education Expenditures or ADA per Pupil for MOE.	\$3,434,230	\$3,764,101
Average Daily Attendance (ADA) Submitted to KIDS web application on EOYA collection.	294.93	274.15
Expenditure Per Pupil		
Total General Education Expenditures ÷ ADA <u>May use higher of:</u> Total General Education Expenditures or Expenditure per Pupil for MOE.	\$11,644	\$13,730

For more information, contact:

Sara (Barnes) McCullah Assistant Director School Finance (785) 296-4972 <u>smccullah@ksde.org</u>



Kansas State Department of Education 900 S.W. Jackson Street, Suite 356 Topeka, Kansas 66612-1212

(785) 296-3201

www.ksde.org

ITI F

(Revised 9-29-2023)

Maintenance of Effort

2023-2024 LOCAL CONSOLIDATED PLAN

The following are the USD's general education expenditures for Title I Maintenance of Effort. 2020-2021 expenditures are from the 2021-2022 USD budget and 2021-2022 expenditures are from the 2022-2023 USD budget.

D0350 St John-Hudson	2020-2021 Actuals	2021-2022 Actuals
General Fund (06) <u>Excludes:</u> all federal revenue (except PL 874), reimbursements, 460 repair of buildings, 700 property/equipment, 3300 community services, 4300 architectural and engineering services, and transfers (except Special Reserve Fund).	\$1,926,374	\$1,934,807
Supplemental General Fund (08) <u>Excludes:</u> reimbursements, 460 repair of buildings, 700 property/equipment, 3300 community services, 4300 architectural & engineering services & transfers.	\$866,590	\$915,708
Adult Education Fund (10) <u>Excludes:</u> federal aid & 700 property/equipment.	\$0	\$0
Preschool-Aged At-Risk (4 Year Olds) Fund (11) <u>Excludes:</u> federal aid, reimbursements & 700 property/equipment.	\$29,942	\$31,400
At Risk (K-12) Fund (13) <u>Excludes:</u> federal aid, reimbursements & 700 property/equipment.	\$324,575	\$420,545
Bilingual Education Fund (14) <u>Excludes:</u> federal aid & 700 property/equipment.	\$43,810	\$45,078
Virtual Education Fund (15) Excludes: 700 property/equipment.	\$0	\$0
Driver Training Fund (18) <u>Excludes:</u> 700 property/equipment.	\$4,743	\$6,588
Extraordinary School Program Fund (22) Excludes 700 property/equipment.	\$0	\$0
Food Service Fund (24) <u>Excludes:</u> student receipts, adult receipts, federal aid & 700 property/equipment.	\$18,511	\$24,619





Maintenance of Effort

2023-2024 LOCAL CONSOLIDATED PLAN

D0350 St John-Hudson	2020-2021 Actuals	2021-2022 Actuals
Professional Development Fund (26) Excludes: federal aid & 700 property/equipment.	\$8,799	\$14,373
Parent Education Program Fund (28) Excludes federal aid and 700 property/equipment.	\$27,519	\$29,865
Summer School Fund (29) <u>Excludes:</u> federal aid, 700 property/equipment & 3300 community services.	\$0	\$0
Special Education Fund (30) <u>Excludes:</u> federal aid, 700 property/equipment & 3300 community services.	\$611,869	\$663,420
Career & Technical Education Fund (34) <u>Excludes:</u> federal aid, 700 property/equipment & 3300 community services.	\$105,964	\$112,797
Special Liability Expense Fund (42)	\$0	\$0
KPERS Special Retirement Contribution Fund (51)	\$338,382	\$353,413
Contingency Reserve Fund (53) <u>Excludes:</u> 460 repair of buildings, 700 property/equipment, 3300 community services & all transfers.	\$0	\$4,605
Activity Fund (56) Excludes all reimbursements and 700 property/equipment.	\$64,113	\$83,188
Total General Education Expenditures Sum of Funds 06-56 <u>May use higher of</u> : Total General Education Expenditures or ADA per Pupil for MOE.	\$4,371,191	\$4,640,406
Average Daily Attendance (ADA) Submitted to KIDS web application on EOYA collection.	319.14	281.11
Expenditure Per Pupil		
Total General Education Expenditures ÷ ADA <u>May use higher of</u> : Total General Education Expenditures or Expenditure per Pupil for MOE.	\$13,697	\$16,507

For more information, contact:

Sara (Barnes) McCullah Assistant Director School Finance (785) 296-4972 <u>smccullah@ksde.org</u>



Kansas State Department of Education 900 S.W. Jackson Street, Suite 356 Topeka, Kansas 66612-1212

(785) 296-3201

www.ksde.org

ITI F

(Revised 9-29-2023)

Maintenance of Effort

2023-2024 LOCAL CONSOLIDATED PLAN

The following are the USD's general education expenditures for Title I Maintenance of Effort. 2020-2021 expenditures are from the 2021-2022 USD budget and 2021-2022 expenditures are from the 2022-2023 USD budget.

D0351 Macksville	2020-2021 Actuals	2021-2022 Actuals
General Fund (06) <u>Excludes:</u> all federal revenue (except PL 874), reimbursements, 460 repair of buildings, 700 property/equipment, 3300 community services, 4300 architectural and engineering services, and transfers (except Special Reserve Fund).	\$1,579,234	\$1,486,168
Supplemental General Fund (08) <u>Excludes:</u> reimbursements, 460 repair of buildings, 700 property/equipment, 3300 community services, 4300 architectural & engineering services & transfers.	\$578,896	\$583,471
Adult Education Fund (10) <u>Excludes:</u> federal aid & 700 property/equipment.	\$0	\$0
Preschool-Aged At-Risk (4 Year Olds) Fund (11) <u>Excludes:</u> federal aid, reimbursements & 700 property/equipment.	\$41,039	\$36,540
At Risk (K-12) Fund (13) <u>Excludes:</u> federal aid, reimbursements & 700 property/equipment.	\$422,652	\$451,098
Bilingual Education Fund (14) <u>Excludes:</u> federal aid & 700 property/equipment.	\$45,180	\$50,588
Virtual Education Fund (15) Excludes: 700 property/equipment.	\$0	\$0
Driver Training Fund (18) <u>Excludes:</u> 700 property/equipment.	\$2,479	\$4,294
Extraordinary School Program Fund (22) Excludes 700 property/equipment.	\$0	\$0
Food Service Fund (24) <u>Excludes:</u> student receipts, adult receipts, federal aid & 700 property/equipment.	\$77,847	\$40,340





D0351 Macksville	2020-2021 Actuals	2021-2022 Actuals
Professional Development Fund (26) Excludes: federal aid & 700 property/equipment.	\$1,283	\$4,334
Parent Education Program Fund (28) Excludes federal aid and 700 property/equipment.	\$0	\$0
Summer School Fund (29) <u>Excludes:</u> federal aid, 700 property/equipment & 3300 community services.	\$0	\$0
Special Education Fund (30) <u>Excludes:</u> federal aid, 700 property/equipment & 3300 community services.	\$375,777	\$413,306
Career & Technical Education Fund (34) <u>Excludes:</u> federal aid, 700 property/equipment & 3300 community services.	\$4,487	\$5,284
Special Liability Expense Fund (42)	\$0	\$0
KPERS Special Retirement Contribution Fund (51)	\$285,082	\$284,603
Contingency Reserve Fund (53) <u>Excludes:</u> 460 repair of buildings, 700 property/equipment, 3300 community services & all transfers.	\$0	\$50,408
Activity Fund (56) Excludes all reimbursements and 700 property/equipment.	\$21,057	\$23,029
Total General Education Expenditures Sum of Funds 06-56 <u>May use higher of</u> : Total General Education Expenditures or ADA per Pupil for MOE.	\$3,435,013	\$3,433,463
Average Daily Attendance (ADA) Submitted to KIDS web application on EOYA collection.	215.36	202.40
Expenditure Per Pupil		
Total General Education Expenditures ÷ ADA <u>May use higher of:</u> Total General Education Expenditures or Expenditure per Pupil for MOE.	\$15,950	\$16,964

For more information, contact:

Sara (Barnes) McCullah Assistant Director School Finance (785) 296-4972 <u>smccullah@ksde.org</u>



Kansas State Department of Education 900 S.W. Jackson Street, Suite 356 Topeka, Kansas 66612-1212

(785) 296-3201

www.ksde.org

ITI F

(Revised 9-29-2023)

Maintenance of Effort

2023-2024 LOCAL CONSOLIDATED PLAN

The following are the USD's general education expenditures for Title I Maintenance of Effort. 2020-2021 expenditures are from the 2021-2022 USD budget and 2021-2022 expenditures are from the 2022-2023 USD budget.

D0352 Goodland	2020-2021 Actuals	2021-2022 Actuals
General Fund (06) <u>Excludes:</u> all federal revenue (except PL 874), reimbursements, 460 repair of buildings, 700 property/equipment, 3300 community services, 4300 architectural and engineering services, and transfers (except Special Reserve Fund).	\$4,736,242	\$4,815,698
Supplemental General Fund (08) <u>Excludes:</u> reimbursements, 460 repair of buildings, 700 property/equipment, 3300 community services, 4300 architectural & engineering services & transfers.	\$1,335,602	\$1,373,610
Adult Education Fund (10) <u>Excludes:</u> federal aid & 700 property/equipment.	\$0	\$0
Preschool-Aged At-Risk (4 Year Olds) Fund (11) <u>Excludes:</u> federal aid, reimbursements & 700 property/equipment.	\$94,823	\$97,382
At Risk (K-12) Fund (13) <u>Excludes:</u> federal aid, reimbursements & 700 property/equipment.	\$1,334,832	\$1,381,775
Bilingual Education Fund (14) <u>Excludes:</u> federal aid & 700 property/equipment.	\$117,196	\$72,280
Virtual Education Fund (15) <u>Excludes:</u> 700 property/equipment.	\$55,052	\$63,509
Driver Training Fund (18) <u>Excludes:</u> 700 property/equipment.	\$7,134	\$6,585
Extraordinary School Program Fund (22) Excludes 700 property/equipment.	\$0	\$0
Food Service Fund (24) <u>Excludes:</u> student receipts, adult receipts, federal aid & 700 property/equipment.	\$31,695	\$4,749





D0352 Goodland	2020-2021 Actuals	2021-2022 Actuals
Professional Development Fund (26) Excludes: federal aid & 700 property/equipment.	\$10,211	\$20,558
Parent Education Program Fund (28) Excludes federal aid and 700 property/equipment.	\$0	\$0
Summer School Fund (29) <u>Excludes:</u> federal aid, 700 property/equipment & 3300 community services.	\$0	\$0
Special Education Fund (30) <u>Excludes:</u> federal aid, 700 property/equipment & 3300 community services.	\$1,684,162	\$1,740,302
Career & Technical Education Fund (34) <u>Excludes:</u> federal aid, 700 property/equipment & 3300 community services.	\$374,579	\$398,290
Special Liability Expense Fund (42)	\$0	\$0
KPERS Special Retirement Contribution Fund (51)	\$854,701	\$893,356
Contingency Reserve Fund (53) <u>Excludes:</u> 460 repair of buildings, 700 property/equipment, 3300 community services & all transfers.	\$14,627	\$0
Activity Fund (56) Excludes all reimbursements and 700 property/equipment.	\$29,962	\$60,077
Total General Education Expenditures Sum of Funds 06-56 <u>May use higher of</u> : Total General Education Expenditures or ADA per Pupil for MOE.	\$10,680,818	\$10,928,171
Average Daily Attendance (ADA) Submitted to KIDS web application on EOYA collection.	825.32	831.97
Expenditure Per Pupil Total General Education Expenditures ÷ ADA <u>May use higher of</u> : Total General Education Expenditures or Expenditure per Pupil for MOE.	\$12,941	\$13,135

For more information, contact:

Sara (Barnes) McCullah Assistant Director School Finance (785) 296-4972 <u>smccullah@ksde.org</u>



Kansas State Department of Education 900 S.W. Jackson Street, Suite 356 Topeka, Kansas 66612-1212

(785) 296-3201

www.ksde.org

ITI F

(Revised 9-29-2023)

Maintenance of Effort

2023-2024 LOCAL CONSOLIDATED PLAN

The following are the USD's general education expenditures for Title I Maintenance of Effort. 2020-2021 expenditures are from the 2021-2022 USD budget and 2021-2022 expenditures are from the 2022-2023 USD budget.

D0353 Wellington	2020-2021 Actuals	2021-2022 Actuals
General Fund (06) <u>Excludes:</u> all federal revenue (except PL 874), reimbursements, 460 repair of buildings, 700 property/equipment, 3300 community services, 4300 architectural and engineering services, and transfers (except Special Reserve Fund).	\$7,417,105	\$7,906,982
Supplemental General Fund (08) <u>Excludes:</u> reimbursements, 460 repair of buildings, 700 property/equipment, 3300 community services, 4300 architectural & engineering services & transfers.	\$1,692,333	\$2,092,591
Adult Education Fund (10) <u>Excludes:</u> federal aid & 700 property/equipment.	\$0	\$0
Preschool-Aged At-Risk (4 Year Olds) Fund (11) <u>Excludes:</u> federal aid, reimbursements & 700 property/equipment.	\$13,250	\$30,589
At Risk (K-12) Fund (13) <u>Excludes:</u> federal aid, reimbursements & 700 property/equipment.	\$1,430,497	\$1,419,094
Bilingual Education Fund (14) <u>Excludes:</u> federal aid & 700 property/equipment.	\$10,000	\$7,446
Virtual Education Fund (15) Excludes: 700 property/equipment.	\$0	\$0
Driver Training Fund (18) <u>Excludes:</u> 700 property/equipment.	\$30,345	\$28,142
Extraordinary School Program Fund (22) Excludes 700 property/equipment.	\$0	\$0
Food Service Fund (24) <u>Excludes:</u> student receipts, adult receipts, federal aid & 700 property/equipment.	\$0	\$0





D0353 Wellington	2020-2021 Actuals	2021-2022 Actuals
Professional Development Fund (26) Excludes: federal aid & 700 property/equipment.	\$49,182	\$15,416
Parent Education Program Fund (28) Excludes federal aid and 700 property/equipment.	\$0	\$0
Summer School Fund (29) <u>Excludes:</u> federal aid, 700 property/equipment & 3300 community services.	\$0	\$0
Special Education Fund (30) <u>Excludes:</u> federal aid, 700 property/equipment & 3300 community services.	\$3,118,442	\$3,081,254
Career & Technical Education Fund (34) <u>Excludes:</u> federal aid, 700 property/equipment & 3300 community services.	\$455,861	\$466,000
Special Liability Expense Fund (42)	\$0	\$0
KPERS Special Retirement Contribution Fund (51)	\$1,455,171	\$1,580,003
Contingency Reserve Fund (53) <u>Excludes:</u> 460 repair of buildings, 700 property/equipment, 3300 community services & all transfers.	\$0	\$19,000
Activity Fund (56) Excludes all reimbursements and 700 property/equipment.	\$247,556	\$105,743
Total General Education Expenditures Sum of Funds 06-56 <u>May use higher of</u> : Total General Education Expenditures or ADA per Pupil for MOE.	\$15,919,742	\$16,752,260
Average Daily Attendance (ADA) Submitted to KIDS web application on EOYA collection.	1,329.64	1,280.18
Expenditure Per Pupil		
Total General Education Expenditures ÷ ADA <u>May use higher of:</u> Total General Education Expenditures or Expenditure per Pupil for MOE.	\$11,973	\$13,086

For more information, contact:

Sara (Barnes) McCullah Assistant Director School Finance (785) 296-4972 <u>smccullah@ksde.org</u>



Kansas State Department of Education 900 S.W. Jackson Street, Suite 356 Topeka, Kansas 66612-1212

(785) 296-3201

www.ksde.org

ITI F

(Revised 9-29-2023)

Maintenance of Effort

2023-2024 LOCAL CONSOLIDATED PLAN

The following are the USD's general education expenditures for Title I Maintenance of Effort. 2020-2021 expenditures are from the 2021-2022 USD budget and 2021-2022 expenditures are from the 2022-2023 USD budget.

D0355 Ellinwood Public Schools	2020-2021 Actuals	2021-2022 Actuals
General Fund (06) <u>Excludes:</u> all federal revenue (except PL 874), reimbursements, 460 repair of buildings, 700 property/equipment, 3300 community services, 4300 architectural and engineering services, and transfers (except Special Reserve Fund).	\$2,573,801	\$2,745,599
Supplemental General Fund (08) <u>Excludes:</u> reimbursements, 460 repair of buildings, 700 property/equipment, 3300 community services, 4300 architectural & engineering services & transfers.	\$867,395	\$874,129
Adult Education Fund (10) <u>Excludes:</u> federal aid & 700 property/equipment.	\$0	\$0
Preschool-Aged At-Risk (4 Year Olds) Fund (11) <u>Excludes:</u> federal aid, reimbursements & 700 property/equipment.	\$0	\$0
At Risk (K-12) Fund (13) <u>Excludes:</u> federal aid, reimbursements & 700 property/equipment.	\$642,108	\$666,850
Bilingual Education Fund (14) <u>Excludes:</u> federal aid & 700 property/equipment.	\$0	\$0
Virtual Education Fund (15) <u>Excludes:</u> 700 property/equipment.	\$0	\$0
Driver Training Fund (18) <u>Excludes:</u> 700 property/equipment.	\$13,020	\$12,429
Extraordinary School Program Fund (22) Excludes 700 property/equipment.	\$0	\$0
Food Service Fund (24) <u>Excludes:</u> student receipts, adult receipts, federal aid & 700 property/equipment.	\$12,151	\$27,096





D0355 Ellinwood Public Schools	2020-2021 Actuals	2021-2022 Actuals
Professional Development Fund (26) Excludes: federal aid & 700 property/equipment.	\$13,110	\$31,174
Parent Education Program Fund (28) Excludes federal aid and 700 property/equipment.	\$0	\$0
Summer School Fund (29) <u>Excludes:</u> federal aid, 700 property/equipment & 3300 community services.	\$0	\$0
Special Education Fund (30) <u>Excludes:</u> federal aid, 700 property/equipment & 3300 community services.	\$809,699	\$842,034
Career & Technical Education Fund (34) <u>Excludes:</u> federal aid, 700 property/equipment & 3300 community services.	\$263,857	\$201,625
Special Liability Expense Fund (42)	\$0	\$0
KPERS Special Retirement Contribution Fund (51)	\$449,607	\$498,717
Contingency Reserve Fund (53) <u>Excludes:</u> 460 repair of buildings, 700 property/equipment, 3300 community services & all transfers.	\$0	\$0
Activity Fund (56) Excludes all reimbursements and 700 property/equipment.	\$79,477	\$119,447
Total General Education Expenditures Sum of Funds 06-56 <u>May use higher of</u> : Total General Education Expenditures or ADA per Pupil for MOE.	\$5,724,225	\$6,019,100
Average Daily Attendance (ADA) Submitted to KIDS web application on EOYA collection.	422.21	424.90
Expenditure Per Pupil		
Total General Education Expenditures ÷ ADA <u>May use higher of:</u> Total General Education Expenditures or Expenditure per Pupil for MOE.	\$13,558	\$14,166

For more information, contact:

Sara (Barnes) McCullah Assistant Director School Finance (785) 296-4972 <u>smccullah@ksde.org</u>



Kansas State Department of Education 900 S.W. Jackson Street, Suite 356 Topeka, Kansas 66612-1212

(785) 296-3201

www.ksde.org

ITI F

(Revised 9-29-2023)


Maintenance of Effort

2023-2024 LOCAL CONSOLIDATED PLAN

The following are the USD's general education expenditures for Title I Maintenance of Effort. 2020-2021 expenditures are from the 2021-2022 USD budget and 2021-2022 expenditures are from the 2022-2023 USD budget.

D0356 Conway Springs	2020-2021 Actuals	2021-2022 Actuals
General Fund (06) <u>Excludes:</u> all federal revenue (except PL 874), reimbursements, 460 repair of buildings, 700 property/equipment, 3300 community services, 4300 architectural and engineering services, and transfers (except Special Reserve Fund).	\$2,910,301	\$2,917,035
Supplemental General Fund (08) <u>Excludes:</u> reimbursements, 460 repair of buildings, 700 property/equipment, 3300 community services, 4300 architectural & engineering services & transfers.	\$700,975	\$815,193
Adult Education Fund (10) <u>Excludes:</u> federal aid & 700 property/equipment.	\$0	\$0
Preschool-Aged At-Risk (4 Year Olds) Fund (11) <u>Excludes:</u> federal aid, reimbursements & 700 property/equipment.	\$9,065	\$17,535
At Risk (K-12) Fund (13) <u>Excludes:</u> federal aid, reimbursements & 700 property/equipment.	\$281,838	\$272,634
Bilingual Education Fund (14) <u>Excludes:</u> federal aid & 700 property/equipment.	\$0	\$0
Virtual Education Fund (15) Excludes: 700 property/equipment.	\$0	\$0
Driver Training Fund (18) <u>Excludes:</u> 700 property/equipment.	\$7,461	\$7,272
Extraordinary School Program Fund (22) Excludes 700 property/equipment.	\$0	\$0
Food Service Fund (24) <u>Excludes:</u> student receipts, adult receipts, federal aid & 700 property/equipment.	\$1,866	\$3,708





D0356 Conway Springs	2020-2021 Actuals	2021-2022 Actuals
Professional Development Fund (26) Excludes: federal aid & 700 property/equipment.	\$0	\$0
Parent Education Program Fund (28) Excludes federal aid and 700 property/equipment.	\$0	\$0
Summer School Fund (29) <u>Excludes:</u> federal aid, 700 property/equipment & 3300 community services.	\$0	\$0
Special Education Fund (30) <u>Excludes:</u> federal aid, 700 property/equipment & 3300 community services.	\$729,724	\$761,472
Career & Technical Education Fund (34) <u>Excludes:</u> federal aid, 700 property/equipment & 3300 community services.	\$116,386	\$115,749
Special Liability Expense Fund (42)	\$0	\$0
KPERS Special Retirement Contribution Fund (51)	\$440,724	\$456,246
Contingency Reserve Fund (53) <u>Excludes:</u> 460 repair of buildings, 700 property/equipment, 3300 community services & all transfers.	\$20,000	\$43,231
Activity Fund (56) Excludes all reimbursements and 700 property/equipment.	\$12,663	\$5,869
Total General Education Expenditures Sum of Funds 06-56 <u>May use higher of</u> : Total General Education Expenditures or ADA per Pupil for MOE.	\$5,231,003	\$5,415,944
Average Daily Attendance (ADA) Submitted to KIDS web application on EOYA collection.	360.25	354.24
Expenditure Per Pupil		
Total General Education Expenditures ÷ ADA <u>May use higher of</u> : Total General Education Expenditures or Expenditure per Pupil for MOE.	\$14,520	\$15,289

For more information, contact:

Sara (Barnes) McCullah Assistant Director School Finance (785) 296-4972 <u>smccullah@ksde.org</u>



Kansas State Department of Education 900 S.W. Jackson Street, Suite 356 Topeka, Kansas 66612-1212

(785) 296-3201

www.ksde.org

ITI F

(Revised 9-29-2023)

Maintenance of Effort

2023-2024 LOCAL CONSOLIDATED PLAN

The following are the USD's general education expenditures for Title I Maintenance of Effort. 2020-2021 expenditures are from the 2021-2022 USD budget and 2021-2022 expenditures are from the 2022-2023 USD budget.

D0357 Belle Plaine	2020-2021 Actuals	2021-2022 Actuals
General Fund (06) <u>Excludes:</u> all federal revenue (except PL 874), reimbursements, 460 repair of buildings, 700 property/equipment, 3300 community services, 4300 architectural and engineering services, and transfers (except Special Reserve Fund).	\$3,655,039	\$3,920,181
Supplemental General Fund (08) <u>Excludes:</u> reimbursements, 460 repair of buildings, 700 property/equipment, 3300 community services, 4300 architectural & engineering services & transfers.	\$1,225,102	\$1,231,529
Adult Education Fund (10) <u>Excludes:</u> federal aid & 700 property/equipment.	\$0	\$0
Preschool-Aged At-Risk (4 Year Olds) Fund (11) <u>Excludes:</u> federal aid, reimbursements & 700 property/equipment.	\$82,252	\$82,154
At Risk (K-12) Fund (13) <u>Excludes:</u> federal aid, reimbursements & 700 property/equipment.	\$526,994	\$520,612
Bilingual Education Fund (14) <u>Excludes:</u> federal aid & 700 property/equipment.	\$0	\$0
Virtual Education Fund (15) Excludes: 700 property/equipment.	\$11,136	\$0
Driver Training Fund (18) <u>Excludes:</u> 700 property/equipment.	\$2,712	\$5,416
Extraordinary School Program Fund (22) Excludes 700 property/equipment.	\$0	\$0
Food Service Fund (24) <u>Excludes:</u> student receipts, adult receipts, federal aid & 700 property/equipment.	\$0	\$0





Maintenance of Effort

2023-2024 LOCAL CONSOLIDATED PLAN

D0357 Belle Plaine	2020-2021 Actuals	2021-2022 Actuals
Professional Development Fund (26) Excludes: federal aid & 700 property/equipment.	\$5,225	\$9,600
Parent Education Program Fund (28) Excludes federal aid and 700 property/equipment.	\$0	\$0
Summer School Fund (29) <u>Excludes:</u> federal aid, 700 property/equipment & 3300 community services.	\$0	\$0
Special Education Fund (30) <u>Excludes:</u> federal aid, 700 property/equipment & 3300 community services.	\$1,186,105	\$1,170,407
Career & Technical Education Fund (34) <u>Excludes:</u> federal aid, 700 property/equipment & 3300 community services.	\$177,486	\$176,283
Special Liability Expense Fund (42)	\$0	\$0
KPERS Special Retirement Contribution Fund (51)	\$578,233	\$622,643
Contingency Reserve Fund (53) <u>Excludes:</u> 460 repair of buildings, 700 property/equipment, 3300 community services & all transfers.	\$3,400	\$0
Activity Fund (56) Excludes all reimbursements and 700 property/equipment.	\$24,217	\$22,949
Total General Education Expenditures Sum of Funds 06-56 <u>May use higher of</u> : Total General Education Expenditures or ADA per Pupil for MOE.	\$7,477,901	\$7,761,774
Average Daily Attendance (ADA) Submitted to KIDS web application on EOYA collection.	558.50	561.11
Expenditure Per Pupil		
Total General Education Expenditures ÷ ADA <u>May use higher of</u> : Total General Education Expenditures or Expenditure per Pupil for MOE.	\$13,389	\$13,833

For more information, contact:

Sara (Barnes) McCullah Assistant Director School Finance (785) 296-4972 <u>smccullah@ksde.org</u>



Kansas State Department of Education 900 S.W. Jackson Street, Suite 356 Topeka, Kansas 66612-1212

(785) 296-3201

www.ksde.org

Maintenance of Effort

2023-2024 LOCAL CONSOLIDATED PLAN

The following are the USD's general education expenditures for Title I Maintenance of Effort. 2020-2021 expenditures are from the 2021-2022 USD budget and 2021-2022 expenditures are from the 2022-2023 USD budget.

D0358 Oxford	2020-2021 Actuals	2021-2022 Actuals
General Fund (06) <u>Excludes:</u> all federal revenue (except PL 874), reimbursements, 460 repair of buildings, 700 property/equipment, 3300 community services, 4300 architectural and engineering services, and transfers (except Special Reserve Fund).	\$2,254,111	\$2,434,819
Supplemental General Fund (08) <u>Excludes:</u> reimbursements, 460 repair of buildings, 700 property/equipment, 3300 community services, 4300 architectural & engineering services & transfers.	\$200,283	\$625,164
Adult Education Fund (10) Excludes: federal aid & 700 property/equipment.	\$0	\$0
Preschool-Aged At-Risk (4 Year Olds) Fund (11) <u>Excludes:</u> federal aid, reimbursements & 700 property/equipment.	\$833	\$1,588
At Risk (K-12) Fund (13) <u>Excludes:</u> federal aid, reimbursements & 700 property/equipment.	\$427,590	\$273,343
Bilingual Education Fund (14) <u>Excludes:</u> federal aid & 700 property/equipment.	\$0	\$0
Virtual Education Fund (15) Excludes: 700 property/equipment.	\$456,056	\$219,714
Driver Training Fund (18) <u>Excludes:</u> 700 property/equipment.	\$87	\$4,023
Extraordinary School Program Fund (22) Excludes 700 property/equipment.	\$0	\$0
Food Service Fund (24) <u>Excludes:</u> student receipts, adult receipts, federal aid & 700 property/equipment.	\$0	\$0





D0358 Oxford	2020-2021 Actuals	2021-2022 Actuals
Professional Development Fund (26) Excludes: federal aid & 700 property/equipment.	\$17,441	\$20,285
Parent Education Program Fund (28) Excludes federal aid and 700 property/equipment.	\$0	\$0
Summer School Fund (29) <u>Excludes:</u> federal aid, 700 property/equipment & 3300 community services.	\$0	\$0
Special Education Fund (30) <u>Excludes:</u> federal aid, 700 property/equipment & 3300 community services.	\$751,788	\$926,751
Career & Technical Education Fund (34) <u>Excludes:</u> federal aid, 700 property/equipment & 3300 community services.	\$107,771	\$101,174
Special Liability Expense Fund (42)	\$0	\$0
KPERS Special Retirement Contribution Fund (51)	\$352,043	\$364,698
Contingency Reserve Fund (53) <u>Excludes:</u> 460 repair of buildings, 700 property/equipment, 3300 community services & all transfers.	\$114,636	\$18,033
Activity Fund (56) Excludes all reimbursements and 700 property/equipment.	\$72,487	\$115,498
Total General Education Expenditures Sum of Funds 06-56 <u>May use higher of</u> : Total General Education Expenditures or ADA per Pupil for MOE.	\$4,755,126	\$5,105,090
Average Daily Attendance (ADA) Submitted to KIDS web application on EOYA collection.	480.35	456.60
Expenditure Per Pupil		
Total General Education Expenditures ÷ ADA <u>May use higher of</u> : Total General Education Expenditures or Expenditure per Pupil for MOE.	\$9,899	\$11,181

For more information, contact:

Sara (Barnes) McCullah Assistant Director School Finance (785) 296-4972 smccullah@ksde.org



Kansas State Department of Education 900 S.W. Jackson Street, Suite 356 Topeka, Kansas 66612-1212

(785) 296-3201

www.ksde.org

ITI F

(Revised 9-29-2023)


Maintenance of Effort

2023-2024 LOCAL CONSOLIDATED PLAN

The following are the USD's general education expenditures for Title I Maintenance of Effort. 2020-2021 expenditures are from the 2021-2022 USD budget and 2021-2022 expenditures are from the 2022-2023 USD budget.

D0359 Argonia Public Schools	2020-2021 Actuals	2021-2022 Actuals
General Fund (06) <u>Excludes:</u> all federal revenue (except PL 874), reimbursements, 460 repair of buildings, 700 property/equipment, 3300 community services, 4300 architectural and engineering services, and transfers (except Special Reserve Fund).	\$1,276,317	\$1,279,293
Supplemental General Fund (08) <u>Excludes:</u> reimbursements, 460 repair of buildings, 700 property/equipment, 3300 community services, 4300 architectural & engineering services & transfers.	\$441,877	\$425,652
Adult Education Fund (10) <u>Excludes:</u> federal aid & 700 property/equipment.	\$0	\$0
Preschool-Aged At-Risk (4 Year Olds) Fund (11) <u>Excludes:</u> federal aid, reimbursements & 700 property/equipment.	\$0	\$10,000
At Risk (K-12) Fund (13) <u>Excludes:</u> federal aid, reimbursements & 700 property/equipment.	\$124,277	\$171,498
Bilingual Education Fund (14) <u>Excludes:</u> federal aid & 700 property/equipment.	\$0	\$0
Virtual Education Fund (15) Excludes: 700 property/equipment.	\$0	\$0
Driver Training Fund (18) <u>Excludes:</u> 700 property/equipment.	\$2,899	\$3,207
Extraordinary School Program Fund (22) Excludes 700 property/equipment.	\$0	\$0
Food Service Fund (24) <u>Excludes:</u> student receipts, adult receipts, federal aid & 700 property/equipment.	\$33,846	\$0





D0359 Argonia Public Schools	2020-2021 Actuals	2021-2022 Actuals
Professional Development Fund (26) <u>Excludes:</u> federal aid & 700 property/equipment.	\$23,226	\$14,670
Parent Education Program Fund (28) Excludes federal aid and 700 property/equipment.	\$109,533	\$109,413
Summer School Fund (29) <u>Excludes:</u> federal aid, 700 property/equipment & 3300 community services.	\$0	\$0
Special Education Fund (30) <u>Excludes:</u> federal aid, 700 property/equipment & 3300 community services.	\$413,799	\$457,352
Career & Technical Education Fund (34) <u>Excludes:</u> federal aid, 700 property/equipment & 3300 community services.	\$138,065	\$144,987
Special Liability Expense Fund (42)	\$0	\$0
KPERS Special Retirement Contribution Fund (51)	\$193,727	\$202,146
Contingency Reserve Fund (53) <u>Excludes:</u> 460 repair of buildings, 700 property/equipment, 3300 community services & all transfers.	\$43,822	\$0
Activity Fund (56) Excludes all reimbursements and 700 property/equipment.	\$15,127	\$11,959
Total General Education Expenditures Sum of Funds 06-56 <u>May use higher of</u> : Total General Education Expenditures or ADA per Pupil for MOE.	\$2,816,515	\$2,830,177
Average Daily Attendance (ADA) Submitted to KIDS web application on EOYA collection.	153.25	142.65
Expenditure Per Pupil		
Total General Education Expenditures ÷ ADA <u>May use higher of</u> : Total General Education Expenditures or Expenditure per Pupil for MOE.	\$18,379	\$19,840

For more information, contact:

Sara (Barnes) McCullah Assistant Director School Finance (785) 296-4972 smccullah@ksde.org



Kansas State Department of Education 900 S.W. Jackson Street, Suite 356 Topeka, Kansas 66612-1212

(785) 296-3201

www.ksde.org

ITI F

(Revised 9-29-2023)

Maintenance of Effort

2023-2024 LOCAL CONSOLIDATED PLAN

The following are the USD's general education expenditures for Title I Maintenance of Effort. 2020-2021 expenditures are from the 2021-2022 USD budget and 2021-2022 expenditures are from the 2022-2023 USD budget.

D0360 Caldwell	2020-2021 Actuals	2021-2022 Actuals
General Fund (06) <u>Excludes:</u> all federal revenue (except PL 874), reimbursements, 460 repair of buildings, 700 property/equipment, 3300 community services, 4300 architectural and engineering services, and transfers (except Special Reserve Fund).	\$1,444,977	\$1,852,189
Supplemental General Fund (08) <u>Excludes:</u> reimbursements, 460 repair of buildings, 700 property/equipment, 3300 community services, 4300 architectural & engineering services & transfers.	\$744,682	\$551,420
Adult Education Fund (10) <u>Excludes:</u> federal aid & 700 property/equipment.	\$0	\$0
Preschool-Aged At-Risk (4 Year Olds) Fund (11) <u>Excludes:</u> federal aid, reimbursements & 700 property/equipment.	\$20,500	\$5,330
At Risk (K-12) Fund (13) <u>Excludes:</u> federal aid, reimbursements & 700 property/equipment.	\$284,277	\$248,578
Bilingual Education Fund (14) <u>Excludes:</u> federal aid & 700 property/equipment.	\$0	\$0
Virtual Education Fund (15) <u>Excludes:</u> 700 property/equipment.	\$9,955	\$4,120
Driver Training Fund (18) <u>Excludes:</u> 700 property/equipment.	\$3,225	\$3,232
Extraordinary School Program Fund (22) Excludes 700 property/equipment.	\$0	\$0
Food Service Fund (24) <u>Excludes:</u> student receipts, adult receipts, federal aid & 700 property/equipment.	\$0	\$0





D0360 Caldwell	2020-2021 Actuals	2021-2022 Actuals
Professional Development Fund (26) Excludes: federal aid & 700 property/equipment.	\$8,337	\$2,850
Parent Education Program Fund (28) Excludes federal aid and 700 property/equipment.	\$7,000	\$7,000
Summer School Fund (29) <u>Excludes:</u> federal aid, 700 property/equipment & 3300 community services.	\$0	\$0
Special Education Fund (30) <u>Excludes:</u> federal aid, 700 property/equipment & 3300 community services.	\$558,539	\$597,663
Career & Technical Education Fund (34) <u>Excludes:</u> federal aid, 700 property/equipment & 3300 community services.	\$77,996	\$56,390
Special Liability Expense Fund (42)	\$0	\$0
KPERS Special Retirement Contribution Fund (51)	\$278,150	\$292,506
Contingency Reserve Fund (53) <u>Excludes:</u> 460 repair of buildings, 700 property/equipment, 3300 community services & all transfers.	\$0	\$0
Activity Fund (56) Excludes all reimbursements and 700 property/equipment.	\$118,464	\$156,457
Total General Education Expenditures Sum of Funds 06-56 <u>May use higher of</u> : Total General Education Expenditures or ADA per Pupil for MOE.	\$3,556,102	\$3,777,735
Average Daily Attendance (ADA) Submitted to KIDS web application on EOYA collection.	240.45	233.11
Expenditure Per Pupil		
Total General Education Expenditures ÷ ADA <u>May use higher of:</u> Total General Education Expenditures or Expenditure per Pupil for MOE.	\$14,789	\$16,206

For more information, contact:

Sara (Barnes) McCullah Assistant Director School Finance (785) 296-4972 <u>smccullah@ksde.org</u>



Kansas State Department of Education 900 S.W. Jackson Street, Suite 356 Topeka, Kansas 66612-1212

(785) 296-3201

www.ksde.org

ITI F

(Revised 9-29-2023)


Maintenance of Effort

2023-2024 LOCAL CONSOLIDATED PLAN

The following are the USD's general education expenditures for Title I Maintenance of Effort. 2020-2021 expenditures are from the 2021-2022 USD budget and 2021-2022 expenditures are from the 2022-2023 USD budget.

D0361 Chapparral Schools	2020-2021 Actuals	2021-2022 Actuals
General Fund (06) <u>Excludes:</u> all federal revenue (except PL 874), reimbursements, 460 repair of buildings, 700 property/equipment, 3300 community services, 4300 architectural and engineering services, and transfers (except Special Reserve Fund).	\$4,901,983	\$5,182,605
Supplemental General Fund (08) <u>Excludes:</u> reimbursements, 460 repair of buildings, 700 property/equipment, 3300 community services, 4300 architectural & engineering services & transfers.	\$1,299,208	\$1,313,950
Adult Education Fund (10) <u>Excludes:</u> federal aid & 700 property/equipment.	\$0	\$0
Preschool-Aged At-Risk (4 Year Olds) Fund (11) <u>Excludes:</u> federal aid, reimbursements & 700 property/equipment.	\$93,569	\$54,119
At Risk (K-12) Fund (13) <u>Excludes:</u> federal aid, reimbursements & 700 property/equipment.	\$971,393	\$978,491
Bilingual Education Fund (14) <u>Excludes:</u> federal aid & 700 property/equipment.	\$101,221	\$113,739
Virtual Education Fund (15) <u>Excludes:</u> 700 property/equipment.	\$68,500	\$75,000
Driver Training Fund (18) <u>Excludes:</u> 700 property/equipment.	\$2,471	\$3,048
Extraordinary School Program Fund (22) Excludes 700 property/equipment.	\$0	\$0
Food Service Fund (24) <u>Excludes:</u> student receipts, adult receipts, federal aid & 700 property/equipment.	\$0	\$0





D0361 Chapparral Schools	2020-2021 Actuals	2021-2022 Actuals
Professional Development Fund (26) Excludes: federal aid & 700 property/equipment.	\$9,334	\$17,598
Parent Education Program Fund (28) Excludes federal aid and 700 property/equipment.	\$0	\$0
Summer School Fund (29) <u>Excludes:</u> federal aid, 700 property/equipment & 3300 community services.	\$0	\$0
Special Education Fund (30) <u>Excludes:</u> federal aid, 700 property/equipment & 3300 community services.	\$1,668,806	\$1,680,727
Career & Technical Education Fund (34) <u>Excludes:</u> federal aid, 700 property/equipment & 3300 community services.	\$304,998	\$362,857
Special Liability Expense Fund (42)	\$0	\$0
KPERS Special Retirement Contribution Fund (51)	\$797,470	\$862,654
Contingency Reserve Fund (53) <u>Excludes:</u> 460 repair of buildings, 700 property/equipment, 3300 community services & all transfers.	\$24,178	\$23,597
Activity Fund (56) Excludes all reimbursements and 700 property/equipment.	\$151,074	\$240,495
Total General Education Expenditures Sum of Funds 06-56 <u>May use higher of</u> : Total General Education Expenditures or ADA per Pupil for MOE.	\$10,394,205	\$10,908,880
Average Daily Attendance (ADA) Submitted to KIDS web application on EOYA collection.	728.00	739.54
Expenditure Per Pupil		
Total General Education Expenditures ÷ ADA <u>May use higher of</u> : Total General Education Expenditures or Expenditure per Pupil for MOE.	\$14,278	\$14,751

For more information, contact:

Sara (Barnes) McCullah Assistant Director School Finance (785) 296-4972 <u>smccullah@ksde.org</u>



Kansas State Department of Education 900 S.W. Jackson Street, Suite 356 Topeka, Kansas 66612-1212

(785) 296-3201

www.ksde.org

ITI F

(Revised 9-29-2023)

Maintenance of Effort

2023-2024 LOCAL CONSOLIDATED PLAN

The following are the USD's general education expenditures for Title I Maintenance of Effort. 2020-2021 expenditures are from the 2021-2022 USD budget and 2021-2022 expenditures are from the 2022-2023 USD budget.

D0362 Prairie View	2020-2021 Actuals	2021-2022 Actuals
General Fund (06) <u>Excludes:</u> all federal revenue (except PL 874), reimbursements, 460 repair of buildings, 700 property/equipment, 3300 community services, 4300 architectural and engineering services, and transfers (except Special Reserve Fund).	\$5,349,058	\$5,468,246
Supplemental General Fund (08) <u>Excludes:</u> reimbursements, 460 repair of buildings, 700 property/equipment, 3300 community services, 4300 architectural & engineering services & transfers.	\$1,195,655	\$1,265,071
Adult Education Fund (10) Excludes: federal aid & 700 property/equipment.	\$0	\$0
Preschool-Aged At-Risk (4 Year Olds) Fund (11) <u>Excludes:</u> federal aid, reimbursements & 700 property/equipment.	\$0	\$37,648
At Risk (K-12) Fund (13) Excludes: federal aid, reimbursements & 700 property/equipment.	\$1,486,693	\$1,516,579
Bilingual Education Fund (14) <u>Excludes:</u> federal aid & 700 property/equipment.	\$2,206	\$2,208
Virtual Education Fund (15) Excludes: 700 property/equipment.	\$0	\$10,000
Driver Training Fund (18) <u>Excludes:</u> 700 property/equipment.	\$18,589	\$22,084
Extraordinary School Program Fund (22) Excludes 700 property/equipment.	\$0	\$0
Food Service Fund (24) <u>Excludes:</u> student receipts, adult receipts, federal aid & 700 property/equipment.	\$0	\$0





Maintenance of Effort

2023-2024 LOCAL CONSOLIDATED PLAN

D0362 Prairie View	2020-2021 Actuals	2021-2022 Actuals
Professional Development Fund (26) <u>Excludes:</u> federal aid & 700 property/equipment.	\$23,658	\$23,165
Parent Education Program Fund (28) Excludes federal aid and 700 property/equipment.	\$0	\$0
Summer School Fund (29) <u>Excludes:</u> federal aid, 700 property/equipment & 3300 community services.	\$0	\$0
Special Education Fund (30) <u>Excludes:</u> federal aid, 700 property/equipment & 3300 community services.	\$2,222,946	\$2,543,673
Career & Technical Education Fund (34) <u>Excludes:</u> federal aid, 700 property/equipment & 3300 community services.	\$498,940	\$441,793
Special Liability Expense Fund (42)	\$0	\$0
KPERS Special Retirement Contribution Fund (51)	\$1,041,162	\$1,096,044
Contingency Reserve Fund (53) <u>Excludes:</u> 460 repair of buildings, 700 property/equipment, 3300 community services & all transfers.	\$0	\$0
Activity Fund (56) Excludes all reimbursements and 700 property/equipment.	\$178,646	\$192,263
Total General Education Expenditures Sum of Funds 06-56 <u>May use higher of</u> : Total General Education Expenditures or ADA per Pupil for MOE.	\$12,017,553	\$12,618,774
Average Daily Attendance (ADA) Submitted to KIDS web application on EOYA collection.	761.09	778.23
Expenditure Per Pupil		
Total General Education Expenditures ÷ ADA <u>May use higher of</u> : Total General Education Expenditures or Expenditure per Pupil for MOE.	\$15,790	\$16,215

For more information, contact:

Sara (Barnes) McCullah Assistant Director School Finance (785) 296-4972 <u>smccullah@ksde.org</u>



Kansas State Department of Education 900 S.W. Jackson Street, Suite 356 Topeka, Kansas 66612-1212

(785) 296-3201

www.ksde.org

ITI F

(Revised 9-29-2023)

Maintenance of Effort

2023-2024 LOCAL CONSOLIDATED PLAN

The following are the USD's general education expenditures for Title I Maintenance of Effort. 2020-2021 expenditures are from the 2021-2022 USD budget and 2021-2022 expenditures are from the 2022-2023 USD budget.

D0363 Holcomb	2020-2021 Actuals	2021-2022 Actuals
General Fund (06) <u>Excludes:</u> all federal revenue (except PL 874), reimbursements, 460 repair of buildings, 700 property/equipment, 3300 community services, 4300 architectural and engineering services, and transfers (except Special Reserve Fund).	\$6,100,059	\$5,574,959
Supplemental General Fund (08) <u>Excludes:</u> reimbursements, 460 repair of buildings, 700 property/equipment, 3300 community services, 4300 architectural & engineering services & transfers.	\$715,493	\$1,548,293
Adult Education Fund (10) <u>Excludes:</u> federal aid & 700 property/equipment.	\$0	\$0
Preschool-Aged At-Risk (4 Year Olds) Fund (11) <u>Excludes:</u> federal aid, reimbursements & 700 property/equipment.	\$85,871	\$48,845
At Risk (K-12) Fund (13) <u>Excludes:</u> federal aid, reimbursements & 700 property/equipment.	\$843,060	\$1,057,559
Bilingual Education Fund (14) <u>Excludes:</u> federal aid & 700 property/equipment.	\$186,506	\$145,981
Virtual Education Fund (15) Excludes: 700 property/equipment.	\$0	\$0
Driver Training Fund (18) <u>Excludes:</u> 700 property/equipment.	\$10,230	\$11,188
Extraordinary School Program Fund (22) Excludes 700 property/equipment.	\$0	\$0
Food Service Fund (24) <u>Excludes:</u> student receipts, adult receipts, federal aid & 700 property/equipment.	\$96,178	\$0





D0363 Holcomb	2020-2021 Actuals	2021-2022 Actuals
Professional Development Fund (26) Excludes: federal aid & 700 property/equipment.	\$34,519	\$36,099
Parent Education Program Fund (28) Excludes federal aid and 700 property/equipment.	\$75,000	\$72,927
Summer School Fund (29) Excludes: federal aid, 700 property/equipment & 3300 community services.	\$0	\$0
Special Education Fund (30) <u>Excludes:</u> federal aid, 700 property/equipment & 3300 community services.	\$916,277	\$921,013
Career & Technical Education Fund (34) <u>Excludes:</u> federal aid, 700 property/equipment & 3300 community services.	\$200,138	\$197,612
Special Liability Expense Fund (42)	\$0	\$0
KPERS Special Retirement Contribution Fund (51)	\$856,841	\$921,787
Contingency Reserve Fund (53) <u>Excludes:</u> 460 repair of buildings, 700 property/equipment, 3300 community services & all transfers.	\$32,140	\$0
Activity Fund (56) Excludes all reimbursements and 700 property/equipment.	\$116,967	\$136,893
Total General Education Expenditures Sum of Funds 06-56 <u>May use higher of</u> : Total General Education Expenditures or ADA per Pupil for MOE.	\$10,269,279	\$10,673,156
Average Daily Attendance (ADA) Submitted to KIDS web application on EOYA collection.	860.06	940.25
Expenditure Per Pupil Total General Education Expenditures ÷ ADA	¢11040	t11 254
May use higher of: Total General Education Expenditures or Expenditure per Pupil for MOE.	\$11,940	\$11,351

For more information, contact:

Sara (Barnes) McCullah Assistant Director School Finance (785) 296-4972 <u>smccullah@ksde.org</u>



Kansas State Department of Education 900 S.W. Jackson Street, Suite 356 Topeka, Kansas 66612-1212

(785) 296-3201

www.ksde.org

ITI F

(Revised 9-29-2023)

Maintenance of Effort

2023-2024 LOCAL CONSOLIDATED PLAN

The following are the USD's general education expenditures for Title I Maintenance of Effort. 2020-2021 expenditures are from the 2021-2022 USD budget and 2021-2022 expenditures are from the 2022-2023 USD budget.

D0364 Marysville	2020-2021 Actuals	2021-2022 Actuals
General Fund (06) <u>Excludes:</u> all federal revenue (except PL 874), reimbursements, 460 repair of buildings, 700 property/equipment, 3300 community services, 4300 architectural and engineering services, and transfers (except Special Reserve Fund).	\$3,974,116	\$3,946,739
Supplemental General Fund (08) <u>Excludes:</u> reimbursements, 460 repair of buildings, 700 property/equipment, 3300 community services, 4300 architectural & engineering services & transfers.	\$1,772,743	\$1,871,319
Adult Education Fund (10) <u>Excludes:</u> federal aid & 700 property/equipment.	\$0	\$0
Preschool-Aged At-Risk (4 Year Olds) Fund (11) <u>Excludes:</u> federal aid, reimbursements & 700 property/equipment.	\$66,700	\$60,291
At Risk (K-12) Fund (13) <u>Excludes:</u> federal aid, reimbursements & 700 property/equipment.	\$434,815	\$420,478
Bilingual Education Fund (14) <u>Excludes:</u> federal aid & 700 property/equipment.	\$4,249	\$793
Virtual Education Fund (15) Excludes: 700 property/equipment.	\$0	\$0
Driver Training Fund (18) <u>Excludes:</u> 700 property/equipment.	\$18,088	\$9,917
Extraordinary School Program Fund (22) Excludes 700 property/equipment.	\$0	\$0
Food Service Fund (24) <u>Excludes:</u> student receipts, adult receipts, federal aid & 700 property/equipment.	\$0	\$0





D0364 Marysville	2020-2021 Actuals	2021-2022 Actuals
Professional Development Fund (26) <u>Excludes:</u> federal aid & 700 property/equipment.	\$13,995	\$19,970
Parent Education Program Fund (28) Excludes federal aid and 700 property/equipment.	\$0	\$0
Summer School Fund (29) <u>Excludes:</u> federal aid, 700 property/equipment & 3300 community services.	\$0	\$0
Special Education Fund (30) <u>Excludes:</u> federal aid, 700 property/equipment & 3300 community services.	\$1,687,391	\$1,663,994
Career & Technical Education Fund (34) <u>Excludes:</u> federal aid, 700 property/equipment & 3300 community services.	\$298,959	\$238,307
Special Liability Expense Fund (42)	\$0	\$0
KPERS Special Retirement Contribution Fund (51)	\$900,696	\$932,882
Contingency Reserve Fund (53) <u>Excludes:</u> 460 repair of buildings, 700 property/equipment, 3300 community services & all transfers.	\$0	\$0
Activity Fund (56) Excludes all reimbursements and 700 property/equipment.	\$36,072	\$20,534
Total General Education Expenditures Sum of Funds 06-56 <u>May use higher of</u> : Total General Education Expenditures or ADA per Pupil for MOE.	\$9,207,824	\$9,185,224
Average Daily Attendance (ADA) Submitted to KIDS web application on EOYA collection.	680.80	732.95
Expenditure Per Pupil		
Total General Education Expenditures ÷ ADA <u>May use higher of:</u> Total General Education Expenditures or Expenditure per Pupil for MOE.	\$13,525	\$12,532

For more information, contact:

Sara (Barnes) McCullah Assistant Director School Finance (785) 296-4972 <u>smccullah@ksde.org</u>



Kansas State Department of Education 900 S.W. Jackson Street, Suite 356 Topeka, Kansas 66612-1212

(785) 296-3201

www.ksde.org

ITI F

(Revised 9-29-2023)

Maintenance of Effort

2023-2024 LOCAL CONSOLIDATED PLAN

The following are the USD's general education expenditures for Title I Maintenance of Effort. 2020-2021 expenditures are from the 2021-2022 USD budget and 2021-2022 expenditures are from the 2022-2023 USD budget.

D0365 Garnett	2020-2021 Actuals	2021-2022 Actuals
General Fund (06) <u>Excludes:</u> all federal revenue (except PL 874), reimbursements, 460 repair of buildings, 700 property/equipment, 3300 community services, 4300 architectural and engineering services, and transfers (except Special Reserve Fund).	\$5,081,542	\$5,405,309
Supplemental General Fund (08) <u>Excludes:</u> reimbursements, 460 repair of buildings, 700 property/equipment, 3300 community services, 4300 architectural & engineering services & transfers.	\$1,691,842	\$1,509,783
Adult Education Fund (10) <u>Excludes:</u> federal aid & 700 property/equipment.	\$0	\$0
Preschool-Aged At-Risk (4 Year Olds) Fund (11) <u>Excludes:</u> federal aid, reimbursements & 700 property/equipment.	\$29,713	\$18,888
At Risk (K-12) Fund (13) <u>Excludes:</u> federal aid, reimbursements & 700 property/equipment.	\$1,081,658	\$1,073,192
Bilingual Education Fund (14) <u>Excludes:</u> federal aid & 700 property/equipment.	\$0	\$0
Virtual Education Fund (15) Excludes: 700 property/equipment.	\$0	\$6,125
Driver Training Fund (18) <u>Excludes:</u> 700 property/equipment.	\$12,743	\$10,883
Extraordinary School Program Fund (22) Excludes 700 property/equipment.	\$0	\$0
Food Service Fund (24) <u>Excludes:</u> student receipts, adult receipts, federal aid & 700 property/equipment.	\$12,039	\$0





D0365 Garnett	2020-2021 Actuals	2021-2022 Actuals
Professional Development Fund (26) <u>Excludes:</u> federal aid & 700 property/equipment.	\$8,150	\$5,639
Parent Education Program Fund (28) Excludes federal aid and 700 property/equipment.	\$0	\$0
Summer School Fund (29) <u>Excludes:</u> federal aid, 700 property/equipment & 3300 community services.	\$0	\$0
Special Education Fund (30) <u>Excludes:</u> federal aid, 700 property/equipment & 3300 community services.	\$1,738,158	\$1,859,306
Career & Technical Education Fund (34) <u>Excludes:</u> federal aid, 700 property/equipment & 3300 community services.	\$228,641	\$244,736
Special Liability Expense Fund (42)	\$0	\$0
KPERS Special Retirement Contribution Fund (51)	\$947,749	\$986,497
Contingency Reserve Fund (53) <u>Excludes:</u> 460 repair of buildings, 700 property/equipment, 3300 community services & all transfers.	\$0	\$0
Activity Fund (56) Excludes all reimbursements and 700 property/equipment.	\$40,642	\$48,677
Total General Education Expenditures Sum of Funds 06-56 <u>May use higher of</u> : Total General Education Expenditures or ADA per Pupil for MOE.	\$10,872,877	\$11,169,035
Average Daily Attendance (ADA) Submitted to KIDS web application on EOYA collection.	847.14	836.41
Expenditure Per Pupil		
Total General Education Expenditures ÷ ADA <u>May use higher of</u> : Total General Education Expenditures or Expenditure per Pupil for MOE.	\$12,835	\$13,354

For more information, contact:

Sara (Barnes) McCullah Assistant Director School Finance (785) 296-4972 <u>smccullah@ksde.org</u>



Kansas State Department of Education 900 S.W. Jackson Street, Suite 356 Topeka, Kansas 66612-1212

(785) 296-3201

www.ksde.org

ITI F

(Revised 9-29-2023)

Maintenance of Effort

2023-2024 LOCAL CONSOLIDATED PLAN

The following are the USD's general education expenditures for Title I Maintenance of Effort. 2020-2021 expenditures are from the 2021-2022 USD budget and 2021-2022 expenditures are from the 2022-2023 USD budget.

D0366 Woodson	2020-2021 Actuals	2021-2022 Actuals
General Fund (06) <u>Excludes:</u> all federal revenue (except PL 874), reimbursements, 460 repair of buildings, 700 property/equipment, 3300 community services, 4300 architectural and engineering services, and transfers (except Special Reserve Fund).	\$3,097,740	\$2,692,364
Supplemental General Fund (08) <u>Excludes:</u> reimbursements, 460 repair of buildings, 700 property/equipment, 3300 community services, 4300 architectural & engineering services & transfers.	\$327,485	\$694,572
Adult Education Fund (10) <u>Excludes:</u> federal aid & 700 property/equipment.	\$0	\$0
Preschool-Aged At-Risk (4 Year Olds) Fund (11) <u>Excludes:</u> federal aid, reimbursements & 700 property/equipment.	\$58,100	\$56,632
At Risk (K-12) Fund (13) <u>Excludes:</u> federal aid, reimbursements & 700 property/equipment.	\$414,408	\$505,111
Bilingual Education Fund (14) <u>Excludes:</u> federal aid & 700 property/equipment.	\$0	\$0
Virtual Education Fund (15) <u>Excludes:</u> 700 property/equipment.	\$9,730	\$26,475
Driver Training Fund (18) <u>Excludes:</u> 700 property/equipment.	\$8,751	\$4,467
Extraordinary School Program Fund (22) Excludes 700 property/equipment.	\$0	\$0
Food Service Fund (24) <u>Excludes:</u> student receipts, adult receipts, federal aid & 700 property/equipment.	\$0	\$30,184





D0366 Woodson	2020-2021 Actuals	2021-2022 Actuals
Professional Development Fund (26) Excludes: federal aid & 700 property/equipment.	\$5,700	\$2,862
Parent Education Program Fund (28) Excludes federal aid and 700 property/equipment.	\$5,750	\$0
Summer School Fund (29) <u>Excludes:</u> federal aid, 700 property/equipment & 3300 community services.	\$0	\$0
Special Education Fund (30) <u>Excludes:</u> federal aid, 700 property/equipment & 3300 community services.	\$895,420	\$861,606
Career & Technical Education Fund (34) <u>Excludes:</u> federal aid, 700 property/equipment & 3300 community services.	\$338,751	\$356,494
Special Liability Expense Fund (42)	\$0	\$0
KPERS Special Retirement Contribution Fund (51)	\$415,469	\$439,718
Contingency Reserve Fund (53) <u>Excludes:</u> 460 repair of buildings, 700 property/equipment, 3300 community services & all transfers.	\$55,609	\$0
Activity Fund (56) Excludes all reimbursements and 700 property/equipment.	\$25,024	\$32,756
Total General Education Expenditures Sum of Funds 06-56 <u>May use higher of</u> : Total General Education Expenditures or ADA per Pupil for MOE.	\$5,657,937	\$5,703,241
Average Daily Attendance (ADA) Submitted to KIDS web application on EOYA collection.	392.72	377.19
Expenditure Per Pupil		
Total General Education Expenditures ÷ ADA <u>May use higher of:</u> Total General Education Expenditures or Expenditure per Pupil for MOE.	\$14,407	\$15,120

For more information, contact:

Sara (Barnes) McCullah Assistant Director School Finance (785) 296-4972 <u>smccullah@ksde.org</u>



Kansas State Department of Education 900 S.W. Jackson Street, Suite 356 Topeka, Kansas 66612-1212

(785) 296-3201

www.ksde.org

ITI F

(Revised 9-29-2023)


Maintenance of Effort

2023-2024 LOCAL CONSOLIDATED PLAN

The following are the USD's general education expenditures for Title I Maintenance of Effort. 2020-2021 expenditures are from the 2021-2022 USD budget and 2021-2022 expenditures are from the 2022-2023 USD budget.

D0367 Osawatomie	2020-2021 Actuals	2021-2022 Actuals
General Fund (06) <u>Excludes:</u> all federal revenue (except PL 874), reimbursements, 460 repair of buildings, 700 property/equipment, 3300 community services, 4300 architectural and engineering services, and transfers (except Special Reserve Fund).	\$6,114,548	\$5,325,004
Supplemental General Fund (08) <u>Excludes:</u> reimbursements, 460 repair of buildings, 700 property/equipment, 3300 community services, 4300 architectural & engineering services & transfers.	\$1,579,627	\$1,687,455
Adult Education Fund (10) Excludes: federal aid & 700 property/equipment.	\$40,495	\$28,601
Preschool-Aged At-Risk (4 Year Olds) Fund (11) Excludes: federal aid, reimbursements & 700 property/equipment.	\$36,772	\$51,125
At Risk (K-12) Fund (13) Excludes: federal aid, reimbursements & 700 property/equipment.	\$1,316,255	\$1,722,125
Bilingual Education Fund (14) Excludes: federal aid & 700 property/equipment.	\$0	\$0
Virtual Education Fund (15) Excludes: 700 property/equipment.	\$66,770	\$99,068
Driver Training Fund (18) Excludes: 700 property/equipment.	\$18,062	\$20,108
Extraordinary School Program Fund (22) Excludes 700 property/equipment.	\$0	\$0
Food Service Fund (24) <u>Excludes:</u> student receipts, adult receipts, federal aid & 700 property/equipment.	\$0	\$0





D0367 Osawatomie	2020-2021 Actuals	2021-2022 Actuals
Professional Development Fund (26) Excludes: federal aid & 700 property/equipment.	\$37,122	\$23,250
Parent Education Program Fund (28) Excludes federal aid and 700 property/equipment.	\$26,340	\$0
Summer School Fund (29) <u>Excludes:</u> federal aid, 700 property/equipment & 3300 community services.	\$0	\$0
Special Education Fund (30) <u>Excludes:</u> federal aid, 700 property/equipment & 3300 community services.	\$2,861,636	\$2,750,077
Career & Technical Education Fund (34) <u>Excludes:</u> federal aid, 700 property/equipment & 3300 community services.	\$127,607	\$137,784
Special Liability Expense Fund (42)	\$0	\$0
KPERS Special Retirement Contribution Fund (51)	\$1,052,364	\$1,089,340
Contingency Reserve Fund (53) <u>Excludes:</u> 460 repair of buildings, 700 property/equipment, 3300 community services & all transfers.	\$32,430	\$0
Activity Fund (56) Excludes all reimbursements and 700 property/equipment.	\$240,750	\$291,377
Total General Education Expenditures Sum of Funds 06-56 <u>May use higher of</u> : Total General Education Expenditures or ADA per Pupil for MOE.	\$13,550,778	\$13,225,314
Average Daily Attendance (ADA) Submitted to KIDS web application on EOYA collection.	1,047.23	983.27
Expenditure Per Pupil		
Total General Education Expenditures ÷ ADA <u>May use higher of</u> : Total General Education Expenditures or Expenditure per Pupil for MOE.	\$12,940	\$13,450

For more information, contact:

Sara (Barnes) McCullah Assistant Director School Finance (785) 296-4972 <u>smccullah@ksde.org</u>



Kansas State Department of Education 900 S.W. Jackson Street, Suite 356 Topeka, Kansas 66612-1212

(785) 296-3201

www.ksde.org

Maintenance of Effort

2023-2024 LOCAL CONSOLIDATED PLAN

The following are the USD's general education expenditures for Title I Maintenance of Effort. 2020-2021 expenditures are from the 2021-2022 USD budget and 2021-2022 expenditures are from the 2022-2023 USD budget.

D0368 Paola	2020-2021 Actuals	2021-2022 Actuals
General Fund (06) <u>Excludes:</u> all federal revenue (except PL 874), reimbursements, 460 repair of buildings, 700 property/equipment, 3300 community services, 4300 architectural and engineering services, and transfers (except Special Reserve Fund).	\$10,206,713	\$9,836,006
Supplemental General Fund (08) <u>Excludes:</u> reimbursements, 460 repair of buildings, 700 property/equipment, 3300 community services, 4300 architectural & engineering services & transfers.	\$2,378,936	\$2,494,048
Adult Education Fund (10) <u>Excludes:</u> federal aid & 700 property/equipment.	\$64,532	\$65,442
Preschool-Aged At-Risk (4 Year Olds) Fund (11) <u>Excludes:</u> federal aid, reimbursements & 700 property/equipment.	\$0	\$0
At Risk (K-12) Fund (13) <u>Excludes:</u> federal aid, reimbursements & 700 property/equipment.	\$981,759	\$1,161,376
Bilingual Education Fund (14) <u>Excludes:</u> federal aid & 700 property/equipment.	\$10,052	\$12,236
Virtual Education Fund (15) Excludes: 700 property/equipment.	\$194,250	\$93,601
Driver Training Fund (18) <u>Excludes:</u> 700 property/equipment.	\$20,348	\$34,970
Extraordinary School Program Fund (22) Excludes 700 property/equipment.	\$0	\$0
Food Service Fund (24) <u>Excludes:</u> student receipts, adult receipts, federal aid & 700 property/equipment.	\$0	\$0





D0368 Paola	2020-2021 Actuals	2021-2022 Actuals
Professional Development Fund (26) <u>Excludes:</u> federal aid & 700 property/equipment.	\$38,289	\$31,211
Parent Education Program Fund (28) Excludes federal aid and 700 property/equipment.	\$277,027	\$308,518
Summer School Fund (29) <u>Excludes:</u> federal aid, 700 property/equipment & 3300 community services.	\$0	\$0
Special Education Fund (30) <u>Excludes:</u> federal aid, 700 property/equipment & 3300 community services.	\$3,728,431	\$3,334,110
Career & Technical Education Fund (34) <u>Excludes:</u> federal aid, 700 property/equipment & 3300 community services.	\$675,093	\$719,074
Special Liability Expense Fund (42)	\$0	\$0
KPERS Special Retirement Contribution Fund (51)	\$3,389,467	\$3,454,926
Contingency Reserve Fund (53) <u>Excludes:</u> 460 repair of buildings, 700 property/equipment, 3300 community services & all transfers.	\$28,871	\$0
Activity Fund (56) Excludes all reimbursements and 700 property/equipment.	\$161,707	\$175,913
Total General Education Expenditures Sum of Funds 06-56 <u>May use higher of</u> : Total General Education Expenditures or ADA per Pupil for MOE.	\$22,155,475	\$21,721,431
Average Daily Attendance (ADA) Submitted to KIDS web application on EOYA collection.	1,573.21	1,607.87
Expenditure Per Pupil		
Total General Education Expenditures ÷ ADA <u>May use higher of</u> : Total General Education Expenditures or Expenditure per Pupil for MOE.	\$14,083	\$13,509

For more information, contact:

Sara (Barnes) McCullah Assistant Director School Finance (785) 296-4972 <u>smccullah@ksde.org</u>



Kansas State Department of Education 900 S.W. Jackson Street, Suite 356 Topeka, Kansas 66612-1212

(785) 296-3201

www.ksde.org

ITI F

(Revised 9-29-2023)

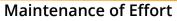
Maintenance of Effort

2023-2024 LOCAL CONSOLIDATED PLAN

The following are the USD's general education expenditures for Title I Maintenance of Effort. 2020-2021 expenditures are from the 2021-2022 USD budget and 2021-2022 expenditures are from the 2022-2023 USD budget.

D0369 Burrton	2020-2021 Actuals	2021-2022 Actuals
General Fund (06) <u>Excludes:</u> all federal revenue (except PL 874), reimbursements, 460 repair of buildings, 700 property/equipment, 3300 community services, 4300 architectural and engineering services, and transfers (except Special Reserve Fund).	\$1,617,193	\$1,652,656
Supplemental General Fund (08) <u>Excludes:</u> reimbursements, 460 repair of buildings, 700 property/equipment, 3300 community services, 4300 architectural & engineering services & transfers.	\$524,610	\$562,745
Adult Education Fund (10) <u>Excludes:</u> federal aid & 700 property/equipment.	\$0	\$0
Preschool-Aged At-Risk (4 Year Olds) Fund (11) <u>Excludes:</u> federal aid, reimbursements & 700 property/equipment.	\$44,338	\$49,158
At Risk (K-12) Fund (13) <u>Excludes:</u> federal aid, reimbursements & 700 property/equipment.	\$86,489	\$190,579
Bilingual Education Fund (14) <u>Excludes:</u> federal aid & 700 property/equipment.	\$1,800	\$823
Virtual Education Fund (15) Excludes: 700 property/equipment.	\$0	\$0
Driver Training Fund (18) <u>Excludes:</u> 700 property/equipment.	\$6,815	\$5,612
Extraordinary School Program Fund (22) Excludes 700 property/equipment.	\$0	\$0
Food Service Fund (24) <u>Excludes:</u> student receipts, adult receipts, federal aid & 700 property/equipment.	\$68,083	\$65,044





D0369 Burrton	2020-2021 Actuals	2021-2022 Actuals
Professional Development Fund (26) Excludes: federal aid & 700 property/equipment.	\$2,827	\$4,478
Parent Education Program Fund (28) Excludes federal aid and 700 property/equipment.	\$0	\$0
Summer School Fund (29) <u>Excludes:</u> federal aid, 700 property/equipment & 3300 community services.	\$0	\$0
Special Education Fund (30) <u>Excludes:</u> federal aid, 700 property/equipment & 3300 community services.	\$345,037	\$473,242
Career & Technical Education Fund (34) <u>Excludes:</u> federal aid, 700 property/equipment & 3300 community services.	\$53,151	\$43,510
Special Liability Expense Fund (42)	\$0	\$0
KPERS Special Retirement Contribution Fund (51)	\$241,725	\$246,191
Contingency Reserve Fund (53) <u>Excludes:</u> 460 repair of buildings, 700 property/equipment, 3300 community services & all transfers.	\$56,100	\$0
Activity Fund (56) Excludes all reimbursements and 700 property/equipment.	\$14,250	\$19,520
Total General Education Expenditures Sum of Funds 06-56 <u>May use higher of</u> : Total General Education Expenditures or ADA per Pupil for MOE.	\$3,062,418	\$3,313,558
Average Daily Attendance (ADA) Submitted to KIDS web application on EOYA collection.	180.04	168.99
Expenditure Per Pupil		
Total General Education Expenditures ÷ ADA <u>May use higher of:</u> Total General Education Expenditures or Expenditure per Pupil for MOE.	\$17,010	\$19,608

For more information, contact:

Sara (Barnes) McCullah Assistant Director School Finance (785) 296-4972 <u>smccullah@ksde.org</u>



Kansas State Department of Education 900 S.W. Jackson Street, Suite 356 Topeka, Kansas 66612-1212

(785) 296-3201

www.ksde.org

ITI F

(Revised 9-29-2023)

Maintenance of Effort

2023-2024 LOCAL CONSOLIDATED PLAN

The following are the USD's general education expenditures for Title I Maintenance of Effort. 2020-2021 expenditures are from the 2021-2022 USD budget and 2021-2022 expenditures are from the 2022-2023 USD budget.

D0371 Montezuma	2020-2021 Actuals	2021-2022 Actuals
General Fund (06) <u>Excludes:</u> all federal revenue (except PL 874), reimbursements, 460 repair of buildings, 700 property/equipment, 3300 community services, 4300 architectural and engineering services, and transfers (except Special Reserve Fund).	\$1,699,983	\$1,617,607
Supplemental General Fund (08) <u>Excludes:</u> reimbursements, 460 repair of buildings, 700 property/equipment, 3300 community services, 4300 architectural & engineering services & transfers.	\$231,088	\$242,907
Adult Education Fund (10) <u>Excludes:</u> federal aid & 700 property/equipment.	\$0	\$0
Preschool-Aged At-Risk (4 Year Olds) Fund (11) <u>Excludes:</u> federal aid, reimbursements & 700 property/equipment.	\$73,132	\$70,975
At Risk (K-12) Fund (13) <u>Excludes:</u> federal aid, reimbursements & 700 property/equipment.	\$158,704	\$126,451
Bilingual Education Fund (14) <u>Excludes:</u> federal aid & 700 property/equipment.	\$127,115	\$103,833
Virtual Education Fund (15) Excludes: 700 property/equipment.	\$82,347	\$81,745
Driver Training Fund (18) <u>Excludes:</u> 700 property/equipment.	\$14,708	\$14,971
Extraordinary School Program Fund (22) Excludes 700 property/equipment.	\$0	\$0
Food Service Fund (24) <u>Excludes:</u> student receipts, adult receipts, federal aid & 700 property/equipment.	\$33,020	\$31,727





D0371 Montezuma	2020-2021 Actuals	2021-2022 Actuals
Professional Development Fund (26) Excludes: federal aid & 700 property/equipment.	\$10,045	\$17,532
Parent Education Program Fund (28) Excludes federal aid and 700 property/equipment.	\$0	\$0
Summer School Fund (29) <u>Excludes:</u> federal aid, 700 property/equipment & 3300 community services.	\$0	\$0
Special Education Fund (30) <u>Excludes:</u> federal aid, 700 property/equipment & 3300 community services.	\$203,326	\$212,725
Career & Technical Education Fund (34) <u>Excludes:</u> federal aid, 700 property/equipment & 3300 community services.	\$118,937	\$121,166
Special Liability Expense Fund (42)	\$0	\$0
KPERS Special Retirement Contribution Fund (51)	\$255,898	\$244,919
Contingency Reserve Fund (53) <u>Excludes:</u> 460 repair of buildings, 700 property/equipment, 3300 community services & all transfers.	\$0	\$0
Activity Fund (56) Excludes all reimbursements and 700 property/equipment.	\$15,000	\$56,940
Total General Education Expenditures Sum of Funds 06-56 <u>May use higher of</u> : Total General Education Expenditures or ADA per Pupil for MOE.	\$3,023,303	\$2,943,498
Average Daily Attendance (ADA) Submitted to KIDS web application on EOYA collection.	199.51	181.95
Expenditure Per Pupil		
Total General Education Expenditures ÷ ADA <u>May use higher of:</u> Total General Education Expenditures or Expenditure per Pupil for MOE.	\$15,154	\$16,178

For more information, contact:

Sara (Barnes) McCullah Assistant Director School Finance (785) 296-4972 <u>smccullah@ksde.org</u>



Kansas State Department of Education 900 S.W. Jackson Street, Suite 356 Topeka, Kansas 66612-1212

(785) 296-3201

www.ksde.org

ITI F

(Revised 9-29-2023)

Maintenance of Effort

2023-2024 LOCAL CONSOLIDATED PLAN

The following are the USD's general education expenditures for Title I Maintenance of Effort. 2020-2021 expenditures are from the 2021-2022 USD budget and 2021-2022 expenditures are from the 2022-2023 USD budget.

D0372 Silver Lake	2020-2021 Actuals	2021-2022 Actuals
General Fund (06) <u>Excludes:</u> all federal revenue (except PL 874), reimbursements, 460 repair of buildings, 700 property/equipment, 3300 community services, 4300 architectural and engineering services, and transfers (except Special Reserve Fund).	\$4,373,896	\$4,528,205
Supplemental General Fund (08) <u>Excludes:</u> reimbursements, 460 repair of buildings, 700 property/equipment, 3300 community services, 4300 architectural & engineering services & transfers.	\$1,236,435	\$1,127,679
Adult Education Fund (10) <u>Excludes:</u> federal aid & 700 property/equipment.	\$0	\$0
Preschool-Aged At-Risk (4 Year Olds) Fund (11) <u>Excludes:</u> federal aid, reimbursements & 700 property/equipment.	\$2,041	\$2,391
At Risk (K-12) Fund (13) <u>Excludes:</u> federal aid, reimbursements & 700 property/equipment.	\$203,213	\$206,616
Bilingual Education Fund (14) <u>Excludes:</u> federal aid & 700 property/equipment.	\$0	\$0
Virtual Education Fund (15) <u>Excludes:</u> 700 property/equipment.	\$8,468	\$3,329
Driver Training Fund (18) <u>Excludes:</u> 700 property/equipment.	\$7,967	\$10,757
Extraordinary School Program Fund (22) Excludes 700 property/equipment.	\$0	\$0
Food Service Fund (24) <u>Excludes:</u> student receipts, adult receipts, federal aid & 700 property/equipment.	\$30,999	\$0





Maintenance of Effort 2023-2024 LOCAL CONSOLIDATED PLAN

D0372 Silver Lake	2020-2021 Actuals	2021-2022 Actuals
Professional Development Fund (26) Excludes: federal aid & 700 property/equipment.	\$23,995	\$18,851
Parent Education Program Fund (28) Excludes federal aid and 700 property/equipment.	\$0	\$0
Summer School Fund (29) <u>Excludes:</u> federal aid, 700 property/equipment & 3300 community services.	\$0	\$0
Special Education Fund (30) <u>Excludes:</u> federal aid, 700 property/equipment & 3300 community services.	\$878,540	\$948,155
Career & Technical Education Fund (34) <u>Excludes:</u> federal aid, 700 property/equipment & 3300 community services.	\$119,601	\$99,935
Special Liability Expense Fund (42)	\$0	\$0
KPERS Special Retirement Contribution Fund (51)	\$720,859	\$759,370
Contingency Reserve Fund (53) <u>Excludes:</u> 460 repair of buildings, 700 property/equipment, 3300 community services & all transfers.	\$0	\$0
Activity Fund (56) Excludes all reimbursements and 700 property/equipment.	\$0	\$153,887
Total General Education Expenditures Sum of Funds 06-56 <u>May use higher of:</u> Total General Education Expenditures or ADA per Pupil for MOE.	\$7,606,014	\$7,859,175
Average Daily Attendance (ADA) Submitted to KIDS web application on EOYA collection.	638.41	664.04
Expenditure Per Pupil Total General Education Expenditures ÷ ADA <u>May use higher of</u> : Total General Education Expenditures or Expenditure per Pupil for MOE.	\$11,914	\$11,835

For more information, contact:

Sara (Barnes) McCullah Assistant Director School Finance (785) 296-4972 smccullah@ksde.org



Kansas State Department of Education 900 S.W. Jackson Street, Suite 356 Topeka, Kansas 66612-1212

(785) 296-3201

www.ksde.org

ITI F

(Revised 9-29-2023)

Maintenance of Effort

2023-2024 LOCAL CONSOLIDATED PLAN

The following are the USD's general education expenditures for Title I Maintenance of Effort. 2020-2021 expenditures are from the 2021-2022 USD budget and 2021-2022 expenditures are from the 2022-2023 USD budget.

D0373 Newton	2020-2021 Actuals	2021-2022 Actuals
General Fund (06) <u>Excludes:</u> all federal revenue (except PL 874), reimbursements, 460 repair of buildings, 700 property/equipment, 3300 community services, 4300 architectural and engineering services, and transfers (except Special Reserve Fund).	\$15,420,344	\$15,695,996
Supplemental General Fund (08) <u>Excludes:</u> reimbursements, 460 repair of buildings, 700 property/equipment, 3300 community services, 4300 architectural & engineering services & transfers.	\$2,575,703	\$2,780,246
Adult Education Fund (10) <u>Excludes:</u> federal aid & 700 property/equipment.	\$19,250	\$19,250
Preschool-Aged At-Risk (4 Year Olds) Fund (11) <u>Excludes:</u> federal aid, reimbursements & 700 property/equipment.	\$243,579	\$218,695
At Risk (K-12) Fund (13) <u>Excludes:</u> federal aid, reimbursements & 700 property/equipment.	\$4,444,283	\$4,677,401
Bilingual Education Fund (14) <u>Excludes:</u> federal aid & 700 property/equipment.	\$310,372	\$241,348
Virtual Education Fund (15) Excludes: 700 property/equipment.	\$34,963	\$29,050
Driver Training Fund (18) <u>Excludes:</u> 700 property/equipment.	\$0	\$3,516
Extraordinary School Program Fund (22) Excludes 700 property/equipment.	\$0	\$0
Food Service Fund (24) <u>Excludes:</u> student receipts, adult receipts, federal aid & 700 property/equipment.	\$0	\$0





D0373 Newton	2020-2021 Actuals	2021-2022 Actuals
Professional Development Fund (26) Excludes: federal aid & 700 property/equipment.	\$162,663	\$124,577
Parent Education Program Fund (28) Excludes federal aid and 700 property/equipment.	\$126,658	\$168,385
Summer School Fund (29) <u>Excludes:</u> federal aid, 700 property/equipment & 3300 community services.	\$13,407	\$10,632
Special Education Fund (30) <u>Excludes:</u> federal aid, 700 property/equipment & 3300 community services.	\$5,652,445	\$5,703,407
Career & Technical Education Fund (34) <u>Excludes:</u> federal aid, 700 property/equipment & 3300 community services.	\$1,467,914	\$1,526,288
Special Liability Expense Fund (42)	\$0	\$0
KPERS Special Retirement Contribution Fund (51)	\$3,846,576	\$3,964,771
Contingency Reserve Fund (53) <u>Excludes:</u> 460 repair of buildings, 700 property/equipment, 3300 community services & all transfers.	\$155,837	\$0
Activity Fund (56) Excludes all reimbursements and 700 property/equipment.	\$228,490	\$230,000
Total General Education Expenditures Sum of Funds 06-56 <u>May use higher of</u> : Total General Education Expenditures or ADA per Pupil for MOE.	\$34,702,484	\$35,393,562
Average Daily Attendance (ADA) Submitted to KIDS web application on EOYA collection.	2,974.42	2,931.29
Expenditure Per Pupil		
Total General Education Expenditures ÷ ADA <u>May use higher of</u> : Total General Education Expenditures or Expenditure per Pupil for MOE.	\$11,667	\$12,074

For more information, contact:

Sara (Barnes) McCullah Assistant Director School Finance (785) 296-4972 <u>smccullah@ksde.org</u>



Kansas State Department of Education 900 S.W. Jackson Street, Suite 356 Topeka, Kansas 66612-1212

(785) 296-3201

www.ksde.org

ITI F

(Revised 9-29-2023)

Maintenance of Effort

2023-2024 LOCAL CONSOLIDATED PLAN

The following are the USD's general education expenditures for Title I Maintenance of Effort. 2020-2021 expenditures are from the 2021-2022 USD budget and 2021-2022 expenditures are from the 2022-2023 USD budget.

D0374 Sublette	2020-2021 Actuals	2021-2022 Actuals
General Fund (06) <u>Excludes:</u> all federal revenue (except PL 874), reimbursements, 460 repair of buildings, 700 property/equipment, 3300 community services, 4300 architectural and engineering services, and transfers (except Special Reserve Fund).	\$2,596,034	\$2,716,075
Supplemental General Fund (08) <u>Excludes:</u> reimbursements, 460 repair of buildings, 700 property/equipment, 3300 community services, 4300 architectural & engineering services & transfers.	\$1,105,026	\$842,352
Adult Education Fund (10) <u>Excludes:</u> federal aid & 700 property/equipment.	\$0	\$0
Preschool-Aged At-Risk (4 Year Olds) Fund (11) <u>Excludes:</u> federal aid, reimbursements & 700 property/equipment.	\$64,019	\$65,761
At Risk (K-12) Fund (13) Excludes: federal aid, reimbursements & 700 property/equipment.	\$730,649	\$715,649
Bilingual Education Fund (14) <u>Excludes:</u> federal aid & 700 property/equipment.	\$218,073	\$218,954
Virtual Education Fund (15) Excludes: 700 property/equipment.	\$0	\$0
Driver Training Fund (18) <u>Excludes:</u> 700 property/equipment.	\$6,451	\$10,560
Extraordinary School Program Fund (22) Excludes 700 property/equipment.	\$104,377	\$123,528
Food Service Fund (24) <u>Excludes:</u> student receipts, adult receipts, federal aid & 700 property/equipment.	\$166,586	\$139,987





D0374 Sublette	2020-2021 Actuals	2021-2022 Actuals
Professional Development Fund (26) Excludes: federal aid & 700 property/equipment.	\$3,965	\$10,273
Parent Education Program Fund (28) Excludes federal aid and 700 property/equipment.	\$0	\$0
Summer School Fund (29) <u>Excludes:</u> federal aid, 700 property/equipment & 3300 community services.	\$0	\$1,233
Special Education Fund (30) <u>Excludes:</u> federal aid, 700 property/equipment & 3300 community services.	\$407,157	\$412,987
Career & Technical Education Fund (34) <u>Excludes:</u> federal aid, 700 property/equipment & 3300 community services.	\$38,445	\$38,034
Special Liability Expense Fund (42)	\$0	\$0
KPERS Special Retirement Contribution Fund (51)	\$592,025	\$588,423
Contingency Reserve Fund (53) <u>Excludes:</u> 460 repair of buildings, 700 property/equipment, 3300 community services & all transfers.	\$110,408	\$52,114
Activity Fund (56) Excludes all reimbursements and 700 property/equipment.	\$17,237	\$24,782
Total General Education Expenditures Sum of Funds 06-56 <u>May use higher of</u> : Total General Education Expenditures or ADA per Pupil for MOE.	\$6,160,452	\$5,960,712
Average Daily Attendance (ADA) Submitted to KIDS web application on EOYA collection.	362.53	344.91
Expenditure Per Pupil		
Total General Education Expenditures ÷ ADA <u>May use higher of:</u> Total General Education Expenditures or Expenditure per Pupil for MOE.	\$16,993	\$17,282

For more information, contact:

Sara (Barnes) McCullah Assistant Director School Finance (785) 296-4972 <u>smccullah@ksde.org</u>



Kansas State Department of Education 900 S.W. Jackson Street, Suite 356 Topeka, Kansas 66612-1212

(785) 296-3201

www.ksde.org

ITI F

(Revised 9-29-2023)

Maintenance of Effort

2023-2024 LOCAL CONSOLIDATED PLAN

The following are the USD's general education expenditures for Title I Maintenance of Effort. 2020-2021 expenditures are from the 2021-2022 USD budget and 2021-2022 expenditures are from the 2022-2023 USD budget.

D0375 Circle	2020-2021 Actuals	2021-2022 Actuals
General Fund (06) <u>Excludes:</u> all federal revenue (except PL 874), reimbursements, 460 repair of buildings, 700 property/equipment, 3300 community services, 4300 architectural and engineering services, and transfers (except Special Reserve Fund).	\$8,488,633	\$9,061,265
Supplemental General Fund (08) <u>Excludes:</u> reimbursements, 460 repair of buildings, 700 property/equipment, 3300 community services, 4300 architectural & engineering services & transfers.	\$2,821,301	\$3,055,182
Adult Education Fund (10) <u>Excludes:</u> federal aid & 700 property/equipment.	\$0	\$0
Preschool-Aged At-Risk (4 Year Olds) Fund (11) <u>Excludes:</u> federal aid, reimbursements & 700 property/equipment.	\$55,641	\$125,698
At Risk (K-12) Fund (13) <u>Excludes:</u> federal aid, reimbursements & 700 property/equipment.	\$908,264	\$1,053,122
Bilingual Education Fund (14) <u>Excludes:</u> federal aid & 700 property/equipment.	\$15,500	\$15,312
Virtual Education Fund (15) Excludes: 700 property/equipment.	\$230,676	\$272,292
Driver Training Fund (18) <u>Excludes:</u> 700 property/equipment.	\$15,540	\$16,299
Extraordinary School Program Fund (22) Excludes 700 property/equipment.	\$0	\$0
Food Service Fund (24) <u>Excludes:</u> student receipts, adult receipts, federal aid & 700 property/equipment.	\$0	\$0





D0375 Circle	2020-2021 Actuals	2021-2022 Actuals
Professional Development Fund (26) Excludes: federal aid & 700 property/equipment.	\$55,366	\$58,915
Parent Education Program Fund (28) Excludes federal aid and 700 property/equipment.	\$0	\$0
Summer School Fund (29) <u>Excludes:</u> federal aid, 700 property/equipment & 3300 community services.	\$0	\$0
Special Education Fund (30) <u>Excludes:</u> federal aid, 700 property/equipment & 3300 community services.	\$2,398,370	\$2,241,358
Career & Technical Education Fund (34) <u>Excludes:</u> federal aid, 700 property/equipment & 3300 community services.	\$620,788	\$509,159
Special Liability Expense Fund (42)	\$0	\$0
KPERS Special Retirement Contribution Fund (51)	\$1,581,659	\$1,683,064
Contingency Reserve Fund (53) <u>Excludes:</u> 460 repair of buildings, 700 property/equipment, 3300 community services & all transfers.	\$0	\$0
Activity Fund (56) Excludes all reimbursements and 700 property/equipment.	\$11,848	\$61,556
Total General Education Expenditures Sum of Funds 06-56 <u>May use higher of</u> : Total General Education Expenditures or ADA per Pupil for MOE.	\$17,203,586	\$18,153,222
Average Daily Attendance (ADA) Submitted to KIDS web application on EOYA collection.	1,820.43	1,799.17
Expenditure Per Pupil		
Total General Education Expenditures ÷ ADA <u>May use higher of</u> : Total General Education Expenditures or Expenditure per Pupil for MOE.	\$9,450	\$10,090

For more information, contact:

Sara (Barnes) McCullah Assistant Director School Finance (785) 296-4972 <u>smccullah@ksde.org</u>



Kansas State Department of Education 900 S.W. Jackson Street, Suite 356 Topeka, Kansas 66612-1212

(785) 296-3201

www.ksde.org

ITI F

(Revised 9-29-2023)

Maintenance of Effort

2023-2024 LOCAL CONSOLIDATED PLAN

The following are the USD's general education expenditures for Title I Maintenance of Effort. 2020-2021 expenditures are from the 2021-2022 USD budget and 2021-2022 expenditures are from the 2022-2023 USD budget.

D0376 Sterling	2020-2021 Actuals	2021-2022 Actuals
General Fund (06) <u>Excludes:</u> all federal revenue (except PL 874), reimbursements, 460 repair of buildings, 700 property/equipment, 3300 community services, 4300 architectural and engineering services, and transfers (except Special Reserve Fund).	\$3,319,703	\$3,325,140
Supplemental General Fund (08) <u>Excludes:</u> reimbursements, 460 repair of buildings, 700 property/equipment, 3300 community services, 4300 architectural & engineering services & transfers.	\$544,091	\$649,561
Adult Education Fund (10) Excludes: federal aid & 700 property/equipment.	\$0	\$0
Preschool-Aged At-Risk (4 Year Olds) Fund (11) Excludes: federal aid, reimbursements & 700 property/equipment.	\$7,490	\$6,823
At Risk (K-12) Fund (13) Excludes: federal aid, reimbursements & 700 property/equipment.	\$156,514	\$333,918
Bilingual Education Fund (14) Excludes: federal aid & 700 property/equipment.	\$0	\$0
Virtual Education Fund (15) Excludes: 700 property/equipment.	\$0	\$0
Driver Training Fund (18) Excludes: 700 property/equipment.	\$11,365	\$0
Extraordinary School Program Fund (22) Excludes 700 property/equipment.	\$0	\$0
Food Service Fund (24) <u>Excludes:</u> student receipts, adult receipts, federal aid & 700 property/equipment.	\$0	\$0





D0376 Sterling	2020-2021 Actuals	2021-2022 Actuals
Professional Development Fund (26) Excludes: federal aid & 700 property/equipment.	\$2,250	\$19,710
Parent Education Program Fund (28) Excludes federal aid and 700 property/equipment.	\$0	\$0
Summer School Fund (29) <u>Excludes:</u> federal aid, 700 property/equipment & 3300 community services.	\$0	\$0
Special Education Fund (30) <u>Excludes:</u> federal aid, 700 property/equipment & 3300 community services.	\$944,716	\$961,639
Career & Technical Education Fund (34) <u>Excludes:</u> federal aid, 700 property/equipment & 3300 community services.	\$170,980	\$182,540
Special Liability Expense Fund (42)	\$0	\$0
KPERS Special Retirement Contribution Fund (51)	\$468,660	\$494,774
Contingency Reserve Fund (53) <u>Excludes:</u> 460 repair of buildings, 700 property/equipment, 3300 community services & all transfers.	\$0	\$0
Activity Fund (56) Excludes all reimbursements and 700 property/equipment.	\$27,542	\$37,605
Total General Education Expenditures Sum of Funds 06-56 <u>May use higher of</u> : Total General Education Expenditures or ADA per Pupil for MOE.	\$5,653,311	\$6,011,710
Average Daily Attendance (ADA) Submitted to KIDS web application on EOYA collection.	467.62	456.45
Expenditure Per Pupil		
Total General Education Expenditures ÷ ADA <u>May use higher of:</u> Total General Education Expenditures or Expenditure per Pupil for MOE.	\$12,090	\$13,171

For more information, contact:

Sara (Barnes) McCullah Assistant Director School Finance (785) 296-4972 <u>smccullah@ksde.org</u>



Kansas State Department of Education 900 S.W. Jackson Street, Suite 356 Topeka, Kansas 66612-1212

(785) 296-3201

www.ksde.org

ITI F

(Revised 9-29-2023)

Maintenance of Effort

2023-2024 LOCAL CONSOLIDATED PLAN

The following are the USD's general education expenditures for Title I Maintenance of Effort. 2020-2021 expenditures are from the 2021-2022 USD budget and 2021-2022 expenditures are from the 2022-2023 USD budget.

D0377 Atchison Co Comm Schools	2020-2021 Actuals	2021-2022 Actuals
General Fund (06) <u>Excludes:</u> all federal revenue (except PL 874), reimbursements, 460 repair of buildings, 700 property/equipment, 3300 community services, 4300 architectural and engineering services, and transfers (except Special Reserve Fund).	\$3,126,077	\$3,162,629
Supplemental General Fund (08) <u>Excludes:</u> reimbursements, 460 repair of buildings, 700 property/equipment, 3300 community services, 4300 architectural & engineering services & transfers.	\$1,046,612	\$1,191,126
Adult Education Fund (10) <u>Excludes:</u> federal aid & 700 property/equipment.	\$0	\$0
Preschool-Aged At-Risk (4 Year Olds) Fund (11) <u>Excludes:</u> federal aid, reimbursements & 700 property/equipment.	\$41,586	\$42,158
At Risk (K-12) Fund (13) <u>Excludes:</u> federal aid, reimbursements & 700 property/equipment.	\$735,873	\$725,684
Bilingual Education Fund (14) <u>Excludes:</u> federal aid & 700 property/equipment.	\$0	\$0
Virtual Education Fund (15) Excludes: 700 property/equipment.	\$10,000	\$15,750
Driver Training Fund (18) <u>Excludes:</u> 700 property/equipment.	\$11,054	\$14,090
Extraordinary School Program Fund (22) Excludes 700 property/equipment.	\$0	\$0
Food Service Fund (24) <u>Excludes:</u> student receipts, adult receipts, federal aid & 700 property/equipment.	\$0	\$0





D0377 Atchison Co Comm Schools	2020-2021 Actuals	2021-2022 Actuals
Professional Development Fund (26) <u>Excludes:</u> federal aid & 700 property/equipment.	\$4,530	\$6,568
Parent Education Program Fund (28) Excludes federal aid and 700 property/equipment.	\$0	\$0
Summer School Fund (29) <u>Excludes:</u> federal aid, 700 property/equipment & 3300 community services.	\$0	\$0
Special Education Fund (30) <u>Excludes:</u> federal aid, 700 property/equipment & 3300 community services.	\$1,044,546	\$1,407,580
Career & Technical Education Fund (34) <u>Excludes:</u> federal aid, 700 property/equipment & 3300 community services.	\$150,709	\$146,117
Special Liability Expense Fund (42)	\$0	\$0
KPERS Special Retirement Contribution Fund (51)	\$464,210	\$477,858
Contingency Reserve Fund (53) <u>Excludes:</u> 460 repair of buildings, 700 property/equipment, 3300 community services & all transfers.	\$0	\$0
Activity Fund (56) Excludes all reimbursements and 700 property/equipment.	\$0	\$69,222
Total General Education Expenditures Sum of Funds 06-56 <u>May use higher of</u> : Total General Education Expenditures or ADA per Pupil for MOE.	\$6,635,197	\$7,258,782
Average Daily Attendance (ADA) Submitted to KIDS web application on EOYA collection.	449.53	448.08
Expenditure Per Pupil		
Total General Education Expenditures ÷ ADA <u>May use higher of:</u> Total General Education Expenditures or Expenditure per Pupil for MOE.	\$14,760	\$16,200

For more information, contact:

Sara (Barnes) McCullah Assistant Director School Finance (785) 296-4972 <u>smccullah@ksde.org</u>



Kansas State Department of Education 900 S.W. Jackson Street, Suite 356 Topeka, Kansas 66612-1212

(785) 296-3201

www.ksde.org

ITI F

(Revised 9-29-2023)

Maintenance of Effort

2023-2024 LOCAL CONSOLIDATED PLAN

The following are the USD's general education expenditures for Title I Maintenance of Effort. 2020-2021 expenditures are from the 2021-2022 USD budget and 2021-2022 expenditures are from the 2022-2023 USD budget.

D0378 Riley County	2020-2021 Actuals	2021-2022 Actuals
General Fund (06) <u>Excludes:</u> all federal revenue (except PL 874), reimbursements, 460 repair of buildings, 700 property/equipment, 3300 community services, 4300 architectural and engineering services, and transfers (except Special Reserve Fund).	\$4,029,318	\$4,259,721
Supplemental General Fund (08) <u>Excludes:</u> reimbursements, 460 repair of buildings, 700 property/equipment, 3300 community services, 4300 architectural & engineering services & transfers.	\$946,749	\$1,007,075
Adult Education Fund (10) <u>Excludes:</u> federal aid & 700 property/equipment.	\$0	\$0
Preschool-Aged At-Risk (4 Year Olds) Fund (11) <u>Excludes:</u> federal aid, reimbursements & 700 property/equipment.	\$0	\$14,118
At Risk (K-12) Fund (13) <u>Excludes:</u> federal aid, reimbursements & 700 property/equipment.	\$248,243	\$341,079
Bilingual Education Fund (14) <u>Excludes:</u> federal aid & 700 property/equipment.	\$0	\$0
Virtual Education Fund (15) Excludes: 700 property/equipment.	\$0	\$0
Driver Training Fund (18) <u>Excludes:</u> 700 property/equipment.	\$24,644	\$11,872
Extraordinary School Program Fund (22) Excludes 700 property/equipment.	\$0	\$0
Food Service Fund (24) <u>Excludes:</u> student receipts, adult receipts, federal aid & 700 property/equipment.	\$0	\$0





D0378 Riley County	2020-2021 Actuals	2021-2022 Actuals
Professional Development Fund (26) <u>Excludes:</u> federal aid & 700 property/equipment.	\$36,564	\$16,869
Parent Education Program Fund (28) Excludes federal aid and 700 property/equipment.	\$0	\$0
Summer School Fund (29) <u>Excludes:</u> federal aid, 700 property/equipment & 3300 community services.	\$0	\$0
Special Education Fund (30) <u>Excludes:</u> federal aid, 700 property/equipment & 3300 community services.	\$1,132,315	\$1,044,797
Career & Technical Education Fund (34) <u>Excludes:</u> federal aid, 700 property/equipment & 3300 community services.	\$235,485	\$178,597
Special Liability Expense Fund (42)	\$0	\$0
KPERS Special Retirement Contribution Fund (51)	\$578,589	\$589,929
Contingency Reserve Fund (53) <u>Excludes:</u> 460 repair of buildings, 700 property/equipment, 3300 community services & all transfers.	\$0	\$0
Activity Fund (56) Excludes all reimbursements and 700 property/equipment.	\$36,495	\$78,744
Total General Education Expenditures Sum of Funds 06-56 <u>May use higher of</u> : Total General Education Expenditures or ADA per Pupil for MOE.	\$7,268,402	\$7,542,801
Average Daily Attendance (ADA) Submitted to KIDS web application on EOYA collection.	647.34	640.64
Expenditure Per Pupil		
Total General Education Expenditures ÷ ADA <u>May use higher of</u> : Total General Education Expenditures or Expenditure per Pupil for MOE.	\$11,228	\$11,774

For more information, contact:

Sara (Barnes) McCullah Assistant Director School Finance (785) 296-4972 <u>smccullah@ksde.org</u>



Kansas State Department of Education 900 S.W. Jackson Street, Suite 356 Topeka, Kansas 66612-1212

(785) 296-3201

www.ksde.org

ITI F

(Revised 9-29-2023)

Maintenance of Effort

2023-2024 LOCAL CONSOLIDATED PLAN

The following are the USD's general education expenditures for Title I Maintenance of Effort. 2020-2021 expenditures are from the 2021-2022 USD budget and 2021-2022 expenditures are from the 2022-2023 USD budget.

D0379 Clay Center	2020-2021 Actuals	2021-2022 Actuals
General Fund (06) <u>Excludes:</u> all federal revenue (except PL 874), reimbursements, 460 repair of buildings, 700 property/equipment, 3300 community services, 4300 architectural and engineering services, and transfers (except Special Reserve Fund).	\$7,215,536	\$7,152,828
Supplemental General Fund (08) <u>Excludes:</u> reimbursements, 460 repair of buildings, 700 property/equipment, 3300 community services, 4300 architectural & engineering services & transfers.	\$1,044,335	\$1,505,347
Adult Education Fund (10) <u>Excludes:</u> federal aid & 700 property/equipment.	\$0	\$0
Preschool-Aged At-Risk (4 Year Olds) Fund (11) Excludes: federal aid, reimbursements & 700 property/equipment.	\$28,139	\$42,523
At Risk (K-12) Fund (13) Excludes: federal aid, reimbursements & 700 property/equipment.	\$882,533	\$1,049,279
Bilingual Education Fund (14) <u>Excludes:</u> federal aid & 700 property/equipment.	\$5,000	\$5,000
Virtual Education Fund (15) Excludes: 700 property/equipment.	\$74,231	\$51,834
Driver Training Fund (18) <u>Excludes:</u> 700 property/equipment.	\$26,776	\$20,556
Extraordinary School Program Fund (22) Excludes 700 property/equipment.	\$0	\$0
Food Service Fund (24) <u>Excludes:</u> student receipts, adult receipts, federal aid & 700 property/equipment.	\$0	\$0





Maintenance of Effort 2023-2024 LOCAL CONSOLIDATED PLAN

D0379 Clay Center	2020-2021 Actuals	2021-2022 Actuals
Professional Development Fund (26) <u>Excludes:</u> federal aid & 700 property/equipment.	\$17,238	\$22,548
Parent Education Program Fund (28) Excludes federal aid and 700 property/equipment.	\$91,788	\$92,964
Summer School Fund (29) <u>Excludes:</u> federal aid, 700 property/equipment & 3300 community services.	\$0	\$0
Special Education Fund (30) <u>Excludes:</u> federal aid, 700 property/equipment & 3300 community services.	\$1,924,755	\$1,834,394
Career & Technical Education Fund (34) <u>Excludes:</u> federal aid, 700 property/equipment & 3300 community services.	\$514,642	\$512,599
Special Liability Expense Fund (42)	\$0	\$0
KPERS Special Retirement Contribution Fund (51)	\$1,533,178	\$1,575,951
Contingency Reserve Fund (53) <u>Excludes:</u> 460 repair of buildings, 700 property/equipment, 3300 community services & all transfers.	\$154,839	\$0
Activity Fund (56) Excludes all reimbursements and 700 property/equipment.	\$152,957	\$282,871
Total General Education Expenditures Sum of Funds 06-56 <u>May use higher of</u> : Total General Education Expenditures or ADA per Pupil for MOE.	\$13,665,947	\$14,148,694
Average Daily Attendance (ADA) Submitted to KIDS web application on EOYA collection.	1,224.48	1,295.30
Expenditure Per Pupil Total General Education Expenditures ÷ ADA <u>May use higher of</u> : Total General Education Expenditures or Expenditure per Pupil for MOE.	\$11,161	\$10,923

For more information, contact:

Sara (Barnes) McCullah Assistant Director School Finance (785) 296-4972 smccullah@ksde.org



Kansas State Department of Education 900 S.W. Jackson Street, Suite 356 Topeka, Kansas 66612-1212

(785) 296-3201

www.ksde.org

ITI F

(Revised 9-29-2023)

Maintenance of Effort

2023-2024 LOCAL CONSOLIDATED PLAN

The following are the USD's general education expenditures for Title I Maintenance of Effort. 2020-2021 expenditures are from the 2021-2022 USD budget and 2021-2022 expenditures are from the 2022-2023 USD budget.

D0380 Vermillion	2020-2021 Actuals	2021-2022 Actuals
General Fund (06) <u>Excludes:</u> all federal revenue (except PL 874), reimbursements, 460 repair of buildings, 700 property/equipment, 3300 community services, 4300 architectural and engineering services, and transfers (except Special Reserve Fund).	\$3,738,015	\$3,833,709
Supplemental General Fund (08) <u>Excludes:</u> reimbursements, 460 repair of buildings, 700 property/equipment, 3300 community services, 4300 architectural & engineering services & transfers.	\$563,799	\$622,431
Adult Education Fund (10) <u>Excludes:</u> federal aid & 700 property/equipment.	\$0	\$0
Preschool-Aged At-Risk (4 Year Olds) Fund (11) <u>Excludes:</u> federal aid, reimbursements & 700 property/equipment.	\$124,373	\$129,758
At Risk (K-12) Fund (13) <u>Excludes:</u> federal aid, reimbursements & 700 property/equipment.	\$293,701	\$313,436
Bilingual Education Fund (14) <u>Excludes:</u> federal aid & 700 property/equipment.	\$0	\$0
Virtual Education Fund (15) Excludes: 700 property/equipment.	\$0	\$0
Driver Training Fund (18) <u>Excludes:</u> 700 property/equipment.	\$16,926	\$11,067
Extraordinary School Program Fund (22) Excludes 700 property/equipment.	\$0	\$0
Food Service Fund (24) <u>Excludes:</u> student receipts, adult receipts, federal aid & 700 property/equipment.	\$72,252	\$0





D0380 Vermillion	2020-2021 Actuals	2021-2022 Actuals
Professional Development Fund (26) Excludes: federal aid & 700 property/equipment.	\$7,829	\$24,677
Parent Education Program Fund (28) Excludes federal aid and 700 property/equipment.	\$41,396	\$34,349
Summer School Fund (29) <u>Excludes:</u> federal aid, 700 property/equipment & 3300 community services.	\$0	\$0
Special Education Fund (30) <u>Excludes:</u> federal aid, 700 property/equipment & 3300 community services.	\$546,678	\$545,868
Career & Technical Education Fund (34) <u>Excludes:</u> federal aid, 700 property/equipment & 3300 community services.	\$359,230	\$374,104
Special Liability Expense Fund (42)	\$0	\$0
KPERS Special Retirement Contribution Fund (51)	\$499,853	\$520,183
Contingency Reserve Fund (53) <u>Excludes:</u> 460 repair of buildings, 700 property/equipment, 3300 community services & all transfers.	\$0	\$0
Activity Fund (56) Excludes all reimbursements and 700 property/equipment.	\$85,097	\$112,780
Total General Education Expenditures Sum of Funds 06-56 <u>May use higher of</u> : Total General Education Expenditures or ADA per Pupil for MOE.	\$6,349,149	\$6,522,362
Average Daily Attendance (ADA) Submitted to KIDS web application on EOYA collection.	589.49	687.23
Expenditure Per Pupil		
Total General Education Expenditures ÷ ADA <u>May use higher of</u> : Total General Education Expenditures or Expenditure per Pupil for MOE.	\$10,771	\$9,491

For more information, contact:

Sara (Barnes) McCullah Assistant Director School Finance (785) 296-4972 <u>smccullah@ksde.org</u>



Kansas State Department of Education 900 S.W. Jackson Street, Suite 356 Topeka, Kansas 66612-1212

(785) 296-3201

www.ksde.org

ITI F

(Revised 9-29-2023)

Maintenance of Effort

2023-2024 LOCAL CONSOLIDATED PLAN

The following are the USD's general education expenditures for Title I Maintenance of Effort. 2020-2021 expenditures are from the 2021-2022 USD budget and 2021-2022 expenditures are from the 2022-2023 USD budget.

D0381 Spearville	2020-2021 Actuals	2021-2022 Actuals
General Fund (06) <u>Excludes:</u> all federal revenue (except PL 874), reimbursements, 460 repair of buildings, 700 property/equipment, 3300 community services, 4300 architectural and engineering services, and transfers (except Special Reserve Fund).	\$2,361,755	\$2,340,170
Supplemental General Fund (08) <u>Excludes:</u> reimbursements, 460 repair of buildings, 700 property/equipment, 3300 community services, 4300 architectural & engineering services & transfers.	\$552,471	\$638,389
Adult Education Fund (10) <u>Excludes:</u> federal aid & 700 property/equipment.	\$0	\$0
Preschool-Aged At-Risk (4 Year Olds) Fund (11) <u>Excludes:</u> federal aid, reimbursements & 700 property/equipment.	\$77,182	\$78,317
At Risk (K-12) Fund (13) <u>Excludes:</u> federal aid, reimbursements & 700 property/equipment.	\$172,706	\$171,408
Bilingual Education Fund (14) <u>Excludes:</u> federal aid & 700 property/equipment.	\$5,941	\$5,500
Virtual Education Fund (15) Excludes: 700 property/equipment.	\$0	\$0
Driver Training Fund (18) <u>Excludes:</u> 700 property/equipment.	\$2,159	\$44
Extraordinary School Program Fund (22) Excludes 700 property/equipment.	\$0	\$0
Food Service Fund (24) <u>Excludes:</u> student receipts, adult receipts, federal aid & 700 property/equipment.	\$0	\$0





Maintenance of Effort

2023-2024 LOCAL CONSOLIDATED PLAN

D0381 Spearville	2020-2021 Actuals	2021-2022 Actuals
Professional Development Fund (26) Excludes: federal aid & 700 property/equipment.	\$11,991	\$13,465
Parent Education Program Fund (28) Excludes federal aid and 700 property/equipment.	\$0	\$0
Summer School Fund (29) <u>Excludes:</u> federal aid, 700 property/equipment & 3300 community services.	\$0	\$0
Special Education Fund (30) <u>Excludes:</u> federal aid, 700 property/equipment & 3300 community services.	\$370,406	\$345,988
Career & Technical Education Fund (34) <u>Excludes:</u> federal aid, 700 property/equipment & 3300 community services.	\$57,065	\$59,581
Special Liability Expense Fund (42)	\$0	\$0
KPERS Special Retirement Contribution Fund (51)	\$311,646	\$323,426
Contingency Reserve Fund (53) <u>Excludes:</u> 460 repair of buildings, 700 property/equipment, 3300 community services & all transfers.	\$25,546	\$0
Activity Fund (56) Excludes all reimbursements and 700 property/equipment.	\$26,931	\$37,309
Total General Education Expenditures Sum of Funds 06-56 <u>May use higher of</u> : Total General Education Expenditures or ADA per Pupil for MOE.	\$3,975,799	\$4,013,597
Average Daily Attendance (ADA) Submitted to KIDS web application on EOYA collection.	313.73	314.38
Expenditure Per Pupil		
Total General Education Expenditures ÷ ADA <u>May use higher of:</u> Total General Education Expenditures or Expenditure per Pupil for MOE.	\$12,673	\$12,767

For more information, contact:

Sara (Barnes) McCullah Assistant Director School Finance (785) 296-4972 <u>smccullah@ksde.org</u>



Kansas State Department of Education 900 S.W. Jackson Street, Suite 356 Topeka, Kansas 66612-1212

(785) 296-3201

www.ksde.org

ITI F

(Revised 9-29-2023)

Maintenance of Effort

2023-2024 LOCAL CONSOLIDATED PLAN

The following are the USD's general education expenditures for Title I Maintenance of Effort. 2020-2021 expenditures are from the 2021-2022 USD budget and 2021-2022 expenditures are from the 2022-2023 USD budget.

D0382 Pratt	2020-2021 Actuals	2021-2022 Actuals
General Fund (06) <u>Excludes:</u> all federal revenue (except PL 874), reimbursements, 460 repair of buildings, 700 property/equipment, 3300 community services, 4300 architectural and engineering services, and transfers (except Special Reserve Fund).	\$6,468,617	\$6,446,121
Supplemental General Fund (08) <u>Excludes:</u> reimbursements, 460 repair of buildings, 700 property/equipment, 3300 community services, 4300 architectural & engineering services & transfers.	\$995,421	\$1,211,432
Adult Education Fund (10) Excludes: federal aid & 700 property/equipment.	\$0	\$0
Preschool-Aged At-Risk (4 Year Olds) Fund (11) <u>Excludes:</u> federal aid, reimbursements & 700 property/equipment.	\$98,146	\$44,962
At Risk (K-12) Fund (13) <u>Excludes:</u> federal aid, reimbursements & 700 property/equipment.	\$936,849	\$1,351,222
Bilingual Education Fund (14) <u>Excludes:</u> federal aid & 700 property/equipment.	\$101,445	\$115,600
Virtual Education Fund (15) Excludes: 700 property/equipment.	\$88,022	\$63,906
Driver Training Fund (18) <u>Excludes:</u> 700 property/equipment.	\$15,006	\$934
Extraordinary School Program Fund (22) Excludes 700 property/equipment.	\$75,394	\$54,611
Food Service Fund (24) <u>Excludes:</u> student receipts, adult receipts, federal aid & 700 property/equipment.	\$7,989	\$0





D0382 Pratt	2020-2021 Actuals	2021-2022 Actuals
Professional Development Fund (26) <u>Excludes:</u> federal aid & 700 property/equipment.	\$6,891	\$24,629
Parent Education Program Fund (28) Excludes federal aid and 700 property/equipment.	\$35,496	\$37,330
Summer School Fund (29) <u>Excludes:</u> federal aid, 700 property/equipment & 3300 community services.	\$0	\$603
Special Education Fund (30) <u>Excludes:</u> federal aid, 700 property/equipment & 3300 community services.	\$2,253,885	\$2,364,420
Career & Technical Education Fund (34) <u>Excludes:</u> federal aid, 700 property/equipment & 3300 community services.	\$253,496	\$251,022
Special Liability Expense Fund (42)	\$0	\$0
KPERS Special Retirement Contribution Fund (51)	\$926,418	\$992,376
Contingency Reserve Fund (53) <u>Excludes:</u> 460 repair of buildings, 700 property/equipment, 3300 community services & all transfers.	\$25,955	\$0
Activity Fund (56) Excludes all reimbursements and 700 property/equipment.	\$82,261	\$198,956
Total General Education Expenditures Sum of Funds 06-56 <u>May use higher of</u> : Total General Education Expenditures or ADA per Pupil for MOE.	\$12,371,291	\$13,158,124
Average Daily Attendance (ADA) Submitted to KIDS web application on EOYA collection.	1,222.73	1,155.40
Expenditure Per Pupil		
Total General Education Expenditures ÷ ADA <u>May use higher of</u> : Total General Education Expenditures or Expenditure per Pupil for MOE.	\$10,118	\$11,388

For more information, contact:

Sara (Barnes) McCullah Assistant Director School Finance (785) 296-4972 <u>smccullah@ksde.org</u>



Kansas State Department of Education 900 S.W. Jackson Street, Suite 356 Topeka, Kansas 66612-1212

(785) 296-3201

www.ksde.org

ITI F

(Revised 9-29-2023)

Maintenance of Effort

2023-2024 LOCAL CONSOLIDATED PLAN

The following are the USD's general education expenditures for Title I Maintenance of Effort. 2020-2021 expenditures are from the 2021-2022 USD budget and 2021-2022 expenditures are from the 2022-2023 USD budget.

D0383 Manhattan	2020-2021 Actuals	2021-2022 Actuals
General Fund (06) <u>Excludes:</u> all federal revenue (except PL 874), reimbursements, 460 repair of buildings, 700 property/equipment, 3300 community services, 4300 architectural and engineering services, and transfers (except Special Reserve Fund).	\$33,992,049	\$32,722,952
Supplemental General Fund (08) <u>Excludes:</u> reimbursements, 460 repair of buildings, 700 property/equipment, 3300 community services, 4300 architectural & engineering services & transfers.	\$5,823,642	\$10,672,008
Adult Education Fund (10) <u>Excludes:</u> federal aid & 700 property/equipment.	\$50,000	\$88,543
Preschool-Aged At-Risk (4 Year Olds) Fund (11) <u>Excludes:</u> federal aid, reimbursements & 700 property/equipment.	\$127,100	\$251,693
At Risk (K-12) Fund (13) <u>Excludes:</u> federal aid, reimbursements & 700 property/equipment.	\$3,443,422	\$3,790,719
Bilingual Education Fund (14) <u>Excludes:</u> federal aid & 700 property/equipment.	\$414,673	\$461,391
Virtual Education Fund (15) Excludes: 700 property/equipment.	\$879,723	\$1,105,804
Driver Training Fund (18) <u>Excludes:</u> 700 property/equipment.	\$111,665	\$140,654
Extraordinary School Program Fund (22) Excludes 700 property/equipment.	\$0	\$0
Food Service Fund (24) <u>Excludes:</u> student receipts, adult receipts, federal aid & 700 property/equipment.	\$0	\$0





D0383 Manhattan	2020-2021 Actuals	2021-2022 Actuals
Professional Development Fund (26) <u>Excludes:</u> federal aid & 700 property/equipment.	\$52,407	\$53,817
Parent Education Program Fund (28) Excludes federal aid and 700 property/equipment.	\$319,561	\$304,941
Summer School Fund (29) <u>Excludes:</u> federal aid, 700 property/equipment & 3300 community services.	\$11,930	\$11,128
Special Education Fund (30) <u>Excludes:</u> federal aid, 700 property/equipment & 3300 community services.	\$13,002,696	\$13,230,749
Career & Technical Education Fund (34) <u>Excludes:</u> federal aid, 700 property/equipment & 3300 community services.	\$802,661	\$897,361
Special Liability Expense Fund (42)	\$0	\$0
KPERS Special Retirement Contribution Fund (51)	\$6,999,991	\$7,556,352
Contingency Reserve Fund (53) <u>Excludes:</u> 460 repair of buildings, 700 property/equipment, 3300 community services & all transfers.	\$240,172	\$732,119
Activity Fund (56) Excludes all reimbursements and 700 property/equipment.	\$161,375	\$343,595
Total General Education Expenditures Sum of Funds 06-56 <u>May use higher of</u> : Total General Education Expenditures or ADA per Pupil for MOE.	\$66,433,067	\$72,363,826
Average Daily Attendance (ADA) Submitted to KIDS web application on EOYA collection.	6,274.66	6,429.46
Expenditure Per Pupil		
Total General Education Expenditures ÷ ADA <u>May use higher of</u> : Total General Education Expenditures or Expenditure per Pupil for MOE.	\$10,588	\$11,255

For more information, contact:

Sara (Barnes) McCullah Assistant Director School Finance (785) 296-4972 <u>smccullah@ksde.org</u>



Kansas State Department of Education 900 S.W. Jackson Street, Suite 356 Topeka, Kansas 66612-1212

(785) 296-3201

www.ksde.org

ITI F

(Revised 9-29-2023)

Maintenance of Effort

2023-2024 LOCAL CONSOLIDATED PLAN

The following are the USD's general education expenditures for Title I Maintenance of Effort. 2020-2021 expenditures are from the 2021-2022 USD budget and 2021-2022 expenditures are from the 2022-2023 USD budget.

D0384 Blue Valley	2020-2021 Actuals	2021-2022 Actuals
General Fund (06) <u>Excludes:</u> all federal revenue (except PL 874), reimbursements, 460 repair of buildings, 700 property/equipment, 3300 community services, 4300 architectural and engineering services, and transfers (except Special Reserve Fund).	\$1,722,245	\$1,871,003
Supplemental General Fund (08) <u>Excludes:</u> reimbursements, 460 repair of buildings, 700 property/equipment, 3300 community services, 4300 architectural & engineering services & transfers.	\$258,750	\$241,044
Adult Education Fund (10) <u>Excludes:</u> federal aid & 700 property/equipment.	\$0	\$0
Preschool-Aged At-Risk (4 Year Olds) Fund (11) <u>Excludes:</u> federal aid, reimbursements & 700 property/equipment.	\$20,045	\$25,114
At Risk (K-12) Fund (13) <u>Excludes:</u> federal aid, reimbursements & 700 property/equipment.	\$90,000	\$139,393
Bilingual Education Fund (14) <u>Excludes:</u> federal aid & 700 property/equipment.	\$0	\$0
Virtual Education Fund (15) Excludes: 700 property/equipment.	\$0	\$0
Driver Training Fund (18) <u>Excludes:</u> 700 property/equipment.	\$3,561	\$214
Extraordinary School Program Fund (22) Excludes 700 property/equipment.	\$0	\$0
Food Service Fund (24) <u>Excludes:</u> student receipts, adult receipts, federal aid & 700 property/equipment.	\$123,365	\$14,922





Maintenance of Effort

2023-2024 LOCAL CONSOLIDATED PLAN

D0384 Blue Valley	2020-2021 Actuals	2021-2022 Actuals
Professional Development Fund (26) Excludes: federal aid & 700 property/equipment.	\$2,798	\$3,142
Parent Education Program Fund (28) Excludes federal aid and 700 property/equipment.	\$0	\$0
Summer School Fund (29) <u>Excludes:</u> federal aid, 700 property/equipment & 3300 community services.	\$0	\$0
Special Education Fund (30) <u>Excludes:</u> federal aid, 700 property/equipment & 3300 community services.	\$492,672	\$456,368
Career & Technical Education Fund (34) <u>Excludes:</u> federal aid, 700 property/equipment & 3300 community services.	\$204,989	\$219,146
Special Liability Expense Fund (42)	\$0	\$0
KPERS Special Retirement Contribution Fund (51)	\$191,350	\$220,979
Contingency Reserve Fund (53) <u>Excludes:</u> 460 repair of buildings, 700 property/equipment, 3300 community services & all transfers.	\$0	\$0
Activity Fund (56) Excludes all reimbursements and 700 property/equipment.	\$15,367	\$29,425
Total General Education Expenditures Sum of Funds 06-56 <u>May use higher of</u> : Total General Education Expenditures or ADA per Pupil for MOE.	\$3,125,142	\$3,220,750
Average Daily Attendance (ADA) Submitted to KIDS web application on EOYA collection.	201.16	237.90
Expenditure Per Pupil		
Total General Education Expenditures ÷ ADA <u>May use higher of</u> : Total General Education Expenditures or Expenditure per Pupil for MOE.	\$15,536	\$13,538

For more information, contact:

Sara (Barnes) McCullah Assistant Director School Finance (785) 296-4972 <u>smccullah@ksde.org</u>



Kansas State Department of Education 900 S.W. Jackson Street, Suite 356 Topeka, Kansas 66612-1212

(785) 296-3201

www.ksde.org

ITI F

(Revised 9-29-2023)

Maintenance of Effort

2023-2024 LOCAL CONSOLIDATED PLAN

The following are the USD's general education expenditures for Title I Maintenance of Effort. 2020-2021 expenditures are from the 2021-2022 USD budget and 2021-2022 expenditures are from the 2022-2023 USD budget.

D0385 Andover	2020-2021 Actuals	2021-2022 Actuals
General Fund (06) <u>Excludes:</u> all federal revenue (except PL 874), reimbursements, 460 repair of buildings, 700 property/equipment, 3300 community services, 4300 architectural and engineering services, and transfers (except Special Reserve Fund).	\$28,118,875	\$29,007,966
Supplemental General Fund (08) <u>Excludes:</u> reimbursements, 460 repair of buildings, 700 property/equipment, 3300 community services, 4300 architectural & engineering services & transfers.	\$8,084,930	\$9,540,156
Adult Education Fund (10) <u>Excludes:</u> federal aid & 700 property/equipment.	\$0	\$0
Preschool-Aged At-Risk (4 Year Olds) Fund (11) <u>Excludes:</u> federal aid, reimbursements & 700 property/equipment.	\$323,390	\$357,684
At Risk (K-12) Fund (13) <u>Excludes:</u> federal aid, reimbursements & 700 property/equipment.	\$1,230,385	\$1,418,674
Bilingual Education Fund (14) <u>Excludes:</u> federal aid & 700 property/equipment.	\$370,790	\$382,429
Virtual Education Fund (15) Excludes: 700 property/equipment.	\$3,861,163	\$3,016,358
Driver Training Fund (18) <u>Excludes:</u> 700 property/equipment.	\$64,033	\$32,883
Extraordinary School Program Fund (22) Excludes 700 property/equipment.	\$0	\$0
Food Service Fund (24) <u>Excludes:</u> student receipts, adult receipts, federal aid & 700 property/equipment.	\$39,226	\$0





D0385 Andover	2020-2021 Actuals	2021-2022 Actuals
Professional Development Fund (26) Excludes: federal aid & 700 property/equipment.	\$61,790	\$40,631
Parent Education Program Fund (28) Excludes federal aid and 700 property/equipment.	\$0	\$0
Summer School Fund (29) <u>Excludes:</u> federal aid, 700 property/equipment & 3300 community services.	\$12,806	\$10,103
Special Education Fund (30) <u>Excludes:</u> federal aid, 700 property/equipment & 3300 community services.	\$7,378,427	\$7,913,669
Career & Technical Education Fund (34) <u>Excludes:</u> federal aid, 700 property/equipment & 3300 community services.	\$740,559	\$737,230
Special Liability Expense Fund (42)	\$0	\$0
KPERS Special Retirement Contribution Fund (51)	\$4,264,611	\$4,649,267
Contingency Reserve Fund (53) <u>Excludes:</u> 460 repair of buildings, 700 property/equipment, 3300 community services & all transfers.	\$100,815	\$349,667
Activity Fund (56) Excludes all reimbursements and 700 property/equipment.	\$191,510	\$580,434
Total General Education Expenditures Sum of Funds 06-56 <u>May use higher of</u> : Total General Education Expenditures or ADA per Pupil for MOE.	\$54,843,310	\$58,037,151
Average Daily Attendance (ADA) Submitted to KIDS web application on EOYA collection.	5,437.04	5,731.52
Expenditure Per Pupil		
Total General Education Expenditures ÷ ADA <u>May use higher of:</u> Total General Education Expenditures or Expenditure per Pupil for MOE.	\$10,087	\$10,126

For more information, contact:

Sara (Barnes) McCullah Assistant Director School Finance (785) 296-4972 <u>smccullah@ksde.org</u>



Kansas State Department of Education 900 S.W. Jackson Street, Suite 356 Topeka, Kansas 66612-1212

(785) 296-3201

www.ksde.org

ITI F

(Revised 9-29-2023)

Maintenance of Effort

2023-2024 LOCAL CONSOLIDATED PLAN

The following are the USD's general education expenditures for Title I Maintenance of Effort. 2020-2021 expenditures are from the 2021-2022 USD budget and 2021-2022 expenditures are from the 2022-2023 USD budget.

D0386 Madison-Virgil	2020-2021 Actuals	2021-2022 Actuals
General Fund (06) <u>Excludes:</u> all federal revenue (except PL 874), reimbursements, 460 repair of buildings, 700 property/equipment, 3300 community services, 4300 architectural and engineering services, and transfers (except Special Reserve Fund).	\$1,715,339	\$1,728,621
Supplemental General Fund (08) <u>Excludes:</u> reimbursements, 460 repair of buildings, 700 property/equipment, 3300 community services, 4300 architectural & engineering services & transfers.	\$345,320	\$563,540
Adult Education Fund (10) <u>Excludes:</u> federal aid & 700 property/equipment.	\$0	\$0
Preschool-Aged At-Risk (4 Year Olds) Fund (11) <u>Excludes:</u> federal aid, reimbursements & 700 property/equipment.	\$21,000	\$16,687
At Risk (K-12) Fund (13) <u>Excludes:</u> federal aid, reimbursements & 700 property/equipment.	\$276,480	\$290,413
Bilingual Education Fund (14) <u>Excludes:</u> federal aid & 700 property/equipment.	\$0	\$0
Virtual Education Fund (15) Excludes: 700 property/equipment.	\$0	\$0
Driver Training Fund (18) <u>Excludes:</u> 700 property/equipment.	\$4,323	\$0
Extraordinary School Program Fund (22) Excludes 700 property/equipment.	\$0	\$0
Food Service Fund (24) <u>Excludes:</u> student receipts, adult receipts, federal aid & 700 property/equipment.	\$67,825	\$32,511





Maintenance of Effort

2023-2024 LOCAL CONSOLIDATED PLAN

D0386 Madison-Virgil	2020-2021 Actuals	2021-2022 Actuals
Professional Development Fund (26) Excludes: federal aid & 700 property/equipment.	\$5,198	\$8,031
Parent Education Program Fund (28) Excludes federal aid and 700 property/equipment.	\$0	\$0
Summer School Fund (29) <u>Excludes:</u> federal aid, 700 property/equipment & 3300 community services.	\$0	\$0
Special Education Fund (30) <u>Excludes:</u> federal aid, 700 property/equipment & 3300 community services.	\$596,351	\$552,340
Career & Technical Education Fund (34) <u>Excludes:</u> federal aid, 700 property/equipment & 3300 community services.	\$0	\$0
Special Liability Expense Fund (42)	\$0	\$0
KPERS Special Retirement Contribution Fund (51)	\$265,153	\$270,124
Contingency Reserve Fund (53) <u>Excludes:</u> 460 repair of buildings, 700 property/equipment, 3300 community services & all transfers.	\$0	\$0
Activity Fund (56) Excludes all reimbursements and 700 property/equipment.	\$27,297	\$10,160
Total General Education Expenditures Sum of Funds 06-56 <u>May use higher of</u> : Total General Education Expenditures or ADA per Pupil for MOE.	\$3,324,286	\$3,472,427
Average Daily Attendance (ADA) Submitted to KIDS web application on EOYA collection.	216.73	232.21
Expenditure Per Pupil		
Total General Education Expenditures ÷ ADA <u>May use higher of</u> : Total General Education Expenditures or Expenditure per Pupil for MOE.	\$15,338	\$14,954

For more information, contact:

Sara (Barnes) McCullah Assistant Director School Finance (785) 296-4972 <u>smccullah@ksde.org</u>



Kansas State Department of Education 900 S.W. Jackson Street, Suite 356 Topeka, Kansas 66612-1212

(785) 296-3201

www.ksde.org

ITI F

(Revised 9-29-2023)

Maintenance of Effort

2023-2024 LOCAL CONSOLIDATED PLAN

The following are the USD's general education expenditures for Title I Maintenance of Effort. 2020-2021 expenditures are from the 2021-2022 USD budget and 2021-2022 expenditures are from the 2022-2023 USD budget.

D0387 Altoona-Midway	2020-2021 Actuals	2021-2022 Actuals
General Fund (06) <u>Excludes:</u> all federal revenue (except PL 874), reimbursements, 460 repair of buildings, 700 property/equipment, 3300 community services, 4300 architectural and engineering services, and transfers (except Special Reserve Fund).	\$1,397,450	\$1,368,671
Supplemental General Fund (08) <u>Excludes:</u> reimbursements, 460 repair of buildings, 700 property/equipment, 3300 community services, 4300 architectural & engineering services & transfers.	\$410,491	\$377,029
Adult Education Fund (10) <u>Excludes:</u> federal aid & 700 property/equipment.	\$0	\$0
Preschool-Aged At-Risk (4 Year Olds) Fund (11) <u>Excludes:</u> federal aid, reimbursements & 700 property/equipment.	\$18,277	\$13,146
At Risk (K-12) Fund (13) <u>Excludes:</u> federal aid, reimbursements & 700 property/equipment.	\$251,132	\$242,084
Bilingual Education Fund (14) <u>Excludes:</u> federal aid & 700 property/equipment.	\$0	\$0
Virtual Education Fund (15) <u>Excludes:</u> 700 property/equipment.	\$0	\$0
Driver Training Fund (18) <u>Excludes:</u> 700 property/equipment.	\$650	\$450
Extraordinary School Program Fund (22) Excludes 700 property/equipment.	\$0	\$0
Food Service Fund (24) <u>Excludes:</u> student receipts, adult receipts, federal aid & 700 property/equipment.	\$39,836	\$12,979





Maintenance of Effort

2023-2024 LOCAL CONSOLIDATED PLAN

D0387 Altoona-Midway	2020-2021 Actuals	2021-2022 Actuals
Professional Development Fund (26) Excludes: federal aid & 700 property/equipment.	\$5,242	\$1,849
Parent Education Program Fund (28) Excludes federal aid and 700 property/equipment.	\$0	\$0
Summer School Fund (29) <u>Excludes:</u> federal aid, 700 property/equipment & 3300 community services.	\$0	\$0
Special Education Fund (30) <u>Excludes:</u> federal aid, 700 property/equipment & 3300 community services.	\$329,213	\$341,384
Career & Technical Education Fund (34) <u>Excludes:</u> federal aid, 700 property/equipment & 3300 community services.	\$87,172	\$91,021
Special Liability Expense Fund (42)	\$0	\$0
KPERS Special Retirement Contribution Fund (51)	\$228,717	\$221,720
Contingency Reserve Fund (53) <u>Excludes:</u> 460 repair of buildings, 700 property/equipment, 3300 community services & all transfers.	\$13,066	\$0
Activity Fund (56) Excludes all reimbursements and 700 property/equipment.	\$0	\$2,700
Total General Education Expenditures Sum of Funds 06-56 <u>May use higher of</u> : Total General Education Expenditures or ADA per Pupil for MOE.	\$2,781,246	\$2,673,033
Average Daily Attendance (ADA) Submitted to KIDS web application on EOYA collection.	151.15	131.98
Expenditure Per Pupil		
Total General Education Expenditures ÷ ADA <u>May use higher of</u> : Total General Education Expenditures or Expenditure per Pupil for MOE.	\$18,401	\$20,253

For more information, contact:

Sara (Barnes) McCullah Assistant Director School Finance (785) 296-4972 <u>smccullah@ksde.org</u>



Kansas State Department of Education 900 S.W. Jackson Street, Suite 356 Topeka, Kansas 66612-1212

(785) 296-3201

www.ksde.org

ITI F

(Revised 9-29-2023)

Maintenance of Effort

2023-2024 LOCAL CONSOLIDATED PLAN

The following are the USD's general education expenditures for Title I Maintenance of Effort. 2020-2021 expenditures are from the 2021-2022 USD budget and 2021-2022 expenditures are from the 2022-2023 USD budget.

D0388 Ellis	2020-2021 Actuals	2021-2022 Actuals
General Fund (06) <u>Excludes:</u> all federal revenue (except PL 874), reimbursements, 460 repair of buildings, 700 property/equipment, 3300 community services, 4300 architectural and engineering services, and transfers (except Special Reserve Fund).	\$2,555,289	\$2,499,897
Supplemental General Fund (08) <u>Excludes:</u> reimbursements, 460 repair of buildings, 700 property/equipment, 3300 community services, 4300 architectural & engineering services & transfers.	\$897,997	\$948,335
Adult Education Fund (10) <u>Excludes:</u> federal aid & 700 property/equipment.	\$0	\$0
Preschool-Aged At-Risk (4 Year Olds) Fund (11) <u>Excludes:</u> federal aid, reimbursements & 700 property/equipment.	\$0	\$22,163
At Risk (K-12) Fund (13) <u>Excludes:</u> federal aid, reimbursements & 700 property/equipment.	\$113,635	\$186,500
Bilingual Education Fund (14) <u>Excludes:</u> federal aid & 700 property/equipment.	\$0	\$0
Virtual Education Fund (15) Excludes: 700 property/equipment.	\$0	\$0
Driver Training Fund (18) <u>Excludes:</u> 700 property/equipment.	\$12,259	\$4,802
Extraordinary School Program Fund (22) Excludes 700 property/equipment.	\$7,713	\$12,370
Food Service Fund (24) <u>Excludes:</u> student receipts, adult receipts, federal aid & 700 property/equipment.	\$0	\$845





D0388 Ellis	2020-2021 Actuals	2021-2022 Actuals
Professional Development Fund (26) Excludes: federal aid & 700 property/equipment.	\$29,083	\$32,667
Parent Education Program Fund (28) Excludes federal aid and 700 property/equipment.	\$0	\$0
Summer School Fund (29) <u>Excludes:</u> federal aid, 700 property/equipment & 3300 community services.	\$0	\$0
Special Education Fund (30) <u>Excludes:</u> federal aid, 700 property/equipment & 3300 community services.	\$630,366	\$604,642
Career & Technical Education Fund (34) <u>Excludes:</u> federal aid, 700 property/equipment & 3300 community services.	\$134,415	\$133,500
Special Liability Expense Fund (42)	\$0	\$0
KPERS Special Retirement Contribution Fund (51)	\$380,113	\$382,228
Contingency Reserve Fund (53) <u>Excludes:</u> 460 repair of buildings, 700 property/equipment, 3300 community services & all transfers.	\$20,610	\$0
Activity Fund (56) Excludes all reimbursements and 700 property/equipment.	\$37,163	\$35,500
Total General Education Expenditures Sum of Funds 06-56 <u>May use higher of</u> : Total General Education Expenditures or ADA per Pupil for MOE.	\$4,818,643	\$4,863,449
Average Daily Attendance (ADA) Submitted to KIDS web application on EOYA collection.	315.20	325.86
Expenditure Per Pupil		
Total General Education Expenditures ÷ ADA <u>May use higher of</u> : Total General Education Expenditures or Expenditure per Pupil for MOE.	\$15,288	\$14,925

For more information, contact:

Sara (Barnes) McCullah Assistant Director School Finance (785) 296-4972 <u>smccullah@ksde.org</u>



Kansas State Department of Education 900 S.W. Jackson Street, Suite 356 Topeka, Kansas 66612-1212

(785) 296-3201

www.ksde.org

ITI F

(Revised 9-29-2023)

Maintenance of Effort

2023-2024 LOCAL CONSOLIDATED PLAN

The following are the USD's general education expenditures for Title I Maintenance of Effort. 2020-2021 expenditures are from the 2021-2022 USD budget and 2021-2022 expenditures are from the 2022-2023 USD budget.

D0389 Eureka	2020-2021 Actuals	2021-2022 Actuals
General Fund (06) <u>Excludes:</u> all federal revenue (except PL 874), reimbursements, 460 repair of buildings, 700 property/equipment, 3300 community services, 4300 architectural and engineering services, and transfers (except Special Reserve Fund).	\$3,661,431	\$3,697,009
Supplemental General Fund (08) <u>Excludes:</u> reimbursements, 460 repair of buildings, 700 property/equipment, 3300 community services, 4300 architectural & engineering services & transfers.	\$1,398,943	\$1,493,884
Adult Education Fund (10) <u>Excludes:</u> federal aid & 700 property/equipment.	\$0	\$0
Preschool-Aged At-Risk (4 Year Olds) Fund (11) <u>Excludes:</u> federal aid, reimbursements & 700 property/equipment.	\$73,605	\$77,386
At Risk (K-12) Fund (13) <u>Excludes:</u> federal aid, reimbursements & 700 property/equipment.	\$801,720	\$830,445
Bilingual Education Fund (14) <u>Excludes:</u> federal aid & 700 property/equipment.	\$0	\$0
Virtual Education Fund (15) Excludes: 700 property/equipment.	\$0	\$0
Driver Training Fund (18) <u>Excludes:</u> 700 property/equipment.	\$10,123	\$10,440
Extraordinary School Program Fund (22) Excludes 700 property/equipment.	\$0	\$0
Food Service Fund (24) <u>Excludes:</u> student receipts, adult receipts, federal aid & 700 property/equipment.	\$0	\$0





D0389 Eureka	2020-2021 Actuals	2021-2022 Actuals
Professional Development Fund (26) Excludes: federal aid & 700 property/equipment.	\$16,408	\$14,357
Parent Education Program Fund (28) Excludes federal aid and 700 property/equipment.	\$0	\$0
Summer School Fund (29) <u>Excludes:</u> federal aid, 700 property/equipment & 3300 community services.	\$0	\$0
Special Education Fund (30) <u>Excludes:</u> federal aid, 700 property/equipment & 3300 community services.	\$885,578	\$862,503
Career & Technical Education Fund (34) <u>Excludes:</u> federal aid, 700 property/equipment & 3300 community services.	\$242,907	\$273,563
Special Liability Expense Fund (42)	\$0	\$0
KPERS Special Retirement Contribution Fund (51)	\$760,967	\$808,604
Contingency Reserve Fund (53) <u>Excludes:</u> 460 repair of buildings, 700 property/equipment, 3300 community services & all transfers.	\$0	\$0
Activity Fund (56) Excludes all reimbursements and 700 property/equipment.	\$36,637	\$61,160
Total General Education Expenditures Sum of Funds 06-56 <u>May use higher of</u> : Total General Education Expenditures or ADA per Pupil for MOE.	\$7,888,319	\$8,129,351
Average Daily Attendance (ADA) Submitted to KIDS web application on EOYA collection.	564.70	543.33
Expenditure Per Pupil		
Total General Education Expenditures ÷ ADA <u>May use higher of</u> : Total General Education Expenditures or Expenditure per Pupil for MOE.	\$13,969	\$14,962

For more information, contact:

Sara (Barnes) McCullah Assistant Director School Finance (785) 296-4972 <u>smccullah@ksde.org</u>



Kansas State Department of Education 900 S.W. Jackson Street, Suite 356 Topeka, Kansas 66612-1212

(785) 296-3201

www.ksde.org

ITI F

(Revised 9-29-2023)

Maintenance of Effort

2023-2024 LOCAL CONSOLIDATED PLAN

The following are the USD's general education expenditures for Title I Maintenance of Effort. 2020-2021 expenditures are from the 2021-2022 USD budget and 2021-2022 expenditures are from the 2022-2023 USD budget.

D0390 Hamilton	2020-2021 Actuals	2021-2022 Actuals
General Fund (06) <u>Excludes:</u> all federal revenue (except PL 874), reimbursements, 460 repair of buildings, 700 property/equipment, 3300 community services, 4300 architectural and engineering services, and transfers (except Special Reserve Fund).	\$723,273	\$569,569
Supplemental General Fund (08) <u>Excludes:</u> reimbursements, 460 repair of buildings, 700 property/equipment, 3300 community services, 4300 architectural & engineering services & transfers.	\$4,738	\$181,191
Adult Education Fund (10) <u>Excludes:</u> federal aid & 700 property/equipment.	\$0	\$0
Preschool-Aged At-Risk (4 Year Olds) Fund (11) <u>Excludes:</u> federal aid, reimbursements & 700 property/equipment.	\$2,285	\$0
At Risk (K-12) Fund (13) <u>Excludes:</u> federal aid, reimbursements & 700 property/equipment.	\$96,863	\$143,527
Bilingual Education Fund (14) <u>Excludes:</u> federal aid & 700 property/equipment.	\$0	\$0
Virtual Education Fund (15) Excludes: 700 property/equipment.	\$0	\$0
Driver Training Fund (18) <u>Excludes:</u> 700 property/equipment.	\$42	\$5,131
Extraordinary School Program Fund (22) Excludes 700 property/equipment.	\$0	\$0
Food Service Fund (24) <u>Excludes:</u> student receipts, adult receipts, federal aid & 700 property/equipment.	\$41,906	\$8,275





D0390 Hamilton	2020-2021 Actuals	2021-2022 Actuals
Professional Development Fund (26) <u>Excludes:</u> federal aid & 700 property/equipment.	\$1,522	\$97
Parent Education Program Fund (28) Excludes federal aid and 700 property/equipment.	\$0	\$0
Summer School Fund (29) <u>Excludes:</u> federal aid, 700 property/equipment & 3300 community services.	\$0	\$0
Special Education Fund (30) <u>Excludes:</u> federal aid, 700 property/equipment & 3300 community services.	\$191,746	\$167,356
Career & Technical Education Fund (34) <u>Excludes:</u> federal aid, 700 property/equipment & 3300 community services.	\$6,869	\$2,280
Special Liability Expense Fund (42)	\$0	\$0
KPERS Special Retirement Contribution Fund (51)	\$102,309	\$105,199
Contingency Reserve Fund (53) <u>Excludes:</u> 460 repair of buildings, 700 property/equipment, 3300 community services & all transfers.	\$0	\$0
Activity Fund (56) Excludes all reimbursements and 700 property/equipment.	\$1,106	\$0
Total General Education Expenditures Sum of Funds 06-56 <u>May use higher of</u> : Total General Education Expenditures or ADA per Pupil for MOE.	\$1,172,659	\$1,182,625
Average Daily Attendance (ADA) Submitted to KIDS web application on EOYA collection.	76.86	71.46
Expenditure Per Pupil		
Total General Education Expenditures ÷ ADA <u>May use higher of</u> : Total General Education Expenditures or Expenditure per Pupil for MOE.	\$15,257	\$16,549

For more information, contact:

Sara (Barnes) McCullah Assistant Director School Finance (785) 296-4972 smccullah@ksde.org



Kansas State Department of Education 900 S.W. Jackson Street, Suite 356 Topeka, Kansas 66612-1212

(785) 296-3201

www.ksde.org

ITI F

(Revised 9-29-2023)

Maintenance of Effort

2023-2024 LOCAL CONSOLIDATED PLAN

The following are the USD's general education expenditures for Title I Maintenance of Effort. 2020-2021 expenditures are from the 2021-2022 USD budget and 2021-2022 expenditures are from the 2022-2023 USD budget.

D0392 Osborne County	2020-2021 Actuals	2021-2022 Actuals
General Fund (06) <u>Excludes:</u> all federal revenue (except PL 874), reimbursements, 460 repair of buildings, 700 property/equipment, 3300 community services, 4300 architectural and engineering services, and transfers (except Special Reserve Fund).	\$2,089,648	\$2,060,768
Supplemental General Fund (08) <u>Excludes:</u> reimbursements, 460 repair of buildings, 700 property/equipment, 3300 community services, 4300 architectural & engineering services & transfers.	\$579,073	\$641,447
Adult Education Fund (10) <u>Excludes:</u> federal aid & 700 property/equipment.	\$0	\$0
Preschool-Aged At-Risk (4 Year Olds) Fund (11) <u>Excludes:</u> federal aid, reimbursements & 700 property/equipment.	\$15,018	\$20,069
At Risk (K-12) Fund (13) <u>Excludes:</u> federal aid, reimbursements & 700 property/equipment.	\$249,690	\$293,294
Bilingual Education Fund (14) <u>Excludes:</u> federal aid & 700 property/equipment.	\$1,163	\$1,882
Virtual Education Fund (15) <u>Excludes:</u> 700 property/equipment.	\$0	\$0
Driver Training Fund (18) <u>Excludes:</u> 700 property/equipment.	\$4,677	\$5,871
Extraordinary School Program Fund (22) Excludes 700 property/equipment.	\$0	\$0
Food Service Fund (24) <u>Excludes:</u> student receipts, adult receipts, federal aid & 700 property/equipment.	\$0	\$0





D0392 Osborne County	2020-2021 Actuals	2021-2022 Actuals
Professional Development Fund (26) <u>Excludes:</u> federal aid & 700 property/equipment.	\$655	\$1,550
Parent Education Program Fund (28) Excludes federal aid and 700 property/equipment.	\$0	\$0
Summer School Fund (29) <u>Excludes:</u> federal aid, 700 property/equipment & 3300 community services.	\$21,787	\$0
Special Education Fund (30) <u>Excludes:</u> federal aid, 700 property/equipment & 3300 community services.	\$629,505	\$703,875
Career & Technical Education Fund (34) <u>Excludes:</u> federal aid, 700 property/equipment & 3300 community services.	\$62,837	\$70,891
Special Liability Expense Fund (42)	\$0	\$0
KPERS Special Retirement Contribution Fund (51)	\$285,974	\$302,203
Contingency Reserve Fund (53) <u>Excludes:</u> 460 repair of buildings, 700 property/equipment, 3300 community services & all transfers.	\$17,171	\$0
Activity Fund (56) Excludes all reimbursements and 700 property/equipment.	\$0	\$45,000
Total General Education Expenditures Sum of Funds 06-56 <u>May use higher of</u> : Total General Education Expenditures or ADA per Pupil for MOE.	\$3,957,198	\$4,146,850
Average Daily Attendance (ADA) Submitted to KIDS web application on EOYA collection.	284.48	328.86
Expenditure Per Pupil		
Total General Education Expenditures ÷ ADA <u>May use higher of</u> : Total General Education Expenditures or Expenditure per Pupil for MOE.	\$13,910	\$12,610

For more information, contact:

Sara (Barnes) McCullah Assistant Director School Finance (785) 296-4972 <u>smccullah@ksde.org</u>



Kansas State Department of Education 900 S.W. Jackson Street, Suite 356 Topeka, Kansas 66612-1212

(785) 296-3201

www.ksde.org

ITI F

(Revised 9-29-2023)

Maintenance of Effort

2023-2024 LOCAL CONSOLIDATED PLAN

The following are the USD's general education expenditures for Title I Maintenance of Effort. 2020-2021 expenditures are from the 2021-2022 USD budget and 2021-2022 expenditures are from the 2022-2023 USD budget.

D0393 Solomon	2020-2021 Actuals	2021-2022 Actuals
General Fund (06) <u>Excludes:</u> all federal revenue (except PL 874), reimbursements, 460 repair of buildings, 700 property/equipment, 3300 community services, 4300 architectural and engineering services, and transfers (except Special Reserve Fund).	\$2,239,011	\$2,158,006
Supplemental General Fund (08) <u>Excludes:</u> reimbursements, 460 repair of buildings, 700 property/equipment, 3300 community services, 4300 architectural & engineering services & transfers.	\$645,719	\$701,482
Adult Education Fund (10) <u>Excludes:</u> federal aid & 700 property/equipment.	\$0	\$0
Preschool-Aged At-Risk (4 Year Olds) Fund (11) <u>Excludes:</u> federal aid, reimbursements & 700 property/equipment.	\$21,795	\$42,260
At Risk (K-12) Fund (13) <u>Excludes:</u> federal aid, reimbursements & 700 property/equipment.	\$445,516	\$474,629
Bilingual Education Fund (14) <u>Excludes:</u> federal aid & 700 property/equipment.	\$0	\$0
Virtual Education Fund (15) Excludes: 700 property/equipment.	\$0	\$0
Driver Training Fund (18) <u>Excludes:</u> 700 property/equipment.	\$2,093	\$0
Extraordinary School Program Fund (22) Excludes 700 property/equipment.	\$0	\$0
Food Service Fund (24) <u>Excludes:</u> student receipts, adult receipts, federal aid & 700 property/equipment.	\$0	\$0





D0393 Solomon	2020-2021 Actuals	2021-2022 Actuals
Professional Development Fund (26) Excludes: federal aid & 700 property/equipment.	\$10,441	\$3,600
Parent Education Program Fund (28) Excludes federal aid and 700 property/equipment.	\$7,000	\$7,000
Summer School Fund (29) Excludes: federal aid, 700 property/equipment & 3300 community services.	\$0	\$0
Special Education Fund (30) <u>Excludes:</u> federal aid, 700 property/equipment & 3300 community services.	\$686,069	\$729,544
Career & Technical Education Fund (34) <u>Excludes:</u> federal aid, 700 property/equipment & 3300 community services.	\$113,715	\$153,101
Special Liability Expense Fund (42)	\$0	\$0
KPERS Special Retirement Contribution Fund (51)	\$309,534	\$325,757
Contingency Reserve Fund (53) <u>Excludes:</u> 460 repair of buildings, 700 property/equipment, 3300 community services & all transfers.	\$13,689	\$0
Activity Fund (56) Excludes all reimbursements and 700 property/equipment.	\$67,268	\$0
Total General Education Expenditures Sum of Funds 06-56 <u>May use higher of</u> : Total General Education Expenditures or ADA per Pupil for MOE.	\$4,561,850	\$4,595,379
Average Daily Attendance (ADA) Submitted to KIDS web application on EOYA collection.	343.71	340.77
Expenditure Per Pupil		
Total General Education Expenditures ÷ ADA <u>May use higher of:</u> Total General Education Expenditures or Expenditure per Pupil for MOE.	\$13,272	\$13,485

For more information, contact:

Sara (Barnes) McCullah Assistant Director School Finance (785) 296-4972 <u>smccullah@ksde.org</u>



Kansas State Department of Education 900 S.W. Jackson Street, Suite 356 Topeka, Kansas 66612-1212

(785) 296-3201

www.ksde.org

ITI F

(Revised 9-29-2023)

Maintenance of Effort

2023-2024 LOCAL CONSOLIDATED PLAN

The following are the USD's general education expenditures for Title I Maintenance of Effort. 2020-2021 expenditures are from the 2021-2022 USD budget and 2021-2022 expenditures are from the 2022-2023 USD budget.

D0394 Rose Hill Public Schools	2020-2021 Actuals	2021-2022 Actuals
General Fund (06) <u>Excludes:</u> all federal revenue (except PL 874), reimbursements, 460 repair of buildings, 700 property/equipment, 3300 community services, 4300 architectural and engineering services, and transfers (except Special Reserve Fund).	\$8,227,889	\$8,341,903
Supplemental General Fund (08) <u>Excludes:</u> reimbursements, 460 repair of buildings, 700 property/equipment, 3300 community services, 4300 architectural & engineering services & transfers.	\$2,016,815	\$2,094,802
Adult Education Fund (10) <u>Excludes:</u> federal aid & 700 property/equipment.	\$0	\$0
Preschool-Aged At-Risk (4 Year Olds) Fund (11) <u>Excludes:</u> federal aid, reimbursements & 700 property/equipment.	\$124,607	\$121,864
At Risk (K-12) Fund (13) <u>Excludes:</u> federal aid, reimbursements & 700 property/equipment.	\$1,065,008	\$895,162
Bilingual Education Fund (14) <u>Excludes:</u> federal aid & 700 property/equipment.	\$84,001	\$86,545
Virtual Education Fund (15) Excludes: 700 property/equipment.	\$261,714	\$171,920
Driver Training Fund (18) <u>Excludes:</u> 700 property/equipment.	\$30,164	\$19,115
Extraordinary School Program Fund (22) Excludes 700 property/equipment.	\$450	\$0
Food Service Fund (24) <u>Excludes:</u> student receipts, adult receipts, federal aid & 700 property/equipment.	\$0	\$0





D0394 Rose Hill Public Schools	2020-2021 Actuals	2021-2022 Actuals
Professional Development Fund (26) Excludes: federal aid & 700 property/equipment.	\$0	\$0
Parent Education Program Fund (28) Excludes federal aid and 700 property/equipment.	\$57,617	\$64,372
Summer School Fund (29) <u>Excludes:</u> federal aid, 700 property/equipment & 3300 community services.	\$0	\$0
Special Education Fund (30) <u>Excludes:</u> federal aid, 700 property/equipment & 3300 community services.	\$1,932,948	\$1,974,845
Career & Technical Education Fund (34) <u>Excludes:</u> federal aid, 700 property/equipment & 3300 community services.	\$279,811	\$308,560
Special Liability Expense Fund (42)	\$0	\$0
KPERS Special Retirement Contribution Fund (51)	\$1,321,754	\$1,420,853
Contingency Reserve Fund (53) <u>Excludes:</u> 460 repair of buildings, 700 property/equipment, 3300 community services & all transfers.	\$0	\$0
Activity Fund (56) Excludes all reimbursements and 700 property/equipment.	\$94,032	\$157,197
Total General Education Expenditures Sum of Funds 06-56 <u>May use higher of</u> : Total General Education Expenditures or ADA per Pupil for MOE.	\$15,496,810	\$15,657,138
Average Daily Attendance (ADA) Submitted to KIDS web application on EOYA collection.	1,627.23	1,533.63
Expenditure Per Pupil		
Total General Education Expenditures ÷ ADA <u>May use higher of:</u> Total General Education Expenditures or Expenditure per Pupil for MOE.	\$9,523	\$10,209

For more information, contact:

Sara (Barnes) McCullah Assistant Director School Finance (785) 296-4972 <u>smccullah@ksde.org</u>



Kansas State Department of Education 900 S.W. Jackson Street, Suite 356 Topeka, Kansas 66612-1212

(785) 296-3201

www.ksde.org

ITI F

(Revised 9-29-2023)

Maintenance of Effort

2023-2024 LOCAL CONSOLIDATED PLAN

The following are the USD's general education expenditures for Title I Maintenance of Effort. 2020-2021 expenditures are from the 2021-2022 USD budget and 2021-2022 expenditures are from the 2022-2023 USD budget.

D0395 Lacrosse	2020-2021 Actuals	2021-2022 Actuals
General Fund (06) <u>Excludes:</u> all federal revenue (except PL 874), reimbursements, 460 repair of buildings, 700 property/equipment, 3300 community services, 4300 architectural and engineering services, and transfers (except Special Reserve Fund).	\$1,961,412	\$2,025,669
Supplemental General Fund (08) <u>Excludes:</u> reimbursements, 460 repair of buildings, 700 property/equipment, 3300 community services, 4300 architectural & engineering services & transfers.	\$546,242	\$562,577
Adult Education Fund (10) <u>Excludes:</u> federal aid & 700 property/equipment.	\$0	\$0
Preschool-Aged At-Risk (4 Year Olds) Fund (11) <u>Excludes:</u> federal aid, reimbursements & 700 property/equipment.	\$0	\$0
At Risk (K-12) Fund (13) <u>Excludes:</u> federal aid, reimbursements & 700 property/equipment.	\$235,538	\$266,191
Bilingual Education Fund (14) <u>Excludes:</u> federal aid & 700 property/equipment.	\$0	\$0
Virtual Education Fund (15) Excludes: 700 property/equipment.	\$0	\$0
Driver Training Fund (18) <u>Excludes:</u> 700 property/equipment.	\$1,008	\$10,720
Extraordinary School Program Fund (22) Excludes 700 property/equipment.	\$0	\$0
Food Service Fund (24) <u>Excludes:</u> student receipts, adult receipts, federal aid & 700 property/equipment.	\$82,976	\$36,739





D0395 Lacrosse	2020-2021 Actuals	2021-2022 Actuals
Professional Development Fund (26) Excludes: federal aid & 700 property/equipment.	\$1,112	\$1,365
Parent Education Program Fund (28) Excludes federal aid and 700 property/equipment.	\$0	\$0
Summer School Fund (29) <u>Excludes:</u> federal aid, 700 property/equipment & 3300 community services.	\$0	\$1,934
Special Education Fund (30) <u>Excludes:</u> federal aid, 700 property/equipment & 3300 community services.	\$490,560	\$510,526
Career & Technical Education Fund (34) <u>Excludes:</u> federal aid, 700 property/equipment & 3300 community services.	\$174,869	\$178,028
Special Liability Expense Fund (42)	\$0	\$0
KPERS Special Retirement Contribution Fund (51)	\$328,560	\$337,988
Contingency Reserve Fund (53) <u>Excludes:</u> 460 repair of buildings, 700 property/equipment, 3300 community services & all transfers.	\$0	\$0
Activity Fund (56) Excludes all reimbursements and 700 property/equipment.	\$7,521	\$52,473
Total General Education Expenditures Sum of Funds 06-56 <u>May use higher of</u> : Total General Education Expenditures or ADA per Pupil for MOE.	\$3,829,798	\$3,984,210
Average Daily Attendance (ADA) Submitted to KIDS web application on EOYA collection.	258.06	263.80
Expenditure Per Pupil		
Total General Education Expenditures ÷ ADA <u>May use higher of</u> : Total General Education Expenditures or Expenditure per Pupil for MOE.	\$14,841	\$15,103

For more information, contact:

Sara (Barnes) McCullah Assistant Director School Finance (785) 296-4972 <u>smccullah@ksde.org</u>



Kansas State Department of Education 900 S.W. Jackson Street, Suite 356 Topeka, Kansas 66612-1212

(785) 296-3201

www.ksde.org

ITI F

(Revised 9-29-2023)

Maintenance of Effort

2023-2024 LOCAL CONSOLIDATED PLAN

The following are the USD's general education expenditures for Title I Maintenance of Effort. 2020-2021 expenditures are from the 2021-2022 USD budget and 2021-2022 expenditures are from the 2022-2023 USD budget.

D0396 Douglass Public Schools	2020-2021 Actuals	2021-2022 Actuals
General Fund (06) <u>Excludes:</u> all federal revenue (except PL 874), reimbursements, 460 repair of buildings, 700 property/equipment, 3300 community services, 4300 architectural and engineering services, and transfers (except Special Reserve Fund).	\$3,904,913	\$3,910,288
Supplemental General Fund (08) <u>Excludes:</u> reimbursements, 460 repair of buildings, 700 property/equipment, 3300 community services, 4300 architectural & engineering services & transfers.	\$1,243,572	\$1,246,508
Adult Education Fund (10) Excludes: federal aid & 700 property/equipment.	\$0	\$0
Preschool-Aged At-Risk (4 Year Olds) Fund (11) <u>Excludes:</u> federal aid, reimbursements & 700 property/equipment.	\$34,091	\$35,586
At Risk (K-12) Fund (13) <u>Excludes:</u> federal aid, reimbursements & 700 property/equipment.	\$550,000	\$475,695
Bilingual Education Fund (14) <u>Excludes:</u> federal aid & 700 property/equipment.	\$8,735	\$1,882
Virtual Education Fund (15) Excludes: 700 property/equipment.	\$29,217	\$7,399
Driver Training Fund (18) <u>Excludes:</u> 700 property/equipment.	\$7,928	\$5,226
Extraordinary School Program Fund (22) Excludes 700 property/equipment.	\$0	\$0
Food Service Fund (24) <u>Excludes:</u> student receipts, adult receipts, federal aid & 700 property/equipment.	\$0	\$0





D0396 Douglass Public Schools	2020-2021 Actuals	2021-2022 Actuals
Professional Development Fund (26) <u>Excludes:</u> federal aid & 700 property/equipment.	\$30,936	\$38,759
Parent Education Program Fund (28) Excludes federal aid and 700 property/equipment.	\$0	\$0
Summer School Fund (29) <u>Excludes:</u> federal aid, 700 property/equipment & 3300 community services.	\$0	\$0
Special Education Fund (30) <u>Excludes:</u> federal aid, 700 property/equipment & 3300 community services.	\$997,758	\$970,272
Career & Technical Education Fund (34) <u>Excludes:</u> federal aid, 700 property/equipment & 3300 community services.	\$267,326	\$278,458
Special Liability Expense Fund (42)	\$0	\$0
KPERS Special Retirement Contribution Fund (51)	\$623,445	\$630,314
Contingency Reserve Fund (53) <u>Excludes:</u> 460 repair of buildings, 700 property/equipment, 3300 community services & all transfers.	\$106,450	\$0
Activity Fund (56) Excludes all reimbursements and 700 property/equipment.	\$39,153	\$42,700
Total General Education Expenditures Sum of Funds 06-56 <u>May use higher of</u> : Total General Education Expenditures or ADA per Pupil for MOE.	\$7,843,524	\$7,643,087
Average Daily Attendance (ADA) Submitted to KIDS web application on EOYA collection.	601.21	586.06
Expenditure Per Pupil		
Total General Education Expenditures ÷ ADA <u>May use higher of</u> : Total General Education Expenditures or Expenditure per Pupil for MOE.	\$13,046	\$13,041

For more information, contact:

Sara (Barnes) McCullah Assistant Director School Finance (785) 296-4972 <u>smccullah@ksde.org</u>



Kansas State Department of Education 900 S.W. Jackson Street, Suite 356 Topeka, Kansas 66612-1212

(785) 296-3201

www.ksde.org

ITI F

(Revised 9-29-2023)

Maintenance of Effort

2023-2024 LOCAL CONSOLIDATED PLAN

The following are the USD's general education expenditures for Title I Maintenance of Effort. 2020-2021 expenditures are from the 2021-2022 USD budget and 2021-2022 expenditures are from the 2022-2023 USD budget.

D0397 Centre	2020-2021 Actuals	2021-2022 Actuals
General Fund (06) <u>Excludes:</u> all federal revenue (except PL 874), reimbursements, 460 repair of buildings, 700 property/equipment, 3300 community services, 4300 architectural and engineering services, and transfers (except Special Reserve Fund).	\$2,310,015	\$2,275,991
Supplemental General Fund (08) <u>Excludes:</u> reimbursements, 460 repair of buildings, 700 property/equipment, 3300 community services, 4300 architectural & engineering services & transfers.	\$80,451	\$94,709
Adult Education Fund (10) <u>Excludes:</u> federal aid & 700 property/equipment.	\$0	\$0
Preschool-Aged At-Risk (4 Year Olds) Fund (11) <u>Excludes:</u> federal aid, reimbursements & 700 property/equipment.	\$2,825	\$7,059
At Risk (K-12) Fund (13) <u>Excludes:</u> federal aid, reimbursements & 700 property/equipment.	\$160,700	\$167,882
Bilingual Education Fund (14) <u>Excludes:</u> federal aid & 700 property/equipment.	\$0	\$0
Virtual Education Fund (15) Excludes: 700 property/equipment.	\$820,420	\$846,957
Driver Training Fund (18) <u>Excludes:</u> 700 property/equipment.	\$4,099	\$4,844
Extraordinary School Program Fund (22) Excludes 700 property/equipment.	\$0	\$0
Food Service Fund (24) <u>Excludes:</u> student receipts, adult receipts, federal aid & 700 property/equipment.	\$610	\$18,407





D0397 Centre	2020-2021 Actuals	2021-2022 Actuals
Professional Development Fund (26) Excludes: federal aid & 700 property/equipment.	\$2,050	\$4,302
Parent Education Program Fund (28) Excludes federal aid and 700 property/equipment.	\$0	\$0
Summer School Fund (29) <u>Excludes:</u> federal aid, 700 property/equipment & 3300 community services.	\$0	\$0
Special Education Fund (30) <u>Excludes:</u> federal aid, 700 property/equipment & 3300 community services.	\$719,101	\$944,600
Career & Technical Education Fund (34) <u>Excludes:</u> federal aid, 700 property/equipment & 3300 community services.	\$175,812	\$193,000
Special Liability Expense Fund (42)	\$0	\$0
KPERS Special Retirement Contribution Fund (51)	\$268,766	\$286,276
Contingency Reserve Fund (53) <u>Excludes:</u> 460 repair of buildings, 700 property/equipment, 3300 community services & all transfers.	\$18,135	\$0
Activity Fund (56) Excludes all reimbursements and 700 property/equipment.	\$16,382	\$25,326
Total General Education Expenditures Sum of Funds 06-56 <u>May use higher of</u> : Total General Education Expenditures or ADA per Pupil for MOE.	\$4,579,366	\$4,869,353
Average Daily Attendance (ADA) Submitted to KIDS web application on EOYA collection.	558.98	459.98
Expenditure Per Pupil		
Total General Education Expenditures ÷ ADA <u>May use higher of:</u> Total General Education Expenditures or Expenditure per Pupil for MOE.	\$8,192	\$10,586

For more information, contact:

Sara (Barnes) McCullah Assistant Director School Finance (785) 296-4972 <u>smccullah@ksde.org</u>



Kansas State Department of Education 900 S.W. Jackson Street, Suite 356 Topeka, Kansas 66612-1212

(785) 296-3201

www.ksde.org

ITI F

(Revised 9-29-2023)

Maintenance of Effort

2023-2024 LOCAL CONSOLIDATED PLAN

The following are the USD's general education expenditures for Title I Maintenance of Effort. 2020-2021 expenditures are from the 2021-2022 USD budget and 2021-2022 expenditures are from the 2022-2023 USD budget.

D0398 Peabody-Burns	2020-2021 Actuals	2021-2022 Actuals
General Fund (06) <u>Excludes:</u> all federal revenue (except PL 874), reimbursements, 460 repair of buildings, 700 property/equipment, 3300 community services, 4300 architectural and engineering services, and transfers (except Special Reserve Fund).	\$1,790,389	\$1,765,079
Supplemental General Fund (08) <u>Excludes:</u> reimbursements, 460 repair of buildings, 700 property/equipment, 3300 community services, 4300 architectural & engineering services & transfers.	\$355,459	\$437,978
Adult Education Fund (10) <u>Excludes:</u> federal aid & 700 property/equipment.	\$0	\$0
Preschool-Aged At-Risk (4 Year Olds) Fund (11) <u>Excludes:</u> federal aid, reimbursements & 700 property/equipment.	\$49,515	\$53,899
At Risk (K-12) Fund (13) <u>Excludes:</u> federal aid, reimbursements & 700 property/equipment.	\$331,087	\$315,279
Bilingual Education Fund (14) <u>Excludes:</u> federal aid & 700 property/equipment.	\$0	\$0
Virtual Education Fund (15) Excludes: 700 property/equipment.	\$32,778	\$38,343
Driver Training Fund (18) <u>Excludes:</u> 700 property/equipment.	\$3,930	\$6,049
Extraordinary School Program Fund (22) Excludes 700 property/equipment.	\$0	\$0
Food Service Fund (24) <u>Excludes:</u> student receipts, adult receipts, federal aid & 700 property/equipment.	\$15,108	\$0





D0398 Peabody-Burns	2020-2021 Actuals	2021-2022 Actuals
Professional Development Fund (26) Excludes: federal aid & 700 property/equipment.	\$12,678	\$18,732
Parent Education Program Fund (28) Excludes federal aid and 700 property/equipment.	\$0	\$0
Summer School Fund (29) <u>Excludes:</u> federal aid, 700 property/equipment & 3300 community services.	\$0	\$0
Special Education Fund (30) <u>Excludes:</u> federal aid, 700 property/equipment & 3300 community services.	\$594,484	\$491,265
Career & Technical Education Fund (34) <u>Excludes:</u> federal aid, 700 property/equipment & 3300 community services.	\$139,450	\$89,365
Special Liability Expense Fund (42)	\$0	\$0
KPERS Special Retirement Contribution Fund (51)	\$272,192	\$268,423
Contingency Reserve Fund (53) <u>Excludes:</u> 460 repair of buildings, 700 property/equipment, 3300 community services & all transfers.	\$0	\$0
Activity Fund (56) Excludes all reimbursements and 700 property/equipment.	\$10,263	\$9,730
Total General Education Expenditures Sum of Funds 06-56 <u>May use higher of</u> : Total General Education Expenditures or ADA per Pupil for MOE.	\$3,607,333	\$3,494,142
Average Daily Attendance (ADA) Submitted to KIDS web application on EOYA collection.	221.64	222.58
Expenditure Per Pupil		
Total General Education Expenditures ÷ ADA <u>May use higher of</u> : Total General Education Expenditures or Expenditure per Pupil for MOE.	\$16,276	\$15,698

For more information, contact:

Sara (Barnes) McCullah Assistant Director School Finance (785) 296-4972 <u>smccullah@ksde.org</u>



Kansas State Department of Education 900 S.W. Jackson Street, Suite 356 Topeka, Kansas 66612-1212

(785) 296-3201

www.ksde.org

ITI F

(Revised 9-29-2023)


Maintenance of Effort

2023-2024 LOCAL CONSOLIDATED PLAN

The following are the USD's general education expenditures for Title I Maintenance of Effort. 2020-2021 expenditures are from the 2021-2022 USD budget and 2021-2022 expenditures are from the 2022-2023 USD budget.

D0399 Paradise	2020-2021 Actuals	2021-2022 Actuals
General Fund (06) <u>Excludes:</u> all federal revenue (except PL 874), reimbursements, 460 repair of buildings, 700 property/equipment, 3300 community services, 4300 architectural and engineering services, and transfers (except Special Reserve Fund).	\$1,093,896	\$981,573
Supplemental General Fund (08) <u>Excludes:</u> reimbursements, 460 repair of buildings, 700 property/equipment, 3300 community services, 4300 architectural & engineering services & transfers.	\$297,744	\$243,671
Adult Education Fund (10) <u>Excludes:</u> federal aid & 700 property/equipment.	\$0	\$0
Preschool-Aged At-Risk (4 Year Olds) Fund (11) <u>Excludes:</u> federal aid, reimbursements & 700 property/equipment.	\$18,275	\$32,909
At Risk (K-12) Fund (13) <u>Excludes:</u> federal aid, reimbursements & 700 property/equipment.	\$69,707	\$105,248
Bilingual Education Fund (14) <u>Excludes:</u> federal aid & 700 property/equipment.	\$0	\$0
Virtual Education Fund (15) Excludes: 700 property/equipment.	\$0	\$0
Driver Training Fund (18) <u>Excludes:</u> 700 property/equipment.	\$2,352	\$2,464
Extraordinary School Program Fund (22) Excludes 700 property/equipment.	\$0	\$0
Food Service Fund (24) <u>Excludes:</u> student receipts, adult receipts, federal aid & 700 property/equipment.	\$2,291	\$5,391





D0399 Paradise	2020-2021 Actuals	2021-2022 Actuals
Professional Development Fund (26) Excludes: federal aid & 700 property/equipment.	\$0	\$0
Parent Education Program Fund (28) Excludes federal aid and 700 property/equipment.	\$0	\$0
Summer School Fund (29) <u>Excludes:</u> federal aid, 700 property/equipment & 3300 community services.	\$0	\$0
Special Education Fund (30) <u>Excludes:</u> federal aid, 700 property/equipment & 3300 community services.	\$213,648	\$206,467
Career & Technical Education Fund (34) <u>Excludes:</u> federal aid, 700 property/equipment & 3300 community services.	\$108,749	\$102,192
Special Liability Expense Fund (42)	\$0	\$0
KPERS Special Retirement Contribution Fund (51)	\$155,850	\$157,205
Contingency Reserve Fund (53) <u>Excludes:</u> 460 repair of buildings, 700 property/equipment, 3300 community services & all transfers.	\$10,031	\$3,818
Activity Fund (56) Excludes all reimbursements and 700 property/equipment.	\$8,054	\$16,510
Total General Education Expenditures Sum of Funds 06-56 <u>May use higher of</u> : Total General Education Expenditures or ADA per Pupil for MOE.	\$1,980,597	\$1,857,448
Average Daily Attendance (ADA) Submitted to KIDS web application on EOYA collection.	100.80	113.05
Expenditure Per Pupil		
Total General Education Expenditures ÷ ADA <u>May use higher of</u> : Total General Education Expenditures or Expenditure per Pupil for MOE.	\$19,649	\$16,430

For more information, contact:

Sara (Barnes) McCullah Assistant Director School Finance (785) 296-4972 <u>smccullah@ksde.org</u>



Kansas State Department of Education 900 S.W. Jackson Street, Suite 356 Topeka, Kansas 66612-1212

(785) 296-3201

www.ksde.org

ITI F

(Revised 9-29-2023)

Maintenance of Effort

2023-2024 LOCAL CONSOLIDATED PLAN

The following are the USD's general education expenditures for Title I Maintenance of Effort. 2020-2021 expenditures are from the 2021-2022 USD budget and 2021-2022 expenditures are from the 2022-2023 USD budget.

D0400 Smoky Valley	2020-2021 Actuals	2021-2022 Actuals
General Fund (06) <u>Excludes:</u> all federal revenue (except PL 874), reimbursements, 460 repair of buildings, 700 property/equipment, 3300 community services, 4300 architectural and engineering services, and transfers (except Special Reserve Fund).	\$5,311,286	\$5,283,963
Supplemental General Fund (08) <u>Excludes:</u> reimbursements, 460 repair of buildings, 700 property/equipment, 3300 community services, 4300 architectural & engineering services & transfers.	\$1,244,848	\$1,405,217
Adult Education Fund (10) <u>Excludes:</u> federal aid & 700 property/equipment.	\$0	\$0
Preschool-Aged At-Risk (4 Year Olds) Fund (11) Excludes: federal aid, reimbursements & 700 property/equipment.	\$35,533	\$80,242
At Risk (K-12) Fund (13) Excludes: federal aid, reimbursements & 700 property/equipment.	\$352,395	\$465,953
Bilingual Education Fund (14) <u>Excludes:</u> federal aid & 700 property/equipment.	\$8,665	\$7,487
Virtual Education Fund (15) Excludes: 700 property/equipment.	\$633,969	\$616,067
Driver Training Fund (18) <u>Excludes:</u> 700 property/equipment.	\$26,047	\$15,602
Extraordinary School Program Fund (22) Excludes 700 property/equipment.	\$0	\$0
Food Service Fund (24) <u>Excludes:</u> student receipts, adult receipts, federal aid & 700 property/equipment.	\$21,434	\$0





Maintenance of Effort

2023-2024 LOCAL CONSOLIDATED PLAN

D0400 Smoky Valley	2020-2021 Actuals	2021-2022 Actuals
Professional Development Fund (26) Excludes: federal aid & 700 property/equipment.	\$16,529	\$16,598
Parent Education Program Fund (28) Excludes federal aid and 700 property/equipment.	\$0	\$0
Summer School Fund (29) <u>Excludes:</u> federal aid, 700 property/equipment & 3300 community services.	\$0	\$0
Special Education Fund (30) <u>Excludes:</u> federal aid, 700 property/equipment & 3300 community services.	\$1,979,859	\$1,779,006
Career & Technical Education Fund (34) <u>Excludes:</u> federal aid, 700 property/equipment & 3300 community services.	\$340,074	\$328,730
Special Liability Expense Fund (42)	\$0	\$0
KPERS Special Retirement Contribution Fund (51)	\$803,463	\$824,693
Contingency Reserve Fund (53) <u>Excludes:</u> 460 repair of buildings, 700 property/equipment, 3300 community services & all transfers.	\$26,285	\$0
Activity Fund (56) Excludes all reimbursements and 700 property/equipment.	\$12,351	\$20,969
Total General Education Expenditures Sum of Funds 06-56 <u>May use higher of</u> : Total General Education Expenditures or ADA per Pupil for MOE.	\$10,812,738	\$10,844,527
Average Daily Attendance (ADA) Submitted to KIDS web application on EOYA collection.	853.50	816.64
Expenditure Per Pupil		
Total General Education Expenditures ÷ ADA <u>May use higher of</u> : Total General Education Expenditures or Expenditure per Pupil for MOE.	\$12,669	\$13,279

For more information, contact:

Sara (Barnes) McCullah Assistant Director School Finance (785) 296-4972 <u>smccullah@ksde.org</u>



Kansas State Department of Education 900 S.W. Jackson Street, Suite 356 Topeka, Kansas 66612-1212

(785) 296-3201

www.ksde.org

ITI F

(Revised 9-29-2023)

Maintenance of Effort

2023-2024 LOCAL CONSOLIDATED PLAN

The following are the USD's general education expenditures for Title I Maintenance of Effort. 2020-2021 expenditures are from the 2021-2022 USD budget and 2021-2022 expenditures are from the 2022-2023 USD budget.

D0401 Chase	2020-2021 Actuals	2021-2022 Actuals
General Fund (06) <u>Excludes:</u> all federal revenue (except PL 874), reimbursements, 460 repair of buildings, 700 property/equipment, 3300 community services, 4300 architectural and engineering services, and transfers (except Special Reserve Fund).	\$1,248,389	\$1,320,268
Supplemental General Fund (08) <u>Excludes:</u> reimbursements, 460 repair of buildings, 700 property/equipment, 3300 community services, 4300 architectural & engineering services & transfers.	\$220,441	\$192,260
Adult Education Fund (10) Excludes: federal aid & 700 property/equipment.	\$0	\$0
Preschool-Aged At-Risk (4 Year Olds) Fund (11) <u>Excludes:</u> federal aid, reimbursements & 700 property/equipment.	\$40,122	\$45,525
At Risk (K-12) Fund (13) <u>Excludes:</u> federal aid, reimbursements & 700 property/equipment.	\$269,453	\$210,867
Bilingual Education Fund (14) <u>Excludes:</u> federal aid & 700 property/equipment.	\$4,275	\$2,094
Virtual Education Fund (15) Excludes: 700 property/equipment.	\$0	\$0
Driver Training Fund (18) <u>Excludes:</u> 700 property/equipment.	\$3,317	\$1,042
Extraordinary School Program Fund (22) Excludes 700 property/equipment.	\$0	\$0
Food Service Fund (24) <u>Excludes:</u> student receipts, adult receipts, federal aid & 700 property/equipment.	\$34,328	\$18,869





D0401 Chase	2020-2021 Actuals	2021-2022 Actuals
Professional Development Fund (26) <u>Excludes:</u> federal aid & 700 property/equipment.	\$7,779	\$1,839
Parent Education Program Fund (28) Excludes federal aid and 700 property/equipment.	\$0	\$0
Summer School Fund (29) <u>Excludes:</u> federal aid, 700 property/equipment & 3300 community services.	\$0	\$0
Special Education Fund (30) <u>Excludes:</u> federal aid, 700 property/equipment & 3300 community services.	\$311,547	\$314,752
Career & Technical Education Fund (34) <u>Excludes:</u> federal aid, 700 property/equipment & 3300 community services.	\$30,751	\$34,680
Special Liability Expense Fund (42)	\$0	\$0
KPERS Special Retirement Contribution Fund (51)	\$153,255	\$164,901
Contingency Reserve Fund (53) <u>Excludes:</u> 460 repair of buildings, 700 property/equipment, 3300 community services & all transfers.	\$11,806	\$0
Activity Fund (56) Excludes all reimbursements and 700 property/equipment.	\$62,053	\$70,000
Total General Education Expenditures Sum of Funds 06-56 <u>May use higher of</u> : Total General Education Expenditures or ADA per Pupil for MOE.	\$2,397,516	\$2,377,097
Average Daily Attendance (ADA) Submitted to KIDS web application on EOYA collection.	134.94	134.13
Expenditure Per Pupil		
Total General Education Expenditures ÷ ADA <u>May use higher of</u> : Total General Education Expenditures or Expenditure per Pupil for MOE.	\$17,767	\$17,722

For more information, contact:

Sara (Barnes) McCullah Assistant Director School Finance (785) 296-4972 <u>smccullah@ksde.org</u>



Kansas State Department of Education 900 S.W. Jackson Street, Suite 356 Topeka, Kansas 66612-1212

(785) 296-3201

www.ksde.org

ITI F

(Revised 9-29-2023)

Maintenance of Effort

2023-2024 LOCAL CONSOLIDATED PLAN

The following are the USD's general education expenditures for Title I Maintenance of Effort. 2020-2021 expenditures are from the 2021-2022 USD budget and 2021-2022 expenditures are from the 2022-2023 USD budget.

D0402 Augusta	2020-2021 Actuals	2021-2022 Actuals
General Fund (06) <u>Excludes:</u> all federal revenue (except PL 874), reimbursements, 460 repair of buildings, 700 property/equipment, 3300 community services, 4300 architectural and engineering services, and transfers (except Special Reserve Fund).	\$9,030,475	\$8,760,049
Supplemental General Fund (08) <u>Excludes:</u> reimbursements, 460 repair of buildings, 700 property/equipment, 3300 community services, 4300 architectural & engineering services & transfers.	\$3,838,862	\$3,684,158
Adult Education Fund (10) <u>Excludes:</u> federal aid & 700 property/equipment.	\$0	\$0
Preschool-Aged At-Risk (4 Year Olds) Fund (11) <u>Excludes:</u> federal aid, reimbursements & 700 property/equipment.	\$68,101	\$70,689
At Risk (K-12) Fund (13) Excludes: federal aid, reimbursements & 700 property/equipment.	\$1,339,963	\$1,701,510
Bilingual Education Fund (14) <u>Excludes:</u> federal aid & 700 property/equipment.	\$18,230	\$14,480
Virtual Education Fund (15) Excludes: 700 property/equipment.	\$27,000	\$13,500
Driver Training Fund (18) <u>Excludes:</u> 700 property/equipment.	\$45,214	\$37,479
Extraordinary School Program Fund (22) Excludes 700 property/equipment.	\$0	\$0
Food Service Fund (24) <u>Excludes:</u> student receipts, adult receipts, federal aid & 700 property/equipment.	\$0	\$0





D0402 Augusta	2020-2021 Actuals	2021-2022 Actuals
Professional Development Fund (26) Excludes: federal aid & 700 property/equipment.	\$43,260	\$19,847
Parent Education Program Fund (28) Excludes federal aid and 700 property/equipment.	\$0	\$0
Summer School Fund (29) <u>Excludes:</u> federal aid, 700 property/equipment & 3300 community services.	\$0	\$0
Special Education Fund (30) <u>Excludes:</u> federal aid, 700 property/equipment & 3300 community services.	\$2,540,150	\$2,443,247
Career & Technical Education Fund (34) <u>Excludes:</u> federal aid, 700 property/equipment & 3300 community services.	\$411,353	\$382,282
Special Liability Expense Fund (42)	\$0	\$0
KPERS Special Retirement Contribution Fund (51)	\$1,638,066	\$1,688,466
Contingency Reserve Fund (53) <u>Excludes:</u> 460 repair of buildings, 700 property/equipment, 3300 community services & all transfers.	\$0	\$200,652
Activity Fund (56) Excludes all reimbursements and 700 property/equipment.	\$64,644	\$90,244
Total General Education Expenditures Sum of Funds 06-56 <u>May use higher of</u> : Total General Education Expenditures or ADA per Pupil for MOE.	\$19,065,318	\$19,106,603
Average Daily Attendance (ADA) Submitted to KIDS web application on EOYA collection.	1,780.40	1,752.47
Expenditure Per Pupil		
Total General Education Expenditures ÷ ADA <u>May use higher of</u> : Total General Education Expenditures or Expenditure per Pupil for MOE.	\$10,708	\$10,903

For more information, contact:

Sara (Barnes) McCullah Assistant Director School Finance (785) 296-4972 <u>smccullah@ksde.org</u>



Kansas State Department of Education 900 S.W. Jackson Street, Suite 356 Topeka, Kansas 66612-1212

(785) 296-3201

www.ksde.org

ITI F

(Revised 9-29-2023)

Maintenance of Effort

2023-2024 LOCAL CONSOLIDATED PLAN

The following are the USD's general education expenditures for Title I Maintenance of Effort. 2020-2021 expenditures are from the 2021-2022 USD budget and 2021-2022 expenditures are from the 2022-2023 USD budget.

D0403 Otis-Bison	2020-2021 Actuals	2021-2022 Actuals
General Fund (06) <u>Excludes:</u> all federal revenue (except PL 874), reimbursements, 460 repair of buildings, 700 property/equipment, 3300 community services, 4300 architectural and engineering services, and transfers (except Special Reserve Fund).	\$1,446,120	\$1,396,787
Supplemental General Fund (08) <u>Excludes:</u> reimbursements, 460 repair of buildings, 700 property/equipment, 3300 community services, 4300 architectural & engineering services & transfers.	\$425,316	\$417,727
Adult Education Fund (10) <u>Excludes:</u> federal aid & 700 property/equipment.	\$0	\$0
Preschool-Aged At-Risk (4 Year Olds) Fund (11) <u>Excludes:</u> federal aid, reimbursements & 700 property/equipment.	\$35,193	\$33,059
At Risk (K-12) Fund (13) <u>Excludes:</u> federal aid, reimbursements & 700 property/equipment.	\$339,827	\$395,746
Bilingual Education Fund (14) <u>Excludes:</u> federal aid & 700 property/equipment.	\$21,350	\$0
Virtual Education Fund (15) Excludes: 700 property/equipment.	\$224,287	\$207,863
Driver Training Fund (18) <u>Excludes:</u> 700 property/equipment.	\$3,686	\$4,403
Extraordinary School Program Fund (22) Excludes 700 property/equipment.	\$0	\$0
Food Service Fund (24) <u>Excludes:</u> student receipts, adult receipts, federal aid & 700 property/equipment.	\$66,032	\$29,917





D0403 Otis-Bison	2020-2021 Actuals	2021-2022 Actuals
Professional Development Fund (26) Excludes: federal aid & 700 property/equipment.	\$7,490	\$5,706
Parent Education Program Fund (28) Excludes federal aid and 700 property/equipment.	\$0	\$0
Summer School Fund (29) <u>Excludes:</u> federal aid, 700 property/equipment & 3300 community services.	\$0	\$0
Special Education Fund (30) <u>Excludes:</u> federal aid, 700 property/equipment & 3300 community services.	\$404,615	\$447,065
Career & Technical Education Fund (34) <u>Excludes:</u> federal aid, 700 property/equipment & 3300 community services.	\$131,162	\$107,888
Special Liability Expense Fund (42)	\$0	\$0
KPERS Special Retirement Contribution Fund (51)	\$242,519	\$257,567
Contingency Reserve Fund (53) <u>Excludes:</u> 460 repair of buildings, 700 property/equipment, 3300 community services & all transfers.	\$42,784	\$0
Activity Fund (56) Excludes all reimbursements and 700 property/equipment.	\$9,607	\$4,360
Total General Education Expenditures Sum of Funds 06-56 <u>May use higher of</u> : Total General Education Expenditures or ADA per Pupil for MOE.	\$3,399,988	\$3,308,088
Average Daily Attendance (ADA) Submitted to KIDS web application on EOYA collection.	238.07	249.54
Expenditure Per Pupil		
Total General Education Expenditures ÷ ADA <u>May use higher of:</u> Total General Education Expenditures or Expenditure per Pupil for MOE.	\$14,281	\$13,257

For more information, contact:

Sara (Barnes) McCullah Assistant Director School Finance (785) 296-4972 <u>smccullah@ksde.org</u>



Kansas State Department of Education 900 S.W. Jackson Street, Suite 356 Topeka, Kansas 66612-1212

(785) 296-3201

www.ksde.org

ITI F

(Revised 9-29-2023)

Maintenance of Effort

2023-2024 LOCAL CONSOLIDATED PLAN

The following are the USD's general education expenditures for Title I Maintenance of Effort. 2020-2021 expenditures are from the 2021-2022 USD budget and 2021-2022 expenditures are from the 2022-2023 USD budget.

D0404 Riverton	2020-2021 Actuals	2021-2022 Actuals
General Fund (06) <u>Excludes:</u> all federal revenue (except PL 874), reimbursements, 460 repair of buildings, 700 property/equipment, 3300 community services, 4300 architectural and engineering services, and transfers (except Special Reserve Fund).	\$4,781,793	\$4,577,102
Supplemental General Fund (08) <u>Excludes:</u> reimbursements, 460 repair of buildings, 700 property/equipment, 3300 community services, 4300 architectural & engineering services & transfers.	\$792,407	\$1,018,506
Adult Education Fund (10) <u>Excludes:</u> federal aid & 700 property/equipment.	\$0	\$0
Preschool-Aged At-Risk (4 Year Olds) Fund (11) <u>Excludes:</u> federal aid, reimbursements & 700 property/equipment.	\$45,015	\$49,890
At Risk (K-12) Fund (13) <u>Excludes:</u> federal aid, reimbursements & 700 property/equipment.	\$658,303	\$750,246
Bilingual Education Fund (14) <u>Excludes:</u> federal aid & 700 property/equipment.	\$0	\$1,900
Virtual Education Fund (15) Excludes: 700 property/equipment.	\$0	\$20,000
Driver Training Fund (18) <u>Excludes:</u> 700 property/equipment.	\$3,697	\$5,295
Extraordinary School Program Fund (22) Excludes 700 property/equipment.	\$0	\$0
Food Service Fund (24) <u>Excludes:</u> student receipts, adult receipts, federal aid & 700 property/equipment.	\$31,939	\$0





D0404 Riverton	2020-2021 Actuals	2021-2022 Actuals
Professional Development Fund (26) Excludes: federal aid & 700 property/equipment.	\$1,025	\$607
Parent Education Program Fund (28) Excludes federal aid and 700 property/equipment.	\$0	\$0
Summer School Fund (29) <u>Excludes:</u> federal aid, 700 property/equipment & 3300 community services.	\$0	\$0
Special Education Fund (30) <u>Excludes:</u> federal aid, 700 property/equipment & 3300 community services.	\$1,103,564	\$1,057,771
Career & Technical Education Fund (34) <u>Excludes:</u> federal aid, 700 property/equipment & 3300 community services.	\$375,670	\$379,326
Special Liability Expense Fund (42)	\$0	\$0
KPERS Special Retirement Contribution Fund (51)	\$706,088	\$713,210
Contingency Reserve Fund (53) <u>Excludes:</u> 460 repair of buildings, 700 property/equipment, 3300 community services & all transfers.	\$0	\$0
Activity Fund (56) Excludes all reimbursements and 700 property/equipment.	\$46,891	\$52,973
Total General Education Expenditures Sum of Funds 06-56 <u>May use higher of</u> : Total General Education Expenditures or ADA per Pupil for MOE.	\$8,546,392	\$8,626,826
Average Daily Attendance (ADA) Submitted to KIDS web application on EOYA collection.	618.44	642.53
Expenditure Per Pupil		
Total General Education Expenditures ÷ ADA <u>May use higher of</u> : Total General Education Expenditures or Expenditure per Pupil for MOE.	\$13,819	\$13,426

For more information, contact:

Sara (Barnes) McCullah Assistant Director School Finance (785) 296-4972 <u>smccullah@ksde.org</u>



Kansas State Department of Education 900 S.W. Jackson Street, Suite 356 Topeka, Kansas 66612-1212

(785) 296-3201

www.ksde.org

ITI F

(Revised 9-29-2023)

Maintenance of Effort

2023-2024 LOCAL CONSOLIDATED PLAN

The following are the USD's general education expenditures for Title I Maintenance of Effort. 2020-2021 expenditures are from the 2021-2022 USD budget and 2021-2022 expenditures are from the 2022-2023 USD budget.

D0405 Lyons	2020-2021 Actuals	2021-2022 Actuals
General Fund (06) <u>Excludes:</u> all federal revenue (except PL 874), reimbursements, 460 repair of buildings, 700 property/equipment, 3300 community services, 4300 architectural and engineering services, and transfers (except Special Reserve Fund).	\$4,521,941	\$4,542,050
Supplemental General Fund (08) <u>Excludes:</u> reimbursements, 460 repair of buildings, 700 property/equipment, 3300 community services, 4300 architectural & engineering services & transfers.	\$579,173	\$1,029,960
Adult Education Fund (10) <u>Excludes:</u> federal aid & 700 property/equipment.	\$0	\$0
Preschool-Aged At-Risk (4 Year Olds) Fund (11) Excludes: federal aid, reimbursements & 700 property/equipment.	\$69,218	\$32,019
At Risk (K-12) Fund (13) Excludes: federal aid, reimbursements & 700 property/equipment.	\$1,459,014	\$1,347,786
Bilingual Education Fund (14) <u>Excludes:</u> federal aid & 700 property/equipment.	\$375,705	\$401,754
Virtual Education Fund (15) Excludes: 700 property/equipment.	\$0	\$0
Driver Training Fund (18) <u>Excludes:</u> 700 property/equipment.	\$14,657	\$13,012
Extraordinary School Program Fund (22) Excludes 700 property/equipment.	\$0	\$0
Food Service Fund (24) <u>Excludes:</u> student receipts, adult receipts, federal aid & 700 property/equipment.	\$403,835	\$68,419





D0405 Lyons	2020-2021 Actuals	2021-2022 Actuals
Professional Development Fund (26) <u>Excludes:</u> federal aid & 700 property/equipment.	\$42,380	\$85,734
Parent Education Program Fund (28) Excludes federal aid and 700 property/equipment.	\$113,111	\$111,601
Summer School Fund (29) <u>Excludes:</u> federal aid, 700 property/equipment & 3300 community services.	\$0	\$0
Special Education Fund (30) <u>Excludes:</u> federal aid, 700 property/equipment & 3300 community services.	\$1,456,336	\$1,465,952
Career & Technical Education Fund (34) <u>Excludes:</u> federal aid, 700 property/equipment & 3300 community services.	\$175,306	\$173,024
Special Liability Expense Fund (42)	\$0	\$0
KPERS Special Retirement Contribution Fund (51)	\$1,133,022	\$1,180,662
Contingency Reserve Fund (53) <u>Excludes:</u> 460 repair of buildings, 700 property/equipment, 3300 community services & all transfers.	\$0	\$0
Activity Fund (56) Excludes all reimbursements and 700 property/equipment.	\$7,409	\$19,020
Total General Education Expenditures Sum of Funds 06-56 <u>May use higher of</u> : Total General Education Expenditures or ADA per Pupil for MOE.	\$10,351,107	\$10,470,993
Average Daily Attendance (ADA) Submitted to KIDS web application on EOYA collection.	646.41	689.95
Expenditure Per Pupil		
Total General Education Expenditures ÷ ADA <u>May use higher of</u> : Total General Education Expenditures or Expenditure per Pupil for MOE.	\$16,013	\$15,176

For more information, contact:

Sara (Barnes) McCullah Assistant Director School Finance (785) 296-4972 <u>smccullah@ksde.org</u>



Kansas State Department of Education 900 S.W. Jackson Street, Suite 356 Topeka, Kansas 66612-1212

(785) 296-3201

www.ksde.org

ITI F

(Revised 9-29-2023)

Maintenance of Effort

2023-2024 LOCAL CONSOLIDATED PLAN

The following are the USD's general education expenditures for Title I Maintenance of Effort. 2020-2021 expenditures are from the 2021-2022 USD budget and 2021-2022 expenditures are from the 2022-2023 USD budget.

D0407 Russell County	2020-2021 Actuals	2021-2022 Actuals
General Fund (06) <u>Excludes:</u> all federal revenue (except PL 874), reimbursements, 460 repair of buildings, 700 property/equipment, 3300 community services, 4300 architectural and engineering services, and transfers (except Special Reserve Fund).	\$5,519,548	\$4,912,240
Supplemental General Fund (08) <u>Excludes:</u> reimbursements, 460 repair of buildings, 700 property/equipment, 3300 community services, 4300 architectural & engineering services & transfers.	\$1,069,049	\$1,397,242
Adult Education Fund (10) <u>Excludes:</u> federal aid & 700 property/equipment.	\$0	\$0
Preschool-Aged At-Risk (4 Year Olds) Fund (11) <u>Excludes:</u> federal aid, reimbursements & 700 property/equipment.	\$0	\$0
At Risk (K-12) Fund (13) <u>Excludes:</u> federal aid, reimbursements & 700 property/equipment.	\$942,026	\$1,194,966
Bilingual Education Fund (14) <u>Excludes:</u> federal aid & 700 property/equipment.	\$0	\$0
Virtual Education Fund (15) Excludes: 700 property/equipment.	\$0	\$0
Driver Training Fund (18) <u>Excludes:</u> 700 property/equipment.	\$14,178	\$6,273
Extraordinary School Program Fund (22) Excludes 700 property/equipment.	\$0	\$0
Food Service Fund (24) <u>Excludes:</u> student receipts, adult receipts, federal aid & 700 property/equipment.	\$25,706	\$98,515





D0407 Russell County	2020-2021 Actuals	2021-2022 Actuals
Professional Development Fund (26) Excludes: federal aid & 700 property/equipment.	\$25,118	\$6,592
Parent Education Program Fund (28) Excludes federal aid and 700 property/equipment.	\$0	\$0
Summer School Fund (29) <u>Excludes:</u> federal aid, 700 property/equipment & 3300 community services.	\$0	\$0
Special Education Fund (30) <u>Excludes:</u> federal aid, 700 property/equipment & 3300 community services.	\$1,204,449	\$1,415,493
Career & Technical Education Fund (34) <u>Excludes:</u> federal aid, 700 property/equipment & 3300 community services.	\$297,694	\$360,233
Special Liability Expense Fund (42)	\$0	\$0
KPERS Special Retirement Contribution Fund (51)	\$894,875	\$940,099
Contingency Reserve Fund (53) <u>Excludes:</u> 460 repair of buildings, 700 property/equipment, 3300 community services & all transfers.	\$200,000	\$21,873
Activity Fund (56) Excludes all reimbursements and 700 property/equipment.	\$254,862	\$103,112
Total General Education Expenditures Sum of Funds 06-56 <u>May use higher of</u> : Total General Education Expenditures or ADA per Pupil for MOE.	\$10,447,505	\$10,456,638
Average Daily Attendance (ADA) Submitted to KIDS web application on EOYA collection.	752.49	707.82
Expenditure Per Pupil		
Total General Education Expenditures ÷ ADA <u>May use higher of</u> : Total General Education Expenditures or Expenditure per Pupil for MOE.	\$13,884	\$14,773

For more information, contact:

Sara (Barnes) McCullah Assistant Director School Finance (785) 296-4972 <u>smccullah@ksde.org</u>



Kansas State Department of Education 900 S.W. Jackson Street, Suite 356 Topeka, Kansas 66612-1212

(785) 296-3201

www.ksde.org

ITI F

(Revised 9-29-2023)

Maintenance of Effort

2023-2024 LOCAL CONSOLIDATED PLAN

The following are the USD's general education expenditures for Title I Maintenance of Effort. 2020-2021 expenditures are from the 2021-2022 USD budget and 2021-2022 expenditures are from the 2022-2023 USD budget.

D0408 Marion-Florence	2020-2021 Actuals	2021-2022 Actuals
General Fund (06) <u>Excludes:</u> all federal revenue (except PL 874), reimbursements, 460 repair of buildings, 700 property/equipment, 3300 community services, 4300 architectural and engineering services, and transfers (except Special Reserve Fund).	\$3,296,199	\$3,255,210
Supplemental General Fund (08) <u>Excludes:</u> reimbursements, 460 repair of buildings, 700 property/equipment, 3300 community services, 4300 architectural & engineering services & transfers.	\$743,585	\$1,034,956
Adult Education Fund (10) <u>Excludes:</u> federal aid & 700 property/equipment.	\$0	\$0
Preschool-Aged At-Risk (4 Year Olds) Fund (11) <u>Excludes:</u> federal aid, reimbursements & 700 property/equipment.	\$61,958	\$79,998
At Risk (K-12) Fund (13) <u>Excludes:</u> federal aid, reimbursements & 700 property/equipment.	\$510,000	\$522,882
Bilingual Education Fund (14) <u>Excludes:</u> federal aid & 700 property/equipment.	\$0	\$0
Virtual Education Fund (15) Excludes: 700 property/equipment.	\$41,020	\$23,740
Driver Training Fund (18) <u>Excludes:</u> 700 property/equipment.	\$7,575	\$7,210
Extraordinary School Program Fund (22) Excludes 700 property/equipment.	\$0	\$0
Food Service Fund (24) <u>Excludes:</u> student receipts, adult receipts, federal aid & 700 property/equipment.	\$0	\$0





D0408 Marion-Florence	2020-2021 Actuals	2021-2022 Actuals
Professional Development Fund (26) Excludes: federal aid & 700 property/equipment.	\$9,824	\$0
Parent Education Program Fund (28) Excludes federal aid and 700 property/equipment.	\$0	\$0
Summer School Fund (29) <u>Excludes:</u> federal aid, 700 property/equipment & 3300 community services.	\$0	\$0
Special Education Fund (30) <u>Excludes:</u> federal aid, 700 property/equipment & 3300 community services.	\$1,182,821	\$1,125,211
Career & Technical Education Fund (34) <u>Excludes:</u> federal aid, 700 property/equipment & 3300 community services.	\$117,172	\$123,967
Special Liability Expense Fund (42)	\$0	\$0
KPERS Special Retirement Contribution Fund (51)	\$505,903	\$547,997
Contingency Reserve Fund (53) <u>Excludes:</u> 460 repair of buildings, 700 property/equipment, 3300 community services & all transfers.	\$26,734	\$0
Activity Fund (56) Excludes all reimbursements and 700 property/equipment.	\$133,718	\$207,936
Total General Education Expenditures Sum of Funds 06-56 <u>May use higher of</u> : Total General Education Expenditures or ADA per Pupil for MOE.	\$6,636,509	\$6,929,107
Average Daily Attendance (ADA) Submitted to KIDS web application on EOYA collection.	441.45	452.71
Expenditure Per Pupil		
Total General Education Expenditures ÷ ADA <u>May use higher of</u> : Total General Education Expenditures or Expenditure per Pupil for MOE.	\$15,033	\$15,306

For more information, contact:

Sara (Barnes) McCullah Assistant Director School Finance (785) 296-4972 <u>smccullah@ksde.org</u>



Kansas State Department of Education 900 S.W. Jackson Street, Suite 356 Topeka, Kansas 66612-1212

(785) 296-3201

www.ksde.org

ITI F

(Revised 9-29-2023)

Maintenance of Effort

2023-2024 LOCAL CONSOLIDATED PLAN

The following are the USD's general education expenditures for Title I Maintenance of Effort. 2020-2021 expenditures are from the 2021-2022 USD budget and 2021-2022 expenditures are from the 2022-2023 USD budget.

D0409 Atchison Public Schools	2020-2021 Actuals	2021-2022 Actuals
General Fund (06) <u>Excludes:</u> all federal revenue (except PL 874), reimbursements, 460 repair of buildings, 700 property/equipment, 3300 community services, 4300 architectural and engineering services, and transfers (except Special Reserve Fund).	\$7,547,131	\$8,026,636
Supplemental General Fund (08) <u>Excludes:</u> reimbursements, 460 repair of buildings, 700 property/equipment, 3300 community services, 4300 architectural & engineering services & transfers.	\$679,166	\$486,987
Adult Education Fund (10) <u>Excludes:</u> federal aid & 700 property/equipment.	\$0	\$0
Preschool-Aged At-Risk (4 Year Olds) Fund (11) <u>Excludes:</u> federal aid, reimbursements & 700 property/equipment.	\$65,922	\$70,584
At Risk (K-12) Fund (13) <u>Excludes:</u> federal aid, reimbursements & 700 property/equipment.	\$3,793,450	\$3,638,234
Bilingual Education Fund (14) <u>Excludes:</u> federal aid & 700 property/equipment.	\$5,940	\$6,000
Virtual Education Fund (15) Excludes: 700 property/equipment.	\$0	\$15,000
Driver Training Fund (18) <u>Excludes:</u> 700 property/equipment.	\$135	\$145
Extraordinary School Program Fund (22) Excludes 700 property/equipment.	\$0	\$0
Food Service Fund (24) <u>Excludes:</u> student receipts, adult receipts, federal aid & 700 property/equipment.	\$0	\$0





D0409 Atchison Public Schools	2020-2021 Actuals	2021-2022 Actuals
Professional Development Fund (26) Excludes: federal aid & 700 property/equipment.	\$15,678	\$35,602
Parent Education Program Fund (28) Excludes federal aid and 700 property/equipment.	\$15,000	\$15,000
Summer School Fund (29) <u>Excludes:</u> federal aid, 700 property/equipment & 3300 community services.	\$0	\$0
Special Education Fund (30) <u>Excludes:</u> federal aid, 700 property/equipment & 3300 community services.	\$3,223,786	\$2,981,737
Career & Technical Education Fund (34) <u>Excludes:</u> federal aid, 700 property/equipment & 3300 community services.	\$290,980	\$270,818
Special Liability Expense Fund (42)	\$0	\$0
KPERS Special Retirement Contribution Fund (51)	\$1,715,613	\$1,760,905
Contingency Reserve Fund (53) <u>Excludes:</u> 460 repair of buildings, 700 property/equipment, 3300 community services & all transfers.	\$0	\$0
Activity Fund (56) Excludes all reimbursements and 700 property/equipment.	\$67,113	\$60,381
Total General Education Expenditures Sum of Funds 06-56 <u>May use higher of</u> : Total General Education Expenditures or ADA per Pupil for MOE.	\$17,419,914	\$17,368,029
Average Daily Attendance (ADA) Submitted to KIDS web application on EOYA collection.	1,412.36	1,314.42
Expenditure Per Pupil		
Total General Education Expenditures ÷ ADA <u>May use higher of</u> : Total General Education Expenditures or Expenditure per Pupil for MOE.	\$12,334	\$13,213

For more information, contact:

Sara (Barnes) McCullah Assistant Director School Finance (785) 296-4972 <u>smccullah@ksde.org</u>



Kansas State Department of Education 900 S.W. Jackson Street, Suite 356 Topeka, Kansas 66612-1212

(785) 296-3201

www.ksde.org

ITI F

(Revised 9-29-2023)

Maintenance of Effort

2023-2024 LOCAL CONSOLIDATED PLAN

The following are the USD's general education expenditures for Title I Maintenance of Effort. 2020-2021 expenditures are from the 2021-2022 USD budget and 2021-2022 expenditures are from the 2022-2023 USD budget.

D0410 Durham-Hillsboro-Lehigh	2020-2021 Actuals	2021-2022 Actuals
General Fund (06) <u>Excludes:</u> all federal revenue (except PL 874), reimbursements, 460 repair of buildings, 700 property/equipment, 3300 community services, 4300 architectural and engineering services, and transfers (except Special Reserve Fund).	\$3,956,315	\$3,884,340
Supplemental General Fund (08) <u>Excludes:</u> reimbursements, 460 repair of buildings, 700 property/equipment, 3300 community services, 4300 architectural & engineering services & transfers.	\$463,436	\$551,260
Adult Education Fund (10) Excludes: federal aid & 700 property/equipment.	\$0	\$0
Preschool-Aged At-Risk (4 Year Olds) Fund (11) <u>Excludes:</u> federal aid, reimbursements & 700 property/equipment.	\$214,945	\$217,016
At Risk (K-12) Fund (13) <u>Excludes:</u> federal aid, reimbursements & 700 property/equipment.	\$331,152	\$406,166
Bilingual Education Fund (14) <u>Excludes:</u> federal aid & 700 property/equipment.	\$7,894	\$11,307
Virtual Education Fund (15) Excludes: 700 property/equipment.	\$70,032	\$32,084
Driver Training Fund (18) <u>Excludes:</u> 700 property/equipment.	\$9,295	\$8,756
Extraordinary School Program Fund (22) Excludes 700 property/equipment.	\$0	\$0
Food Service Fund (24) <u>Excludes:</u> student receipts, adult receipts, federal aid & 700 property/equipment.	\$11,818	\$0





D0410 Durham-Hillsboro-Lehigh	2020-2021 Actuals	2021-2022 Actuals
Professional Development Fund (26) Excludes: federal aid & 700 property/equipment.	\$18,845	\$23,366
Parent Education Program Fund (28) Excludes federal aid and 700 property/equipment.	\$147,405	\$156,854
Summer School Fund (29) <u>Excludes:</u> federal aid, 700 property/equipment & 3300 community services.	\$0	\$0
Special Education Fund (30) <u>Excludes:</u> federal aid, 700 property/equipment & 3300 community services.	\$1,403,453	\$1,364,997
Career & Technical Education Fund (34) <u>Excludes:</u> federal aid, 700 property/equipment & 3300 community services.	\$388,132	\$438,835
Special Liability Expense Fund (42)	\$0	\$0
KPERS Special Retirement Contribution Fund (51)	\$526,823	\$538,415
Contingency Reserve Fund (53) <u>Excludes:</u> 460 repair of buildings, 700 property/equipment, 3300 community services & all transfers.	\$0	\$0
Activity Fund (56) Excludes all reimbursements and 700 property/equipment.	\$38,802	\$47,382
Total General Education Expenditures Sum of Funds 06-56 <u>May use higher of</u> : Total General Education Expenditures or ADA per Pupil for MOE.	\$7,588,347	\$7,680,778
Average Daily Attendance (ADA) Submitted to KIDS web application on EOYA collection.	536.80	578.24
Expenditure Per Pupil		
Total General Education Expenditures ÷ ADA <u>May use higher of:</u> Total General Education Expenditures or Expenditure per Pupil for MOE.	\$14,136	\$13,283

For more information, contact:

Sara (Barnes) McCullah Assistant Director School Finance (785) 296-4972 <u>smccullah@ksde.org</u>



Kansas State Department of Education 900 S.W. Jackson Street, Suite 356 Topeka, Kansas 66612-1212

(785) 296-3201

www.ksde.org

ITI F

(Revised 9-29-2023)

Maintenance of Effort

2023-2024 LOCAL CONSOLIDATED PLAN

The following are the USD's general education expenditures for Title I Maintenance of Effort. 2020-2021 expenditures are from the 2021-2022 USD budget and 2021-2022 expenditures are from the 2022-2023 USD budget.

D0411 Goessel	2020-2021 Actuals	2021-2022 Actuals
General Fund (06) <u>Excludes:</u> all federal revenue (except PL 874), reimbursements, 460 repair of buildings, 700 property/equipment, 3300 community services, 4300 architectural and engineering services, and transfers (except Special Reserve Fund).	\$2,234,537	\$2,195,021
Supplemental General Fund (08) <u>Excludes:</u> reimbursements, 460 repair of buildings, 700 property/equipment, 3300 community services, 4300 architectural & engineering services & transfers.	\$442,460	\$361,500
Adult Education Fund (10) <u>Excludes:</u> federal aid & 700 property/equipment.	\$0	\$0
Preschool-Aged At-Risk (4 Year Olds) Fund (11) <u>Excludes:</u> federal aid, reimbursements & 700 property/equipment.	\$33,055	\$27,480
At Risk (K-12) Fund (13) <u>Excludes:</u> federal aid, reimbursements & 700 property/equipment.	\$91,530	\$206,624
Bilingual Education Fund (14) <u>Excludes:</u> federal aid & 700 property/equipment.	\$3,163	\$1,015
Virtual Education Fund (15) Excludes: 700 property/equipment.	\$0	\$0
Driver Training Fund (18) <u>Excludes:</u> 700 property/equipment.	\$5,214	\$3,384
Extraordinary School Program Fund (22) Excludes 700 property/equipment.	\$0	\$0
Food Service Fund (24) <u>Excludes:</u> student receipts, adult receipts, federal aid & 700 property/equipment.	\$0	\$0





D0411 Goessel	2020-2021 Actuals	2021-2022 Actuals
Professional Development Fund (26) Excludes: federal aid & 700 property/equipment.	\$5,653	\$5,431
Parent Education Program Fund (28) Excludes federal aid and 700 property/equipment.	\$0	\$0
Summer School Fund (29) <u>Excludes:</u> federal aid, 700 property/equipment & 3300 community services.	\$0	\$0
Special Education Fund (30) <u>Excludes:</u> federal aid, 700 property/equipment & 3300 community services.	\$696,411	\$686,830
Career & Technical Education Fund (34) <u>Excludes:</u> federal aid, 700 property/equipment & 3300 community services.	\$138,349	\$138,637
Special Liability Expense Fund (42)	\$0	\$0
KPERS Special Retirement Contribution Fund (51)	\$269,972	\$281,852
Contingency Reserve Fund (53) <u>Excludes:</u> 460 repair of buildings, 700 property/equipment, 3300 community services & all transfers.	\$12,986	\$0
Activity Fund (56) Excludes all reimbursements and 700 property/equipment.	\$95,630	\$95,291
Total General Education Expenditures Sum of Funds 06-56 <u>May use higher of</u> : Total General Education Expenditures or ADA per Pupil for MOE.	\$4,028,960	\$4,003,065
Average Daily Attendance (ADA) Submitted to KIDS web application on EOYA collection.	285.63	285.40
Expenditure Per Pupil		
Total General Education Expenditures ÷ ADA <u>May use higher of</u> : Total General Education Expenditures or Expenditure per Pupil for MOE.	\$14,106	\$14,026

For more information, contact:

Sara (Barnes) McCullah Assistant Director School Finance (785) 296-4972 smccullah@ksde.org



Kansas State Department of Education 900 S.W. Jackson Street, Suite 356 Topeka, Kansas 66612-1212

(785) 296-3201

www.ksde.org

ITI F

(Revised 9-29-2023)

Maintenance of Effort

2023-2024 LOCAL CONSOLIDATED PLAN

The following are the USD's general education expenditures for Title I Maintenance of Effort. 2020-2021 expenditures are from the 2021-2022 USD budget and 2021-2022 expenditures are from the 2022-2023 USD budget.

D0412 Hoxie Community Schools	2020-2021 Actuals	2021-2022 Actuals
General Fund (06) <u>Excludes:</u> all federal revenue (except PL 874), reimbursements, 460 repair of buildings, 700 property/equipment, 3300 community services, 4300 architectural and engineering services, and transfers (except Special Reserve Fund).	\$2,808,758	\$3,001,986
Supplemental General Fund (08) <u>Excludes:</u> reimbursements, 460 repair of buildings, 700 property/equipment, 3300 community services, 4300 architectural & engineering services & transfers.	\$664,661	\$688,098
Adult Education Fund (10) <u>Excludes:</u> federal aid & 700 property/equipment.	\$0	\$0
Preschool-Aged At-Risk (4 Year Olds) Fund (11) <u>Excludes:</u> federal aid, reimbursements & 700 property/equipment.	\$0	\$0
At Risk (K-12) Fund (13) <u>Excludes:</u> federal aid, reimbursements & 700 property/equipment.	\$221,070	\$256,182
Bilingual Education Fund (14) <u>Excludes:</u> federal aid & 700 property/equipment.	\$0	\$0
Virtual Education Fund (15) Excludes: 700 property/equipment.	\$0	\$0
Driver Training Fund (18) <u>Excludes:</u> 700 property/equipment.	\$4,990	\$5,064
Extraordinary School Program Fund (22) Excludes 700 property/equipment.	\$0	\$0
Food Service Fund (24) <u>Excludes:</u> student receipts, adult receipts, federal aid & 700 property/equipment.	\$22,559	\$0





D0412 Hoxie Community Schools	2020-2021 Actuals	2021-2022 Actuals
Professional Development Fund (26) <u>Excludes:</u> federal aid & 700 property/equipment.	\$8,750	\$5,000
Parent Education Program Fund (28) Excludes federal aid and 700 property/equipment.	\$0	\$0
Summer School Fund (29) <u>Excludes:</u> federal aid, 700 property/equipment & 3300 community services.	\$0	\$0
Special Education Fund (30) <u>Excludes:</u> federal aid, 700 property/equipment & 3300 community services.	\$626,236	\$613,058
Career & Technical Education Fund (34) <u>Excludes:</u> federal aid, 700 property/equipment & 3300 community services.	\$118,976	\$99,299
Special Liability Expense Fund (42)	\$0	\$0
KPERS Special Retirement Contribution Fund (51)	\$365,094	\$400,455
Contingency Reserve Fund (53) <u>Excludes:</u> 460 repair of buildings, 700 property/equipment, 3300 community services & all transfers.	\$46,258	\$45,595
Activity Fund (56) Excludes all reimbursements and 700 property/equipment.	\$50,565	\$56,095
Total General Education Expenditures Sum of Funds 06-56 <u>May use higher of</u> : Total General Education Expenditures or ADA per Pupil for MOE.	\$4,937,917	\$5,170,832
Average Daily Attendance (ADA) Submitted to KIDS web application on EOYA collection.	464.07	441.82
Expenditure Per Pupil		
Total General Education Expenditures ÷ ADA <u>May use higher of</u> : Total General Education Expenditures or Expenditure per Pupil for MOE.	\$10,640	\$11,703

For more information, contact:

Sara (Barnes) McCullah Assistant Director School Finance (785) 296-4972 <u>smccullah@ksde.org</u>



Kansas State Department of Education 900 S.W. Jackson Street, Suite 356 Topeka, Kansas 66612-1212

(785) 296-3201

www.ksde.org

ITI F

(Revised 9-29-2023)


Maintenance of Effort

2023-2024 LOCAL CONSOLIDATED PLAN

The following are the USD's general education expenditures for Title I Maintenance of Effort. 2020-2021 expenditures are from the 2021-2022 USD budget and 2021-2022 expenditures are from the 2022-2023 USD budget.

D0413 Chanute Public Schools	2020-2021 Actuals	2021-2022 Actuals
General Fund (06) <u>Excludes:</u> all federal revenue (except PL 874), reimbursements, 460 repair of buildings, 700 property/equipment, 3300 community services, 4300 architectural and engineering services, and transfers (except Special Reserve Fund).	\$8,905,505	\$9,378,177
Supplemental General Fund (08) <u>Excludes:</u> reimbursements, 460 repair of buildings, 700 property/equipment, 3300 community services, 4300 architectural & engineering services & transfers.	\$2,131,869	\$1,896,977
Adult Education Fund (10) <u>Excludes:</u> federal aid & 700 property/equipment.	\$0	\$0
Preschool-Aged At-Risk (4 Year Olds) Fund (11) <u>Excludes:</u> federal aid, reimbursements & 700 property/equipment.	\$207,968	\$232,050
At Risk (K-12) Fund (13) <u>Excludes:</u> federal aid, reimbursements & 700 property/equipment.	\$3,099,506	\$3,173,400
Bilingual Education Fund (14) <u>Excludes:</u> federal aid & 700 property/equipment.	\$38,852	\$29,427
Virtual Education Fund (15) <u>Excludes:</u> 700 property/equipment.	\$25,680	\$0
Driver Training Fund (18) <u>Excludes:</u> 700 property/equipment.	\$17,245	\$19,169
Extraordinary School Program Fund (22) Excludes 700 property/equipment.	\$0	\$0
Food Service Fund (24) <u>Excludes:</u> student receipts, adult receipts, federal aid & 700 property/equipment.	\$0	\$0





D0413 Chanute Public Schools	2020-2021 Actuals	2021-2022 Actuals
Professional Development Fund (26) Excludes: federal aid & 700 property/equipment.	\$181,153	\$242,878
Parent Education Program Fund (28) Excludes federal aid and 700 property/equipment.	\$0	\$0
Summer School Fund (29) <u>Excludes:</u> federal aid, 700 property/equipment & 3300 community services.	\$0	\$0
Special Education Fund (30) <u>Excludes:</u> federal aid, 700 property/equipment & 3300 community services.	\$3,628,785	\$3,552,127
Career & Technical Education Fund (34) <u>Excludes:</u> federal aid, 700 property/equipment & 3300 community services.	\$660,026	\$704,041
Special Liability Expense Fund (42)	\$0	\$0
KPERS Special Retirement Contribution Fund (51)	\$1,505,543	\$1,653,012
Contingency Reserve Fund (53) <u>Excludes:</u> 460 repair of buildings, 700 property/equipment, 3300 community services & all transfers.	\$0	\$0
Activity Fund (56) Excludes all reimbursements and 700 property/equipment.	\$0	\$122,231
Total General Education Expenditures Sum of Funds 06-56 <u>May use higher of</u> : Total General Education Expenditures or ADA per Pupil for MOE.	\$20,402,132	\$21,003,489
Average Daily Attendance (ADA) Submitted to KIDS web application on EOYA collection.	1,661.46	1,590.17
Expenditure Per Pupil		
Total General Education Expenditures ÷ ADA <u>May use higher of:</u> Total General Education Expenditures or Expenditure per Pupil for MOE.	\$12,280	\$13,208

For more information, contact:

Sara (Barnes) McCullah Assistant Director School Finance (785) 296-4972 <u>smccullah@ksde.org</u>



Kansas State Department of Education 900 S.W. Jackson Street, Suite 356 Topeka, Kansas 66612-1212

(785) 296-3201

www.ksde.org

ITI F

(Revised 9-29-2023)

Maintenance of Effort

2023-2024 LOCAL CONSOLIDATED PLAN

The following are the USD's general education expenditures for Title I Maintenance of Effort. 2020-2021 expenditures are from the 2021-2022 USD budget and 2021-2022 expenditures are from the 2022-2023 USD budget.

D0415 Hiawatha	2020-2021 Actuals	2021-2022 Actuals
General Fund (06) <u>Excludes:</u> all federal revenue (except PL 874), reimbursements, 460 repair of buildings, 700 property/equipment, 3300 community services, 4300 architectural and engineering services, and transfers (except Special Reserve Fund).	\$5,482,101	\$5,215,795
Supplemental General Fund (08) <u>Excludes:</u> reimbursements, 460 repair of buildings, 700 property/equipment, 3300 community services, 4300 architectural & engineering services & transfers.	\$1,284,302	\$1,071,204
Adult Education Fund (10) <u>Excludes:</u> federal aid & 700 property/equipment.	\$0	\$0
Preschool-Aged At-Risk (4 Year Olds) Fund (11) Excludes: federal aid, reimbursements & 700 property/equipment.	\$73,384	\$77,362
At Risk (K-12) Fund (13) Excludes: federal aid, reimbursements & 700 property/equipment.	\$996,661	\$907,773
Bilingual Education Fund (14) <u>Excludes:</u> federal aid & 700 property/equipment.	\$18,829	\$0
Virtual Education Fund (15) Excludes: 700 property/equipment.	\$14,415	\$7,821
Driver Training Fund (18) <u>Excludes:</u> 700 property/equipment.	\$5,287	\$4,547
Extraordinary School Program Fund (22) Excludes 700 property/equipment.	\$0	\$0
Food Service Fund (24) <u>Excludes:</u> student receipts, adult receipts, federal aid & 700 property/equipment.	\$0	\$0





D0415 Hiawatha	2020-2021 Actuals	2021-2022 Actuals
Professional Development Fund (26) Excludes: federal aid & 700 property/equipment.	\$4,501	\$28,625
Parent Education Program Fund (28) Excludes federal aid and 700 property/equipment.	\$39,000	\$0
Summer School Fund (29) <u>Excludes:</u> federal aid, 700 property/equipment & 3300 community services.	\$0	\$0
Special Education Fund (30) <u>Excludes:</u> federal aid, 700 property/equipment & 3300 community services.	\$1,722,756	\$1,777,795
Career & Technical Education Fund (34) <u>Excludes:</u> federal aid, 700 property/equipment & 3300 community services.	\$266,388	\$275,895
Special Liability Expense Fund (42)	\$0	\$0
KPERS Special Retirement Contribution Fund (51)	\$824,148	\$879,022
Contingency Reserve Fund (53) <u>Excludes:</u> 460 repair of buildings, 700 property/equipment, 3300 community services & all transfers.	\$0	\$0
Activity Fund (56) Excludes all reimbursements and 700 property/equipment.	\$74,648	\$0
Total General Education Expenditures Sum of Funds 06-56 <u>May use higher of</u> : Total General Education Expenditures or ADA per Pupil for MOE.	\$10,806,420	\$10,245,839
Average Daily Attendance (ADA) Submitted to KIDS web application on EOYA collection.	865.16	883.36
Expenditure Per Pupil		
Total General Education Expenditures ÷ ADA <u>May use higher of</u> : Total General Education Expenditures or Expenditure per Pupil for MOE.	\$12,491	\$11,599

For more information, contact:

Sara (Barnes) McCullah Assistant Director School Finance (785) 296-4972 <u>smccullah@ksde.org</u>



Kansas State Department of Education 900 S.W. Jackson Street, Suite 356 Topeka, Kansas 66612-1212

(785) 296-3201

www.ksde.org

ITI F

(Revised 9-29-2023)

Maintenance of Effort

2023-2024 LOCAL CONSOLIDATED PLAN

The following are the USD's general education expenditures for Title I Maintenance of Effort. 2020-2021 expenditures are from the 2021-2022 USD budget and 2021-2022 expenditures are from the 2022-2023 USD budget.

D0416 Louisburg	2020-2021 Actuals	2021-2022 Actuals
General Fund (06) <u>Excludes:</u> all federal revenue (except PL 874), reimbursements, 460 repair of buildings, 700 property/equipment, 3300 community services, 4300 architectural and engineering services, and transfers (except Special Reserve Fund).	\$9,048,649	\$8,562,046
Supplemental General Fund (08) <u>Excludes:</u> reimbursements, 460 repair of buildings, 700 property/equipment, 3300 community services, 4300 architectural & engineering services & transfers.	\$2,180,875	\$2,302,492
Adult Education Fund (10) <u>Excludes:</u> federal aid & 700 property/equipment.	\$0	\$0
Preschool-Aged At-Risk (4 Year Olds) Fund (11) <u>Excludes:</u> federal aid, reimbursements & 700 property/equipment.	\$0	\$20,000
At Risk (K-12) Fund (13) <u>Excludes:</u> federal aid, reimbursements & 700 property/equipment.	\$437,586	\$412,382
Bilingual Education Fund (14) <u>Excludes:</u> federal aid & 700 property/equipment.	\$13,774	\$14,039
Virtual Education Fund (15) Excludes: 700 property/equipment.	\$140,711	\$53,168
Driver Training Fund (18) <u>Excludes:</u> 700 property/equipment.	\$12,416	\$12,712
Extraordinary School Program Fund (22) Excludes 700 property/equipment.	\$0	\$0
Food Service Fund (24) <u>Excludes:</u> student receipts, adult receipts, federal aid & 700 property/equipment.	\$0	\$0





D0416 Louisburg	2020-2021 Actuals	2021-2022 Actuals
Professional Development Fund (26) Excludes: federal aid & 700 property/equipment.	\$16,287	\$43,968
Parent Education Program Fund (28) Excludes federal aid and 700 property/equipment.	\$0	\$0
Summer School Fund (29) <u>Excludes:</u> federal aid, 700 property/equipment & 3300 community services.	\$0	\$0
Special Education Fund (30) <u>Excludes:</u> federal aid, 700 property/equipment & 3300 community services.	\$2,416,682	\$2,499,166
Career & Technical Education Fund (34) <u>Excludes:</u> federal aid, 700 property/equipment & 3300 community services.	\$309,320	\$352,902
Special Liability Expense Fund (42)	\$0	\$0
KPERS Special Retirement Contribution Fund (51)	\$1,194,146	\$1,253,050
Contingency Reserve Fund (53) <u>Excludes:</u> 460 repair of buildings, 700 property/equipment, 3300 community services & all transfers.	\$0	\$211,161
Activity Fund (56) Excludes all reimbursements and 700 property/equipment.	\$300,000	\$1,061,603
Total General Education Expenditures Sum of Funds 06-56 <u>May use higher of</u> : Total General Education Expenditures or ADA per Pupil for MOE.	\$16,070,446	\$16,798,689
Average Daily Attendance (ADA) Submitted to KIDS web application on EOYA collection.	1,531.81	1,642.13
Expenditure Per Pupil		
Total General Education Expenditures ÷ ADA <u>May use higher of</u> : Total General Education Expenditures or Expenditure per Pupil for MOE.	\$10,491	\$10,230

For more information, contact:

Sara (Barnes) McCullah Assistant Director School Finance (785) 296-4972 <u>smccullah@ksde.org</u>



Kansas State Department of Education 900 S.W. Jackson Street, Suite 356 Topeka, Kansas 66612-1212

(785) 296-3201

www.ksde.org

ITI F

(Revised 9-29-2023)

Maintenance of Effort

2023-2024 LOCAL CONSOLIDATED PLAN

The following are the USD's general education expenditures for Title I Maintenance of Effort. 2020-2021 expenditures are from the 2021-2022 USD budget and 2021-2022 expenditures are from the 2022-2023 USD budget.

D0417 Morris County	2020-2021 Actuals	2021-2022 Actuals
General Fund (06) <u>Excludes:</u> all federal revenue (except PL 874), reimbursements, 460 repair of buildings, 700 property/equipment, 3300 community services, 4300 architectural and engineering services, and transfers (except Special Reserve Fund).	\$3,761,960	\$4,140,562
Supplemental General Fund (08) <u>Excludes:</u> reimbursements, 460 repair of buildings, 700 property/equipment, 3300 community services, 4300 architectural & engineering services & transfers.	\$1,250,525	\$1,557,908
Adult Education Fund (10) Excludes: federal aid & 700 property/equipment.	\$0	\$0
Preschool-Aged At-Risk (4 Year Olds) Fund (11) Excludes: federal aid, reimbursements & 700 property/equipment.	\$90,220	\$112,957
At Risk (K-12) Fund (13) <u>Excludes:</u> federal aid, reimbursements & 700 property/equipment.	\$1,218,452	\$1,069,600
Bilingual Education Fund (14) <u>Excludes:</u> federal aid & 700 property/equipment.	\$41,375	\$41,419
Virtual Education Fund (15) Excludes: 700 property/equipment.	\$0	\$5,950
Driver Training Fund (18) <u>Excludes:</u> 700 property/equipment.	\$11,793	\$12,497
Extraordinary School Program Fund (22) Excludes 700 property/equipment.	\$27,392	\$27,512
Food Service Fund (24) <u>Excludes:</u> student receipts, adult receipts, federal aid & 700 property/equipment.	\$12,598	\$0





D0417 Morris County	2020-2021 Actuals	2021-2022 Actuals
Professional Development Fund (26) Excludes: federal aid & 700 property/equipment.	\$15,008	\$8,146
Parent Education Program Fund (28) Excludes federal aid and 700 property/equipment.	\$0	\$0
Summer School Fund (29) <u>Excludes:</u> federal aid, 700 property/equipment & 3300 community services.	\$0	\$0
Special Education Fund (30) <u>Excludes:</u> federal aid, 700 property/equipment & 3300 community services.	\$1,485,564	\$1,329,512
Career & Technical Education Fund (34) <u>Excludes:</u> federal aid, 700 property/equipment & 3300 community services.	\$199,157	\$235,940
Special Liability Expense Fund (42)	\$0	\$0
KPERS Special Retirement Contribution Fund (51)	\$710,721	\$738,815
Contingency Reserve Fund (53) <u>Excludes:</u> 460 repair of buildings, 700 property/equipment, 3300 community services & all transfers.	\$0	\$0
Activity Fund (56) Excludes all reimbursements and 700 property/equipment.	\$11,826	\$36,898
Total General Education Expenditures Sum of Funds 06-56 <u>May use higher of</u> : Total General Education Expenditures or ADA per Pupil for MOE.	\$8,836,591	\$9,317,716
Average Daily Attendance (ADA) Submitted to KIDS web application on EOYA collection.	748.15	717.40
Expenditure Per Pupil		
Total General Education Expenditures ÷ ADA <u>May use higher of:</u> Total General Education Expenditures or Expenditure per Pupil for MOE.	\$11,811	\$12,988

For more information, contact:

Sara (Barnes) McCullah Assistant Director School Finance (785) 296-4972 <u>smccullah@ksde.org</u>



Kansas State Department of Education 900 S.W. Jackson Street, Suite 356 Topeka, Kansas 66612-1212

(785) 296-3201

www.ksde.org

ITI F

(Revised 9-29-2023)

Maintenance of Effort

2023-2024 LOCAL CONSOLIDATED PLAN

The following are the USD's general education expenditures for Title I Maintenance of Effort. 2020-2021 expenditures are from the 2021-2022 USD budget and 2021-2022 expenditures are from the 2022-2023 USD budget.

D0418 Mcpherson	2020-2021 Actuals	2021-2022 Actuals
General Fund (06) <u>Excludes:</u> all federal revenue (except PL 874), reimbursements, 460 repair of buildings, 700 property/equipment, 3300 community services, 4300 architectural and engineering services, and transfers (except Special Reserve Fund).	\$10,869,265	\$10,554,510
Supplemental General Fund (08) <u>Excludes:</u> reimbursements, 460 repair of buildings, 700 property/equipment, 3300 community services, 4300 architectural & engineering services & transfers.	\$2,546,718	\$2,530,825
Adult Education Fund (10) Excludes: federal aid & 700 property/equipment.	\$0	\$0
Preschool-Aged At-Risk (4 Year Olds) Fund (11) <u>Excludes:</u> federal aid, reimbursements & 700 property/equipment.	\$68,532	\$43,185
At Risk (K-12) Fund (13) <u>Excludes:</u> federal aid, reimbursements & 700 property/equipment.	\$1,528,260	\$2,223,943
Bilingual Education Fund (14) <u>Excludes:</u> federal aid & 700 property/equipment.	\$64,992	\$76,535
Virtual Education Fund (15) Excludes: 700 property/equipment.	\$0	\$0
Driver Training Fund (18) <u>Excludes:</u> 700 property/equipment.	\$0	\$0
Extraordinary School Program Fund (22) Excludes 700 property/equipment.	\$0	\$0
Food Service Fund (24) <u>Excludes:</u> student receipts, adult receipts, federal aid & 700 property/equipment.	\$0	\$0





D0418 Mcpherson	2020-2021 Actuals	2021-2022 Actuals
Professional Development Fund (26) Excludes: federal aid & 700 property/equipment.	\$45,753	\$44,594
Parent Education Program Fund (28) Excludes federal aid and 700 property/equipment.	\$0	\$0
Summer School Fund (29) <u>Excludes:</u> federal aid, 700 property/equipment & 3300 community services.	\$0	\$0
Special Education Fund (30) <u>Excludes:</u> federal aid, 700 property/equipment & 3300 community services.	\$5,362,291	\$5,037,107
Career & Technical Education Fund (34) <u>Excludes:</u> federal aid, 700 property/equipment & 3300 community services.	\$541,849	\$502,018
Special Liability Expense Fund (42)	\$0	\$0
KPERS Special Retirement Contribution Fund (51)	\$2,942,680	\$3,031,486
Contingency Reserve Fund (53) <u>Excludes:</u> 460 repair of buildings, 700 property/equipment, 3300 community services & all transfers.	\$0	\$0
Activity Fund (56) Excludes all reimbursements and 700 property/equipment.	\$526,928	\$592,101
Total General Education Expenditures Sum of Funds 06-56 <u>May use higher of</u> : Total General Education Expenditures or ADA per Pupil for MOE.	\$24,497,268	\$24,636,304
Average Daily Attendance (ADA) Submitted to KIDS web application on EOYA collection.	2,147.69	2,067.15
Expenditure Per Pupil Total General Education Expenditures ÷ ADA <u>May use higher of</u> : Total General Education Expenditures or Expenditure per Pupil for MOE.	\$11,406	\$11,918

For more information, contact:

Sara (Barnes) McCullah Assistant Director School Finance (785) 296-4972 <u>smccullah@ksde.org</u>



Kansas State Department of Education 900 S.W. Jackson Street, Suite 356 Topeka, Kansas 66612-1212

(785) 296-3201

www.ksde.org

ITI F

(Revised 9-29-2023)

Maintenance of Effort

2023-2024 LOCAL CONSOLIDATED PLAN

The following are the USD's general education expenditures for Title I Maintenance of Effort. 2020-2021 expenditures are from the 2021-2022 USD budget and 2021-2022 expenditures are from the 2022-2023 USD budget.

D0419 Canton-Galva	2020-2021 Actuals	2021-2022 Actuals
General Fund (06) <u>Excludes:</u> all federal revenue (except PL 874), reimbursements, 460 repair of buildings, 700 property/equipment, 3300 community services, 4300 architectural and engineering services, and transfers (except Special Reserve Fund).	\$2,066,830	\$2,015,586
Supplemental General Fund (08) <u>Excludes:</u> reimbursements, 460 repair of buildings, 700 property/equipment, 3300 community services, 4300 architectural & engineering services & transfers.	\$851,576	\$863,292
Adult Education Fund (10) <u>Excludes:</u> federal aid & 700 property/equipment.	\$0	\$0
Preschool-Aged At-Risk (4 Year Olds) Fund (11) Excludes: federal aid, reimbursements & 700 property/equipment.	\$28,988	\$26,356
At Risk (K-12) Fund (13) Excludes: federal aid, reimbursements & 700 property/equipment.	\$233,664	\$319,127
Bilingual Education Fund (14) <u>Excludes:</u> federal aid & 700 property/equipment.	\$1,350	\$1,350
Virtual Education Fund (15) Excludes: 700 property/equipment.	\$5,000	\$0
Driver Training Fund (18) <u>Excludes:</u> 700 property/equipment.	\$7,153	\$8,068
Extraordinary School Program Fund (22) Excludes 700 property/equipment.	\$0	\$0
Food Service Fund (24) <u>Excludes:</u> student receipts, adult receipts, federal aid & 700 property/equipment.	\$0	\$0





D0419 Canton-Galva	2020-2021 Actuals	2021-2022 Actuals
Professional Development Fund (26) Excludes: federal aid & 700 property/equipment.	\$6,890	\$2,418
Parent Education Program Fund (28) Excludes federal aid and 700 property/equipment.	\$0	\$0
Summer School Fund (29) Excludes: federal aid, 700 property/equipment & 3300 community services.	\$0	\$0
Special Education Fund (30) <u>Excludes:</u> federal aid, 700 property/equipment & 3300 community services.	\$783,416	\$726,820
Career & Technical Education Fund (34) <u>Excludes:</u> federal aid, 700 property/equipment & 3300 community services.	\$58,096	\$63,035
Special Liability Expense Fund (42)	\$0	\$0
KPERS Special Retirement Contribution Fund (51)	\$309,254	\$316,447
Contingency Reserve Fund (53) <u>Excludes:</u> 460 repair of buildings, 700 property/equipment, 3300 community services & all transfers.	\$12,324	\$0
Activity Fund (56) Excludes all reimbursements and 700 property/equipment.	\$77,064	\$84,591
Total General Education Expenditures Sum of Funds 06-56 <u>May use higher of</u> : Total General Education Expenditures or ADA per Pupil for MOE.	\$4,441,605	\$4,427,090
Average Daily Attendance (ADA) Submitted to KIDS web application on EOYA collection.	276.40	269.45
Expenditure Per Pupil		
Total General Education Expenditures ÷ ADA <u>May use higher of:</u> Total General Education Expenditures or Expenditure per Pupil for MOE.	\$16,069	\$16,430

For more information, contact:

Sara (Barnes) McCullah Assistant Director School Finance (785) 296-4972 <u>smccullah@ksde.org</u>



Kansas State Department of Education 900 S.W. Jackson Street, Suite 356 Topeka, Kansas 66612-1212

(785) 296-3201

www.ksde.org

ITI F

(Revised 9-29-2023)

Maintenance of Effort

2023-2024 LOCAL CONSOLIDATED PLAN

The following are the USD's general education expenditures for Title I Maintenance of Effort. 2020-2021 expenditures are from the 2021-2022 USD budget and 2021-2022 expenditures are from the 2022-2023 USD budget.

D0420 Osage City	2020-2021 Actuals	2021-2022 Actuals
General Fund (06) <u>Excludes:</u> all federal revenue (except PL 874), reimbursements, 460 repair of buildings, 700 property/equipment, 3300 community services, 4300 architectural and engineering services, and transfers (except Special Reserve Fund).	\$4,486,495	\$4,412,070
Supplemental General Fund (08) <u>Excludes:</u> reimbursements, 460 repair of buildings, 700 property/equipment, 3300 community services, 4300 architectural & engineering services & transfers.	\$744,292	\$924,861
Adult Education Fund (10) <u>Excludes:</u> federal aid & 700 property/equipment.	\$0	\$0
Preschool-Aged At-Risk (4 Year Olds) Fund (11) <u>Excludes:</u> federal aid, reimbursements & 700 property/equipment.	\$28,307	\$24,971
At Risk (K-12) Fund (13) <u>Excludes:</u> federal aid, reimbursements & 700 property/equipment.	\$540,296	\$688,343
Bilingual Education Fund (14) <u>Excludes:</u> federal aid & 700 property/equipment.	\$600	\$646
Virtual Education Fund (15) Excludes: 700 property/equipment.	\$19,688	\$18,100
Driver Training Fund (18) <u>Excludes:</u> 700 property/equipment.	\$0	\$0
Extraordinary School Program Fund (22) Excludes 700 property/equipment.	\$0	\$0
Food Service Fund (24) <u>Excludes:</u> student receipts, adult receipts, federal aid & 700 property/equipment.	\$0	\$0





Maintenance of Effort

2023-2024 LOCAL CONSOLIDATED PLAN

D0420 Osage City	2020-2021 Actuals	2021-2022 Actuals
Professional Development Fund (26) Excludes: federal aid & 700 property/equipment.	\$12,737	\$17,656
Parent Education Program Fund (28) Excludes federal aid and 700 property/equipment.	\$0	\$0
Summer School Fund (29) <u>Excludes:</u> federal aid, 700 property/equipment & 3300 community services.	\$0	\$0
Special Education Fund (30) <u>Excludes:</u> federal aid, 700 property/equipment & 3300 community services.	\$1,373,952	\$1,441,985
Career & Technical Education Fund (34) <u>Excludes:</u> federal aid, 700 property/equipment & 3300 community services.	\$70,444	\$77,865
Special Liability Expense Fund (42)	\$0	\$0
KPERS Special Retirement Contribution Fund (51)	\$601,181	\$639,404
Contingency Reserve Fund (53) <u>Excludes:</u> 460 repair of buildings, 700 property/equipment, 3300 community services & all transfers.	\$0	\$0
Activity Fund (56) Excludes all reimbursements and 700 property/equipment.	\$41,934	\$48,530
Total General Education Expenditures Sum of Funds 06-56 <u>May use higher of</u> : Total General Education Expenditures or ADA per Pupil for MOE.	\$7,919,926	\$8,294,431
Average Daily Attendance (ADA) Submitted to KIDS web application on EOYA collection.	664.20	711.01
Expenditure Per Pupil		
Total General Education Expenditures ÷ ADA <u>May use higher of:</u> Total General Education Expenditures or Expenditure per Pupil for MOE.	\$11,924	\$11,666

For more information, contact:

Sara (Barnes) McCullah Assistant Director School Finance (785) 296-4972 <u>smccullah@ksde.org</u>



Kansas State Department of Education 900 S.W. Jackson Street, Suite 356 Topeka, Kansas 66612-1212

(785) 296-3201

www.ksde.org

ITI F

(Revised 9-29-2023)

Maintenance of Effort

2023-2024 LOCAL CONSOLIDATED PLAN

The following are the USD's general education expenditures for Title I Maintenance of Effort. 2020-2021 expenditures are from the 2021-2022 USD budget and 2021-2022 expenditures are from the 2022-2023 USD budget.

D0421 Lyndon	2020-2021 Actuals	2021-2022 Actuals
General Fund (06) <u>Excludes:</u> all federal revenue (except PL 874), reimbursements, 460 repair of buildings, 700 property/equipment, 3300 community services, 4300 architectural and engineering services, and transfers (except Special Reserve Fund).	\$2,942,578	\$2,828,693
Supplemental General Fund (08) <u>Excludes:</u> reimbursements, 460 repair of buildings, 700 property/equipment, 3300 community services, 4300 architectural & engineering services & transfers.	\$444,897	\$831,241
Adult Education Fund (10) <u>Excludes:</u> federal aid & 700 property/equipment.	\$0	\$0
Preschool-Aged At-Risk (4 Year Olds) Fund (11) Excludes: federal aid, reimbursements & 700 property/equipment.	\$0	\$44,277
At Risk (K-12) Fund (13) <u>Excludes:</u> federal aid, reimbursements & 700 property/equipment.	\$281,791	\$393,862
Bilingual Education Fund (14) <u>Excludes:</u> federal aid & 700 property/equipment.	\$0	\$0
Virtual Education Fund (15) Excludes: 700 property/equipment.	\$0	\$0
Driver Training Fund (18) <u>Excludes:</u> 700 property/equipment.	\$14,263	\$9,191
Extraordinary School Program Fund (22) Excludes 700 property/equipment.	\$10,934	\$6,122
Food Service Fund (24) <u>Excludes:</u> student receipts, adult receipts, federal aid & 700 property/equipment.	\$0	\$0





D0421 Lyndon	2020-2021 Actuals	2021-2022 Actuals
Professional Development Fund (26) Excludes: federal aid & 700 property/equipment.	\$366	\$4,009
Parent Education Program Fund (28) Excludes federal aid and 700 property/equipment.	\$0	\$0
Summer School Fund (29) <u>Excludes:</u> federal aid, 700 property/equipment & 3300 community services.	\$0	\$1,133
Special Education Fund (30) <u>Excludes:</u> federal aid, 700 property/equipment & 3300 community services.	\$939,841	\$901,817
Career & Technical Education Fund (34) <u>Excludes:</u> federal aid, 700 property/equipment & 3300 community services.	\$152,238	\$144,630
Special Liability Expense Fund (42)	\$0	\$0
KPERS Special Retirement Contribution Fund (51)	\$381,891	\$412,797
Contingency Reserve Fund (53) <u>Excludes:</u> 460 repair of buildings, 700 property/equipment, 3300 community services & all transfers.	\$0	\$0
Activity Fund (56) Excludes all reimbursements and 700 property/equipment.	\$56,061	\$61,726
Total General Education Expenditures Sum of Funds 06-56 <u>May use higher of</u> : Total General Education Expenditures or ADA per Pupil for MOE.	\$5,224,860	\$5,639,498
Average Daily Attendance (ADA) Submitted to KIDS web application on EOYA collection.	319.81	403.52
Expenditure Per Pupil		
Total General Education Expenditures ÷ ADA <u>May use higher of</u> : Total General Education Expenditures or Expenditure per Pupil for MOE.	\$16,337	\$13,976

For more information, contact:

Sara (Barnes) McCullah Assistant Director School Finance (785) 296-4972 <u>smccullah@ksde.org</u>



Kansas State Department of Education 900 S.W. Jackson Street, Suite 356 Topeka, Kansas 66612-1212

(785) 296-3201

www.ksde.org

ITI F

(Revised 9-29-2023)

Maintenance of Effort

2023-2024 LOCAL CONSOLIDATED PLAN

The following are the USD's general education expenditures for Title I Maintenance of Effort. 2020-2021 expenditures are from the 2021-2022 USD budget and 2021-2022 expenditures are from the 2022-2023 USD budget.

D0422 Greensburg	2020-2021 Actuals	2021-2022 Actuals
General Fund (06) <u>Excludes:</u> all federal revenue (except PL 874), reimbursements, 460 repair of buildings, 700 property/equipment, 3300 community services, 4300 architectural and engineering services, and transfers (except Special Reserve Fund).	\$2,074,285	\$1,972,311
Supplemental General Fund (08) <u>Excludes:</u> reimbursements, 460 repair of buildings, 700 property/equipment, 3300 community services, 4300 architectural & engineering services & transfers.	\$299,038	\$308,192
Adult Education Fund (10) <u>Excludes:</u> federal aid & 700 property/equipment.	\$0	\$0
Preschool-Aged At-Risk (4 Year Olds) Fund (11) <u>Excludes:</u> federal aid, reimbursements & 700 property/equipment.	\$0	\$0
At Risk (K-12) Fund (13) <u>Excludes:</u> federal aid, reimbursements & 700 property/equipment.	\$305,002	\$263,263
Bilingual Education Fund (14) <u>Excludes:</u> federal aid & 700 property/equipment.	\$0	\$0
Virtual Education Fund (15) Excludes: 700 property/equipment.	\$594,623	\$519,787
Driver Training Fund (18) <u>Excludes:</u> 700 property/equipment.	\$5,202	\$5,083
Extraordinary School Program Fund (22) Excludes 700 property/equipment.	\$0	\$0
Food Service Fund (24) <u>Excludes:</u> student receipts, adult receipts, federal aid & 700 property/equipment.	\$34,118	\$17,868





D0422 Greensburg	2020-2021 Actuals	2021-2022 Actuals
Professional Development Fund (26) Excludes: federal aid & 700 property/equipment.	\$22,263	\$38,458
Parent Education Program Fund (28) Excludes federal aid and 700 property/equipment.	\$0	\$0
Summer School Fund (29) <u>Excludes:</u> federal aid, 700 property/equipment & 3300 community services.	\$0	\$0
Special Education Fund (30) <u>Excludes:</u> federal aid, 700 property/equipment & 3300 community services.	\$467,277	\$548,775
Career & Technical Education Fund (34) <u>Excludes:</u> federal aid, 700 property/equipment & 3300 community services.	\$142,016	\$154,305
Special Liability Expense Fund (42)	\$0	\$0
KPERS Special Retirement Contribution Fund (51)	\$373,147	\$396,410
Contingency Reserve Fund (53) <u>Excludes:</u> 460 repair of buildings, 700 property/equipment, 3300 community services & all transfers.	\$22,807	\$250,038
Activity Fund (56) Excludes all reimbursements and 700 property/equipment.	\$100,795	\$148,987
Total General Education Expenditures Sum of Funds 06-56 <u>May use higher of</u> : Total General Education Expenditures or ADA per Pupil for MOE.	\$4,440,573	\$4,623,477
Average Daily Attendance (ADA) Submitted to KIDS web application on EOYA collection.	476.79	448.87
Expenditure Per Pupil		
Total General Education Expenditures ÷ ADA <u>May use higher of</u> : Total General Education Expenditures or Expenditure per Pupil for MOE.	\$9,313	\$10,300

For more information, contact:

Sara (Barnes) McCullah Assistant Director School Finance (785) 296-4972 <u>smccullah@ksde.org</u>



Kansas State Department of Education 900 S.W. Jackson Street, Suite 356 Topeka, Kansas 66612-1212

(785) 296-3201

www.ksde.org

ITI F

(Revised 9-29-2023)

Maintenance of Effort

2023-2024 LOCAL CONSOLIDATED PLAN

The following are the USD's general education expenditures for Title I Maintenance of Effort. 2020-2021 expenditures are from the 2021-2022 USD budget and 2021-2022 expenditures are from the 2022-2023 USD budget.

D0423 Moundridge	2020-2021 Actuals	2021-2022 Actuals
General Fund (06) <u>Excludes:</u> all federal revenue (except PL 874), reimbursements, 460 repair of buildings, 700 property/equipment, 3300 community services, 4300 architectural and engineering services, and transfers (except Special Reserve Fund).	\$2,683,291	\$2,693,509
Supplemental General Fund (08) <u>Excludes:</u> reimbursements, 460 repair of buildings, 700 property/equipment, 3300 community services, 4300 architectural & engineering services & transfers.	\$453,377	\$555,906
Adult Education Fund (10) <u>Excludes:</u> federal aid & 700 property/equipment.	\$0	\$0
Preschool-Aged At-Risk (4 Year Olds) Fund (11) <u>Excludes:</u> federal aid, reimbursements & 700 property/equipment.	\$20,030	\$43,600
At Risk (K-12) Fund (13) <u>Excludes:</u> federal aid, reimbursements & 700 property/equipment.	\$111,129	\$243,501
Bilingual Education Fund (14) <u>Excludes:</u> federal aid & 700 property/equipment.	\$0	\$0
Virtual Education Fund (15) <u>Excludes:</u> 700 property/equipment.	\$0	\$0
Driver Training Fund (18) <u>Excludes:</u> 700 property/equipment.	\$0	\$0
Extraordinary School Program Fund (22) Excludes 700 property/equipment.	\$0	\$0
Food Service Fund (24) <u>Excludes:</u> student receipts, adult receipts, federal aid & 700 property/equipment.	\$32,581	\$0





Maintenance of Effort

2023-2024 LOCAL CONSOLIDATED PLAN

D0423 Moundridge	2020-2021 Actuals	2021-2022 Actuals
Professional Development Fund (26) Excludes: federal aid & 700 property/equipment.	\$15,817	\$25,747
Parent Education Program Fund (28) Excludes federal aid and 700 property/equipment.	\$0	\$0
Summer School Fund (29) <u>Excludes:</u> federal aid, 700 property/equipment & 3300 community services.	\$0	\$0
Special Education Fund (30) <u>Excludes:</u> federal aid, 700 property/equipment & 3300 community services.	\$935,149	\$894,891
Career & Technical Education Fund (34) <u>Excludes:</u> federal aid, 700 property/equipment & 3300 community services.	\$129,867	\$126,929
Special Liability Expense Fund (42)	\$0	\$0
KPERS Special Retirement Contribution Fund (51)	\$338,157	\$361,108
Contingency Reserve Fund (53) <u>Excludes:</u> 460 repair of buildings, 700 property/equipment, 3300 community services & all transfers.	\$0	\$0
Activity Fund (56) Excludes all reimbursements and 700 property/equipment.	\$0	\$0
Total General Education Expenditures Sum of Funds 06-56 <u>May use higher of</u> : Total General Education Expenditures or ADA per Pupil for MOE.	\$4,719,398	\$4,945,191
Average Daily Attendance (ADA) Submitted to KIDS web application on EOYA collection.	408.40	439.11
Expenditure Per Pupil		
Total General Education Expenditures ÷ ADA <u>May use higher of</u> : Total General Education Expenditures or Expenditure per Pupil for MOE.	\$11,556	\$11,262

For more information, contact:

Sara (Barnes) McCullah Assistant Director School Finance (785) 296-4972 <u>smccullah@ksde.org</u>



Kansas State Department of Education 900 S.W. Jackson Street, Suite 356 Topeka, Kansas 66612-1212

(785) 296-3201

www.ksde.org

ITI F

(Revised 9-29-2023)

Maintenance of Effort

2023-2024 LOCAL CONSOLIDATED PLAN

The following are the USD's general education expenditures for Title I Maintenance of Effort. 2020-2021 expenditures are from the 2021-2022 USD budget and 2021-2022 expenditures are from the 2022-2023 USD budget.

D0426 Pike Valley	2020-2021 Actuals	2021-2022 Actuals
General Fund (06) <u>Excludes:</u> all federal revenue (except PL 874), reimbursements, 460 repair of buildings, 700 property/equipment, 3300 community services, 4300 architectural and engineering services, and transfers (except Special Reserve Fund).	\$1,812,176	\$1,711,064
Supplemental General Fund (08) <u>Excludes:</u> reimbursements, 460 repair of buildings, 700 property/equipment, 3300 community services, 4300 architectural & engineering services & transfers.	\$148,584	\$190,204
Adult Education Fund (10) <u>Excludes:</u> federal aid & 700 property/equipment.	\$0	\$0
Preschool-Aged At-Risk (4 Year Olds) Fund (11) <u>Excludes:</u> federal aid, reimbursements & 700 property/equipment.	\$58,005	\$51,308
At Risk (K-12) Fund (13) <u>Excludes:</u> federal aid, reimbursements & 700 property/equipment.	\$110,839	\$143,443
Bilingual Education Fund (14) <u>Excludes:</u> federal aid & 700 property/equipment.	\$0	\$0
Virtual Education Fund (15) Excludes: 700 property/equipment.	\$0	\$0
Driver Training Fund (18) <u>Excludes:</u> 700 property/equipment.	\$2,639	\$205
Extraordinary School Program Fund (22) Excludes 700 property/equipment.	\$0	\$0
Food Service Fund (24) <u>Excludes:</u> student receipts, adult receipts, federal aid & 700 property/equipment.	\$47,068	\$30,835





D0426 Pike Valley	2020-2021 Actuals	2021-2022 Actuals
Professional Development Fund (26) Excludes: federal aid & 700 property/equipment.	\$18,614	\$11,962
Parent Education Program Fund (28) Excludes federal aid and 700 property/equipment.	\$0	\$0
Summer School Fund (29) <u>Excludes:</u> federal aid, 700 property/equipment & 3300 community services.	\$0	\$0
Special Education Fund (30) <u>Excludes:</u> federal aid, 700 property/equipment & 3300 community services.	\$363,770	\$368,309
Career & Technical Education Fund (34) <u>Excludes:</u> federal aid, 700 property/equipment & 3300 community services.	\$92,155	\$86,492
Special Liability Expense Fund (42)	\$0	\$0
KPERS Special Retirement Contribution Fund (51)	\$196,718	\$205,440
Contingency Reserve Fund (53) <u>Excludes:</u> 460 repair of buildings, 700 property/equipment, 3300 community services & all transfers.	\$0	\$2,822
Activity Fund (56) Excludes all reimbursements and 700 property/equipment.	\$71,000	\$3,210
Total General Education Expenditures Sum of Funds 06-56 <u>May use higher of</u> : Total General Education Expenditures or ADA per Pupil for MOE.	\$2,921,568	\$2,805,294
Average Daily Attendance (ADA) Submitted to KIDS web application on EOYA collection.	211.46	211.82
Expenditure Per Pupil		
Total General Education Expenditures ÷ ADA <u>May use higher of:</u> Total General Education Expenditures or Expenditure per Pupil for MOE.	\$13,816	\$13,244

For more information, contact:

Sara (Barnes) McCullah Assistant Director School Finance (785) 296-4972 <u>smccullah@ksde.org</u>



Kansas State Department of Education 900 S.W. Jackson Street, Suite 356 Topeka, Kansas 66612-1212

(785) 296-3201

www.ksde.org

ITI F

(Revised 9-29-2023)

Maintenance of Effort

2023-2024 LOCAL CONSOLIDATED PLAN

The following are the USD's general education expenditures for Title I Maintenance of Effort. 2020-2021 expenditures are from the 2021-2022 USD budget and 2021-2022 expenditures are from the 2022-2023 USD budget.

D0428 Great Bend	2020-2021 Actuals	2021-2022 Actuals
General Fund (06) <u>Excludes:</u> all federal revenue (except PL 874), reimbursements, 460 repair of buildings, 700 property/equipment, 3300 community services, 4300 architectural and engineering services, and transfers (except Special Reserve Fund).	\$15,962,475	\$11,774,789
Supplemental General Fund (08) <u>Excludes:</u> reimbursements, 460 repair of buildings, 700 property/equipment, 3300 community services, 4300 architectural & engineering services & transfers.	\$491,823	\$4,246,973
Adult Education Fund (10) <u>Excludes:</u> federal aid & 700 property/equipment.	\$0	\$0
Preschool-Aged At-Risk (4 Year Olds) Fund (11) Excludes: federal aid, reimbursements & 700 property/equipment.	\$5,816	\$9,544
At Risk (K-12) Fund (13) Excludes: federal aid, reimbursements & 700 property/equipment.	\$4,397,795	\$5,262,404
Bilingual Education Fund (14) <u>Excludes:</u> federal aid & 700 property/equipment.	\$815,573	\$674,379
Virtual Education Fund (15) Excludes: 700 property/equipment.	\$0	\$0
Driver Training Fund (18) <u>Excludes:</u> 700 property/equipment.	\$50,781	\$47,267
Extraordinary School Program Fund (22) Excludes 700 property/equipment.	\$0	\$0
Food Service Fund (24) <u>Excludes:</u> student receipts, adult receipts, federal aid & 700 property/equipment.	\$0	\$0





D0428 Great Bend	2020-2021 Actuals	2021-2022 Actuals
Professional Development Fund (26) Excludes: federal aid & 700 property/equipment.	\$146,040	\$138,728
Parent Education Program Fund (28) Excludes federal aid and 700 property/equipment.	\$89,371	\$89,672
Summer School Fund (29) <u>Excludes:</u> federal aid, 700 property/equipment & 3300 community services.	\$0	\$0
Special Education Fund (30) <u>Excludes:</u> federal aid, 700 property/equipment & 3300 community services.	\$3,750,243	\$3,736,329
Career & Technical Education Fund (34) <u>Excludes:</u> federal aid, 700 property/equipment & 3300 community services.	\$737,585	\$747,860
Special Liability Expense Fund (42)	\$0	\$0
KPERS Special Retirement Contribution Fund (51)	\$3,659,010	\$3,909,274
Contingency Reserve Fund (53) <u>Excludes:</u> 460 repair of buildings, 700 property/equipment, 3300 community services & all transfers.	\$45,083	\$0
Activity Fund (56) Excludes all reimbursements and 700 property/equipment.	\$60,597	\$124,200
Total General Education Expenditures Sum of Funds 06-56 <u>May use higher of</u> : Total General Education Expenditures or ADA per Pupil for MOE.	\$30,212,192	\$30,761,419
Average Daily Attendance (ADA) Submitted to KIDS web application on EOYA collection.	2,596.09	2,671.90
Expenditure Per Pupil		
Total General Education Expenditures ÷ ADA <u>May use higher of:</u> Total General Education Expenditures or Expenditure per Pupil for MOE.	\$11,638	\$11,513

For more information, contact:

Sara (Barnes) McCullah Assistant Director School Finance (785) 296-4972 <u>smccullah@ksde.org</u>



Kansas State Department of Education 900 S.W. Jackson Street, Suite 356 Topeka, Kansas 66612-1212

(785) 296-3201

www.ksde.org

ITI F

(Revised 9-29-2023)


Maintenance of Effort

2023-2024 LOCAL CONSOLIDATED PLAN

The following are the USD's general education expenditures for Title I Maintenance of Effort. 2020-2021 expenditures are from the 2021-2022 USD budget and 2021-2022 expenditures are from the 2022-2023 USD budget.

D0429 Troy Public Schools	2020-2021 Actuals	2021-2022 Actuals
General Fund (06) <u>Excludes:</u> all federal revenue (except PL 874), reimbursements, 460 repair of buildings, 700 property/equipment, 3300 community services, 4300 architectural and engineering services, and transfers (except Special Reserve Fund).	\$2,081,762	\$2,118,864
Supplemental General Fund (08) <u>Excludes:</u> reimbursements, 460 repair of buildings, 700 property/equipment, 3300 community services, 4300 architectural & engineering services & transfers.	\$446,501	\$484,062
Adult Education Fund (10) <u>Excludes:</u> federal aid & 700 property/equipment.	\$0	\$0
Preschool-Aged At-Risk (4 Year Olds) Fund (11) <u>Excludes:</u> federal aid, reimbursements & 700 property/equipment.	\$0	\$52,009
At Risk (K-12) Fund (13) <u>Excludes:</u> federal aid, reimbursements & 700 property/equipment.	\$263,436	\$231,554
Bilingual Education Fund (14) <u>Excludes:</u> federal aid & 700 property/equipment.	\$0	\$0
Virtual Education Fund (15) Excludes: 700 property/equipment.	\$0	\$0
Driver Training Fund (18) <u>Excludes:</u> 700 property/equipment.	\$3,996	\$4,024
Extraordinary School Program Fund (22) Excludes 700 property/equipment.	\$0	\$0
Food Service Fund (24) <u>Excludes:</u> student receipts, adult receipts, federal aid & 700 property/equipment.	\$9,308	\$1,898





D0429 Troy Public Schools	2020-2021 Actuals	2021-2022 Actuals
Professional Development Fund (26) Excludes: federal aid & 700 property/equipment.	\$5,045	\$21,336
Parent Education Program Fund (28) Excludes federal aid and 700 property/equipment.	\$8,500	\$0
Summer School Fund (29) <u>Excludes:</u> federal aid, 700 property/equipment & 3300 community services.	\$12,071	\$9,374
Special Education Fund (30) <u>Excludes:</u> federal aid, 700 property/equipment & 3300 community services.	\$539,496	\$611,455
Career & Technical Education Fund (34) <u>Excludes:</u> federal aid, 700 property/equipment & 3300 community services.	\$48,809	\$52,859
Special Liability Expense Fund (42)	\$0	\$0
KPERS Special Retirement Contribution Fund (51)	\$263,516	\$277,327
Contingency Reserve Fund (53) <u>Excludes:</u> 460 repair of buildings, 700 property/equipment, 3300 community services & all transfers.	\$0	\$0
Activity Fund (56) Excludes all reimbursements and 700 property/equipment.	\$125,000	\$133,187
Total General Education Expenditures Sum of Funds 06-56 <u>May use higher of</u> : Total General Education Expenditures or ADA per Pupil for MOE.	\$3,807,440	\$3,997,949
Average Daily Attendance (ADA) Submitted to KIDS web application on EOYA collection.	306.12	322.56
Expenditure Per Pupil		
Total General Education Expenditures ÷ ADA <u>May use higher of</u> : Total General Education Expenditures or Expenditure per Pupil for MOE.	\$12,438	\$12,394

For more information, contact:

Sara (Barnes) McCullah Assistant Director School Finance (785) 296-4972 <u>smccullah@ksde.org</u>



Kansas State Department of Education 900 S.W. Jackson Street, Suite 356 Topeka, Kansas 66612-1212

(785) 296-3201

www.ksde.org

ITI F

(Revised 9-29-2023)


Maintenance of Effort

2023-2024 LOCAL CONSOLIDATED PLAN

The following are the USD's general education expenditures for Title I Maintenance of Effort. 2020-2021 expenditures are from the 2021-2022 USD budget and 2021-2022 expenditures are from the 2022-2023 USD budget.

D0430 South Brown County	2020-2021 Actuals	2021-2022 Actuals
General Fund (06) <u>Excludes:</u> all federal revenue (except PL 874), reimbursements, 460 repair of buildings, 700 property/equipment, 3300 community services, 4300 architectural and engineering services, and transfers (except Special Reserve Fund).	\$4,099,877	\$3,551,797
Supplemental General Fund (08) <u>Excludes:</u> reimbursements, 460 repair of buildings, 700 property/equipment, 3300 community services, 4300 architectural & engineering services & transfers.	\$636,119	\$903,729
Adult Education Fund (10) <u>Excludes:</u> federal aid & 700 property/equipment.	\$0	\$0
Preschool-Aged At-Risk (4 Year Olds) Fund (11) <u>Excludes:</u> federal aid, reimbursements & 700 property/equipment.	\$8,490	\$30,282
At Risk (K-12) Fund (13) <u>Excludes:</u> federal aid, reimbursements & 700 property/equipment.	\$663,312	\$796,482
Bilingual Education Fund (14) <u>Excludes:</u> federal aid & 700 property/equipment.	\$2,661	\$2,260
Virtual Education Fund (15) Excludes: 700 property/equipment.	\$0	\$4,700
Driver Training Fund (18) <u>Excludes:</u> 700 property/equipment.	\$10,049	\$10,989
Extraordinary School Program Fund (22) Excludes 700 property/equipment.	\$0	\$0
Food Service Fund (24) <u>Excludes:</u> student receipts, adult receipts, federal aid & 700 property/equipment.	\$0	\$0





D0430 South Brown County	2020-2021 Actuals	2021-2022 Actuals
Professional Development Fund (26) Excludes: federal aid & 700 property/equipment.	\$0	\$0
Parent Education Program Fund (28) Excludes federal aid and 700 property/equipment.	\$0	\$0
Summer School Fund (29) <u>Excludes:</u> federal aid, 700 property/equipment & 3300 community services.	\$0	\$0
Special Education Fund (30) <u>Excludes:</u> federal aid, 700 property/equipment & 3300 community services.	\$1,035,598	\$1,011,541
Career & Technical Education Fund (34) <u>Excludes:</u> federal aid, 700 property/equipment & 3300 community services.	\$376,460	\$309,684
Special Liability Expense Fund (42)	\$0	\$0
KPERS Special Retirement Contribution Fund (51)	\$604,234	\$637,741
Contingency Reserve Fund (53) <u>Excludes:</u> 460 repair of buildings, 700 property/equipment, 3300 community services & all transfers.	\$0	\$210,047
Activity Fund (56) Excludes all reimbursements and 700 property/equipment.	\$32,454	\$19,044
Total General Education Expenditures Sum of Funds 06-56 <u>May use higher of</u> : Total General Education Expenditures or ADA per Pupil for MOE.	\$7,469,254	\$7,488,296
Average Daily Attendance (ADA) Submitted to KIDS web application on EOYA collection.	458.44	474.83
Expenditure Per Pupil		
Total General Education Expenditures ÷ ADA <u>May use higher of:</u> Total General Education Expenditures or Expenditure per Pupil for MOE.	\$16,293	\$15,770

For more information, contact:

Sara (Barnes) McCullah Assistant Director School Finance (785) 296-4972 <u>smccullah@ksde.org</u>



Kansas State Department of Education 900 S.W. Jackson Street, Suite 356 Topeka, Kansas 66612-1212

(785) 296-3201

www.ksde.org

ITI F

(Revised 9-29-2023)

Maintenance of Effort

2023-2024 LOCAL CONSOLIDATED PLAN

The following are the USD's general education expenditures for Title I Maintenance of Effort. 2020-2021 expenditures are from the 2021-2022 USD budget and 2021-2022 expenditures are from the 2022-2023 USD budget.

D0431 Hoisington	2020-2021 Actuals	2021-2022 Actuals
General Fund (06) <u>Excludes:</u> all federal revenue (except PL 874), reimbursements, 460 repair of buildings, 700 property/equipment, 3300 community services, 4300 architectural and engineering services, and transfers (except Special Reserve Fund).	\$3,910,967	\$4,060,259
Supplemental General Fund (08) <u>Excludes:</u> reimbursements, 460 repair of buildings, 700 property/equipment, 3300 community services, 4300 architectural & engineering services & transfers.	\$1,693,595	\$1,791,558
Adult Education Fund (10) <u>Excludes:</u> federal aid & 700 property/equipment.	\$0	\$0
Preschool-Aged At-Risk (4 Year Olds) Fund (11) <u>Excludes:</u> federal aid, reimbursements & 700 property/equipment.	\$56,845	\$79,010
At Risk (K-12) Fund (13) <u>Excludes:</u> federal aid, reimbursements & 700 property/equipment.	\$620,715	\$634,220
Bilingual Education Fund (14) <u>Excludes:</u> federal aid & 700 property/equipment.	\$0	\$0
Virtual Education Fund (15) Excludes: 700 property/equipment.	\$0	\$0
Driver Training Fund (18) <u>Excludes:</u> 700 property/equipment.	\$16,696	\$8,515
Extraordinary School Program Fund (22) Excludes 700 property/equipment.	\$0	\$0
Food Service Fund (24) <u>Excludes:</u> student receipts, adult receipts, federal aid & 700 property/equipment.	\$80,367	\$0





Maintenance of Effort

2023-2024 LOCAL CONSOLIDATED PLAN

D0431 Hoisington	2020-2021 Actuals	2021-2022 Actuals
Professional Development Fund (26) Excludes: federal aid & 700 property/equipment.	\$23,513	\$15,752
Parent Education Program Fund (28) Excludes federal aid and 700 property/equipment.	\$0	\$0
Summer School Fund (29) <u>Excludes:</u> federal aid, 700 property/equipment & 3300 community services.	\$0	\$0
Special Education Fund (30) <u>Excludes:</u> federal aid, 700 property/equipment & 3300 community services.	\$1,235,915	\$1,263,971
Career & Technical Education Fund (34) <u>Excludes:</u> federal aid, 700 property/equipment & 3300 community services.	\$410,170	\$400,794
Special Liability Expense Fund (42)	\$0	\$0
KPERS Special Retirement Contribution Fund (51)	\$647,082	\$667,234
Contingency Reserve Fund (53) <u>Excludes:</u> 460 repair of buildings, 700 property/equipment, 3300 community services & all transfers.	\$0	\$0
Activity Fund (56) Excludes all reimbursements and 700 property/equipment.	\$95,591	\$100,543
Total General Education Expenditures Sum of Funds 06-56 <u>May use higher of</u> : Total General Education Expenditures or ADA per Pupil for MOE.	\$8,791,456	\$9,021,856
Average Daily Attendance (ADA) Submitted to KIDS web application on EOYA collection.	694.79	727.59
Expenditure Per Pupil		
Total General Education Expenditures ÷ ADA <u>May use higher of</u> : Total General Education Expenditures or Expenditure per Pupil for MOE.	\$12,653	\$12,400

For more information, contact:

Sara (Barnes) McCullah Assistant Director School Finance (785) 296-4972 <u>smccullah@ksde.org</u>



Kansas State Department of Education 900 S.W. Jackson Street, Suite 356 Topeka, Kansas 66612-1212

(785) 296-3201

www.ksde.org

ITI F

(Revised 9-29-2023)

Maintenance of Effort

2023-2024 LOCAL CONSOLIDATED PLAN

The following are the USD's general education expenditures for Title I Maintenance of Effort. 2020-2021 expenditures are from the 2021-2022 USD budget and 2021-2022 expenditures are from the 2022-2023 USD budget.

D0432 Victoria	2020-2021 Actuals	2021-2022 Actuals
General Fund (06) <u>Excludes:</u> all federal revenue (except PL 874), reimbursements, 460 repair of buildings, 700 property/equipment, 3300 community services, 4300 architectural and engineering services, and transfers (except Special Reserve Fund).	\$2,024,289	\$2,063,330
Supplemental General Fund (08) <u>Excludes:</u> reimbursements, 460 repair of buildings, 700 property/equipment, 3300 community services, 4300 architectural & engineering services & transfers.	\$424,833	\$461,475
Adult Education Fund (10) <u>Excludes:</u> federal aid & 700 property/equipment.	\$0	\$0
Preschool-Aged At-Risk (4 Year Olds) Fund (11) <u>Excludes:</u> federal aid, reimbursements & 700 property/equipment.	\$0	\$0
At Risk (K-12) Fund (13) <u>Excludes:</u> federal aid, reimbursements & 700 property/equipment.	\$110,570	\$148,680
Bilingual Education Fund (14) <u>Excludes:</u> federal aid & 700 property/equipment.	\$0	\$0
Virtual Education Fund (15) Excludes: 700 property/equipment.	\$0	\$0
Driver Training Fund (18) <u>Excludes:</u> 700 property/equipment.	\$0	\$0
Extraordinary School Program Fund (22) Excludes 700 property/equipment.	\$0	\$0
Food Service Fund (24) <u>Excludes:</u> student receipts, adult receipts, federal aid & 700 property/equipment.	\$37,632	\$0





D0432 Victoria	2020-2021 Actuals	2021-2022 Actuals
Professional Development Fund (26) <u>Excludes:</u> federal aid & 700 property/equipment.	\$3,840	\$6,585
Parent Education Program Fund (28) Excludes federal aid and 700 property/equipment.	\$0	\$0
Summer School Fund (29) <u>Excludes:</u> federal aid, 700 property/equipment & 3300 community services.	\$0	\$0
Special Education Fund (30) <u>Excludes:</u> federal aid, 700 property/equipment & 3300 community services.	\$448,910	\$461,274
Career & Technical Education Fund (34) <u>Excludes:</u> federal aid, 700 property/equipment & 3300 community services.	\$134,562	\$147,511
Special Liability Expense Fund (42)	\$0	\$0
KPERS Special Retirement Contribution Fund (51)	\$249,359	\$264,027
Contingency Reserve Fund (53) <u>Excludes:</u> 460 repair of buildings, 700 property/equipment, 3300 community services & all transfers.	\$22,708	\$0
Activity Fund (56) Excludes all reimbursements and 700 property/equipment.	\$38,235	\$49,967
Total General Education Expenditures Sum of Funds 06-56 <u>May use higher of</u> : Total General Education Expenditures or ADA per Pupil for MOE.	\$3,494,938	\$3,602,849
Average Daily Attendance (ADA) Submitted to KIDS web application on EOYA collection.	261.76	265.47
Expenditure Per Pupil		
Total General Education Expenditures ÷ ADA <u>May use higher of</u> : Total General Education Expenditures or Expenditure per Pupil for MOE.	\$13,352	\$13,572

For more information, contact:

Sara (Barnes) McCullah Assistant Director School Finance (785) 296-4972 <u>smccullah@ksde.org</u>



Kansas State Department of Education 900 S.W. Jackson Street, Suite 356 Topeka, Kansas 66612-1212

(785) 296-3201

www.ksde.org

ITI F

(Revised 9-29-2023)

Maintenance of Effort

2023-2024 LOCAL CONSOLIDATED PLAN

The following are the USD's general education expenditures for Title I Maintenance of Effort. 2020-2021 expenditures are from the 2021-2022 USD budget and 2021-2022 expenditures are from the 2022-2023 USD budget.

D0434 Santa Fe Trail	2020-2021 Actuals	2021-2022 Actuals
General Fund (06) <u>Excludes:</u> all federal revenue (except PL 874), reimbursements, 460 repair of buildings, 700 property/equipment, 3300 community services, 4300 architectural and engineering services, and transfers (except Special Reserve Fund).	\$5,647,317	\$5,697,519
Supplemental General Fund (08) <u>Excludes:</u> reimbursements, 460 repair of buildings, 700 property/equipment, 3300 community services, 4300 architectural & engineering services & transfers.	\$1,367,442	\$1,612,634
Adult Education Fund (10) Excludes: federal aid & 700 property/equipment.	\$0	\$0
Preschool-Aged At-Risk (4 Year Olds) Fund (11) <u>Excludes:</u> federal aid, reimbursements & 700 property/equipment.	\$188,482	\$187,386
At Risk (K-12) Fund (13) <u>Excludes:</u> federal aid, reimbursements & 700 property/equipment.	\$1,164,908	\$1,359,532
Bilingual Education Fund (14) <u>Excludes:</u> federal aid & 700 property/equipment.	\$0	\$0
Virtual Education Fund (15) Excludes: 700 property/equipment.	\$25,375	\$34,650
Driver Training Fund (18) <u>Excludes:</u> 700 property/equipment.	\$11,198	\$21,198
Extraordinary School Program Fund (22) Excludes 700 property/equipment.	\$17,889	\$0
Food Service Fund (24) <u>Excludes:</u> student receipts, adult receipts, federal aid & 700 property/equipment.	\$0	\$0





D0434 Santa Fe Trail	2020-2021 Actuals	2021-2022 Actuals
Professional Development Fund (26) Excludes: federal aid & 700 property/equipment.	\$33,510	\$34,020
Parent Education Program Fund (28) Excludes federal aid and 700 property/equipment.	\$0	\$0
Summer School Fund (29) <u>Excludes:</u> federal aid, 700 property/equipment & 3300 community services.	\$0	\$0
Special Education Fund (30) <u>Excludes:</u> federal aid, 700 property/equipment & 3300 community services.	\$2,055,782	\$2,116,755
Career & Technical Education Fund (34) <u>Excludes:</u> federal aid, 700 property/equipment & 3300 community services.	\$130,923	\$143,998
Special Liability Expense Fund (42)	\$0	\$0
KPERS Special Retirement Contribution Fund (51)	\$855,945	\$954,599
Contingency Reserve Fund (53) <u>Excludes:</u> 460 repair of buildings, 700 property/equipment, 3300 community services & all transfers.	\$0	\$0
Activity Fund (56) Excludes all reimbursements and 700 property/equipment.	\$229,766	\$218,173
Total General Education Expenditures Sum of Funds 06-56 <u>May use higher of</u> : Total General Education Expenditures or ADA per Pupil for MOE.	\$11,728,537	\$12,380,464
Average Daily Attendance (ADA) Submitted to KIDS web application on EOYA collection.	962.59	901.15
Expenditure Per Pupil		
Total General Education Expenditures ÷ ADA <u>May use higher of</u> : Total General Education Expenditures or Expenditure per Pupil for MOE.	\$12,184	\$13,739

For more information, contact:

Sara (Barnes) McCullah Assistant Director School Finance (785) 296-4972 <u>smccullah@ksde.org</u>



Kansas State Department of Education 900 S.W. Jackson Street, Suite 356 Topeka, Kansas 66612-1212

(785) 296-3201

www.ksde.org

ITI F

(Revised 9-29-2023)

Maintenance of Effort

2023-2024 LOCAL CONSOLIDATED PLAN

The following are the USD's general education expenditures for Title I Maintenance of Effort. 2020-2021 expenditures are from the 2021-2022 USD budget and 2021-2022 expenditures are from the 2022-2023 USD budget.

D0435 Abilene	2020-2021 Actuals	2021-2022 Actuals
General Fund (06) <u>Excludes:</u> all federal revenue (except PL 874), reimbursements, 460 repair of buildings, 700 property/equipment, 3300 community services, 4300 architectural and engineering services, and transfers (except Special Reserve Fund).	\$8,037,495	\$7,364,552
Supplemental General Fund (08) <u>Excludes:</u> reimbursements, 460 repair of buildings, 700 property/equipment, 3300 community services, 4300 architectural & engineering services & transfers.	\$1,505,873	\$2,056,446
Adult Education Fund (10) <u>Excludes:</u> federal aid & 700 property/equipment.	\$0	\$0
Preschool-Aged At-Risk (4 Year Olds) Fund (11) <u>Excludes:</u> federal aid, reimbursements & 700 property/equipment.	\$0	\$3,966
At Risk (K-12) Fund (13) <u>Excludes:</u> federal aid, reimbursements & 700 property/equipment.	\$888,428	\$1,646,223
Bilingual Education Fund (14) <u>Excludes:</u> federal aid & 700 property/equipment.	\$22,565	\$23,331
Virtual Education Fund (15) Excludes: 700 property/equipment.	\$89,192	\$97,654
Driver Training Fund (18) <u>Excludes:</u> 700 property/equipment.	\$27,767	\$17,319
Extraordinary School Program Fund (22) Excludes 700 property/equipment.	\$0	\$0
Food Service Fund (24) <u>Excludes:</u> student receipts, adult receipts, federal aid & 700 property/equipment.	\$24,830	\$0





D0435 Abilene	2020-2021 Actuals	2021-2022 Actuals
Professional Development Fund (26) <u>Excludes:</u> federal aid & 700 property/equipment.	\$25,007	\$38,274
Parent Education Program Fund (28) Excludes federal aid and 700 property/equipment.	\$163,424	\$158,873
Summer School Fund (29) <u>Excludes:</u> federal aid, 700 property/equipment & 3300 community services.	\$0	\$0
Special Education Fund (30) <u>Excludes:</u> federal aid, 700 property/equipment & 3300 community services.	\$2,663,633	\$2,750,509
Career & Technical Education Fund (34) <u>Excludes:</u> federal aid, 700 property/equipment & 3300 community services.	\$520,876	\$584,297
Special Liability Expense Fund (42)	\$0	\$0
KPERS Special Retirement Contribution Fund (51)	\$1,190,320	\$1,257,217
Contingency Reserve Fund (53) <u>Excludes:</u> 460 repair of buildings, 700 property/equipment, 3300 community services & all transfers.	\$0	\$0
Activity Fund (56) Excludes all reimbursements and 700 property/equipment.	\$26,317	\$61,453
Total General Education Expenditures Sum of Funds 06-56 <u>May use higher of</u> : Total General Education Expenditures or ADA per Pupil for MOE.	\$15,185,727	\$16,060,114
Average Daily Attendance (ADA) Submitted to KIDS web application on EOYA collection.	1,204.51	1,283.32
Expenditure Per Pupil		
Total General Education Expenditures ÷ ADA <u>May use higher of</u> : Total General Education Expenditures or Expenditure per Pupil for MOE.	\$12,607	\$12,515

For more information, contact:

Sara (Barnes) McCullah Assistant Director School Finance (785) 296-4972 <u>smccullah@ksde.org</u>



Kansas State Department of Education 900 S.W. Jackson Street, Suite 356 Topeka, Kansas 66612-1212

(785) 296-3201

www.ksde.org

ITI F

(Revised 9-29-2023)

Maintenance of Effort

2023-2024 LOCAL CONSOLIDATED PLAN

The following are the USD's general education expenditures for Title I Maintenance of Effort. 2020-2021 expenditures are from the 2021-2022 USD budget and 2021-2022 expenditures are from the 2022-2023 USD budget.

D0436 Caney Valley	2020-2021 Actuals	2021-2022 Actuals
General Fund (06) <u>Excludes:</u> all federal revenue (except PL 874), reimbursements, 460 repair of buildings, 700 property/equipment, 3300 community services, 4300 architectural and engineering services, and transfers (except Special Reserve Fund).	\$5,076,973	\$4,883,949
Supplemental General Fund (08) <u>Excludes:</u> reimbursements, 460 repair of buildings, 700 property/equipment, 3300 community services, 4300 architectural & engineering services & transfers.	\$615,354	\$1,111,451
Adult Education Fund (10) Excludes: federal aid & 700 property/equipment.	\$0	\$0
Preschool-Aged At-Risk (4 Year Olds) Fund (11) Excludes: federal aid, reimbursements & 700 property/equipment.	\$88,420	\$92,500
At Risk (K-12) Fund (13) Excludes: federal aid, reimbursements & 700 property/equipment.	\$611,545	\$714,531
Bilingual Education Fund (14) Excludes: federal aid & 700 property/equipment.	\$1,417	\$1,431
Virtual Education Fund (15) Excludes: 700 property/equipment.	\$0	\$0
Driver Training Fund (18) Excludes: 700 property/equipment.	\$17,494	\$9,946
Extraordinary School Program Fund (22) Excludes 700 property/equipment.	\$0	\$0
Food Service Fund (24) <u>Excludes:</u> student receipts, adult receipts, federal aid & 700 property/equipment.	\$0	\$0





Maintenance of Effort

2023-2024 LOCAL CONSOLIDATED PLAN

D0436 Caney Valley	2020-2021 Actuals	2021-2022 Actuals
Professional Development Fund (26) Excludes: federal aid & 700 property/equipment.	\$57,615	\$59,904
Parent Education Program Fund (28) Excludes federal aid and 700 property/equipment.	\$0	\$0
Summer School Fund (29) <u>Excludes:</u> federal aid, 700 property/equipment & 3300 community services.	\$0	\$0
Special Education Fund (30) <u>Excludes:</u> federal aid, 700 property/equipment & 3300 community services.	\$977,524	\$967,670
Career & Technical Education Fund (34) <u>Excludes:</u> federal aid, 700 property/equipment & 3300 community services.	\$161,669	\$167,762
Special Liability Expense Fund (42)	\$0	\$0
KPERS Special Retirement Contribution Fund (51)	\$711,872	\$749,531
Contingency Reserve Fund (53) <u>Excludes:</u> 460 repair of buildings, 700 property/equipment, 3300 community services & all transfers.	\$0	\$0
Activity Fund (56) Excludes all reimbursements and 700 property/equipment.	\$44,232	\$41,451
Total General Education Expenditures Sum of Funds 06-56 <u>May use higher of</u> : Total General Education Expenditures or ADA per Pupil for MOE.	\$8,364,115	\$8,800,126
Average Daily Attendance (ADA) Submitted to KIDS web application on EOYA collection.	687.87	736.84
Expenditure Per Pupil		
Total General Education Expenditures ÷ ADA <u>May use higher of:</u> Total General Education Expenditures or Expenditure per Pupil for MOE.	\$12,159	\$11,943

For more information, contact:

Sara (Barnes) McCullah Assistant Director School Finance (785) 296-4972 smccullah@ksde.org



Kansas State Department of Education 900 S.W. Jackson Street, Suite 356 Topeka, Kansas 66612-1212

(785) 296-3201

www.ksde.org

ITI F

(Revised 9-29-2023)

Maintenance of Effort

2023-2024 LOCAL CONSOLIDATED PLAN

The following are the USD's general education expenditures for Title I Maintenance of Effort. 2020-2021 expenditures are from the 2021-2022 USD budget and 2021-2022 expenditures are from the 2022-2023 USD budget.

D0437 Auburn Washburn	2020-2021 Actuals	2021-2022 Actuals
General Fund (06) <u>Excludes:</u> all federal revenue (except PL 874), reimbursements, 460 repair of buildings, 700 property/equipment, 3300 community services, 4300 architectural and engineering services, and transfers (except Special Reserve Fund).	\$30,804,301	\$30,693,264
Supplemental General Fund (08) <u>Excludes:</u> reimbursements, 460 repair of buildings, 700 property/equipment, 3300 community services, 4300 architectural & engineering services & transfers.	\$7,986,968	\$8,596,613
Adult Education Fund (10) <u>Excludes:</u> federal aid & 700 property/equipment.	\$0	\$0
Preschool-Aged At-Risk (4 Year Olds) Fund (11) <u>Excludes:</u> federal aid, reimbursements & 700 property/equipment.	\$178,920	\$180,454
At Risk (K-12) Fund (13) <u>Excludes:</u> federal aid, reimbursements & 700 property/equipment.	\$3,304,893	\$3,835,258
Bilingual Education Fund (14) <u>Excludes:</u> federal aid & 700 property/equipment.	\$155,333	\$136,243
Virtual Education Fund (15) Excludes: 700 property/equipment.	\$20,000	\$146,983
Driver Training Fund (18) <u>Excludes:</u> 700 property/equipment.	\$32,080	\$32,342
Extraordinary School Program Fund (22) Excludes 700 property/equipment.	\$0	\$0
Food Service Fund (24) <u>Excludes:</u> student receipts, adult receipts, federal aid & 700 property/equipment.	\$11,182	\$0





D0437 Auburn Washburn	2020-2021 Actuals	2021-2022 Actuals
Professional Development Fund (26) Excludes: federal aid & 700 property/equipment.	\$36,389	\$11,424
Parent Education Program Fund (28) Excludes federal aid and 700 property/equipment.	\$153,737	\$149,623
Summer School Fund (29) <u>Excludes:</u> federal aid, 700 property/equipment & 3300 community services.	\$0	\$0
Special Education Fund (30) <u>Excludes:</u> federal aid, 700 property/equipment & 3300 community services.	\$11,951,622	\$12,465,431
Career & Technical Education Fund (34) <u>Excludes:</u> federal aid, 700 property/equipment & 3300 community services.	\$542,978	\$648,326
Special Liability Expense Fund (42)	\$0	\$0
KPERS Special Retirement Contribution Fund (51)	\$6,103,056	\$6,399,764
Contingency Reserve Fund (53) <u>Excludes:</u> 460 repair of buildings, 700 property/equipment, 3300 community services & all transfers.	\$30,234	\$0
Activity Fund (56) Excludes all reimbursements and 700 property/equipment.	\$106,686	\$169,574
Total General Education Expenditures Sum of Funds 06-56 <u>May use higher of</u> : Total General Education Expenditures or ADA per Pupil for MOE.	\$61,418,379	\$63,465,299
Average Daily Attendance (ADA) Submitted to KIDS web application on EOYA collection.	5,345.85	5,583.21
Expenditure Per Pupil Total General Education Expenditures ÷ ADA <u>May use higher of</u> : Total General Education Expenditures or Expenditure per Pupil for MOE.	\$11,489	\$11,367

For more information, contact:

Sara (Barnes) McCullah Assistant Director School Finance (785) 296-4972 smccullah@ksde.org



Kansas State Department of Education 900 S.W. Jackson Street, Suite 356 Topeka, Kansas 66612-1212

(785) 296-3201

www.ksde.org

ITI F

(Revised 9-29-2023)

Maintenance of Effort

2023-2024 LOCAL CONSOLIDATED PLAN

The following are the USD's general education expenditures for Title I Maintenance of Effort. 2020-2021 expenditures are from the 2021-2022 USD budget and 2021-2022 expenditures are from the 2022-2023 USD budget.

D0438 Skyline Schools	2020-2021 Actuals	2021-2022 Actuals
General Fund (06) <u>Excludes:</u> all federal revenue (except PL 874), reimbursements, 460 repair of buildings, 700 property/equipment, 3300 community services, 4300 architectural and engineering services, and transfers (except Special Reserve Fund).	\$2,097,395	\$1,988,067
Supplemental General Fund (08) <u>Excludes:</u> reimbursements, 460 repair of buildings, 700 property/equipment, 3300 community services, 4300 architectural & engineering services & transfers.	\$708,050	\$764,794
Adult Education Fund (10) <u>Excludes:</u> federal aid & 700 property/equipment.	\$0	\$0
Preschool-Aged At-Risk (4 Year Olds) Fund (11) <u>Excludes:</u> federal aid, reimbursements & 700 property/equipment.	\$23,390	\$32,941
At Risk (K-12) Fund (13) <u>Excludes:</u> federal aid, reimbursements & 700 property/equipment.	\$169,790	\$225,037
Bilingual Education Fund (14) <u>Excludes:</u> federal aid & 700 property/equipment.	\$6,037	\$6,200
Virtual Education Fund (15) Excludes: 700 property/equipment.	\$0	\$0
Driver Training Fund (18) <u>Excludes:</u> 700 property/equipment.	\$5,425	\$12,331
Extraordinary School Program Fund (22) Excludes 700 property/equipment.	\$0	\$0
Food Service Fund (24) <u>Excludes:</u> student receipts, adult receipts, federal aid & 700 property/equipment.	\$25,796	\$0





D0438 Skyline Schools	2020-2021 Actuals	2021-2022 Actuals
Professional Development Fund (26) Excludes: federal aid & 700 property/equipment.	\$16,827	\$14,700
Parent Education Program Fund (28) Excludes federal aid and 700 property/equipment.	\$2,415	\$2,415
Summer School Fund (29) <u>Excludes:</u> federal aid, 700 property/equipment & 3300 community services.	\$0	\$0
Special Education Fund (30) <u>Excludes:</u> federal aid, 700 property/equipment & 3300 community services.	\$710,961	\$706,526
Career & Technical Education Fund (34) <u>Excludes:</u> federal aid, 700 property/equipment & 3300 community services.	\$263,453	\$234,951
Special Liability Expense Fund (42)	\$0	\$0
KPERS Special Retirement Contribution Fund (51)	\$353,602	\$356,659
Contingency Reserve Fund (53) <u>Excludes:</u> 460 repair of buildings, 700 property/equipment, 3300 community services & all transfers.	\$9,645	\$0
Activity Fund (56) Excludes all reimbursements and 700 property/equipment.	\$159,091	\$231,453
Total General Education Expenditures Sum of Funds 06-56 <u>May use higher of</u> : Total General Education Expenditures or ADA per Pupil for MOE.	\$4,551,877	\$4,576,074
Average Daily Attendance (ADA) Submitted to KIDS web application on EOYA collection.	307.25	356.84
Expenditure Per Pupil		
Total General Education Expenditures ÷ ADA <u>May use higher of:</u> Total General Education Expenditures or Expenditure per Pupil for MOE.	\$14,815	\$12,824

For more information, contact:

Sara (Barnes) McCullah Assistant Director School Finance (785) 296-4972 <u>smccullah@ksde.org</u>



Kansas State Department of Education 900 S.W. Jackson Street, Suite 356 Topeka, Kansas 66612-1212

(785) 296-3201

www.ksde.org

ITI F

(Revised 9-29-2023)

Maintenance of Effort

2023-2024 LOCAL CONSOLIDATED PLAN

The following are the USD's general education expenditures for Title I Maintenance of Effort. 2020-2021 expenditures are from the 2021-2022 USD budget and 2021-2022 expenditures are from the 2022-2023 USD budget.

D0439 Sedgwick Public Schools	2020-2021 Actuals	2021-2022 Actuals
General Fund (06) <u>Excludes:</u> all federal revenue (except PL 874), reimbursements, 460 repair of buildings, 700 property/equipment, 3300 community services, 4300 architectural and engineering services, and transfers (except Special Reserve Fund).	\$3,217,114	\$3,089,668
Supplemental General Fund (08) <u>Excludes:</u> reimbursements, 460 repair of buildings, 700 property/equipment, 3300 community services, 4300 architectural & engineering services & transfers.	\$356,916	\$591,469
Adult Education Fund (10) <u>Excludes:</u> federal aid & 700 property/equipment.	\$0	\$0
Preschool-Aged At-Risk (4 Year Olds) Fund (11) <u>Excludes:</u> federal aid, reimbursements & 700 property/equipment.	\$54,995	\$28,113
At Risk (K-12) Fund (13) <u>Excludes:</u> federal aid, reimbursements & 700 property/equipment.	\$257,012	\$386,309
Bilingual Education Fund (14) <u>Excludes:</u> federal aid & 700 property/equipment.	\$0	\$0
Virtual Education Fund (15) Excludes: 700 property/equipment.	\$0	\$0
Driver Training Fund (18) <u>Excludes:</u> 700 property/equipment.	\$6,210	\$5,664
Extraordinary School Program Fund (22) Excludes 700 property/equipment.	\$0	\$0
Food Service Fund (24) <u>Excludes:</u> student receipts, adult receipts, federal aid & 700 property/equipment.	\$0	\$0





D0439 Sedgwick Public Schools	2020-2021 Actuals	2021-2022 Actuals
Professional Development Fund (26) Excludes: federal aid & 700 property/equipment.	\$16,861	\$23,610
Parent Education Program Fund (28) Excludes federal aid and 700 property/equipment.	\$0	\$0
Summer School Fund (29) <u>Excludes:</u> federal aid, 700 property/equipment & 3300 community services.	\$0	\$0
Special Education Fund (30) <u>Excludes:</u> federal aid, 700 property/equipment & 3300 community services.	\$757,770	\$1,081,129
Career & Technical Education Fund (34) <u>Excludes:</u> federal aid, 700 property/equipment & 3300 community services.	\$146,108	\$180,320
Special Liability Expense Fund (42)	\$0	\$0
KPERS Special Retirement Contribution Fund (51)	\$466,609	\$502,453
Contingency Reserve Fund (53) <u>Excludes:</u> 460 repair of buildings, 700 property/equipment, 3300 community services & all transfers.	\$16,474	\$0
Activity Fund (56) Excludes all reimbursements and 700 property/equipment.	\$34,544	\$35,458
Total General Education Expenditures Sum of Funds 06-56 <u>May use higher of</u> : Total General Education Expenditures or ADA per Pupil for MOE.	\$5,330,613	\$5,924,193
Average Daily Attendance (ADA) Submitted to KIDS web application on EOYA collection.	454.02	451.78
Expenditure Per Pupil		
Total General Education Expenditures ÷ ADA <u>May use higher of:</u> Total General Education Expenditures or Expenditure per Pupil for MOE.	\$11,741	\$13,113

For more information, contact:

Sara (Barnes) McCullah Assistant Director School Finance (785) 296-4972 <u>smccullah@ksde.org</u>



Kansas State Department of Education 900 S.W. Jackson Street, Suite 356 Topeka, Kansas 66612-1212

(785) 296-3201

www.ksde.org

ITI F

(Revised 9-29-2023)

Maintenance of Effort

2023-2024 LOCAL CONSOLIDATED PLAN

The following are the USD's general education expenditures for Title I Maintenance of Effort. 2020-2021 expenditures are from the 2021-2022 USD budget and 2021-2022 expenditures are from the 2022-2023 USD budget.

D0440 Halstead	2020-2021 Actuals	2021-2022 Actuals
General Fund (06) <u>Excludes:</u> all federal revenue (except PL 874), reimbursements, 460 repair of buildings, 700 property/equipment, 3300 community services, 4300 architectural and engineering services, and transfers (except Special Reserve Fund).	\$5,175,370	\$4,926,685
Supplemental General Fund (08) <u>Excludes:</u> reimbursements, 460 repair of buildings, 700 property/equipment, 3300 community services, 4300 architectural & engineering services & transfers.	\$757,314	\$595,983
Adult Education Fund (10) <u>Excludes:</u> federal aid & 700 property/equipment.	\$0	\$0
Preschool-Aged At-Risk (4 Year Olds) Fund (11) <u>Excludes:</u> federal aid, reimbursements & 700 property/equipment.	\$52,543	\$102,805
At Risk (K-12) Fund (13) <u>Excludes:</u> federal aid, reimbursements & 700 property/equipment.	\$567,554	\$745,975
Bilingual Education Fund (14) <u>Excludes:</u> federal aid & 700 property/equipment.	\$4,449	\$3,417
Virtual Education Fund (15) Excludes: 700 property/equipment.	\$0	\$0
Driver Training Fund (18) <u>Excludes:</u> 700 property/equipment.	\$13,433	\$16,301
Extraordinary School Program Fund (22) Excludes 700 property/equipment.	\$0	\$0
Food Service Fund (24) <u>Excludes:</u> student receipts, adult receipts, federal aid & 700 property/equipment.	\$0	\$0





D0440 Halstead	2020-2021 Actuals	2021-2022 Actuals
Professional Development Fund (26) Excludes: federal aid & 700 property/equipment.	\$15,335	\$32,501
Parent Education Program Fund (28) Excludes federal aid and 700 property/equipment.	\$8,597	\$8,500
Summer School Fund (29) <u>Excludes:</u> federal aid, 700 property/equipment & 3300 community services.	\$0	\$0
Special Education Fund (30) <u>Excludes:</u> federal aid, 700 property/equipment & 3300 community services.	\$1,120,993	\$1,236,467
Career & Technical Education Fund (34) <u>Excludes:</u> federal aid, 700 property/equipment & 3300 community services.	\$144,639	\$575,244
Special Liability Expense Fund (42)	\$0	\$0
KPERS Special Retirement Contribution Fund (51)	\$662,593	\$699,465
Contingency Reserve Fund (53) <u>Excludes:</u> 460 repair of buildings, 700 property/equipment, 3300 community services & all transfers.	\$0	\$0
Activity Fund (56) Excludes all reimbursements and 700 property/equipment.	\$57,252	\$57,999
Total General Education Expenditures Sum of Funds 06-56 <u>May use higher of</u> : Total General Education Expenditures or ADA per Pupil for MOE.	\$8,580,072	\$9,001,342
Average Daily Attendance (ADA) Submitted to KIDS web application on EOYA collection.	709.99	776.10
Expenditure Per Pupil		
Total General Education Expenditures ÷ ADA <u>May use higher of:</u> Total General Education Expenditures or Expenditure per Pupil for MOE.	\$12,085	\$11,598

For more information, contact:

Sara (Barnes) McCullah Assistant Director School Finance (785) 296-4972 smccullah@ksde.org



Kansas State Department of Education 900 S.W. Jackson Street, Suite 356 Topeka, Kansas 66612-1212

(785) 296-3201

www.ksde.org

ITI F

(Revised 9-29-2023)


Maintenance of Effort

2023-2024 LOCAL CONSOLIDATED PLAN

The following are the USD's general education expenditures for Title I Maintenance of Effort. 2020-2021 expenditures are from the 2021-2022 USD budget and 2021-2022 expenditures are from the 2022-2023 USD budget.

D0443 Dodge City	2020-2021 Actuals	2021-2022 Actuals
General Fund (06) <u>Excludes:</u> all federal revenue (except PL 874), reimbursements, 460 repair of buildings, 700 property/equipment, 3300 community services, 4300 architectural and engineering services, and transfers (except Special Reserve Fund).	\$23,981,507	\$22,418,374
Supplemental General Fund (08) <u>Excludes:</u> reimbursements, 460 repair of buildings, 700 property/equipment, 3300 community services, 4300 architectural & engineering services & transfers.	\$11,380,997	\$11,770,500
Adult Education Fund (10) <u>Excludes:</u> federal aid & 700 property/equipment.	\$0	\$0
Preschool-Aged At-Risk (4 Year Olds) Fund (11) Excludes: federal aid, reimbursements & 700 property/equipment.	\$416,228	\$544,687
At Risk (K-12) Fund (13) Excludes: federal aid, reimbursements & 700 property/equipment.	\$14,089,803	\$15,364,846
Bilingual Education Fund (14) <u>Excludes:</u> federal aid & 700 property/equipment.	\$4,576,315	\$4,763,279
Virtual Education Fund (15) Excludes: 700 property/equipment.	\$143,681	\$143,803
Driver Training Fund (18) <u>Excludes:</u> 700 property/equipment.	\$0	\$0
Extraordinary School Program Fund (22) Excludes 700 property/equipment.	\$0	\$0
Food Service Fund (24) <u>Excludes:</u> student receipts, adult receipts, federal aid & 700 property/equipment.	\$0	\$0





D0443 Dodge City	2020-2021 Actuals	2021-2022 Actuals
Professional Development Fund (26) Excludes: federal aid & 700 property/equipment.	\$267,037	\$369,586
Parent Education Program Fund (28) Excludes federal aid and 700 property/equipment.	\$61,229	\$61,113
Summer School Fund (29) <u>Excludes:</u> federal aid, 700 property/equipment & 3300 community services.	\$4,278	\$132,699
Special Education Fund (30) <u>Excludes:</u> federal aid, 700 property/equipment & 3300 community services.	\$8,036,681	\$8,008,084
Career & Technical Education Fund (34) <u>Excludes:</u> federal aid, 700 property/equipment & 3300 community services.	\$1,894,563	\$1,851,147
Special Liability Expense Fund (42)	\$0	\$0
KPERS Special Retirement Contribution Fund (51)	\$7,367,812	\$7,654,616
Contingency Reserve Fund (53) <u>Excludes:</u> 460 repair of buildings, 700 property/equipment, 3300 community services & all transfers.	\$936,509	\$204,174
Activity Fund (56) Excludes all reimbursements and 700 property/equipment.	\$205,535	\$309,199
Total General Education Expenditures Sum of Funds 06-56 <u>May use higher of</u> : Total General Education Expenditures or ADA per Pupil for MOE.	\$73,362,175	\$73,596,107
Average Daily Attendance (ADA) Submitted to KIDS web application on EOYA collection.	5,660.18	5,992.15
Expenditure Per Pupil		
Total General Education Expenditures ÷ ADA <u>May use higher of</u> : Total General Education Expenditures or Expenditure per Pupil for MOE.	\$12,961	\$12,282

For more information, contact:

Sara (Barnes) McCullah Assistant Director School Finance (785) 296-4972 <u>smccullah@ksde.org</u>



Kansas State Department of Education 900 S.W. Jackson Street, Suite 356 Topeka, Kansas 66612-1212

(785) 296-3201

www.ksde.org

ITI F

(Revised 9-29-2023)

Maintenance of Effort

2023-2024 LOCAL CONSOLIDATED PLAN

The following are the USD's general education expenditures for Title I Maintenance of Effort. 2020-2021 expenditures are from the 2021-2022 USD budget and 2021-2022 expenditures are from the 2022-2023 USD budget.

D0444 Little River	2020-2021 Actuals	2021-2022 Actuals
General Fund (06) <u>Excludes:</u> all federal revenue (except PL 874), reimbursements, 460 repair of buildings, 700 property/equipment, 3300 community services, 4300 architectural and engineering services, and transfers (except Special Reserve Fund).	\$1,955,615	\$1,966,077
Supplemental General Fund (08) <u>Excludes:</u> reimbursements, 460 repair of buildings, 700 property/equipment, 3300 community services, 4300 architectural & engineering services & transfers.	\$524,408	\$586,520
Adult Education Fund (10) Excludes: federal aid & 700 property/equipment.	\$0	\$0
Preschool-Aged At-Risk (4 Year Olds) Fund (11) <u>Excludes:</u> federal aid, reimbursements & 700 property/equipment.	\$66,019	\$72,057
At Risk (K-12) Fund (13) <u>Excludes:</u> federal aid, reimbursements & 700 property/equipment.	\$140,744	\$158,100
Bilingual Education Fund (14) <u>Excludes:</u> federal aid & 700 property/equipment.	\$1,455	\$1,528
Virtual Education Fund (15) Excludes: 700 property/equipment.	\$0	\$0
Driver Training Fund (18) <u>Excludes:</u> 700 property/equipment.	\$5,586	\$6,820
Extraordinary School Program Fund (22) Excludes 700 property/equipment.	\$0	\$0
Food Service Fund (24) <u>Excludes:</u> student receipts, adult receipts, federal aid & 700 property/equipment.	\$0	\$0





Maintenance of Effort

2023-2024 LOCAL CONSOLIDATED PLAN

D0444 Little River	2020-2021 Actuals	2021-2022 Actuals
Professional Development Fund (26) Excludes: federal aid & 700 property/equipment.	\$16,739	\$19,114
Parent Education Program Fund (28) Excludes federal aid and 700 property/equipment.	\$0	\$0
Summer School Fund (29) <u>Excludes:</u> federal aid, 700 property/equipment & 3300 community services.	\$0	\$0
Special Education Fund (30) <u>Excludes:</u> federal aid, 700 property/equipment & 3300 community services.	\$558,888	\$545,888
Career & Technical Education Fund (34) <u>Excludes:</u> federal aid, 700 property/equipment & 3300 community services.	\$179,652	\$202,727
Special Liability Expense Fund (42)	\$0	\$0
KPERS Special Retirement Contribution Fund (51)	\$286,545	\$291,773
Contingency Reserve Fund (53) <u>Excludes:</u> 460 repair of buildings, 700 property/equipment, 3300 community services & all transfers.	\$0	\$0
Activity Fund (56) Excludes all reimbursements and 700 property/equipment.	\$110,668	\$130,198
Total General Education Expenditures Sum of Funds 06-56 <u>May use higher of</u> : Total General Education Expenditures or ADA per Pupil for MOE.	\$3,846,319	\$3,980,802
Average Daily Attendance (ADA) Submitted to KIDS web application on EOYA collection.	274.79	288.42
Expenditure Per Pupil		
Total General Education Expenditures ÷ ADA <u>May use higher of</u> : Total General Education Expenditures or Expenditure per Pupil for MOE.	\$13,997	\$13,802

For more information, contact:

Sara (Barnes) McCullah Assistant Director School Finance (785) 296-4972 <u>smccullah@ksde.org</u>



Kansas State Department of Education 900 S.W. Jackson Street, Suite 356 Topeka, Kansas 66612-1212

(785) 296-3201

www.ksde.org

ITI F

(Revised 9-29-2023)

Maintenance of Effort

2023-2024 LOCAL CONSOLIDATED PLAN

The following are the USD's general education expenditures for Title I Maintenance of Effort. 2020-2021 expenditures are from the 2021-2022 USD budget and 2021-2022 expenditures are from the 2022-2023 USD budget.

D0445 Coffeyville	2020-2021 Actuals	2021-2022 Actuals
General Fund (06) <u>Excludes:</u> all federal revenue (except PL 874), reimbursements, 460 repair of buildings, 700 property/equipment, 3300 community services, 4300 architectural and engineering services, and transfers (except Special Reserve Fund).	\$9,260,131	\$8,115,009
Supplemental General Fund (08) <u>Excludes:</u> reimbursements, 460 repair of buildings, 700 property/equipment, 3300 community services, 4300 architectural & engineering services & transfers.	\$1,305,394	\$1,739,546
Adult Education Fund (10) <u>Excludes:</u> federal aid & 700 property/equipment.	\$0	\$0
Preschool-Aged At-Risk (4 Year Olds) Fund (11) <u>Excludes:</u> federal aid, reimbursements & 700 property/equipment.	\$120,588	\$161,472
At Risk (K-12) Fund (13) <u>Excludes:</u> federal aid, reimbursements & 700 property/equipment.	\$3,038,000	\$3,988,950
Bilingual Education Fund (14) <u>Excludes:</u> federal aid & 700 property/equipment.	\$194,997	\$174,851
Virtual Education Fund (15) Excludes: 700 property/equipment.	\$91,189	\$94,940
Driver Training Fund (18) <u>Excludes:</u> 700 property/equipment.	\$34,099	\$9,614
Extraordinary School Program Fund (22) Excludes 700 property/equipment.	\$0	\$0
Food Service Fund (24) <u>Excludes:</u> student receipts, adult receipts, federal aid & 700 property/equipment.	\$0	\$0





D0445 Coffeyville	2020-2021 Actuals	2021-2022 Actuals
Professional Development Fund (26) Excludes: federal aid & 700 property/equipment.	\$1,164	\$3,394
Parent Education Program Fund (28) Excludes federal aid and 700 property/equipment.	\$124,675	\$125,615
Summer School Fund (29) <u>Excludes:</u> federal aid, 700 property/equipment & 3300 community services.	\$0	\$0
Special Education Fund (30) <u>Excludes:</u> federal aid, 700 property/equipment & 3300 community services.	\$2,544,921	\$2,656,276
Career & Technical Education Fund (34) <u>Excludes:</u> federal aid, 700 property/equipment & 3300 community services.	\$397,937	\$403,338
Special Liability Expense Fund (42)	\$0	\$0
KPERS Special Retirement Contribution Fund (51)	\$1,464,849	\$1,559,150
Contingency Reserve Fund (53) <u>Excludes:</u> 460 repair of buildings, 700 property/equipment, 3300 community services & all transfers.	\$0	\$0
Activity Fund (56) Excludes all reimbursements and 700 property/equipment.	\$109,073	\$74,083
Total General Education Expenditures Sum of Funds 06-56 <u>May use higher of</u> : Total General Education Expenditures or ADA per Pupil for MOE.	\$18,687,017	\$19,106,238
Average Daily Attendance (ADA) Submitted to KIDS web application on EOYA collection.	1,684.10	1,706.40
Expenditure Per Pupil Total General Education Expenditures ÷ ADA	\$11,096	\$11,197
May use higher of: Total General Education Expenditures or Expenditure per Pupil for MOE.	\$11,090	φιι,197

For more information, contact:

Sara (Barnes) McCullah Assistant Director School Finance (785) 296-4972 <u>smccullah@ksde.org</u>



Kansas State Department of Education 900 S.W. Jackson Street, Suite 356 Topeka, Kansas 66612-1212

(785) 296-3201

www.ksde.org

ITI F

(Revised 9-29-2023)

Maintenance of Effort

2023-2024 LOCAL CONSOLIDATED PLAN

The following are the USD's general education expenditures for Title I Maintenance of Effort. 2020-2021 expenditures are from the 2021-2022 USD budget and 2021-2022 expenditures are from the 2022-2023 USD budget.

D0446 Independence	2020-2021 Actuals	2021-2022 Actuals
General Fund (06) <u>Excludes:</u> all federal revenue (except PL 874), reimbursements, 460 repair of buildings, 700 property/equipment, 3300 community services, 4300 architectural and engineering services, and transfers (except Special Reserve Fund).	\$8,993,529	\$8,360,507
Supplemental General Fund (08) <u>Excludes:</u> reimbursements, 460 repair of buildings, 700 property/equipment, 3300 community services, 4300 architectural & engineering services & transfers.	\$2,711,270	\$3,229,919
Adult Education Fund (10) <u>Excludes:</u> federal aid & 700 property/equipment.	\$0	\$0
Preschool-Aged At-Risk (4 Year Olds) Fund (11) <u>Excludes:</u> federal aid, reimbursements & 700 property/equipment.	\$120,547	\$123,410
At Risk (K-12) Fund (13) <u>Excludes:</u> federal aid, reimbursements & 700 property/equipment.	\$2,915,505	\$3,284,948
Bilingual Education Fund (14) <u>Excludes:</u> federal aid & 700 property/equipment.	\$41,579	\$42,273
Virtual Education Fund (15) Excludes: 700 property/equipment.	\$0	\$0
Driver Training Fund (18) <u>Excludes:</u> 700 property/equipment.	\$4,078	\$13,012
Extraordinary School Program Fund (22) Excludes 700 property/equipment.	\$0	\$0
Food Service Fund (24) <u>Excludes:</u> student receipts, adult receipts, federal aid & 700 property/equipment.	\$0	\$0





D0446 Independence	2020-2021 Actuals	2021-2022 Actuals
Professional Development Fund (26) Excludes: federal aid & 700 property/equipment.	\$21,282	\$21,285
Parent Education Program Fund (28) Excludes federal aid and 700 property/equipment.	\$16,000	\$16,000
Summer School Fund (29) <u>Excludes:</u> federal aid, 700 property/equipment & 3300 community services.	\$0	\$0
Special Education Fund (30) <u>Excludes:</u> federal aid, 700 property/equipment & 3300 community services.	\$2,733,598	\$2,882,258
Career & Technical Education Fund (34) <u>Excludes:</u> federal aid, 700 property/equipment & 3300 community services.	\$312,759	\$266,510
Special Liability Expense Fund (42)	\$0	\$0
KPERS Special Retirement Contribution Fund (51)	\$1,535,827	\$1,702,526
Contingency Reserve Fund (53) <u>Excludes:</u> 460 repair of buildings, 700 property/equipment, 3300 community services & all transfers.	\$0	\$0
Activity Fund (56) Excludes all reimbursements and 700 property/equipment.	\$190,582	\$289,669
Total General Education Expenditures Sum of Funds 06-56 <u>May use higher of</u> : Total General Education Expenditures or ADA per Pupil for MOE.	\$19,596,556	\$20,232,317
Average Daily Attendance (ADA) Submitted to KIDS web application on EOYA collection.	1,846.57	2,126.62
Expenditure Per Pupil Total General Education Expenditures ÷ ADA <u>May use higher of</u> : Total General Education Expenditures or Expenditure per Pupil for MOE.	\$10,612	\$9,514

For more information, contact:

Sara (Barnes) McCullah Assistant Director School Finance (785) 296-4972 <u>smccullah@ksde.org</u>



Kansas State Department of Education 900 S.W. Jackson Street, Suite 356 Topeka, Kansas 66612-1212

(785) 296-3201

www.ksde.org

ITI F

(Revised 9-29-2023)

Maintenance of Effort

2023-2024 LOCAL CONSOLIDATED PLAN

The following are the USD's general education expenditures for Title I Maintenance of Effort. 2020-2021 expenditures are from the 2021-2022 USD budget and 2021-2022 expenditures are from the 2022-2023 USD budget.

D0447 Cherryvale	2020-2021 Actuals	2021-2022 Actuals
General Fund (06) <u>Excludes:</u> all federal revenue (except PL 874), reimbursements, 460 repair of buildings, 700 property/equipment, 3300 community services, 4300 architectural and engineering services, and transfers (except Special Reserve Fund).	\$5,096,144	\$4,719,970
Supplemental General Fund (08) <u>Excludes:</u> reimbursements, 460 repair of buildings, 700 property/equipment, 3300 community services, 4300 architectural & engineering services & transfers.	\$543,708	\$611,095
Adult Education Fund (10) <u>Excludes:</u> federal aid & 700 property/equipment.	\$0	\$0
Preschool-Aged At-Risk (4 Year Olds) Fund (11) <u>Excludes:</u> federal aid, reimbursements & 700 property/equipment.	\$53,271	\$53,531
At Risk (K-12) Fund (13) <u>Excludes:</u> federal aid, reimbursements & 700 property/equipment.	\$1,126,972	\$1,205,579
Bilingual Education Fund (14) <u>Excludes:</u> federal aid & 700 property/equipment.	\$0	\$0
Virtual Education Fund (15) Excludes: 700 property/equipment.	\$0	\$4,000
Driver Training Fund (18) <u>Excludes:</u> 700 property/equipment.	\$14,622	\$22,077
Extraordinary School Program Fund (22) Excludes 700 property/equipment.	\$0	\$0
Food Service Fund (24) <u>Excludes:</u> student receipts, adult receipts, federal aid & 700 property/equipment.	\$0	\$0





D0447 Cherryvale	2020-2021 Actuals	2021-2022 Actuals
Professional Development Fund (26) Excludes: federal aid & 700 property/equipment.	\$5,330	\$29,524
Parent Education Program Fund (28) Excludes federal aid and 700 property/equipment.	\$0	\$0
Summer School Fund (29) <u>Excludes:</u> federal aid, 700 property/equipment & 3300 community services.	\$0	\$0
Special Education Fund (30) <u>Excludes:</u> federal aid, 700 property/equipment & 3300 community services.	\$1,035,059	\$1,049,055
Career & Technical Education Fund (34) <u>Excludes:</u> federal aid, 700 property/equipment & 3300 community services.	\$282,115	\$315,499
Special Liability Expense Fund (42)	\$0	\$0
KPERS Special Retirement Contribution Fund (51)	\$776,013	\$788,076
Contingency Reserve Fund (53) <u>Excludes:</u> 460 repair of buildings, 700 property/equipment, 3300 community services & all transfers.	\$0	\$4,687
Activity Fund (56) Excludes all reimbursements and 700 property/equipment.	\$18,467	\$43,505
Total General Education Expenditures Sum of Funds 06-56 <u>May use higher of</u> : Total General Education Expenditures or ADA per Pupil for MOE.	\$8,951,701	\$8,846,598
Average Daily Attendance (ADA) Submitted to KIDS web application on EOYA collection.	659.76	659.92
Expenditure Per Pupil		
Total General Education Expenditures ÷ ADA <u>May use higher of:</u> Total General Education Expenditures or Expenditure per Pupil for MOE.	\$13,568	\$13,406

For more information, contact:

Sara (Barnes) McCullah Assistant Director School Finance (785) 296-4972 <u>smccullah@ksde.org</u>



Kansas State Department of Education 900 S.W. Jackson Street, Suite 356 Topeka, Kansas 66612-1212

(785) 296-3201

www.ksde.org

Maintenance of Effort

2023-2024 LOCAL CONSOLIDATED PLAN

The following are the USD's general education expenditures for Title I Maintenance of Effort. 2020-2021 expenditures are from the 2021-2022 USD budget and 2021-2022 expenditures are from the 2022-2023 USD budget.

D0448 Inman	2020-2021 Actuals	2021-2022 Actuals
General Fund (06) <u>Excludes:</u> all federal revenue (except PL 874), reimbursements, 460 repair of buildings, 700 property/equipment, 3300 community services, 4300 architectural and engineering services, and transfers (except Special Reserve Fund).	\$2,598,405	\$2,605,093
Supplemental General Fund (08) <u>Excludes:</u> reimbursements, 460 repair of buildings, 700 property/equipment, 3300 community services, 4300 architectural & engineering services & transfers.	\$533,638	\$705,730
Adult Education Fund (10) <u>Excludes:</u> federal aid & 700 property/equipment.	\$0	\$0
Preschool-Aged At-Risk (4 Year Olds) Fund (11) <u>Excludes:</u> federal aid, reimbursements & 700 property/equipment.	\$48,528	\$45,000
At Risk (K-12) Fund (13) <u>Excludes:</u> federal aid, reimbursements & 700 property/equipment.	\$250,045	\$349,689
Bilingual Education Fund (14) <u>Excludes:</u> federal aid & 700 property/equipment.	\$0	\$0
Virtual Education Fund (15) Excludes: 700 property/equipment.	\$0	\$0
Driver Training Fund (18) <u>Excludes:</u> 700 property/equipment.	\$4,695	\$9,678
Extraordinary School Program Fund (22) Excludes 700 property/equipment.	\$0	\$0
Food Service Fund (24) <u>Excludes:</u> student receipts, adult receipts, federal aid & 700 property/equipment.	\$53,477	\$0





D0448 Inman	2020-2021 Actuals	2021-2022 Actuals
Professional Development Fund (26) Excludes: federal aid & 700 property/equipment.	\$16,506	\$37,353
Parent Education Program Fund (28) Excludes federal aid and 700 property/equipment.	\$0	\$0
Summer School Fund (29) <u>Excludes:</u> federal aid, 700 property/equipment & 3300 community services.	\$0	\$0
Special Education Fund (30) <u>Excludes:</u> federal aid, 700 property/equipment & 3300 community services.	\$990,150	\$874,431
Career & Technical Education Fund (34) <u>Excludes:</u> federal aid, 700 property/equipment & 3300 community services.	\$105,520	\$101,773
Special Liability Expense Fund (42)	\$0	\$0
KPERS Special Retirement Contribution Fund (51)	\$404,417	\$423,444
Contingency Reserve Fund (53) <u>Excludes:</u> 460 repair of buildings, 700 property/equipment, 3300 community services & all transfers.	\$16,850	\$0
Activity Fund (56) Excludes all reimbursements and 700 property/equipment.	\$12,471	\$24,308
Total General Education Expenditures Sum of Funds 06-56 <u>May use higher of</u> : Total General Education Expenditures or ADA per Pupil for MOE.	\$5,034,702	\$5,176,499
Average Daily Attendance (ADA) Submitted to KIDS web application on EOYA collection.	392.40	399.48
Expenditure Per Pupil		
Total General Education Expenditures ÷ ADA <u>May use higher of</u> : Total General Education Expenditures or Expenditure per Pupil for MOE.	\$12,831	\$12,958

For more information, contact:

Sara (Barnes) McCullah Assistant Director School Finance (785) 296-4972 <u>smccullah@ksde.org</u>



Kansas State Department of Education 900 S.W. Jackson Street, Suite 356 Topeka, Kansas 66612-1212

(785) 296-3201

www.ksde.org

ITI F

(Revised 9-29-2023)

Maintenance of Effort

2023-2024 LOCAL CONSOLIDATED PLAN

The following are the USD's general education expenditures for Title I Maintenance of Effort. 2020-2021 expenditures are from the 2021-2022 USD budget and 2021-2022 expenditures are from the 2022-2023 USD budget.

D0449 Easton	2020-2021 Actuals	2021-2022 Actuals
General Fund (06) <u>Excludes:</u> all federal revenue (except PL 874), reimbursements, 460 repair of buildings, 700 property/equipment, 3300 community services, 4300 architectural and engineering services, and transfers (except Special Reserve Fund).	\$4,198,337	\$4,053,335
Supplemental General Fund (08) <u>Excludes:</u> reimbursements, 460 repair of buildings, 700 property/equipment, 3300 community services, 4300 architectural & engineering services & transfers.	\$712,754	\$718,859
Adult Education Fund (10) Excludes: federal aid & 700 property/equipment.	\$0	\$0
Preschool-Aged At-Risk (4 Year Olds) Fund (11) <u>Excludes:</u> federal aid, reimbursements & 700 property/equipment.	\$27,571	\$79,750
At Risk (K-12) Fund (13) <u>Excludes:</u> federal aid, reimbursements & 700 property/equipment.	\$542,026	\$622,388
Bilingual Education Fund (14) <u>Excludes:</u> federal aid & 700 property/equipment.	\$0	\$0
Virtual Education Fund (15) Excludes: 700 property/equipment.	\$0	\$0
Driver Training Fund (18) <u>Excludes:</u> 700 property/equipment.	\$0	\$2,729
Extraordinary School Program Fund (22) Excludes 700 property/equipment.	\$0	\$0
Food Service Fund (24) <u>Excludes:</u> student receipts, adult receipts, federal aid & 700 property/equipment.	\$0	\$0





D0449 Easton	2020-2021 Actuals	2021-2022 Actuals
Professional Development Fund (26) Excludes: federal aid & 700 property/equipment.	\$3,214	\$24,919
Parent Education Program Fund (28) Excludes federal aid and 700 property/equipment.	\$0	\$0
Summer School Fund (29) Excludes: federal aid, 700 property/equipment & 3300 community services.	\$0	\$0
Special Education Fund (30) <u>Excludes:</u> federal aid, 700 property/equipment & 3300 community services.	\$1,205,227	\$1,206,569
Career & Technical Education Fund (34) <u>Excludes:</u> federal aid, 700 property/equipment & 3300 community services.	\$188,162	\$236,755
Special Liability Expense Fund (42)	\$0	\$0
KPERS Special Retirement Contribution Fund (51)	\$579,105	\$606,664
Contingency Reserve Fund (53) <u>Excludes:</u> 460 repair of buildings, 700 property/equipment, 3300 community services & all transfers.	\$0	\$0
Activity Fund (56) Excludes all reimbursements and 700 property/equipment.	\$25,725	\$39,634
Total General Education Expenditures Sum of Funds 06-56 <u>May use higher of</u> : Total General Education Expenditures or ADA per Pupil for MOE.	\$7,482,121	\$7,591,602
Average Daily Attendance (ADA) Submitted to KIDS web application on EOYA collection.	604.43	599.24
Expenditure Per Pupil		
Total General Education Expenditures ÷ ADA <u>May use higher of</u> : Total General Education Expenditures or Expenditure per Pupil for MOE.	\$12,379	\$12,669

For more information, contact:

Sara (Barnes) McCullah Assistant Director School Finance (785) 296-4972 <u>smccullah@ksde.org</u>



Kansas State Department of Education 900 S.W. Jackson Street, Suite 356 Topeka, Kansas 66612-1212

(785) 296-3201

www.ksde.org

ITI F

(Revised 9-29-2023)


Maintenance of Effort

2023-2024 LOCAL CONSOLIDATED PLAN

The following are the USD's general education expenditures for Title I Maintenance of Effort. 2020-2021 expenditures are from the 2021-2022 USD budget and 2021-2022 expenditures are from the 2022-2023 USD budget.

D0450 Shawnee Heights	2020-2021 Actuals	2021-2022 Actuals
General Fund (06) <u>Excludes:</u> all federal revenue (except PL 874), reimbursements, 460 repair of buildings, 700 property/equipment, 3300 community services, 4300 architectural and engineering services, and transfers (except Special Reserve Fund).	\$16,239,651	\$16,870,944
Supplemental General Fund (08) <u>Excludes:</u> reimbursements, 460 repair of buildings, 700 property/equipment, 3300 community services, 4300 architectural & engineering services & transfers.	\$5,637,565	\$6,033,029
Adult Education Fund (10) <u>Excludes:</u> federal aid & 700 property/equipment.	\$0	\$0
Preschool-Aged At-Risk (4 Year Olds) Fund (11) <u>Excludes:</u> federal aid, reimbursements & 700 property/equipment.	\$323,344	\$375,094
At Risk (K-12) Fund (13) <u>Excludes:</u> federal aid, reimbursements & 700 property/equipment.	\$2,693,126	\$2,792,114
Bilingual Education Fund (14) <u>Excludes:</u> federal aid & 700 property/equipment.	\$77,137	\$69,719
Virtual Education Fund (15) Excludes: 700 property/equipment.	\$53,844	\$137,456
Driver Training Fund (18) <u>Excludes:</u> 700 property/equipment.	\$77,713	\$55,878
Extraordinary School Program Fund (22) Excludes 700 property/equipment.	\$0	\$0
Food Service Fund (24) <u>Excludes:</u> student receipts, adult receipts, federal aid & 700 property/equipment.	\$0	\$0





D0450 Shawnee Heights	2020-2021 Actuals	2021-2022 Actuals
Professional Development Fund (26) Excludes: federal aid & 700 property/equipment.	\$21,709	\$116,526
Parent Education Program Fund (28) Excludes federal aid and 700 property/equipment.	\$0	\$0
Summer School Fund (29) <u>Excludes:</u> federal aid, 700 property/equipment & 3300 community services.	\$0	\$0
Special Education Fund (30) <u>Excludes:</u> federal aid, 700 property/equipment & 3300 community services.	\$6,565,513	\$7,151,130
Career & Technical Education Fund (34) <u>Excludes:</u> federal aid, 700 property/equipment & 3300 community services.	\$281,594	\$429,273
Special Liability Expense Fund (42)	\$0	\$0
KPERS Special Retirement Contribution Fund (51)	\$3,473,837	\$3,795,847
Contingency Reserve Fund (53) <u>Excludes:</u> 460 repair of buildings, 700 property/equipment, 3300 community services & all transfers.	\$237,595	\$0
Activity Fund (56) Excludes all reimbursements and 700 property/equipment.	\$543,263	\$508,886
Total General Education Expenditures Sum of Funds 06-56 <u>May use higher of</u> : Total General Education Expenditures or ADA per Pupil for MOE.	\$36,225,891	\$38,335,896
Average Daily Attendance (ADA) Submitted to KIDS web application on EOYA collection.	3,536.43	3,506.64
Expenditure Per Pupil		
Total General Education Expenditures ÷ ADA <u>May use higher of:</u> Total General Education Expenditures or Expenditure per Pupil for MOE.	\$10,244	\$10,932

For more information, contact:

Sara (Barnes) McCullah Assistant Director School Finance (785) 296-4972 <u>smccullah@ksde.org</u>



Kansas State Department of Education 900 S.W. Jackson Street, Suite 356 Topeka, Kansas 66612-1212

(785) 296-3201

www.ksde.org

ITI F

(Revised 9-29-2023)

Maintenance of Effort

2023-2024 LOCAL CONSOLIDATED PLAN

The following are the USD's general education expenditures for Title I Maintenance of Effort. 2020-2021 expenditures are from the 2021-2022 USD budget and 2021-2022 expenditures are from the 2022-2023 USD budget.

D0452 Stanton County	2020-2021 Actuals	2021-2022 Actuals
General Fund (06) <u>Excludes:</u> all federal revenue (except PL 874), reimbursements, 460 repair of buildings, 700 property/equipment, 3300 community services, 4300 architectural and engineering services, and transfers (except Special Reserve Fund).	\$2,765,768	\$2,499,240
Supplemental General Fund (08) <u>Excludes:</u> reimbursements, 460 repair of buildings, 700 property/equipment, 3300 community services, 4300 architectural & engineering services & transfers.	\$514,996	\$644,605
Adult Education Fund (10) <u>Excludes:</u> federal aid & 700 property/equipment.	\$0	\$0
Preschool-Aged At-Risk (4 Year Olds) Fund (11) <u>Excludes:</u> federal aid, reimbursements & 700 property/equipment.	\$60,000	\$52,882
At Risk (K-12) Fund (13) <u>Excludes:</u> federal aid, reimbursements & 700 property/equipment.	\$530,004	\$668,537
Bilingual Education Fund (14) <u>Excludes:</u> federal aid & 700 property/equipment.	\$177,000	\$177,000
Virtual Education Fund (15) Excludes: 700 property/equipment.	\$0	\$0
Driver Training Fund (18) <u>Excludes:</u> 700 property/equipment.	\$131	\$10,278
Extraordinary School Program Fund (22) Excludes 700 property/equipment.	\$0	\$0
Food Service Fund (24) <u>Excludes:</u> student receipts, adult receipts, federal aid & 700 property/equipment.	\$35,622	\$0





Maintenance of Effort

2023-2024 LOCAL CONSOLIDATED PLAN

D0452 Stanton County	2020-2021 Actuals	2021-2022 Actuals
Professional Development Fund (26) Excludes: federal aid & 700 property/equipment.	\$3,749	\$1,699
Parent Education Program Fund (28) Excludes federal aid and 700 property/equipment.	\$0	\$0
Summer School Fund (29) <u>Excludes:</u> federal aid, 700 property/equipment & 3300 community services.	\$0	\$0
Special Education Fund (30) <u>Excludes:</u> federal aid, 700 property/equipment & 3300 community services.	\$438,823	\$441,449
Career & Technical Education Fund (34) <u>Excludes:</u> federal aid, 700 property/equipment & 3300 community services.	\$108,449	\$112,852
Special Liability Expense Fund (42)	\$0	\$0
KPERS Special Retirement Contribution Fund (51)	\$390,770	\$395,388
Contingency Reserve Fund (53) <u>Excludes:</u> 460 repair of buildings, 700 property/equipment, 3300 community services & all transfers.	\$0	\$0
Activity Fund (56) Excludes all reimbursements and 700 property/equipment.	\$71,134	\$62,503
Total General Education Expenditures Sum of Funds 06-56 <u>May use higher of</u> : Total General Education Expenditures or ADA per Pupil for MOE.	\$5,096,446	\$5,066,433
Average Daily Attendance (ADA) Submitted to KIDS web application on EOYA collection.	436.79	476.03
Expenditure Per Pupil		
Total General Education Expenditures ÷ ADA <u>May use higher of:</u> Total General Education Expenditures or Expenditure per Pupil for MOE.	\$11,668	\$10,643

For more information, contact:

Sara (Barnes) McCullah Assistant Director School Finance (785) 296-4972 <u>smccullah@ksde.org</u>



Kansas State Department of Education 900 S.W. Jackson Street, Suite 356 Topeka, Kansas 66612-1212

(785) 296-3201

www.ksde.org

ITI F

(Revised 9-29-2023)


Maintenance of Effort

2023-2024 LOCAL CONSOLIDATED PLAN

The following are the USD's general education expenditures for Title I Maintenance of Effort. 2020-2021 expenditures are from the 2021-2022 USD budget and 2021-2022 expenditures are from the 2022-2023 USD budget.

D0453 Leavenworth	2020-2021 Actuals	2021-2022 Actuals
General Fund (06) <u>Excludes:</u> all federal revenue (except PL 874), reimbursements, 460 repair of buildings, 700 property/equipment, 3300 community services, 4300 architectural and engineering services, and transfers (except Special Reserve Fund).	\$17,359,663	\$17,265,039
Supplemental General Fund (08) <u>Excludes:</u> reimbursements, 460 repair of buildings, 700 property/equipment, 3300 community services, 4300 architectural & engineering services & transfers.	\$4,641,604	\$4,560,805
Adult Education Fund (10) <u>Excludes:</u> federal aid & 700 property/equipment.	\$0	\$0
Preschool-Aged At-Risk (4 Year Olds) Fund (11) <u>Excludes:</u> federal aid, reimbursements & 700 property/equipment.	\$247,990	\$307,340
At Risk (K-12) Fund (13) <u>Excludes:</u> federal aid, reimbursements & 700 property/equipment.	\$3,988,526	\$4,316,836
Bilingual Education Fund (14) <u>Excludes:</u> federal aid & 700 property/equipment.	\$122,720	\$55,993
Virtual Education Fund (15) Excludes: 700 property/equipment.	\$619,980	\$373,495
Driver Training Fund (18) <u>Excludes:</u> 700 property/equipment.	\$10,468	\$25,751
Extraordinary School Program Fund (22) Excludes 700 property/equipment.	\$0	\$0
Food Service Fund (24) <u>Excludes:</u> student receipts, adult receipts, federal aid & 700 property/equipment.	\$140,705	\$0





D0453 Leavenworth	2020-2021 Actuals	2021-2022 Actuals
Professional Development Fund (26) Excludes: federal aid & 700 property/equipment.	\$2,802	\$0
Parent Education Program Fund (28) Excludes federal aid and 700 property/equipment.	\$252,410	\$261,848
Summer School Fund (29) <u>Excludes:</u> federal aid, 700 property/equipment & 3300 community services.	\$0	\$0
Special Education Fund (30) <u>Excludes:</u> federal aid, 700 property/equipment & 3300 community services.	\$6,269,119	\$6,536,187
Career & Technical Education Fund (34) <u>Excludes:</u> federal aid, 700 property/equipment & 3300 community services.	\$475,544	\$519,573
Special Liability Expense Fund (42)	\$0	\$0
KPERS Special Retirement Contribution Fund (51)	\$3,661,106	\$4,062,521
Contingency Reserve Fund (53) <u>Excludes:</u> 460 repair of buildings, 700 property/equipment, 3300 community services & all transfers.	\$77,155	\$0
Activity Fund (56) Excludes all reimbursements and 700 property/equipment.	\$27,599	\$24,038
Total General Education Expenditures Sum of Funds 06-56 <u>May use higher of</u> : Total General Education Expenditures or ADA per Pupil for MOE.	\$37,897,391	\$38,309,426
Average Daily Attendance (ADA) Submitted to KIDS web application on EOYA collection.	3,119.11	3,040.78
Expenditure Per Pupil		
Total General Education Expenditures ÷ ADA <u>May use higher of:</u> Total General Education Expenditures or Expenditure per Pupil for MOE.	\$12,150	\$12,599

For more information, contact:

Sara (Barnes) McCullah Assistant Director School Finance (785) 296-4972 <u>smccullah@ksde.org</u>



Kansas State Department of Education 900 S.W. Jackson Street, Suite 356 Topeka, Kansas 66612-1212

(785) 296-3201

www.ksde.org

ITI F

(Revised 9-29-2023)

Maintenance of Effort

2023-2024 LOCAL CONSOLIDATED PLAN

The following are the USD's general education expenditures for Title I Maintenance of Effort. 2020-2021 expenditures are from the 2021-2022 USD budget and 2021-2022 expenditures are from the 2022-2023 USD budget.

D0454 Burlingame	2020-2021 Actuals	2021-2022 Actuals
General Fund (06) <u>Excludes:</u> all federal revenue (except PL 874), reimbursements, 460 repair of buildings, 700 property/equipment, 3300 community services, 4300 architectural and engineering services, and transfers (except Special Reserve Fund).	\$2,046,519	\$1,849,030
Supplemental General Fund (08) <u>Excludes:</u> reimbursements, 460 repair of buildings, 700 property/equipment, 3300 community services, 4300 architectural & engineering services & transfers.	\$421,972	\$527,910
Adult Education Fund (10) <u>Excludes:</u> federal aid & 700 property/equipment.	\$0	\$0
Preschool-Aged At-Risk (4 Year Olds) Fund (11) <u>Excludes:</u> federal aid, reimbursements & 700 property/equipment.	\$13,707	\$16,471
At Risk (K-12) Fund (13) <u>Excludes:</u> federal aid, reimbursements & 700 property/equipment.	\$187,896	\$292,610
Bilingual Education Fund (14) <u>Excludes:</u> federal aid & 700 property/equipment.	\$500	\$400
Virtual Education Fund (15) Excludes: 700 property/equipment.	\$9,750	\$0
Driver Training Fund (18) <u>Excludes:</u> 700 property/equipment.	\$8,035	\$571
Extraordinary School Program Fund (22) Excludes 700 property/equipment.	\$0	\$0
Food Service Fund (24) <u>Excludes:</u> student receipts, adult receipts, federal aid & 700 property/equipment.	\$33,251	\$9,041





D0454 Burlingame	2020-2021 Actuals	2021-2022 Actuals
Professional Development Fund (26) Excludes: federal aid & 700 property/equipment.	\$2,504	\$8,267
Parent Education Program Fund (28) Excludes federal aid and 700 property/equipment.	\$0	\$3,992
Summer School Fund (29) <u>Excludes:</u> federal aid, 700 property/equipment & 3300 community services.	\$0	\$0
Special Education Fund (30) <u>Excludes:</u> federal aid, 700 property/equipment & 3300 community services.	\$588,292	\$590,548
Career & Technical Education Fund (34) <u>Excludes:</u> federal aid, 700 property/equipment & 3300 community services.	\$69,118	\$75,000
Special Liability Expense Fund (42)	\$0	\$0
KPERS Special Retirement Contribution Fund (51)	\$242,685	\$267,645
Contingency Reserve Fund (53) <u>Excludes:</u> 460 repair of buildings, 700 property/equipment, 3300 community services & all transfers.	\$88,474	\$0
Activity Fund (56) Excludes all reimbursements and 700 property/equipment.	\$35,112	\$35,785
Total General Education Expenditures Sum of Funds 06-56 <u>May use higher of</u> : Total General Education Expenditures or ADA per Pupil for MOE.	\$3,747,815	\$3,677,270
Average Daily Attendance (ADA) Submitted to KIDS web application on EOYA collection.	272.35	197.60
Expenditure Per Pupil		
Total General Education Expenditures ÷ ADA <u>May use higher of</u> : Total General Education Expenditures or Expenditure per Pupil for MOE.	\$13,761	\$18,610

For more information, contact:

Sara (Barnes) McCullah Assistant Director School Finance (785) 296-4972 <u>smccullah@ksde.org</u>



Kansas State Department of Education 900 S.W. Jackson Street, Suite 356 Topeka, Kansas 66612-1212

(785) 296-3201

www.ksde.org

ITI F

(Revised 9-29-2023)

Maintenance of Effort

2023-2024 LOCAL CONSOLIDATED PLAN

The following are the USD's general education expenditures for Title I Maintenance of Effort. 2020-2021 expenditures are from the 2021-2022 USD budget and 2021-2022 expenditures are from the 2022-2023 USD budget.

D0456 Marais Des Cygnes Valley	2020-2021 Actuals	2021-2022 Actuals
General Fund (06) <u>Excludes:</u> all federal revenue (except PL 874), reimbursements, 460 repair of buildings, 700 property/equipment, 3300 community services, 4300 architectural and engineering services, and transfers (except Special Reserve Fund).	\$1,695,884	\$1,638,675
Supplemental General Fund (08) <u>Excludes:</u> reimbursements, 460 repair of buildings, 700 property/equipment, 3300 community services, 4300 architectural & engineering services & transfers.	\$360,756	\$463,560
Adult Education Fund (10) <u>Excludes:</u> federal aid & 700 property/equipment.	\$0	\$0
Preschool-Aged At-Risk (4 Year Olds) Fund (11) <u>Excludes:</u> federal aid, reimbursements & 700 property/equipment.	\$0	\$0
At Risk (K-12) Fund (13) <u>Excludes:</u> federal aid, reimbursements & 700 property/equipment.	\$257,158	\$450,243
Bilingual Education Fund (14) <u>Excludes:</u> federal aid & 700 property/equipment.	\$0	\$0
Virtual Education Fund (15) Excludes: 700 property/equipment.	\$0	\$0
Driver Training Fund (18) <u>Excludes:</u> 700 property/equipment.	\$3,664	\$584
Extraordinary School Program Fund (22) Excludes 700 property/equipment.	\$0	\$0
Food Service Fund (24) <u>Excludes:</u> student receipts, adult receipts, federal aid & 700 property/equipment.	\$49,559	\$22,034





D0456 Marais Des Cygnes Valley	2020-2021 Actuals	2021-2022 Actuals
Professional Development Fund (26) Excludes: federal aid & 700 property/equipment.	\$229	\$549
Parent Education Program Fund (28) Excludes federal aid and 700 property/equipment.	\$0	\$0
Summer School Fund (29) <u>Excludes:</u> federal aid, 700 property/equipment & 3300 community services.	\$0	\$0
Special Education Fund (30) <u>Excludes:</u> federal aid, 700 property/equipment & 3300 community services.	\$474,702	\$464,638
Career & Technical Education Fund (34) <u>Excludes:</u> federal aid, 700 property/equipment & 3300 community services.	\$181,947	\$143,500
Special Liability Expense Fund (42)	\$0	\$0
KPERS Special Retirement Contribution Fund (51)	\$258,215	\$270,221
Contingency Reserve Fund (53) <u>Excludes:</u> 460 repair of buildings, 700 property/equipment, 3300 community services & all transfers.	\$0	\$0
Activity Fund (56) Excludes all reimbursements and 700 property/equipment.	\$73,337	\$81,456
Total General Education Expenditures Sum of Funds 06-56 <u>May use higher of</u> : Total General Education Expenditures or ADA per Pupil for MOE.	\$3,355,451	\$3,535,460
Average Daily Attendance (ADA) Submitted to KIDS web application on EOYA collection.	196.63	200.72
Expenditure Per Pupil		
Total General Education Expenditures ÷ ADA <u>May use higher of:</u> Total General Education Expenditures or Expenditure per Pupil for MOE.	\$17,065	\$17,614

For more information, contact:

Sara (Barnes) McCullah Assistant Director School Finance (785) 296-4972 <u>smccullah@ksde.org</u>



Kansas State Department of Education 900 S.W. Jackson Street, Suite 356 Topeka, Kansas 66612-1212

(785) 296-3201

www.ksde.org

ITI F

(Revised 9-29-2023)

Maintenance of Effort

2023-2024 LOCAL CONSOLIDATED PLAN

The following are the USD's general education expenditures for Title I Maintenance of Effort. 2020-2021 expenditures are from the 2021-2022 USD budget and 2021-2022 expenditures are from the 2022-2023 USD budget.

D0457 Garden City	2020-2021 Actuals	2021-2022 Actuals
General Fund (06) <u>Excludes:</u> all federal revenue (except PL 874), reimbursements, 460 repair of buildings, 700 property/equipment, 3300 community services, 4300 architectural and engineering services, and transfers (except Special Reserve Fund).	\$33,157,521	\$32,967,818
Supplemental General Fund (08) <u>Excludes:</u> reimbursements, 460 repair of buildings, 700 property/equipment, 3300 community services, 4300 architectural & engineering services & transfers.	\$11,406,157	\$10,945,125
Adult Education Fund (10) Excludes: federal aid & 700 property/equipment.	\$0	\$0
Preschool-Aged At-Risk (4 Year Olds) Fund (11) <u>Excludes:</u> federal aid, reimbursements & 700 property/equipment.	\$588,253	\$455,439
At Risk (K-12) Fund (13) <u>Excludes:</u> federal aid, reimbursements & 700 property/equipment.	\$9,400,488	\$10,472,617
Bilingual Education Fund (14) <u>Excludes:</u> federal aid & 700 property/equipment.	\$2,818,149	\$2,650,861
Virtual Education Fund (15) Excludes: 700 property/equipment.	\$191,199	\$182,719
Driver Training Fund (18) <u>Excludes:</u> 700 property/equipment.	\$18,474	\$8,478
Extraordinary School Program Fund (22) Excludes 700 property/equipment.	\$0	\$0
Food Service Fund (24) <u>Excludes:</u> student receipts, adult receipts, federal aid & 700 property/equipment.	\$0	\$0





D0457 Garden City	2020-2021 Actuals	2021-2022 Actuals
Professional Development Fund (26) Excludes: federal aid & 700 property/equipment.	\$263,019	\$336,671
Parent Education Program Fund (28) Excludes federal aid and 700 property/equipment.	\$303,676	\$343,958
Summer School Fund (29) <u>Excludes:</u> federal aid, 700 property/equipment & 3300 community services.	\$28,561	\$0
Special Education Fund (30) <u>Excludes:</u> federal aid, 700 property/equipment & 3300 community services.	\$9,916,692	\$9,859,821
Career & Technical Education Fund (34) <u>Excludes:</u> federal aid, 700 property/equipment & 3300 community services.	\$1,016,648	\$1,069,433
Special Liability Expense Fund (42)	\$0	\$0
KPERS Special Retirement Contribution Fund (51)	\$7,220,005	\$7,843,618
Contingency Reserve Fund (53) <u>Excludes:</u> 460 repair of buildings, 700 property/equipment, 3300 community services & all transfers.	\$400,000	\$205,000
Activity Fund (56) Excludes all reimbursements and 700 property/equipment.	\$425,033	\$830,967
Total General Education Expenditures Sum of Funds 06-56 <u>May use higher of</u> : Total General Education Expenditures or ADA per Pupil for MOE.	\$77,153,875	\$78,172,525
Average Daily Attendance (ADA) Submitted to KIDS web application on EOYA collection.	6,255.70	6,496.23
Expenditure Per Pupil		
Total General Education Expenditures ÷ ADA <u>May use higher of</u> : Total General Education Expenditures or Expenditure per Pupil for MOE.	\$12,333	\$12,034

For more information, contact:

Sara (Barnes) McCullah Assistant Director School Finance (785) 296-4972 <u>smccullah@ksde.org</u>



Kansas State Department of Education 900 S.W. Jackson Street, Suite 356 Topeka, Kansas 66612-1212

(785) 296-3201

www.ksde.org

ITI F

(Revised 9-29-2023)

Maintenance of Effort

2023-2024 LOCAL CONSOLIDATED PLAN

The following are the USD's general education expenditures for Title I Maintenance of Effort. 2020-2021 expenditures are from the 2021-2022 USD budget and 2021-2022 expenditures are from the 2022-2023 USD budget.

D0458 Basehor-Linwood	2020-2021 Actuals	2021-2022 Actuals
General Fund (06) <u>Excludes:</u> all federal revenue (except PL 874), reimbursements, 460 repair of buildings, 700 property/equipment, 3300 community services, 4300 architectural and engineering services, and transfers (except Special Reserve Fund).	\$12,823,289	\$14,019,211
Supplemental General Fund (08) <u>Excludes:</u> reimbursements, 460 repair of buildings, 700 property/equipment, 3300 community services, 4300 architectural & engineering services & transfers.	\$2,815,423	\$3,498,191
Adult Education Fund (10) <u>Excludes:</u> federal aid & 700 property/equipment.	\$0	\$0
Preschool-Aged At-Risk (4 Year Olds) Fund (11) <u>Excludes:</u> federal aid, reimbursements & 700 property/equipment.	\$0	\$0
At Risk (K-12) Fund (13) <u>Excludes:</u> federal aid, reimbursements & 700 property/equipment.	\$597,582	\$684,136
Bilingual Education Fund (14) <u>Excludes:</u> federal aid & 700 property/equipment.	\$53,131	\$91,093
Virtual Education Fund (15) Excludes: 700 property/equipment.	\$640,474	\$698,767
Driver Training Fund (18) <u>Excludes:</u> 700 property/equipment.	\$0	\$0
Extraordinary School Program Fund (22) Excludes 700 property/equipment.	\$0	\$0
Food Service Fund (24) <u>Excludes:</u> student receipts, adult receipts, federal aid & 700 property/equipment.	\$25,295	\$0





Maintenance of Effort

2023-2024 LOCAL CONSOLIDATED PLAN

D0458 Basehor-Linwood	2020-2021 Actuals	2021-2022 Actuals
Professional Development Fund (26) Excludes: federal aid & 700 property/equipment.	\$46,944	\$105,218
Parent Education Program Fund (28) Excludes federal aid and 700 property/equipment.	\$79,461	\$67,693
Summer School Fund (29) <u>Excludes:</u> federal aid, 700 property/equipment & 3300 community services.	\$0	\$0
Special Education Fund (30) <u>Excludes:</u> federal aid, 700 property/equipment & 3300 community services.	\$4,614,823	\$4,870,189
Career & Technical Education Fund (34) <u>Excludes:</u> federal aid, 700 property/equipment & 3300 community services.	\$647,874	\$714,043
Special Liability Expense Fund (42)	\$0	\$0
KPERS Special Retirement Contribution Fund (51)	\$2,429,727	\$2,677,221
Contingency Reserve Fund (53) <u>Excludes:</u> 460 repair of buildings, 700 property/equipment, 3300 community services & all transfers.	\$0	\$0
Activity Fund (56) Excludes all reimbursements and 700 property/equipment.	\$270,520	\$120,481
Total General Education Expenditures Sum of Funds 06-56 <u>May use higher of</u> : Total General Education Expenditures or ADA per Pupil for MOE.	\$25,044,543	\$27,546,243
Average Daily Attendance (ADA) Submitted to KIDS web application on EOYA collection.	2,617.52	2,717.73
Expenditure Per Pupil		
Total General Education Expenditures ÷ ADA <u>May use higher of</u> : Total General Education Expenditures or Expenditure per Pupil for MOE.	\$9,568	\$10,136

For more information, contact:

Sara (Barnes) McCullah Assistant Director School Finance (785) 296-4972 <u>smccullah@ksde.org</u>



Kansas State Department of Education 900 S.W. Jackson Street, Suite 356 Topeka, Kansas 66612-1212

(785) 296-3201

www.ksde.org

ITI F

(Revised 9-29-2023)

Maintenance of Effort

2023-2024 LOCAL CONSOLIDATED PLAN

The following are the USD's general education expenditures for Title I Maintenance of Effort. 2020-2021 expenditures are from the 2021-2022 USD budget and 2021-2022 expenditures are from the 2022-2023 USD budget.

D0459 Bucklin	2020-2021 Actuals	2021-2022 Actuals
General Fund (06) <u>Excludes:</u> all federal revenue (except PL 874), reimbursements, 460 repair of buildings, 700 property/equipment, 3300 community services, 4300 architectural and engineering services, and transfers (except Special Reserve Fund).	\$1,792,142	\$1,773,210
Supplemental General Fund (08) <u>Excludes:</u> reimbursements, 460 repair of buildings, 700 property/equipment, 3300 community services, 4300 architectural & engineering services & transfers.	\$593,278	\$634,461
Adult Education Fund (10) <u>Excludes:</u> federal aid & 700 property/equipment.	\$0	\$0
Preschool-Aged At-Risk (4 Year Olds) Fund (11) <u>Excludes:</u> federal aid, reimbursements & 700 property/equipment.	\$29,657	\$30,555
At Risk (K-12) Fund (13) <u>Excludes:</u> federal aid, reimbursements & 700 property/equipment.	\$199,377	\$292,886
Bilingual Education Fund (14) <u>Excludes:</u> federal aid & 700 property/equipment.	\$7,017	\$8,929
Virtual Education Fund (15) Excludes: 700 property/equipment.	\$0	\$0
Driver Training Fund (18) <u>Excludes:</u> 700 property/equipment.	\$0	\$612
Extraordinary School Program Fund (22) Excludes 700 property/equipment.	\$0	\$0
Food Service Fund (24) <u>Excludes:</u> student receipts, adult receipts, federal aid & 700 property/equipment.	\$50,308	\$29,898





D0459 Bucklin	2020-2021 Actuals	2021-2022 Actuals
Professional Development Fund (26) <u>Excludes:</u> federal aid & 700 property/equipment.	\$1,322	\$820
Parent Education Program Fund (28) Excludes federal aid and 700 property/equipment.	\$0	\$0
Summer School Fund (29) <u>Excludes:</u> federal aid, 700 property/equipment & 3300 community services.	\$0	\$0
Special Education Fund (30) <u>Excludes:</u> federal aid, 700 property/equipment & 3300 community services.	\$257,969	\$264,849
Career & Technical Education Fund (34) <u>Excludes:</u> federal aid, 700 property/equipment & 3300 community services.	\$106,689	\$65,511
Special Liability Expense Fund (42)	\$0	\$0
KPERS Special Retirement Contribution Fund (51)	\$255,192	\$267,256
Contingency Reserve Fund (53) <u>Excludes:</u> 460 repair of buildings, 700 property/equipment, 3300 community services & all transfers.	\$0	\$10,308
Activity Fund (56) Excludes all reimbursements and 700 property/equipment.	\$9,317	\$13,578
Total General Education Expenditures Sum of Funds 06-56 <u>May use higher of</u> : Total General Education Expenditures or ADA per Pupil for MOE.	\$3,302,268	\$3,392,873
Average Daily Attendance (ADA) Submitted to KIDS web application on EOYA collection.	197.53	205.30
Expenditure Per Pupil		
Total General Education Expenditures ÷ ADA <u>May use higher of</u> : Total General Education Expenditures or Expenditure per Pupil for MOE.	\$16,718	\$16,526

For more information, contact:

Sara (Barnes) McCullah Assistant Director School Finance (785) 296-4972 <u>smccullah@ksde.org</u>



Kansas State Department of Education 900 S.W. Jackson Street, Suite 356 Topeka, Kansas 66612-1212

(785) 296-3201

www.ksde.org

ITI F

(Revised 9-29-2023)

Maintenance of Effort

2023-2024 LOCAL CONSOLIDATED PLAN

The following are the USD's general education expenditures for Title I Maintenance of Effort. 2020-2021 expenditures are from the 2021-2022 USD budget and 2021-2022 expenditures are from the 2022-2023 USD budget.

D0460 Hesston	2020-2021 Actuals	2021-2022 Actuals
General Fund (06) <u>Excludes:</u> all federal revenue (except PL 874), reimbursements, 460 repair of buildings, 700 property/equipment, 3300 community services, 4300 architectural and engineering services, and transfers (except Special Reserve Fund).	\$5,200,440	\$4,996,947
Supplemental General Fund (08) <u>Excludes:</u> reimbursements, 460 repair of buildings, 700 property/equipment, 3300 community services, 4300 architectural & engineering services & transfers.	\$958,092	\$1,043,850
Adult Education Fund (10) <u>Excludes:</u> federal aid & 700 property/equipment.	\$0	\$0
Preschool-Aged At-Risk (4 Year Olds) Fund (11) Excludes: federal aid, reimbursements & 700 property/equipment.	\$0	\$0
At Risk (K-12) Fund (13) Excludes: federal aid, reimbursements & 700 property/equipment.	\$342,839	\$532,353
Bilingual Education Fund (14) <u>Excludes:</u> federal aid & 700 property/equipment.	\$73,227	\$20,813
Virtual Education Fund (15) Excludes: 700 property/equipment.	\$0	\$0
Driver Training Fund (18) <u>Excludes:</u> 700 property/equipment.	\$18,593	\$6,666
Extraordinary School Program Fund (22) Excludes 700 property/equipment.	\$0	\$0
Food Service Fund (24) <u>Excludes:</u> student receipts, adult receipts, federal aid & 700 property/equipment.	\$0	\$0





D0460 Hesston	2020-2021 Actuals	2021-2022 Actuals
Professional Development Fund (26) Excludes: federal aid & 700 property/equipment.	\$14,705	\$21,521
Parent Education Program Fund (28) Excludes federal aid and 700 property/equipment.	\$4,299	\$4,397
Summer School Fund (29) <u>Excludes:</u> federal aid, 700 property/equipment & 3300 community services.	\$0	\$0
Special Education Fund (30) <u>Excludes:</u> federal aid, 700 property/equipment & 3300 community services.	\$1,134,710	\$1,081,562
Career & Technical Education Fund (34) <u>Excludes:</u> federal aid, 700 property/equipment & 3300 community services.	\$206,065	\$213,627
Special Liability Expense Fund (42)	\$0	\$0
KPERS Special Retirement Contribution Fund (51)	\$687,046	\$708,467
Contingency Reserve Fund (53) <u>Excludes:</u> 460 repair of buildings, 700 property/equipment, 3300 community services & all transfers.	\$0	\$0
Activity Fund (56) Excludes all reimbursements and 700 property/equipment.	\$70,052	\$111,442
Total General Education Expenditures Sum of Funds 06-56 <u>May use higher of</u> : Total General Education Expenditures or ADA per Pupil for MOE.	\$8,710,068	\$8,741,645
Average Daily Attendance (ADA) Submitted to KIDS web application on EOYA collection.	755.19	789.40
Expenditure Per Pupil		
Total General Education Expenditures ÷ ADA <u>May use higher of:</u> Total General Education Expenditures or Expenditure per Pupil for MOE.	\$11,534	\$11,074

For more information, contact:

Sara (Barnes) McCullah Assistant Director School Finance (785) 296-4972 <u>smccullah@ksde.org</u>



Kansas State Department of Education 900 S.W. Jackson Street, Suite 356 Topeka, Kansas 66612-1212

(785) 296-3201

www.ksde.org

ITI F

(Revised 9-29-2023)

Maintenance of Effort

2023-2024 LOCAL CONSOLIDATED PLAN

The following are the USD's general education expenditures for Title I Maintenance of Effort. 2020-2021 expenditures are from the 2021-2022 USD budget and 2021-2022 expenditures are from the 2022-2023 USD budget.

D0461 Neodesha	2020-2021 Actuals	2021-2022 Actuals
General Fund (06) <u>Excludes:</u> all federal revenue (except PL 874), reimbursements, 460 repair of buildings, 700 property/equipment, 3300 community services, 4300 architectural and engineering services, and transfers (except Special Reserve Fund).	\$4,507,329	\$3,899,286
Supplemental General Fund (08) <u>Excludes:</u> reimbursements, 460 repair of buildings, 700 property/equipment, 3300 community services, 4300 architectural & engineering services & transfers.	\$928,249	\$1,316,628
Adult Education Fund (10) <u>Excludes:</u> federal aid & 700 property/equipment.	\$0	\$0
Preschool-Aged At-Risk (4 Year Olds) Fund (11) Excludes: federal aid, reimbursements & 700 property/equipment.	\$84,621	\$80,735
At Risk (K-12) Fund (13) Excludes: federal aid, reimbursements & 700 property/equipment.	\$802,019	\$869,341
Bilingual Education Fund (14) <u>Excludes:</u> federal aid & 700 property/equipment.	\$3,567	\$5,000
Virtual Education Fund (15) Excludes: 700 property/equipment.	\$0	\$36,098
Driver Training Fund (18) <u>Excludes:</u> 700 property/equipment.	\$334	\$1,678
Extraordinary School Program Fund (22) Excludes 700 property/equipment.	\$0	\$0
Food Service Fund (24) <u>Excludes:</u> student receipts, adult receipts, federal aid & 700 property/equipment.	\$0	\$0





D0461 Neodesha	2020-2021 Actuals	2021-2022 Actuals
Professional Development Fund (26) Excludes: federal aid & 700 property/equipment.	\$32,359	\$27,598
Parent Education Program Fund (28) Excludes federal aid and 700 property/equipment.	\$6,400	\$6,400
Summer School Fund (29) <u>Excludes:</u> federal aid, 700 property/equipment & 3300 community services.	\$0	\$0
Special Education Fund (30) <u>Excludes:</u> federal aid, 700 property/equipment & 3300 community services.	\$1,012,564	\$1,136,527
Career & Technical Education Fund (34) <u>Excludes:</u> federal aid, 700 property/equipment & 3300 community services.	\$214,394	\$270,372
Special Liability Expense Fund (42)	\$0	\$0
KPERS Special Retirement Contribution Fund (51)	\$700,213	\$768,557
Contingency Reserve Fund (53) <u>Excludes:</u> 460 repair of buildings, 700 property/equipment, 3300 community services & all transfers.	\$0	\$0
Activity Fund (56) Excludes all reimbursements and 700 property/equipment.	\$131,400	\$208,856
Total General Education Expenditures Sum of Funds 06-56 <u>May use higher of</u> : Total General Education Expenditures or ADA per Pupil for MOE.	\$8,423,449	\$8,627,076
Average Daily Attendance (ADA) Submitted to KIDS web application on EOYA collection.	655.47	711.37
Expenditure Per Pupil		
Total General Education Expenditures ÷ ADA <u>May use higher of</u> : Total General Education Expenditures or Expenditure per Pupil for MOE.	\$12,851	\$12,127

For more information, contact:

Sara (Barnes) McCullah Assistant Director School Finance (785) 296-4972 <u>smccullah@ksde.org</u>



Kansas State Department of Education 900 S.W. Jackson Street, Suite 356 Topeka, Kansas 66612-1212

(785) 296-3201

www.ksde.org

ITI F

(Revised 9-29-2023)

Maintenance of Effort

2023-2024 LOCAL CONSOLIDATED PLAN

The following are the USD's general education expenditures for Title I Maintenance of Effort. 2020-2021 expenditures are from the 2021-2022 USD budget and 2021-2022 expenditures are from the 2022-2023 USD budget.

D0462 Central	2020-2021 Actuals	2021-2022 Actuals
General Fund (06) <u>Excludes:</u> all federal revenue (except PL 874), reimbursements, 460 repair of buildings, 700 property/equipment, 3300 community services, 4300 architectural and engineering services, and transfers (except Special Reserve Fund).	\$2,011,652	\$1,959,647
Supplemental General Fund (08) <u>Excludes:</u> reimbursements, 460 repair of buildings, 700 property/equipment, 3300 community services, 4300 architectural & engineering services & transfers.	\$569,259	\$656,900
Adult Education Fund (10) <u>Excludes:</u> federal aid & 700 property/equipment.	\$0	\$0
Preschool-Aged At-Risk (4 Year Olds) Fund (11) <u>Excludes:</u> federal aid, reimbursements & 700 property/equipment.	\$15,992	\$44,707
At Risk (K-12) Fund (13) <u>Excludes:</u> federal aid, reimbursements & 700 property/equipment.	\$347,701	\$420,891
Bilingual Education Fund (14) <u>Excludes:</u> federal aid & 700 property/equipment.	\$0	\$0
Virtual Education Fund (15) Excludes: 700 property/equipment.	\$0	\$700
Driver Training Fund (18) <u>Excludes:</u> 700 property/equipment.	\$9,225	\$6,190
Extraordinary School Program Fund (22) Excludes 700 property/equipment.	\$0	\$0
Food Service Fund (24) <u>Excludes:</u> student receipts, adult receipts, federal aid & 700 property/equipment.	\$0	\$3,742





D0462 Central	2020-2021 Actuals	2021-2022 Actuals
Professional Development Fund (26) Excludes: federal aid & 700 property/equipment.	\$4,310	\$1,368
Parent Education Program Fund (28) Excludes federal aid and 700 property/equipment.	\$0	\$0
Summer School Fund (29) <u>Excludes:</u> federal aid, 700 property/equipment & 3300 community services.	\$0	\$0
Special Education Fund (30) <u>Excludes:</u> federal aid, 700 property/equipment & 3300 community services.	\$531,259	\$559,206
Career & Technical Education Fund (34) <u>Excludes:</u> federal aid, 700 property/equipment & 3300 community services.	\$215,211	\$222,983
Special Liability Expense Fund (42)	\$0	\$0
KPERS Special Retirement Contribution Fund (51)	\$295,300	\$314,599
Contingency Reserve Fund (53) <u>Excludes:</u> 460 repair of buildings, 700 property/equipment, 3300 community services & all transfers.	\$46,609	\$0
Activity Fund (56) Excludes all reimbursements and 700 property/equipment.	\$0	\$20,821
Total General Education Expenditures Sum of Funds 06-56 <u>May use higher of</u> : Total General Education Expenditures or ADA per Pupil for MOE.	\$4,046,518	\$4,211,754
Average Daily Attendance (ADA) Submitted to KIDS web application on EOYA collection.	277.95	292.50
Expenditure Per Pupil		
Total General Education Expenditures ÷ ADA <u>May use higher of</u> : Total General Education Expenditures or Expenditure per Pupil for MOE.	\$14,558	\$14,399

For more information, contact:

Sara (Barnes) McCullah Assistant Director School Finance (785) 296-4972 <u>smccullah@ksde.org</u>



Kansas State Department of Education 900 S.W. Jackson Street, Suite 356 Topeka, Kansas 66612-1212

(785) 296-3201

www.ksde.org

Maintenance of Effort

2023-2024 LOCAL CONSOLIDATED PLAN

The following are the USD's general education expenditures for Title I Maintenance of Effort. 2020-2021 expenditures are from the 2021-2022 USD budget and 2021-2022 expenditures are from the 2022-2023 USD budget.

D0463 Udall	2020-2021 Actuals	2021-2022 Actuals
General Fund (06) <u>Excludes:</u> all federal revenue (except PL 874), reimbursements, 460 repair of buildings, 700 property/equipment, 3300 community services, 4300 architectural and engineering services, and transfers (except Special Reserve Fund).	\$1,904,112	\$2,179,357
Supplemental General Fund (08) <u>Excludes:</u> reimbursements, 460 repair of buildings, 700 property/equipment, 3300 community services, 4300 architectural & engineering services & transfers.	\$853,789	\$720,223
Adult Education Fund (10) <u>Excludes:</u> federal aid & 700 property/equipment.	\$0	\$0
Preschool-Aged At-Risk (4 Year Olds) Fund (11) <u>Excludes:</u> federal aid, reimbursements & 700 property/equipment.	\$2,325	\$2,039
At Risk (K-12) Fund (13) <u>Excludes:</u> federal aid, reimbursements & 700 property/equipment.	\$256,287	\$315,598
Bilingual Education Fund (14) <u>Excludes:</u> federal aid & 700 property/equipment.	\$0	\$0
Virtual Education Fund (15) Excludes: 700 property/equipment.	\$0	\$0
Driver Training Fund (18) <u>Excludes:</u> 700 property/equipment.	\$4,022	\$3,653
Extraordinary School Program Fund (22) Excludes 700 property/equipment.	\$0	\$0
Food Service Fund (24) <u>Excludes:</u> student receipts, adult receipts, federal aid & 700 property/equipment.	\$0	\$0





D0463 Udall	2020-2021 Actuals	2021-2022 Actuals
Professional Development Fund (26) <u>Excludes:</u> federal aid & 700 property/equipment.	\$26,720	\$15,000
Parent Education Program Fund (28) Excludes federal aid and 700 property/equipment.	\$0	\$0
Summer School Fund (29) <u>Excludes:</u> federal aid, 700 property/equipment & 3300 community services.	\$0	\$0
Special Education Fund (30) <u>Excludes:</u> federal aid, 700 property/equipment & 3300 community services.	\$584,215	\$592,330
Career & Technical Education Fund (34) <u>Excludes:</u> federal aid, 700 property/equipment & 3300 community services.	\$209,641	\$236,165
Special Liability Expense Fund (42)	\$0	\$0
KPERS Special Retirement Contribution Fund (51)	\$341,589	\$363,087
Contingency Reserve Fund (53) <u>Excludes:</u> 460 repair of buildings, 700 property/equipment, 3300 community services & all transfers.	\$11,621	\$0
Activity Fund (56) Excludes all reimbursements and 700 property/equipment.	\$21,558	\$22,000
Total General Education Expenditures Sum of Funds 06-56 <u>May use higher of</u> : Total General Education Expenditures or ADA per Pupil for MOE.	\$4,215,879	\$4,449,452
Average Daily Attendance (ADA) Submitted to KIDS web application on EOYA collection.	337.53	307.36
Expenditure Per Pupil		
Total General Education Expenditures ÷ ADA <u>May use higher of</u> : Total General Education Expenditures or Expenditure per Pupil for MOE.	\$12,490	\$14,476

For more information, contact:

Sara (Barnes) McCullah Assistant Director School Finance (785) 296-4972 <u>smccullah@ksde.org</u>



Kansas State Department of Education 900 S.W. Jackson Street, Suite 356 Topeka, Kansas 66612-1212

(785) 296-3201

www.ksde.org

ITI F

(Revised 9-29-2023)

Maintenance of Effort

2023-2024 LOCAL CONSOLIDATED PLAN

The following are the USD's general education expenditures for Title I Maintenance of Effort. 2020-2021 expenditures are from the 2021-2022 USD budget and 2021-2022 expenditures are from the 2022-2023 USD budget.

D0464 Tonganoxie	2020-2021 Actuals	2021-2022 Actuals
General Fund (06) <u>Excludes:</u> all federal revenue (except PL 874), reimbursements, 460 repair of buildings, 700 property/equipment, 3300 community services, 4300 architectural and engineering services, and transfers (except Special Reserve Fund).	\$7,899,557	\$7,768,744
Supplemental General Fund (08) <u>Excludes:</u> reimbursements, 460 repair of buildings, 700 property/equipment, 3300 community services, 4300 architectural & engineering services & transfers.	\$3,532,186	\$3,943,551
Adult Education Fund (10) <u>Excludes:</u> federal aid & 700 property/equipment.	\$0	\$0
Preschool-Aged At-Risk (4 Year Olds) Fund (11) Excludes: federal aid, reimbursements & 700 property/equipment.	\$74,731	\$85,189
At Risk (K-12) Fund (13) <u>Excludes:</u> federal aid, reimbursements & 700 property/equipment.	\$850,762	\$702,422
Bilingual Education Fund (14) <u>Excludes:</u> federal aid & 700 property/equipment.	\$57,315	\$58,559
Virtual Education Fund (15) Excludes: 700 property/equipment.	\$0	\$84,417
Driver Training Fund (18) <u>Excludes:</u> 700 property/equipment.	\$13,483	\$15,166
Extraordinary School Program Fund (22) Excludes 700 property/equipment.	\$0	\$0
Food Service Fund (24) <u>Excludes:</u> student receipts, adult receipts, federal aid & 700 property/equipment.	\$0	\$0





D0464 Tonganoxie	2020-2021 Actuals	2021-2022 Actuals
Professional Development Fund (26) Excludes: federal aid & 700 property/equipment.	\$34,106	\$78,074
Parent Education Program Fund (28) Excludes federal aid and 700 property/equipment.	\$28,500	\$28,500
Summer School Fund (29) <u>Excludes:</u> federal aid, 700 property/equipment & 3300 community services.	\$0	\$0
Special Education Fund (30) <u>Excludes:</u> federal aid, 700 property/equipment & 3300 community services.	\$3,276,884	\$3,192,111
Career & Technical Education Fund (34) <u>Excludes:</u> federal aid, 700 property/equipment & 3300 community services.	\$326,756	\$314,601
Special Liability Expense Fund (42)	\$0	\$0
KPERS Special Retirement Contribution Fund (51)	\$1,633,761	\$1,723,551
Contingency Reserve Fund (53) <u>Excludes:</u> 460 repair of buildings, 700 property/equipment, 3300 community services & all transfers.	\$0	\$20,261
Activity Fund (56) Excludes all reimbursements and 700 property/equipment.	\$483,540	\$660,058
Total General Education Expenditures Sum of Funds 06-56 <u>May use higher of</u> : Total General Education Expenditures or ADA per Pupil for MOE.	\$18,211,581	\$18,675,204
Average Daily Attendance (ADA) Submitted to KIDS web application on EOYA collection.	1,818.14	1,851.72
Expenditure Per Pupil Total General Education Expenditures ÷ ADA <u>May use higher of</u> : Total General Education Expenditures or Expenditure per Pupil for MOE.	\$10,017	\$10,085

For more information, contact:

Sara (Barnes) McCullah Assistant Director School Finance (785) 296-4972 <u>smccullah@ksde.org</u>



Kansas State Department of Education 900 S.W. Jackson Street, Suite 356 Topeka, Kansas 66612-1212

(785) 296-3201

www.ksde.org

ITI F

(Revised 9-29-2023)

Maintenance of Effort

2023-2024 LOCAL CONSOLIDATED PLAN

The following are the USD's general education expenditures for Title I Maintenance of Effort. 2020-2021 expenditures are from the 2021-2022 USD budget and 2021-2022 expenditures are from the 2022-2023 USD budget.

D0465 Winfield	2020-2021 Actuals	2021-2022 Actuals
General Fund (06) <u>Excludes:</u> all federal revenue (except PL 874), reimbursements, 460 repair of buildings, 700 property/equipment, 3300 community services, 4300 architectural and engineering services, and transfers (except Special Reserve Fund).	\$13,043,084	\$11,298,353
Supplemental General Fund (08) <u>Excludes:</u> reimbursements, 460 repair of buildings, 700 property/equipment, 3300 community services, 4300 architectural & engineering services & transfers.	\$674,615	\$2,711,191
Adult Education Fund (10) <u>Excludes:</u> federal aid & 700 property/equipment.	\$0	\$0
Preschool-Aged At-Risk (4 Year Olds) Fund (11) <u>Excludes:</u> federal aid, reimbursements & 700 property/equipment.	\$150,043	\$134,282
At Risk (K-12) Fund (13) <u>Excludes:</u> federal aid, reimbursements & 700 property/equipment.	\$2,527,184	\$3,754,614
Bilingual Education Fund (14) <u>Excludes:</u> federal aid & 700 property/equipment.	\$47,248	\$39,268
Virtual Education Fund (15) Excludes: 700 property/equipment.	\$0	\$153,359
Driver Training Fund (18) <u>Excludes:</u> 700 property/equipment.	\$9,436	\$18,812
Extraordinary School Program Fund (22) Excludes 700 property/equipment.	\$0	\$0
Food Service Fund (24) <u>Excludes:</u> student receipts, adult receipts, federal aid & 700 property/equipment.	\$0	\$0





D0465 Winfield	2020-2021 Actuals	2021-2022 Actuals
Professional Development Fund (26) Excludes: federal aid & 700 property/equipment.	\$84,505	\$116,113
Parent Education Program Fund (28) Excludes federal aid and 700 property/equipment.	\$152,580	\$158,416
Summer School Fund (29) <u>Excludes:</u> federal aid, 700 property/equipment & 3300 community services.	\$0	\$0
Special Education Fund (30) <u>Excludes:</u> federal aid, 700 property/equipment & 3300 community services.	\$3,938,351	\$3,679,875
Career & Technical Education Fund (34) <u>Excludes:</u> federal aid, 700 property/equipment & 3300 community services.	\$309,393	\$309,810
Special Liability Expense Fund (42)	\$0	\$0
KPERS Special Retirement Contribution Fund (51)	\$3,034,657	\$3,407,506
Contingency Reserve Fund (53) <u>Excludes:</u> 460 repair of buildings, 700 property/equipment, 3300 community services & all transfers.	\$0	\$216,226
Activity Fund (56) Excludes all reimbursements and 700 property/equipment.	\$64,822	\$113,077
Total General Education Expenditures Sum of Funds 06-56 <u>May use higher of</u> : Total General Education Expenditures or ADA per Pupil for MOE.	\$24,035,918	\$26,110,902
Average Daily Attendance (ADA) Submitted to KIDS web application on EOYA collection.	1,944.88	1,884.50
Expenditure Per Pupil		
Total General Education Expenditures ÷ ADA <u>May use higher of:</u> Total General Education Expenditures or Expenditure per Pupil for MOE.	\$12,359	\$13,856

For more information, contact:

Sara (Barnes) McCullah Assistant Director School Finance (785) 296-4972 <u>smccullah@ksde.org</u>



Kansas State Department of Education 900 S.W. Jackson Street, Suite 356 Topeka, Kansas 66612-1212

(785) 296-3201

www.ksde.org

ITI F

(Revised 9-29-2023)


Maintenance of Effort

2023-2024 LOCAL CONSOLIDATED PLAN

The following are the USD's general education expenditures for Title I Maintenance of Effort. 2020-2021 expenditures are from the 2021-2022 USD budget and 2021-2022 expenditures are from the 2022-2023 USD budget.

D0466 Scott County	2020-2021 Actuals	2021-2022 Actuals
General Fund (06) <u>Excludes:</u> all federal revenue (except PL 874), reimbursements, 460 repair of buildings, 700 property/equipment, 3300 community services, 4300 architectural and engineering services, and transfers (except Special Reserve Fund).	\$5,406,467	\$5,484,077
Supplemental General Fund (08) <u>Excludes:</u> reimbursements, 460 repair of buildings, 700 property/equipment, 3300 community services, 4300 architectural & engineering services & transfers.	\$1,689,388	\$1,688,513
Adult Education Fund (10) Excludes: federal aid & 700 property/equipment.	\$0	\$0
Preschool-Aged At-Risk (4 Year Olds) Fund (11) <u>Excludes:</u> federal aid, reimbursements & 700 property/equipment.	\$99,596	\$104,816
At Risk (K-12) Fund (13) <u>Excludes:</u> federal aid, reimbursements & 700 property/equipment.	\$838,800	\$1,032,716
Bilingual Education Fund (14) <u>Excludes:</u> federal aid & 700 property/equipment.	\$181,747	\$200,000
Virtual Education Fund (15) Excludes: 700 property/equipment.	\$112,700	\$48,275
Driver Training Fund (18) <u>Excludes:</u> 700 property/equipment.	\$9,493	\$9,990
Extraordinary School Program Fund (22) Excludes 700 property/equipment.	\$0	\$0
Food Service Fund (24) <u>Excludes:</u> student receipts, adult receipts, federal aid & 700 property/equipment.	\$0	\$0





D0466 Scott County	2020-2021 Actuals	2021-2022 Actuals
Professional Development Fund (26) Excludes: federal aid & 700 property/equipment.	\$38,650	\$44,955
Parent Education Program Fund (28) Excludes federal aid and 700 property/equipment.	\$75,000	\$75,000
Summer School Fund (29) <u>Excludes:</u> federal aid, 700 property/equipment & 3300 community services.	\$0	\$0
Special Education Fund (30) <u>Excludes:</u> federal aid, 700 property/equipment & 3300 community services.	\$964,272	\$942,370
Career & Technical Education Fund (34) <u>Excludes:</u> federal aid, 700 property/equipment & 3300 community services.	\$245,645	\$223,708
Special Liability Expense Fund (42)	\$0	\$0
KPERS Special Retirement Contribution Fund (51)	\$853,740	\$903,320
Contingency Reserve Fund (53) <u>Excludes:</u> 460 repair of buildings, 700 property/equipment, 3300 community services & all transfers.	\$9,132	\$0
Activity Fund (56) Excludes all reimbursements and 700 property/equipment.	\$48,132	\$30,958
Total General Education Expenditures Sum of Funds 06-56 <u>May use higher of:</u> Total General Education Expenditures or ADA per Pupil for MOE.	\$10,572,762	\$10,788,698
Average Daily Attendance (ADA) Submitted to KIDS web application on EOYA collection.	963.01	917.29
Expenditure Per Pupil		
Total General Education Expenditures ÷ ADA <u>May use higher of:</u> Total General Education Expenditures or Expenditure per Pupil for MOE.	\$10,979	\$11,761

For more information, contact:

Sara (Barnes) McCullah Assistant Director School Finance (785) 296-4972 smccullah@ksde.org



Kansas State Department of Education 900 S.W. Jackson Street, Suite 356 Topeka, Kansas 66612-1212

(785) 296-3201

www.ksde.org

ITI F

(Revised 9-29-2023)

Maintenance of Effort

2023-2024 LOCAL CONSOLIDATED PLAN

The following are the USD's general education expenditures for Title I Maintenance of Effort. 2020-2021 expenditures are from the 2021-2022 USD budget and 2021-2022 expenditures are from the 2022-2023 USD budget.

D0467 Leoti	2020-2021 Actuals	2021-2022 Actuals
General Fund (06) <u>Excludes:</u> all federal revenue (except PL 874), reimbursements, 460 repair of buildings, 700 property/equipment, 3300 community services, 4300 architectural and engineering services, and transfers (except Special Reserve Fund).	\$2,739,343	\$2,515,049
Supplemental General Fund (08) <u>Excludes:</u> reimbursements, 460 repair of buildings, 700 property/equipment, 3300 community services, 4300 architectural & engineering services & transfers.	\$692,681	\$734,193
Adult Education Fund (10) Excludes: federal aid & 700 property/equipment.	\$0	\$0
Preschool-Aged At-Risk (4 Year Olds) Fund (11) <u>Excludes:</u> federal aid, reimbursements & 700 property/equipment.	\$68,642	\$61,481
At Risk (K-12) Fund (13) <u>Excludes:</u> federal aid, reimbursements & 700 property/equipment.	\$311,489	\$389,802
Bilingual Education Fund (14) <u>Excludes:</u> federal aid & 700 property/equipment.	\$131,981	\$82,604
Virtual Education Fund (15) Excludes: 700 property/equipment.	\$0	\$0
Driver Training Fund (18) <u>Excludes:</u> 700 property/equipment.	\$6,844	\$7,111
Extraordinary School Program Fund (22) Excludes 700 property/equipment.	\$0	\$0
Food Service Fund (24) <u>Excludes:</u> student receipts, adult receipts, federal aid & 700 property/equipment.	\$0	\$0





D0467 Leoti	2020-2021 Actuals	2021-2022 Actuals
Professional Development Fund (26) Excludes: federal aid & 700 property/equipment.	\$1,704	\$1,911
Parent Education Program Fund (28) Excludes federal aid and 700 property/equipment.	\$0	\$0
Summer School Fund (29) <u>Excludes:</u> federal aid, 700 property/equipment & 3300 community services.	\$0	\$0
Special Education Fund (30) <u>Excludes:</u> federal aid, 700 property/equipment & 3300 community services.	\$405,903	\$386,500
Career & Technical Education Fund (34) <u>Excludes:</u> federal aid, 700 property/equipment & 3300 community services.	\$131,747	\$106,478
Special Liability Expense Fund (42)	\$0	\$0
KPERS Special Retirement Contribution Fund (51)	\$410,288	\$424,930
Contingency Reserve Fund (53) <u>Excludes:</u> 460 repair of buildings, 700 property/equipment, 3300 community services & all transfers.	\$0	\$0
Activity Fund (56) Excludes all reimbursements and 700 property/equipment.	\$44,617	\$48,441
Total General Education Expenditures Sum of Funds 06-56 <u>May use higher of</u> : Total General Education Expenditures or ADA per Pupil for MOE.	\$4,945,239	\$4,758,500
Average Daily Attendance (ADA) Submitted to KIDS web application on EOYA collection.	356.98	350.84
Expenditure Per Pupil		
Total General Education Expenditures ÷ ADA <u>May use higher of</u> : Total General Education Expenditures or Expenditure per Pupil for MOE.	\$13,853	\$13,563

For more information, contact:

Sara (Barnes) McCullah Assistant Director School Finance (785) 296-4972 <u>smccullah@ksde.org</u>



Kansas State Department of Education 900 S.W. Jackson Street, Suite 356 Topeka, Kansas 66612-1212

(785) 296-3201

www.ksde.org

ITI F

(Revised 9-29-2023)

Maintenance of Effort

2023-2024 LOCAL CONSOLIDATED PLAN

The following are the USD's general education expenditures for Title I Maintenance of Effort. 2020-2021 expenditures are from the 2021-2022 USD budget and 2021-2022 expenditures are from the 2022-2023 USD budget.

D0468 Healy Public Schools	2020-2021 Actuals	2021-2022 Actuals
General Fund (06) <u>Excludes:</u> all federal revenue (except PL 874), reimbursements, 460 repair of buildings, 700 property/equipment, 3300 community services, 4300 architectural and engineering services, and transfers (except Special Reserve Fund).	\$406,523	\$311,625
Supplemental General Fund (08) <u>Excludes:</u> reimbursements, 460 repair of buildings, 700 property/equipment, 3300 community services, 4300 architectural & engineering services & transfers.	\$157,845	\$139,115
Adult Education Fund (10) <u>Excludes:</u> federal aid & 700 property/equipment.	\$0	\$0
Preschool-Aged At-Risk (4 Year Olds) Fund (11) <u>Excludes:</u> federal aid, reimbursements & 700 property/equipment.	\$0	\$0
At Risk (K-12) Fund (13) <u>Excludes:</u> federal aid, reimbursements & 700 property/equipment.	\$114,228	\$170,665
Bilingual Education Fund (14) <u>Excludes:</u> federal aid & 700 property/equipment.	\$7,375	\$13,853
Virtual Education Fund (15) <u>Excludes:</u> 700 property/equipment.	\$0	\$0
Driver Training Fund (18) <u>Excludes:</u> 700 property/equipment.	\$3,000	\$0
Extraordinary School Program Fund (22) Excludes 700 property/equipment.	\$0	\$0
Food Service Fund (24) <u>Excludes:</u> student receipts, adult receipts, federal aid & 700 property/equipment.	\$13,492	\$22,294





D0468 Healy Public Schools	2020-2021 Actuals	2021-2022 Actuals
Professional Development Fund (26) Excludes: federal aid & 700 property/equipment.	\$10,850	\$800
Parent Education Program Fund (28) Excludes federal aid and 700 property/equipment.	\$0	\$0
Summer School Fund (29) <u>Excludes:</u> federal aid, 700 property/equipment & 3300 community services.	\$0	\$0
Special Education Fund (30) <u>Excludes:</u> federal aid, 700 property/equipment & 3300 community services.	\$155,778	\$154,491
Career & Technical Education Fund (34) <u>Excludes:</u> federal aid, 700 property/equipment & 3300 community services.	\$14,864	\$0
Special Liability Expense Fund (42)	\$0	\$0
KPERS Special Retirement Contribution Fund (51)	\$80,137	\$84,572
Contingency Reserve Fund (53) <u>Excludes:</u> 460 repair of buildings, 700 property/equipment, 3300 community services & all transfers.	\$25,166	\$0
Activity Fund (56) Excludes all reimbursements and 700 property/equipment.	\$7,455	\$11,493
Total General Education Expenditures Sum of Funds 06-56 <u>May use higher of</u> : Total General Education Expenditures or ADA per Pupil for MOE.	\$996,713	\$908,908
Average Daily Attendance (ADA) Submitted to KIDS web application on EOYA collection.	55.18	51.75
Expenditure Per Pupil		
Total General Education Expenditures ÷ ADA <u>May use higher of</u> : Total General Education Expenditures or Expenditure per Pupil for MOE.	\$18,063	\$17,563

For more information, contact:

Sara (Barnes) McCullah Assistant Director School Finance (785) 296-4972 <u>smccullah@ksde.org</u>



Kansas State Department of Education 900 S.W. Jackson Street, Suite 356 Topeka, Kansas 66612-1212

(785) 296-3201

www.ksde.org

ITI F

(Revised 9-29-2023)

Maintenance of Effort

2023-2024 LOCAL CONSOLIDATED PLAN

The following are the USD's general education expenditures for Title I Maintenance of Effort. 2020-2021 expenditures are from the 2021-2022 USD budget and 2021-2022 expenditures are from the 2022-2023 USD budget.

D0469 Lansing	2020-2021 Actuals	2021-2022 Actuals
General Fund (06) <u>Excludes:</u> all federal revenue (except PL 874), reimbursements, 460 repair of buildings, 700 property/equipment, 3300 community services, 4300 architectural and engineering services, and transfers (except Special Reserve Fund).	\$11,168,458	\$12,114,911
Supplemental General Fund (08) <u>Excludes:</u> reimbursements, 460 repair of buildings, 700 property/equipment, 3300 community services, 4300 architectural & engineering services & transfers.	\$3,447,335	\$3,581,222
Adult Education Fund (10) <u>Excludes:</u> federal aid & 700 property/equipment.	\$0	\$0
Preschool-Aged At-Risk (4 Year Olds) Fund (11) <u>Excludes:</u> federal aid, reimbursements & 700 property/equipment.	\$113,554	\$125,178
At Risk (K-12) Fund (13) <u>Excludes:</u> federal aid, reimbursements & 700 property/equipment.	\$1,840,833	\$1,938,798
Bilingual Education Fund (14) <u>Excludes:</u> federal aid & 700 property/equipment.	\$86,497	\$81,675
Virtual Education Fund (15) Excludes: 700 property/equipment.	\$0	\$134,013
Driver Training Fund (18) <u>Excludes:</u> 700 property/equipment.	\$1,315	\$13,186
Extraordinary School Program Fund (22) Excludes 700 property/equipment.	\$0	\$0
Food Service Fund (24) <u>Excludes:</u> student receipts, adult receipts, federal aid & 700 property/equipment.	\$48,724	\$0





D0469 Lansing	2020-2021 Actuals	2021-2022 Actuals
Professional Development Fund (26) Excludes: federal aid & 700 property/equipment.	\$20,361	\$36,621
Parent Education Program Fund (28) Excludes federal aid and 700 property/equipment.	\$122,905	\$128,299
Summer School Fund (29) <u>Excludes:</u> federal aid, 700 property/equipment & 3300 community services.	\$0	\$0
Special Education Fund (30) <u>Excludes:</u> federal aid, 700 property/equipment & 3300 community services.	\$5,772,642	\$5,343,895
Career & Technical Education Fund (34) <u>Excludes:</u> federal aid, 700 property/equipment & 3300 community services.	\$432,546	\$402,570
Special Liability Expense Fund (42)	\$0	\$0
KPERS Special Retirement Contribution Fund (51)	\$2,587,480	\$2,664,570
Contingency Reserve Fund (53) <u>Excludes:</u> 460 repair of buildings, 700 property/equipment, 3300 community services & all transfers.	\$0	\$0
Activity Fund (56) Excludes all reimbursements and 700 property/equipment.	\$657,436	\$15,995
Total General Education Expenditures Sum of Funds 06-56 <u>May use higher of</u> : Total General Education Expenditures or ADA per Pupil for MOE.	\$26,300,086	\$26,580,933
Average Daily Attendance (ADA) Submitted to KIDS web application on EOYA collection.	2,193.49	2,316.22
Expenditure Per Pupil		
Total General Education Expenditures ÷ ADA <u>May use higher of</u> : Total General Education Expenditures or Expenditure per Pupil for MOE.	\$11,990	\$11,476

For more information, contact:

Sara (Barnes) McCullah Assistant Director School Finance (785) 296-4972 <u>smccullah@ksde.org</u>



Kansas State Department of Education 900 S.W. Jackson Street, Suite 356 Topeka, Kansas 66612-1212

(785) 296-3201

www.ksde.org

ITI F

(Revised 9-29-2023)

Maintenance of Effort

2023-2024 LOCAL CONSOLIDATED PLAN

The following are the USD's general education expenditures for Title I Maintenance of Effort. 2020-2021 expenditures are from the 2021-2022 USD budget and 2021-2022 expenditures are from the 2022-2023 USD budget.

D0470 Arkansas City	2020-2021 Actuals	2021-2022 Actuals
General Fund (06) <u>Excludes:</u> all federal revenue (except PL 874), reimbursements, 460 repair of buildings, 700 property/equipment, 3300 community services, 4300 architectural and engineering services, and transfers (except Special Reserve Fund).	\$15,838,878	\$14,990,409
Supplemental General Fund (08) <u>Excludes:</u> reimbursements, 460 repair of buildings, 700 property/equipment, 3300 community services, 4300 architectural & engineering services & transfers.	\$2,809,902	\$3,105,839
Adult Education Fund (10) Excludes: federal aid & 700 property/equipment.	\$0	\$0
Preschool-Aged At-Risk (4 Year Olds) Fund (11) <u>Excludes:</u> federal aid, reimbursements & 700 property/equipment.	\$192,370	\$190,694
At Risk (K-12) Fund (13) <u>Excludes:</u> federal aid, reimbursements & 700 property/equipment.	\$4,186,770	\$5,296,147
Bilingual Education Fund (14) <u>Excludes:</u> federal aid & 700 property/equipment.	\$223,450	\$215,376
Virtual Education Fund (15) Excludes: 700 property/equipment.	\$0	\$114,283
Driver Training Fund (18) <u>Excludes:</u> 700 property/equipment.	\$5,151	\$12,809
Extraordinary School Program Fund (22) Excludes 700 property/equipment.	\$0	\$0
Food Service Fund (24) <u>Excludes:</u> student receipts, adult receipts, federal aid & 700 property/equipment.	\$0	\$0





Maintenance of Effort

2023-2024 LOCAL CONSOLIDATED PLAN

D0470 Arkansas City	2020-2021 Actuals	2021-2022 Actuals
Professional Development Fund (26) Excludes: federal aid & 700 property/equipment.	\$5,568	\$15,235
Parent Education Program Fund (28) Excludes federal aid and 700 property/equipment.	\$0	\$0
Summer School Fund (29) <u>Excludes:</u> federal aid, 700 property/equipment & 3300 community services.	\$3,948	\$12,714
Special Education Fund (30) <u>Excludes:</u> federal aid, 700 property/equipment & 3300 community services.	\$4,795,677	\$5,029,172
Career & Technical Education Fund (34) <u>Excludes:</u> federal aid, 700 property/equipment & 3300 community services.	\$566,394	\$667,576
Special Liability Expense Fund (42)	\$0	\$0
KPERS Special Retirement Contribution Fund (51)	\$2,731,110	\$2,888,409
Contingency Reserve Fund (53) <u>Excludes:</u> 460 repair of buildings, 700 property/equipment, 3300 community services & all transfers.	\$0	\$0
Activity Fund (56) Excludes all reimbursements and 700 property/equipment.	\$30,248	\$31,943
Total General Education Expenditures Sum of Funds 06-56 <u>May use higher of</u> : Total General Education Expenditures or ADA per Pupil for MOE.	\$31,389,466	\$32,570,606
Average Daily Attendance (ADA) Submitted to KIDS web application on EOYA collection.	2,268.93	2,393.64
Expenditure Per Pupil		
Total General Education Expenditures ÷ ADA <u>May use higher of:</u> Total General Education Expenditures or Expenditure per Pupil for MOE.	\$13,834	\$13,607

For more information, contact:

Sara (Barnes) McCullah Assistant Director School Finance (785) 296-4972 smccullah@ksde.org



Kansas State Department of Education 900 S.W. Jackson Street, Suite 356 Topeka, Kansas 66612-1212

(785) 296-3201

www.ksde.org

Maintenance of Effort

2023-2024 LOCAL CONSOLIDATED PLAN

The following are the USD's general education expenditures for Title I Maintenance of Effort. 2020-2021 expenditures are from the 2021-2022 USD budget and 2021-2022 expenditures are from the 2022-2023 USD budget.

D0471 Dexter	2020-2021 Actuals	2021-2022 Actuals
General Fund (06) <u>Excludes:</u> all federal revenue (except PL 874), reimbursements, 460 repair of buildings, 700 property/equipment, 3300 community services, 4300 architectural and engineering services, and transfers (except Special Reserve Fund).	\$1,160,977	\$1,349,650
Supplemental General Fund (08) <u>Excludes:</u> reimbursements, 460 repair of buildings, 700 property/equipment, 3300 community services, 4300 architectural & engineering services & transfers.	\$350,026	\$432,878
Adult Education Fund (10) <u>Excludes:</u> federal aid & 700 property/equipment.	\$0	\$0
Preschool-Aged At-Risk (4 Year Olds) Fund (11) <u>Excludes:</u> federal aid, reimbursements & 700 property/equipment.	\$0	\$0
At Risk (K-12) Fund (13) <u>Excludes:</u> federal aid, reimbursements & 700 property/equipment.	\$450,757	\$465,301
Bilingual Education Fund (14) <u>Excludes:</u> federal aid & 700 property/equipment.	\$0	\$0
Virtual Education Fund (15) Excludes: 700 property/equipment.	\$0	\$0
Driver Training Fund (18) <u>Excludes:</u> 700 property/equipment.	\$3,927	\$3,876
Extraordinary School Program Fund (22) Excludes 700 property/equipment.	\$0	\$0
Food Service Fund (24) <u>Excludes:</u> student receipts, adult receipts, federal aid & 700 property/equipment.	\$0	\$0





D0471 Dexter	2020-2021 Actuals	2021-2022 Actuals
Professional Development Fund (26) Excludes: federal aid & 700 property/equipment.	\$490	\$1,067
Parent Education Program Fund (28) Excludes federal aid and 700 property/equipment.	\$0	\$0
Summer School Fund (29) <u>Excludes:</u> federal aid, 700 property/equipment & 3300 community services.	\$0	\$0
Special Education Fund (30) <u>Excludes:</u> federal aid, 700 property/equipment & 3300 community services.	\$349,870	\$456,653
Career & Technical Education Fund (34) <u>Excludes:</u> federal aid, 700 property/equipment & 3300 community services.	\$1,386	\$28,000
Special Liability Expense Fund (42)	\$0	\$0
KPERS Special Retirement Contribution Fund (51)	\$220,609	\$246,393
Contingency Reserve Fund (53) <u>Excludes:</u> 460 repair of buildings, 700 property/equipment, 3300 community services & all transfers.	\$0	\$0
Activity Fund (56) Excludes all reimbursements and 700 property/equipment.	\$38,742	\$59,846
Total General Education Expenditures Sum of Funds 06-56 <u>May use higher of</u> : Total General Education Expenditures or ADA per Pupil for MOE.	\$2,576,784	\$3,043,664
Average Daily Attendance (ADA) Submitted to KIDS web application on EOYA collection.	244.20	262.39
Expenditure Per Pupil		
Total General Education Expenditures ÷ ADA <u>May use higher of</u> : Total General Education Expenditures or Expenditure per Pupil for MOE.	\$10,552	\$11,600

For more information, contact:

Sara (Barnes) McCullah Assistant Director School Finance (785) 296-4972 <u>smccullah@ksde.org</u>



Kansas State Department of Education 900 S.W. Jackson Street, Suite 356 Topeka, Kansas 66612-1212

(785) 296-3201

www.ksde.org

ITI F

(Revised 9-29-2023)

Maintenance of Effort

2023-2024 LOCAL CONSOLIDATED PLAN

The following are the USD's general education expenditures for Title I Maintenance of Effort. 2020-2021 expenditures are from the 2021-2022 USD budget and 2021-2022 expenditures are from the 2022-2023 USD budget.

D0473 Chapman	2020-2021 Actuals	2021-2022 Actuals
General Fund (06) <u>Excludes:</u> all federal revenue (except PL 874), reimbursements, 460 repair of buildings, 700 property/equipment, 3300 community services, 4300 architectural and engineering services, and transfers (except Special Reserve Fund).	\$6,098,547	\$6,165,660
Supplemental General Fund (08) <u>Excludes:</u> reimbursements, 460 repair of buildings, 700 property/equipment, 3300 community services, 4300 architectural & engineering services & transfers.	\$1,733,470	\$1,766,369
Adult Education Fund (10) <u>Excludes:</u> federal aid & 700 property/equipment.	\$0	\$0
Preschool-Aged At-Risk (4 Year Olds) Fund (11) <u>Excludes:</u> federal aid, reimbursements & 700 property/equipment.	\$0	\$0
At Risk (K-12) Fund (13) <u>Excludes:</u> federal aid, reimbursements & 700 property/equipment.	\$863,496	\$953,019
Bilingual Education Fund (14) <u>Excludes:</u> federal aid & 700 property/equipment.	\$1,395	\$1,234
Virtual Education Fund (15) <u>Excludes:</u> 700 property/equipment.	\$0	\$0
Driver Training Fund (18) <u>Excludes:</u> 700 property/equipment.	\$30,320	\$2,984
Extraordinary School Program Fund (22) Excludes 700 property/equipment.	\$0	\$0
Food Service Fund (24) <u>Excludes:</u> student receipts, adult receipts, federal aid & 700 property/equipment.	\$0	\$0





D0473 Chapman	2020-2021 Actuals	2021-2022 Actuals
Professional Development Fund (26) Excludes: federal aid & 700 property/equipment.	\$7,948	\$41,355
Parent Education Program Fund (28) Excludes federal aid and 700 property/equipment.	\$51,542	\$47,339
Summer School Fund (29) <u>Excludes:</u> federal aid, 700 property/equipment & 3300 community services.	\$0	\$0
Special Education Fund (30) <u>Excludes:</u> federal aid, 700 property/equipment & 3300 community services.	\$1,997,758	\$2,011,284
Career & Technical Education Fund (34) <u>Excludes:</u> federal aid, 700 property/equipment & 3300 community services.	\$358,097	\$416,660
Special Liability Expense Fund (42)	\$0	\$0
KPERS Special Retirement Contribution Fund (51)	\$949,166	\$1,013,955
Contingency Reserve Fund (53) <u>Excludes:</u> 460 repair of buildings, 700 property/equipment, 3300 community services & all transfers.	\$0	\$0
Activity Fund (56) Excludes all reimbursements and 700 property/equipment.	\$0	\$580
Total General Education Expenditures Sum of Funds 06-56 <u>May use higher of</u> : Total General Education Expenditures or ADA per Pupil for MOE.	\$12,091,739	\$12,420,439
Average Daily Attendance (ADA) Submitted to KIDS web application on EOYA collection.	907.04	995.55
Expenditure Per Pupil		
Total General Education Expenditures ÷ ADA <u>May use higher of</u> : Total General Education Expenditures or Expenditure per Pupil for MOE.	\$13,331	\$12,476

For more information, contact:

Sara (Barnes) McCullah Assistant Director School Finance (785) 296-4972 <u>smccullah@ksde.org</u>



Kansas State Department of Education 900 S.W. Jackson Street, Suite 356 Topeka, Kansas 66612-1212

(785) 296-3201

www.ksde.org

ITI F

(Revised 9-29-2023)

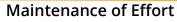
Maintenance of Effort

2023-2024 LOCAL CONSOLIDATED PLAN

The following are the USD's general education expenditures for Title I Maintenance of Effort. 2020-2021 expenditures are from the 2021-2022 USD budget and 2021-2022 expenditures are from the 2022-2023 USD budget.

D0474 Haviland	2020-2021 Actuals	2021-2022 Actuals
General Fund (06) <u>Excludes:</u> all federal revenue (except PL 874), reimbursements, 460 repair of buildings, 700 property/equipment, 3300 community services, 4300 architectural and engineering services, and transfers (except Special Reserve Fund).	\$1,003,890	\$1,033,637
Supplemental General Fund (08) <u>Excludes:</u> reimbursements, 460 repair of buildings, 700 property/equipment, 3300 community services, 4300 architectural & engineering services & transfers.	\$220,278	\$224,429
Adult Education Fund (10) <u>Excludes:</u> federal aid & 700 property/equipment.	\$0	\$0
Preschool-Aged At-Risk (4 Year Olds) Fund (11) <u>Excludes:</u> federal aid, reimbursements & 700 property/equipment.	\$0	\$0
At Risk (K-12) Fund (13) <u>Excludes:</u> federal aid, reimbursements & 700 property/equipment.	\$247,785	\$179,686
Bilingual Education Fund (14) <u>Excludes:</u> federal aid & 700 property/equipment.	\$0	\$0
Virtual Education Fund (15) Excludes: 700 property/equipment.	\$0	\$0
Driver Training Fund (18) <u>Excludes:</u> 700 property/equipment.	\$0	\$0
Extraordinary School Program Fund (22) Excludes 700 property/equipment.	\$0	\$0
Food Service Fund (24) <u>Excludes:</u> student receipts, adult receipts, federal aid & 700 property/equipment.	\$60,477	\$46,144





D0474 Haviland	2020-2021 Actuals	2021-2022 Actuals
Professional Development Fund (26) Excludes: federal aid & 700 property/equipment.	\$4,673	\$8,272
Parent Education Program Fund (28) Excludes federal aid and 700 property/equipment.	\$0	\$0
Summer School Fund (29) <u>Excludes:</u> federal aid, 700 property/equipment & 3300 community services.	\$0	\$0
Special Education Fund (30) <u>Excludes:</u> federal aid, 700 property/equipment & 3300 community services.	\$231,730	\$212,677
Career & Technical Education Fund (34) <u>Excludes:</u> federal aid, 700 property/equipment & 3300 community services.	\$5,483	\$10,000
Special Liability Expense Fund (42)	\$0	\$0
KPERS Special Retirement Contribution Fund (51)	\$101,437	\$94,342
Contingency Reserve Fund (53) <u>Excludes:</u> 460 repair of buildings, 700 property/equipment, 3300 community services & all transfers.	\$0	\$0
Activity Fund (56) Excludes all reimbursements and 700 property/equipment.	\$17,847	\$6,710
Total General Education Expenditures Sum of Funds 06-56 <u>May use higher of</u> : Total General Education Expenditures or ADA per Pupil for MOE.	\$1,893,600	\$1,815,897
Average Daily Attendance (ADA) Submitted to KIDS web application on EOYA collection.	129.25	58.91
Expenditure Per Pupil		
Total General Education Expenditures ÷ ADA <u>May use higher of:</u> Total General Education Expenditures or Expenditure per Pupil for MOE.	\$14,651	\$30,825

For more information, contact:

Sara (Barnes) McCullah Assistant Director School Finance (785) 296-4972 <u>smccullah@ksde.org</u>



Kansas State Department of Education 900 S.W. Jackson Street, Suite 356 Topeka, Kansas 66612-1212

(785) 296-3201

www.ksde.org

ITI F

(Revised 9-29-2023)

Maintenance of Effort

2023-2024 LOCAL CONSOLIDATED PLAN

The following are the USD's general education expenditures for Title I Maintenance of Effort. 2020-2021 expenditures are from the 2021-2022 USD budget and 2021-2022 expenditures are from the 2022-2023 USD budget.

D0475 Junction City	2020-2021 Actuals	2021-2022 Actuals
General Fund (06) <u>Excludes:</u> all federal revenue (except PL 874), reimbursements, 460 repair of buildings, 700 property/equipment, 3300 community services, 4300 architectural and engineering services, and transfers (except Special Reserve Fund).	\$32,667,865	\$34,005,206
Supplemental General Fund (08) <u>Excludes:</u> reimbursements, 460 repair of buildings, 700 property/equipment, 3300 community services, 4300 architectural & engineering services & transfers.	\$8,342,753	\$7,906,683
Adult Education Fund (10) <u>Excludes:</u> federal aid & 700 property/equipment.	\$0	\$0
Preschool-Aged At-Risk (4 Year Olds) Fund (11) Excludes: federal aid, reimbursements & 700 property/equipment.	\$238,001	\$4,543
At Risk (K-12) Fund (13) Excludes: federal aid, reimbursements & 700 property/equipment.	\$6,817,308	\$6,914,926
Bilingual Education Fund (14) <u>Excludes:</u> federal aid & 700 property/equipment.	\$2,178,957	\$2,178,526
Virtual Education Fund (15) Excludes: 700 property/equipment.	\$46,216	\$63,084
Driver Training Fund (18) <u>Excludes:</u> 700 property/equipment.	\$48,866	\$32,794
Extraordinary School Program Fund (22) Excludes 700 property/equipment.	\$0	\$0
Food Service Fund (24) <u>Excludes:</u> student receipts, adult receipts, federal aid & 700 property/equipment.	\$0	\$0





Maintenance of Effort

2023-2024 LOCAL CONSOLIDATED PLAN

D0475 Junction City	2020-2021 Actuals	2021-2022 Actuals
Professional Development Fund (26) Excludes: federal aid & 700 property/equipment.	\$195,173	\$285,870
Parent Education Program Fund (28) Excludes federal aid and 700 property/equipment.	\$217,605	\$214,262
Summer School Fund (29) <u>Excludes:</u> federal aid, 700 property/equipment & 3300 community services.	\$0	\$0
Special Education Fund (30) <u>Excludes:</u> federal aid, 700 property/equipment & 3300 community services.	\$12,177,332	\$13,168,727
Career & Technical Education Fund (34) <u>Excludes:</u> federal aid, 700 property/equipment & 3300 community services.	\$1,237,238	\$1,125,687
Special Liability Expense Fund (42)	\$0	\$0
KPERS Special Retirement Contribution Fund (51)	\$7,681,296	\$8,294,660
Contingency Reserve Fund (53) <u>Excludes:</u> 460 repair of buildings, 700 property/equipment, 3300 community services & all transfers.	\$0	\$0
Activity Fund (56) Excludes all reimbursements and 700 property/equipment.	\$0	\$31,645
Total General Education Expenditures Sum of Funds 06-56 <u>May use higher of</u> : Total General Education Expenditures or ADA per Pupil for MOE.	\$71,848,610	\$74,226,613
Average Daily Attendance (ADA) Submitted to KIDS web application on EOYA collection.	6,507.65	6,530.36
Expenditure Per Pupil		
Total General Education Expenditures ÷ ADA <u>May use higher of</u> : Total General Education Expenditures or Expenditure per Pupil for MOE.	\$11,041	\$11,366

For more information, contact:

Sara (Barnes) McCullah Assistant Director School Finance (785) 296-4972 <u>smccullah@ksde.org</u>



Kansas State Department of Education 900 S.W. Jackson Street, Suite 356 Topeka, Kansas 66612-1212

(785) 296-3201

www.ksde.org

ITI F

(Revised 9-29-2023)


Maintenance of Effort

2023-2024 LOCAL CONSOLIDATED PLAN

The following are the USD's general education expenditures for Title I Maintenance of Effort. 2020-2021 expenditures are from the 2021-2022 USD budget and 2021-2022 expenditures are from the 2022-2023 USD budget.

D0476 Copeland	2020-2021 Actuals	2021-2022 Actuals
General Fund (06) <u>Excludes:</u> all federal revenue (except PL 874), reimbursements, 460 repair of buildings, 700 property/equipment, 3300 community services, 4300 architectural and engineering services, and transfers (except Special Reserve Fund).	\$989,912	\$1,046,472
Supplemental General Fund (08) <u>Excludes:</u> reimbursements, 460 repair of buildings, 700 property/equipment, 3300 community services, 4300 architectural & engineering services & transfers.	\$96,521	\$104,973
Adult Education Fund (10) <u>Excludes:</u> federal aid & 700 property/equipment.	\$0	\$0
Preschool-Aged At-Risk (4 Year Olds) Fund (11) <u>Excludes:</u> federal aid, reimbursements & 700 property/equipment.	\$25,323	\$27,636
At Risk (K-12) Fund (13) <u>Excludes:</u> federal aid, reimbursements & 700 property/equipment.	\$137,376	\$156,789
Bilingual Education Fund (14) <u>Excludes:</u> federal aid & 700 property/equipment.	\$118,389	\$164,678
Virtual Education Fund (15) Excludes: 700 property/equipment.	\$39,083	\$0
Driver Training Fund (18) <u>Excludes:</u> 700 property/equipment.	\$0	\$0
Extraordinary School Program Fund (22) Excludes 700 property/equipment.	\$0	\$0
Food Service Fund (24) <u>Excludes:</u> student receipts, adult receipts, federal aid & 700 property/equipment.	\$43,219	\$31,675





D0476 Copeland	2020-2021 Actuals	2021-2022 Actuals
Professional Development Fund (26) <u>Excludes:</u> federal aid & 700 property/equipment.	\$9,594	\$4,942
Parent Education Program Fund (28) Excludes federal aid and 700 property/equipment.	\$0	\$0
Summer School Fund (29) <u>Excludes:</u> federal aid, 700 property/equipment & 3300 community services.	\$0	\$0
Special Education Fund (30) <u>Excludes:</u> federal aid, 700 property/equipment & 3300 community services.	\$120,680	\$120,490
Career & Technical Education Fund (34) <u>Excludes:</u> federal aid, 700 property/equipment & 3300 community services.	\$11,879	\$0
Special Liability Expense Fund (42)	\$0	\$0
KPERS Special Retirement Contribution Fund (51)	\$130,067	\$141,253
Contingency Reserve Fund (53) <u>Excludes:</u> 460 repair of buildings, 700 property/equipment, 3300 community services & all transfers.	\$0	\$0
Activity Fund (56) Excludes all reimbursements and 700 property/equipment.	\$0	\$10,262
Total General Education Expenditures Sum of Funds 06-56 <u>May use higher of</u> : Total General Education Expenditures or ADA per Pupil for MOE.	\$1,722,043	\$1,809,170
Average Daily Attendance (ADA) Submitted to KIDS web application on EOYA collection.	95.15	101.42
Expenditure Per Pupil		
Total General Education Expenditures ÷ ADA <u>May use higher of:</u> Total General Education Expenditures or Expenditure per Pupil for MOE.	\$18,098	\$17,838

For more information, contact:

Sara (Barnes) McCullah Assistant Director School Finance (785) 296-4972 <u>smccullah@ksde.org</u>



Kansas State Department of Education 900 S.W. Jackson Street, Suite 356 Topeka, Kansas 66612-1212

(785) 296-3201

www.ksde.org

ITI F

(Revised 9-29-2023)

Maintenance of Effort

2023-2024 LOCAL CONSOLIDATED PLAN

The following are the USD's general education expenditures for Title I Maintenance of Effort. 2020-2021 expenditures are from the 2021-2022 USD budget and 2021-2022 expenditures are from the 2022-2023 USD budget.

D0477 Ingalls	2020-2021 Actuals	2021-2022 Actuals
General Fund (06) <u>Excludes:</u> all federal revenue (except PL 874), reimbursements, 460 repair of buildings, 700 property/equipment, 3300 community services, 4300 architectural and engineering services, and transfers (except Special Reserve Fund).	\$1,710,041	\$1,758,474
Supplemental General Fund (08) <u>Excludes:</u> reimbursements, 460 repair of buildings, 700 property/equipment, 3300 community services, 4300 architectural & engineering services & transfers.	\$379,973	\$421,318
Adult Education Fund (10) <u>Excludes:</u> federal aid & 700 property/equipment.	\$0	\$0
Preschool-Aged At-Risk (4 Year Olds) Fund (11) <u>Excludes:</u> federal aid, reimbursements & 700 property/equipment.	\$29,949	\$48,291
At Risk (K-12) Fund (13) <u>Excludes:</u> federal aid, reimbursements & 700 property/equipment.	\$261,350	\$259,114
Bilingual Education Fund (14) <u>Excludes:</u> federal aid & 700 property/equipment.	\$15,879	\$17,487
Virtual Education Fund (15) Excludes: 700 property/equipment.	\$209,108	\$199,823
Driver Training Fund (18) <u>Excludes:</u> 700 property/equipment.	\$62	\$5,458
Extraordinary School Program Fund (22) Excludes 700 property/equipment.	\$0	\$0
Food Service Fund (24) <u>Excludes:</u> student receipts, adult receipts, federal aid & 700 property/equipment.	\$38,183	\$23,304





D0477 Ingalls	2020-2021 Actuals	2021-2022 Actuals
Professional Development Fund (26) <u>Excludes:</u> federal aid & 700 property/equipment.	\$8,069	\$26,954
Parent Education Program Fund (28) Excludes federal aid and 700 property/equipment.	\$0	\$0
Summer School Fund (29) <u>Excludes:</u> federal aid, 700 property/equipment & 3300 community services.	\$0	\$0
Special Education Fund (30) <u>Excludes:</u> federal aid, 700 property/equipment & 3300 community services.	\$256,346	\$282,147
Career & Technical Education Fund (34) <u>Excludes:</u> federal aid, 700 property/equipment & 3300 community services.	\$10,260	\$0
Special Liability Expense Fund (42)	\$0	\$0
KPERS Special Retirement Contribution Fund (51)	\$256,019	\$282,653
Contingency Reserve Fund (53) <u>Excludes:</u> 460 repair of buildings, 700 property/equipment, 3300 community services & all transfers.	\$0	\$94,750
Activity Fund (56) Excludes all reimbursements and 700 property/equipment.	\$14,222	\$17,000
Total General Education Expenditures Sum of Funds 06-56 <u>May use higher of</u> : Total General Education Expenditures or ADA per Pupil for MOE.	\$3,189,461	\$3,436,773
Average Daily Attendance (ADA) Submitted to KIDS web application on EOYA collection.	215.21	214.11
Expenditure Per Pupil		
Total General Education Expenditures ÷ ADA <u>May use higher of</u> : Total General Education Expenditures or Expenditure per Pupil for MOE.	\$14,820	\$16,051

For more information, contact:

Sara (Barnes) McCullah Assistant Director School Finance (785) 296-4972 <u>smccullah@ksde.org</u>



Kansas State Department of Education 900 S.W. Jackson Street, Suite 356 Topeka, Kansas 66612-1212

(785) 296-3201

www.ksde.org

Maintenance of Effort

2023-2024 LOCAL CONSOLIDATED PLAN

The following are the USD's general education expenditures for Title I Maintenance of Effort. 2020-2021 expenditures are from the 2021-2022 USD budget and 2021-2022 expenditures are from the 2022-2023 USD budget.

D0479 Crest	2020-2021 Actuals	2021-2022 Actuals
General Fund (06) <u>Excludes:</u> all federal revenue (except PL 874), reimbursements, 460 repair of buildings, 700 property/equipment, 3300 community services, 4300 architectural and engineering services, and transfers (except Special Reserve Fund).	\$1,298,954	\$1,322,134
Supplemental General Fund (08) <u>Excludes:</u> reimbursements, 460 repair of buildings, 700 property/equipment, 3300 community services, 4300 architectural & engineering services & transfers.	\$444,856	\$525,219
Adult Education Fund (10) <u>Excludes:</u> federal aid & 700 property/equipment.	\$0	\$0
Preschool-Aged At-Risk (4 Year Olds) Fund (11) <u>Excludes:</u> federal aid, reimbursements & 700 property/equipment.	\$39,910	\$81,684
At Risk (K-12) Fund (13) <u>Excludes:</u> federal aid, reimbursements & 700 property/equipment.	\$234,293	\$263,022
Bilingual Education Fund (14) <u>Excludes:</u> federal aid & 700 property/equipment.	\$0	\$0
Virtual Education Fund (15) <u>Excludes:</u> 700 property/equipment.	\$0	\$8,727
Driver Training Fund (18) <u>Excludes:</u> 700 property/equipment.	\$2,177	\$4,299
Extraordinary School Program Fund (22) Excludes 700 property/equipment.	\$0	\$0
Food Service Fund (24) <u>Excludes:</u> student receipts, adult receipts, federal aid & 700 property/equipment.	\$0	\$0





D0479 Crest	2020-2021 Actuals	2021-2022 Actuals
Professional Development Fund (26) <u>Excludes:</u> federal aid & 700 property/equipment.	\$12,777	\$18,440
Parent Education Program Fund (28) Excludes federal aid and 700 property/equipment.	\$14,400	\$8,100
Summer School Fund (29) <u>Excludes:</u> federal aid, 700 property/equipment & 3300 community services.	\$0	\$0
Special Education Fund (30) <u>Excludes:</u> federal aid, 700 property/equipment & 3300 community services.	\$526,805	\$491,600
Career & Technical Education Fund (34) <u>Excludes:</u> federal aid, 700 property/equipment & 3300 community services.	\$191,777	\$200,233
Special Liability Expense Fund (42)	\$0	\$0
KPERS Special Retirement Contribution Fund (51)	\$250,191	\$275,355
Contingency Reserve Fund (53) <u>Excludes:</u> 460 repair of buildings, 700 property/equipment, 3300 community services & all transfers.	\$0	\$0
Activity Fund (56) Excludes all reimbursements and 700 property/equipment.	\$2,605	\$10,712
Total General Education Expenditures Sum of Funds 06-56 <u>May use higher of</u> : Total General Education Expenditures or ADA per Pupil for MOE.	\$3,018,745	\$3,209,525
Average Daily Attendance (ADA) Submitted to KIDS web application on EOYA collection.	210.31	231.87
Expenditure Per Pupil		
Total General Education Expenditures ÷ ADA <u>May use higher of</u> : Total General Education Expenditures or Expenditure per Pupil for MOE.	\$14,354	\$13,842

For more information, contact:

Sara (Barnes) McCullah Assistant Director School Finance (785) 296-4972 <u>smccullah@ksde.org</u>



Kansas State Department of Education 900 S.W. Jackson Street, Suite 356 Topeka, Kansas 66612-1212

(785) 296-3201

www.ksde.org

ITI F

(Revised 9-29-2023)


Maintenance of Effort

2023-2024 LOCAL CONSOLIDATED PLAN

The following are the USD's general education expenditures for Title I Maintenance of Effort. 2020-2021 expenditures are from the 2021-2022 USD budget and 2021-2022 expenditures are from the 2022-2023 USD budget.

D0480 Liberal	2020-2021 Actuals	2021-2022 Actuals
General Fund (06) <u>Excludes:</u> all federal revenue (except PL 874), reimbursements, 460 repair of buildings, 700 property/equipment, 3300 community services, 4300 architectural and engineering services, and transfers (except Special Reserve Fund).	\$20,113,069	\$18,414,230
Supplemental General Fund (08) <u>Excludes:</u> reimbursements, 460 repair of buildings, 700 property/equipment, 3300 community services, 4300 architectural & engineering services & transfers.	\$5,027,521	\$5,992,991
Adult Education Fund (10) <u>Excludes:</u> federal aid & 700 property/equipment.	\$0	\$0
Preschool-Aged At-Risk (4 Year Olds) Fund (11) <u>Excludes:</u> federal aid, reimbursements & 700 property/equipment.	\$384,122	\$330,322
At Risk (K-12) Fund (13) <u>Excludes:</u> federal aid, reimbursements & 700 property/equipment.	\$9,195,505	\$10,655,102
Bilingual Education Fund (14) <u>Excludes:</u> federal aid & 700 property/equipment.	\$2,154,763	\$2,293,664
Virtual Education Fund (15) Excludes: 700 property/equipment.	\$0	\$0
Driver Training Fund (18) <u>Excludes:</u> 700 property/equipment.	\$120,416	\$96,240
Extraordinary School Program Fund (22) Excludes 700 property/equipment.	\$0	\$0
Food Service Fund (24) <u>Excludes:</u> student receipts, adult receipts, federal aid & 700 property/equipment.	\$0	\$161,394





D0480 Liberal	2020-2021 Actuals	2021-2022 Actuals
Professional Development Fund (26) <u>Excludes:</u> federal aid & 700 property/equipment.	\$5	\$0
Parent Education Program Fund (28) Excludes federal aid and 700 property/equipment.	\$0	\$0
Summer School Fund (29) <u>Excludes:</u> federal aid, 700 property/equipment & 3300 community services.	\$3,392	\$0
Special Education Fund (30) <u>Excludes:</u> federal aid, 700 property/equipment & 3300 community services.	\$3,592,375	\$3,437,839
Career & Technical Education Fund (34) <u>Excludes:</u> federal aid, 700 property/equipment & 3300 community services.	\$374,635	\$949,288
Special Liability Expense Fund (42)	\$0	\$0
KPERS Special Retirement Contribution Fund (51)	\$4,818,052	\$4,644,771
Contingency Reserve Fund (53) <u>Excludes:</u> 460 repair of buildings, 700 property/equipment, 3300 community services & all transfers.	\$0	\$0
Activity Fund (56) Excludes all reimbursements and 700 property/equipment.	\$33,691	\$313,530
Total General Education Expenditures Sum of Funds 06-56 <u>May use higher of</u> : Total General Education Expenditures or ADA per Pupil for MOE.	\$45,817,546	\$47,289,371
Average Daily Attendance (ADA) Submitted to KIDS web application on EOYA collection.	4,086.48	4,098.61
Expenditure Per Pupil		
Total General Education Expenditures ÷ ADA <u>May use higher of</u> : Total General Education Expenditures or Expenditure per Pupil for MOE.	\$11,212	\$11,538

For more information, contact:

Sara (Barnes) McCullah Assistant Director School Finance (785) 296-4972 <u>smccullah@ksde.org</u>



Kansas State Department of Education 900 S.W. Jackson Street, Suite 356 Topeka, Kansas 66612-1212

(785) 296-3201

www.ksde.org

ITI F

(Revised 9-29-2023)

Maintenance of Effort

2023-2024 LOCAL CONSOLIDATED PLAN

The following are the USD's general education expenditures for Title I Maintenance of Effort. 2020-2021 expenditures are from the 2021-2022 USD budget and 2021-2022 expenditures are from the 2022-2023 USD budget.

D0481 Rural Vista	2020-2021 Actuals	2021-2022 Actuals
General Fund (06) <u>Excludes:</u> all federal revenue (except PL 874), reimbursements, 460 repair of buildings, 700 property/equipment, 3300 community services, 4300 architectural and engineering services, and transfers (except Special Reserve Fund).	\$2,195,131	\$1,948,715
Supplemental General Fund (08) <u>Excludes:</u> reimbursements, 460 repair of buildings, 700 property/equipment, 3300 community services, 4300 architectural & engineering services & transfers.	\$273,074	\$327,665
Adult Education Fund (10) <u>Excludes:</u> federal aid & 700 property/equipment.	\$0	\$0
Preschool-Aged At-Risk (4 Year Olds) Fund (11) <u>Excludes:</u> federal aid, reimbursements & 700 property/equipment.	\$57,458	\$60,014
At Risk (K-12) Fund (13) <u>Excludes:</u> federal aid, reimbursements & 700 property/equipment.	\$233,787	\$411,860
Bilingual Education Fund (14) <u>Excludes:</u> federal aid & 700 property/equipment.	\$0	\$0
Virtual Education Fund (15) <u>Excludes:</u> 700 property/equipment.	\$0	\$0
Driver Training Fund (18) <u>Excludes:</u> 700 property/equipment.	\$5,692	\$5,462
Extraordinary School Program Fund (22) Excludes 700 property/equipment.	\$0	\$0
Food Service Fund (24) <u>Excludes:</u> student receipts, adult receipts, federal aid & 700 property/equipment.	\$21,284	\$18,507





Maintenance of Effort

2023-2024 LOCAL CONSOLIDATED PLAN

D0481 Rural Vista	2020-2021 Actuals	2021-2022 Actuals
Professional Development Fund (26) Excludes: federal aid & 700 property/equipment.	\$7,401	\$15,556
Parent Education Program Fund (28) Excludes federal aid and 700 property/equipment.	\$0	\$0
Summer School Fund (29) Excludes: federal aid, 700 property/equipment & 3300 community services.	\$0	\$0
Special Education Fund (30) <u>Excludes:</u> federal aid, 700 property/equipment & 3300 community services.	\$467,038	\$498,471
Career & Technical Education Fund (34) <u>Excludes:</u> federal aid, 700 property/equipment & 3300 community services.	\$127,427	\$155,559
Special Liability Expense Fund (42)	\$0	\$0
KPERS Special Retirement Contribution Fund (51)	\$319,744	\$326,159
Contingency Reserve Fund (53) <u>Excludes:</u> 460 repair of buildings, 700 property/equipment, 3300 community services & all transfers.	\$0	\$0
Activity Fund (56) Excludes all reimbursements and 700 property/equipment.	\$138,328	\$129,012
Total General Education Expenditures Sum of Funds 06-56 <u>May use higher of</u> : Total General Education Expenditures or ADA per Pupil for MOE.	\$3,846,364	\$3,896,980
Average Daily Attendance (ADA) Submitted to KIDS web application on EOYA collection.	242.25	244.32
Expenditure Per Pupil		
Total General Education Expenditures ÷ ADA <u>May use higher of:</u> Total General Education Expenditures or Expenditure per Pupil for MOE.	\$15,878	\$15,950

For more information, contact:

Sara (Barnes) McCullah Assistant Director School Finance (785) 296-4972 <u>smccullah@ksde.org</u>



Kansas State Department of Education 900 S.W. Jackson Street, Suite 356 Topeka, Kansas 66612-1212

(785) 296-3201

www.ksde.org

ITI F

(Revised 9-29-2023)

Maintenance of Effort

2023-2024 LOCAL CONSOLIDATED PLAN

The following are the USD's general education expenditures for Title I Maintenance of Effort. 2020-2021 expenditures are from the 2021-2022 USD budget and 2021-2022 expenditures are from the 2022-2023 USD budget.

D0482 Dighton	2020-2021 Actuals	2021-2022 Actuals
General Fund (06) <u>Excludes:</u> all federal revenue (except PL 874), reimbursements, 460 repair of buildings, 700 property/equipment, 3300 community services, 4300 architectural and engineering services, and transfers (except Special Reserve Fund).	\$1,767,689	\$1,795,854
Supplemental General Fund (08) <u>Excludes:</u> reimbursements, 460 repair of buildings, 700 property/equipment, 3300 community services, 4300 architectural & engineering services & transfers.	\$511,273	\$523,879
Adult Education Fund (10) <u>Excludes:</u> federal aid & 700 property/equipment.	\$0	\$0
Preschool-Aged At-Risk (4 Year Olds) Fund (11) <u>Excludes:</u> federal aid, reimbursements & 700 property/equipment.	\$10,228	\$7,873
At Risk (K-12) Fund (13) Excludes: federal aid, reimbursements & 700 property/equipment.	\$185,347	\$196,000
Bilingual Education Fund (14) <u>Excludes:</u> federal aid & 700 property/equipment.	\$15,268	\$11,294
Virtual Education Fund (15) Excludes: 700 property/equipment.	\$0	\$0
Driver Training Fund (18) <u>Excludes:</u> 700 property/equipment.	\$0	\$6,900
Extraordinary School Program Fund (22) Excludes 700 property/equipment.	\$0	\$0
Food Service Fund (24) <u>Excludes:</u> student receipts, adult receipts, federal aid & 700 property/equipment.	\$67,227	\$37,172





D0482 Dighton	2020-2021 Actuals	2021-2022 Actuals
Professional Development Fund (26) Excludes: federal aid & 700 property/equipment.	\$8,782	\$7,171
Parent Education Program Fund (28) Excludes federal aid and 700 property/equipment.	\$29,892	\$27,269
Summer School Fund (29) <u>Excludes:</u> federal aid, 700 property/equipment & 3300 community services.	\$0	\$0
Special Education Fund (30) <u>Excludes:</u> federal aid, 700 property/equipment & 3300 community services.	\$261,266	\$251,273
Career & Technical Education Fund (34) <u>Excludes:</u> federal aid, 700 property/equipment & 3300 community services.	\$37,684	\$32,942
Special Liability Expense Fund (42)	\$0	\$0
KPERS Special Retirement Contribution Fund (51)	\$232,430	\$237,350
Contingency Reserve Fund (53) <u>Excludes:</u> 460 repair of buildings, 700 property/equipment, 3300 community services & all transfers.	\$0	\$6,300
Activity Fund (56) Excludes all reimbursements and 700 property/equipment.	\$62,000	\$98,636
Total General Education Expenditures Sum of Funds 06-56 <u>May use higher of</u> : Total General Education Expenditures or ADA per Pupil for MOE.	\$3,189,086	\$3,239,913
Average Daily Attendance (ADA) Submitted to KIDS web application on EOYA collection.	196.06	217.67
Expenditure Per Pupil		
Total General Education Expenditures ÷ ADA <u>May use higher of:</u> Total General Education Expenditures or Expenditure per Pupil for MOE.	\$16,266	\$14,885

For more information, contact:

Sara (Barnes) McCullah Assistant Director School Finance (785) 296-4972 smccullah@ksde.org



Kansas State Department of Education 900 S.W. Jackson Street, Suite 356 Topeka, Kansas 66612-1212

(785) 296-3201

www.ksde.org

ITI F

(Revised 9-29-2023)

Maintenance of Effort

2023-2024 LOCAL CONSOLIDATED PLAN

The following are the USD's general education expenditures for Title I Maintenance of Effort. 2020-2021 expenditures are from the 2021-2022 USD budget and 2021-2022 expenditures are from the 2022-2023 USD budget.

D0483 Kismet-Plains	2020-2021 Actuals	2021-2022 Actuals
General Fund (06) <u>Excludes:</u> all federal revenue (except PL 874), reimbursements, 460 repair of buildings, 700 property/equipment, 3300 community services, 4300 architectural and engineering services, and transfers (except Special Reserve Fund).	\$3,951,516	\$4,350,395
Supplemental General Fund (08) <u>Excludes:</u> reimbursements, 460 repair of buildings, 700 property/equipment, 3300 community services, 4300 architectural & engineering services & transfers.	\$1,164,600	\$1,288,372
Adult Education Fund (10) <u>Excludes:</u> federal aid & 700 property/equipment.	\$0	\$0
Preschool-Aged At-Risk (4 Year Olds) Fund (11) <u>Excludes:</u> federal aid, reimbursements & 700 property/equipment.	\$25,129	\$40,001
At Risk (K-12) Fund (13) Excludes: federal aid, reimbursements & 700 property/equipment.	\$870,121	\$698,970
Bilingual Education Fund (14) <u>Excludes:</u> federal aid & 700 property/equipment.	\$590,510	\$532,249
Virtual Education Fund (15) Excludes: 700 property/equipment.	\$0	\$0
Driver Training Fund (18) <u>Excludes:</u> 700 property/equipment.	\$33,317	\$19,211
Extraordinary School Program Fund (22) Excludes 700 property/equipment.	\$0	\$0
Food Service Fund (24) <u>Excludes:</u> student receipts, adult receipts, federal aid & 700 property/equipment.	\$138,435	\$193,436





D0483 Kismet-Plains	2020-2021 Actuals	2021-2022 Actuals
Professional Development Fund (26) Excludes: federal aid & 700 property/equipment.	\$6,491	\$6,999
Parent Education Program Fund (28) Excludes federal aid and 700 property/equipment.	\$0	\$0
Summer School Fund (29) <u>Excludes:</u> federal aid, 700 property/equipment & 3300 community services.	\$0	\$0
Special Education Fund (30) <u>Excludes:</u> federal aid, 700 property/equipment & 3300 community services.	\$769,690	\$751,844
Career & Technical Education Fund (34) <u>Excludes:</u> federal aid, 700 property/equipment & 3300 community services.	\$143,671	\$142,594
Special Liability Expense Fund (42)	\$0	\$0
KPERS Special Retirement Contribution Fund (51)	\$749,182	\$778,259
Contingency Reserve Fund (53) <u>Excludes:</u> 460 repair of buildings, 700 property/equipment, 3300 community services & all transfers.	\$0	\$0
Activity Fund (56) Excludes all reimbursements and 700 property/equipment.	\$10,854	\$19,468
Total General Education Expenditures Sum of Funds 06-56 <u>May use higher of</u> : Total General Education Expenditures or ADA per Pupil for MOE.	\$8,453,516	\$8,821,798
Average Daily Attendance (ADA) Submitted to KIDS web application on EOYA collection.	510.25	590.40
Expenditure Per Pupil		
Total General Education Expenditures ÷ ADA <u>May use higher of:</u> Total General Education Expenditures or Expenditure per Pupil for MOE.	\$16,567	\$14,942

For more information, contact:

Sara (Barnes) McCullah Assistant Director School Finance (785) 296-4972 <u>smccullah@ksde.org</u>



Kansas State Department of Education 900 S.W. Jackson Street, Suite 356 Topeka, Kansas 66612-1212

(785) 296-3201

www.ksde.org

ITI F

(Revised 9-29-2023)

Maintenance of Effort

2023-2024 LOCAL CONSOLIDATED PLAN

The following are the USD's general education expenditures for Title I Maintenance of Effort. 2020-2021 expenditures are from the 2021-2022 USD budget and 2021-2022 expenditures are from the 2022-2023 USD budget.

D0484 Fredonia	2020-2021 Actuals	2021-2022 Actuals
General Fund (06) <u>Excludes:</u> all federal revenue (except PL 874), reimbursements, 460 repair of buildings, 700 property/equipment, 3300 community services, 4300 architectural and engineering services, and transfers (except Special Reserve Fund).	\$4,491,670	\$4,261,494
Supplemental General Fund (08) <u>Excludes:</u> reimbursements, 460 repair of buildings, 700 property/equipment, 3300 community services, 4300 architectural & engineering services & transfers.	\$919,776	\$915,843
Adult Education Fund (10) <u>Excludes:</u> federal aid & 700 property/equipment.	\$0	\$0
Preschool-Aged At-Risk (4 Year Olds) Fund (11) <u>Excludes:</u> federal aid, reimbursements & 700 property/equipment.	\$52,911	\$69,456
At Risk (K-12) Fund (13) <u>Excludes:</u> federal aid, reimbursements & 700 property/equipment.	\$460,453	\$623,220
Bilingual Education Fund (14) <u>Excludes:</u> federal aid & 700 property/equipment.	\$0	\$0
Virtual Education Fund (15) Excludes: 700 property/equipment.	\$201	\$10,795
Driver Training Fund (18) <u>Excludes:</u> 700 property/equipment.	\$20,729	\$16,088
Extraordinary School Program Fund (22) Excludes 700 property/equipment.	\$0	\$0
Food Service Fund (24) <u>Excludes:</u> student receipts, adult receipts, federal aid & 700 property/equipment.	\$44,941	\$0





D0484 Fredonia	2020-2021 Actuals	2021-2022 Actuals
Professional Development Fund (26) Excludes: federal aid & 700 property/equipment.	\$6,093	\$13,311
Parent Education Program Fund (28) Excludes federal aid and 700 property/equipment.	\$12,000	\$12,000
Summer School Fund (29) <u>Excludes:</u> federal aid, 700 property/equipment & 3300 community services.	\$0	\$0
Special Education Fund (30) <u>Excludes:</u> federal aid, 700 property/equipment & 3300 community services.	\$935,402	\$982,685
Career & Technical Education Fund (34) <u>Excludes:</u> federal aid, 700 property/equipment & 3300 community services.	\$77,649	\$118,799
Special Liability Expense Fund (42)	\$0	\$0
KPERS Special Retirement Contribution Fund (51)	\$604,233	\$638,422
Contingency Reserve Fund (53) <u>Excludes:</u> 460 repair of buildings, 700 property/equipment, 3300 community services & all transfers.	\$0	\$0
Activity Fund (56) Excludes all reimbursements and 700 property/equipment.	\$36,568	\$28,287
Total General Education Expenditures Sum of Funds 06-56 <u>May use higher of</u> : Total General Education Expenditures or ADA per Pupil for MOE.	\$7,662,626	\$7,690,400
Average Daily Attendance (ADA) Submitted to KIDS web application on EOYA collection.	558.29	581.49
Expenditure Per Pupil		
Total General Education Expenditures ÷ ADA <u>May use higher of:</u> Total General Education Expenditures or Expenditure per Pupil for MOE.	\$13,725	\$13,225

For more information, contact:

Sara (Barnes) McCullah Assistant Director School Finance (785) 296-4972 <u>smccullah@ksde.org</u>



Kansas State Department of Education 900 S.W. Jackson Street, Suite 356 Topeka, Kansas 66612-1212

(785) 296-3201

www.ksde.org

ITI F

(Revised 9-29-2023)

Maintenance of Effort

2023-2024 LOCAL CONSOLIDATED PLAN

The following are the USD's general education expenditures for Title I Maintenance of Effort. 2020-2021 expenditures are from the 2021-2022 USD budget and 2021-2022 expenditures are from the 2022-2023 USD budget.

D0487 Herington	2020-2021 Actuals	2021-2022 Actuals
General Fund (06) <u>Excludes:</u> all federal revenue (except PL 874), reimbursements, 460 repair of buildings, 700 property/equipment, 3300 community services, 4300 architectural and engineering services, and transfers (except Special Reserve Fund).	\$2,173,318	\$2,263,535
Supplemental General Fund (08) <u>Excludes:</u> reimbursements, 460 repair of buildings, 700 property/equipment, 3300 community services, 4300 architectural & engineering services & transfers.	\$928,072	\$927,418
Adult Education Fund (10) <u>Excludes:</u> federal aid & 700 property/equipment.	\$0	\$0
Preschool-Aged At-Risk (4 Year Olds) Fund (11) <u>Excludes:</u> federal aid, reimbursements & 700 property/equipment.	\$60,473	\$74,279
At Risk (K-12) Fund (13) <u>Excludes:</u> federal aid, reimbursements & 700 property/equipment.	\$711,317	\$765,417
Bilingual Education Fund (14) <u>Excludes:</u> federal aid & 700 property/equipment.	\$0	\$0
Virtual Education Fund (15) <u>Excludes:</u> 700 property/equipment.	\$65,510	\$69,965
Driver Training Fund (18) <u>Excludes:</u> 700 property/equipment.	\$10,745	\$7,903
Extraordinary School Program Fund (22) Excludes 700 property/equipment.	\$0	\$0
Food Service Fund (24) <u>Excludes:</u> student receipts, adult receipts, federal aid & 700 property/equipment.	\$62,892	\$27,111





D0487 Herington	2020-2021 Actuals	2021-2022 Actuals
Professional Development Fund (26) Excludes: federal aid & 700 property/equipment.	\$20,452	\$24,093
Parent Education Program Fund (28) Excludes federal aid and 700 property/equipment.	\$79,748	\$87,718
Summer School Fund (29) <u>Excludes:</u> federal aid, 700 property/equipment & 3300 community services.	\$0	\$0
Special Education Fund (30) <u>Excludes:</u> federal aid, 700 property/equipment & 3300 community services.	\$749,925	\$813,573
Career & Technical Education Fund (34) <u>Excludes:</u> federal aid, 700 property/equipment & 3300 community services.	\$235,168	\$264,492
Special Liability Expense Fund (42)	\$0	\$0
KPERS Special Retirement Contribution Fund (51)	\$415,556	\$416,402
Contingency Reserve Fund (53) <u>Excludes:</u> 460 repair of buildings, 700 property/equipment, 3300 community services & all transfers.	\$12,403	\$0
Activity Fund (56) Excludes all reimbursements and 700 property/equipment.	\$39,431	\$42,435
Total General Education Expenditures Sum of Funds 06-56 <u>May use higher of</u> : Total General Education Expenditures or ADA per Pupil for MOE.	\$5,565,010	\$5,784,341
Average Daily Attendance (ADA) Submitted to KIDS web application on EOYA collection.	376.05	426.29
Expenditure Per Pupil		
Total General Education Expenditures ÷ ADA <u>May use higher of:</u> Total General Education Expenditures or Expenditure per Pupil for MOE.	\$14,799	\$13,569

For more information, contact:

Sara (Barnes) McCullah Assistant Director School Finance (785) 296-4972 <u>smccullah@ksde.org</u>



Kansas State Department of Education 900 S.W. Jackson Street, Suite 356 Topeka, Kansas 66612-1212

(785) 296-3201

www.ksde.org

ITI F

(Revised 9-29-2023)

Maintenance of Effort

2023-2024 LOCAL CONSOLIDATED PLAN

The following are the USD's general education expenditures for Title I Maintenance of Effort. 2020-2021 expenditures are from the 2021-2022 USD budget and 2021-2022 expenditures are from the 2022-2023 USD budget.

D0489 Hays	2020-2021 Actuals	2021-2022 Actuals
General Fund (06) <u>Excludes:</u> all federal revenue (except PL 874), reimbursements, 460 repair of buildings, 700 property/equipment, 3300 community services, 4300 architectural and engineering services, and transfers (except Special Reserve Fund).	\$12,791,426	\$12,838,322
Supplemental General Fund (08) <u>Excludes:</u> reimbursements, 460 repair of buildings, 700 property/equipment, 3300 community services, 4300 architectural & engineering services & transfers.	\$5,265,251	\$5,448,967
Adult Education Fund (10) <u>Excludes:</u> federal aid & 700 property/equipment.	\$0	\$0
Preschool-Aged At-Risk (4 Year Olds) Fund (11) <u>Excludes:</u> federal aid, reimbursements & 700 property/equipment.	\$331,320	\$420,321
At Risk (K-12) Fund (13) <u>Excludes:</u> federal aid, reimbursements & 700 property/equipment.	\$2,249,286	\$2,927,453
Bilingual Education Fund (14) <u>Excludes:</u> federal aid & 700 property/equipment.	\$299,003	\$269,083
Virtual Education Fund (15) <u>Excludes:</u> 700 property/equipment.	\$165,940	\$145,287
Driver Training Fund (18) <u>Excludes:</u> 700 property/equipment.	\$65,926	\$80,073
Extraordinary School Program Fund (22) Excludes 700 property/equipment.	\$234,974	\$205,482
Food Service Fund (24) <u>Excludes:</u> student receipts, adult receipts, federal aid & 700 property/equipment.	\$0	\$0





D0489 Hays	2020-2021 Actuals	2021-2022 Actuals
Professional Development Fund (26) <u>Excludes:</u> federal aid & 700 property/equipment.	\$33,730	\$22,490
Parent Education Program Fund (28) Excludes federal aid and 700 property/equipment.	\$121,694	\$116,528
Summer School Fund (29) <u>Excludes:</u> federal aid, 700 property/equipment & 3300 community services.	\$0	\$0
Special Education Fund (30) <u>Excludes:</u> federal aid, 700 property/equipment & 3300 community services.	\$5,029,441	\$5,261,416
Career & Technical Education Fund (34) <u>Excludes:</u> federal aid, 700 property/equipment & 3300 community services.	\$613,211	\$620,825
Special Liability Expense Fund (42)	\$0	\$0
KPERS Special Retirement Contribution Fund (51)	\$3,302,645	\$3,574,440
Contingency Reserve Fund (53) <u>Excludes:</u> 460 repair of buildings, 700 property/equipment, 3300 community services & all transfers.	\$65,663	\$0
Activity Fund (56) Excludes all reimbursements and 700 property/equipment.	\$633,924	\$638,624
Total General Education Expenditures Sum of Funds 06-56 <u>May use higher of</u> : Total General Education Expenditures or ADA per Pupil for MOE.	\$31,203,434	\$32,569,311
Average Daily Attendance (ADA) Submitted to KIDS web application on EOYA collection.	2,846.67	2,926.19
Expenditure Per Pupil		
Total General Education Expenditures ÷ ADA <u>May use higher of</u> : Total General Education Expenditures or Expenditure per Pupil for MOE.	\$10,961	\$11,130

For more information, contact:

Sara (Barnes) McCullah Assistant Director School Finance (785) 296-4972 <u>smccullah@ksde.org</u>



Kansas State Department of Education 900 S.W. Jackson Street, Suite 356 Topeka, Kansas 66612-1212

(785) 296-3201

www.ksde.org

ITI F

(Revised 9-29-2023)

Maintenance of Effort

2023-2024 LOCAL CONSOLIDATED PLAN

The following are the USD's general education expenditures for Title I Maintenance of Effort. 2020-2021 expenditures are from the 2021-2022 USD budget and 2021-2022 expenditures are from the 2022-2023 USD budget.

D0490 El Dorado	2020-2021 Actuals	2021-2022 Actuals
General Fund (06) <u>Excludes:</u> all federal revenue (except PL 874), reimbursements, 460 repair of buildings, 700 property/equipment, 3300 community services, 4300 architectural and engineering services, and transfers (except Special Reserve Fund).	\$7,976,457	\$7,828,562
Supplemental General Fund (08) <u>Excludes:</u> reimbursements, 460 repair of buildings, 700 property/equipment, 3300 community services, 4300 architectural & engineering services & transfers.	\$3,588,176	\$3,666,866
Adult Education Fund (10) <u>Excludes:</u> federal aid & 700 property/equipment.	\$0	\$0
Preschool-Aged At-Risk (4 Year Olds) Fund (11) <u>Excludes:</u> federal aid, reimbursements & 700 property/equipment.	\$54,756	\$60,039
At Risk (K-12) Fund (13) <u>Excludes:</u> federal aid, reimbursements & 700 property/equipment.	\$3,178,141	\$3,272,237
Bilingual Education Fund (14) <u>Excludes:</u> federal aid & 700 property/equipment.	\$12,647	\$8,666
Virtual Education Fund (15) Excludes: 700 property/equipment.	\$207,480	\$154,746
Driver Training Fund (18) <u>Excludes:</u> 700 property/equipment.	\$17,027	\$18,053
Extraordinary School Program Fund (22) Excludes 700 property/equipment.	\$0	\$0
Food Service Fund (24) <u>Excludes:</u> student receipts, adult receipts, federal aid & 700 property/equipment.	\$0	\$0





Maintenance of Effort

2023-2024 LOCAL CONSOLIDATED PLAN

D0490 El Dorado	2020-2021 Actuals	2021-2022 Actuals
Professional Development Fund (26) <u>Excludes:</u> federal aid & 700 property/equipment.	\$13,917	\$13,836
Parent Education Program Fund (28) Excludes federal aid and 700 property/equipment.	\$36,750	\$27,906
Summer School Fund (29) <u>Excludes:</u> federal aid, 700 property/equipment & 3300 community services.	\$1,711	\$51,197
Special Education Fund (30) <u>Excludes:</u> federal aid, 700 property/equipment & 3300 community services.	\$2,420,528	\$2,416,804
Career & Technical Education Fund (34) <u>Excludes:</u> federal aid, 700 property/equipment & 3300 community services.	\$427,521	\$323,953
Special Liability Expense Fund (42)	\$0	\$0
KPERS Special Retirement Contribution Fund (51)	\$1,654,732	\$1,727,396
Contingency Reserve Fund (53) <u>Excludes:</u> 460 repair of buildings, 700 property/equipment, 3300 community services & all transfers.	\$43,209	\$0
Activity Fund (56) Excludes all reimbursements and 700 property/equipment.	\$0	\$0
Total General Education Expenditures Sum of Funds 06-56 <u>May use higher of</u> : Total General Education Expenditures or ADA per Pupil for MOE.	\$19,633,052	\$19,570,261
Average Daily Attendance (ADA) Submitted to KIDS web application on EOYA collection.	1,712.83	1,694.30
Expenditure Per Pupil		
Total General Education Expenditures ÷ ADA <u>May use higher of</u> : Total General Education Expenditures or Expenditure per Pupil for MOE.	\$11,462	\$11,551

For more information, contact:

Sara (Barnes) McCullah Assistant Director School Finance (785) 296-4972 <u>smccullah@ksde.org</u>



Kansas State Department of Education 900 S.W. Jackson Street, Suite 356 Topeka, Kansas 66612-1212

(785) 296-3201

www.ksde.org

ITI F

(Revised 9-29-2023)

Maintenance of Effort

2023-2024 LOCAL CONSOLIDATED PLAN

The following are the USD's general education expenditures for Title I Maintenance of Effort. 2020-2021 expenditures are from the 2021-2022 USD budget and 2021-2022 expenditures are from the 2022-2023 USD budget.

D0491 Eudora	2020-2021 Actuals	2021-2022 Actuals
General Fund (06) <u>Excludes:</u> all federal revenue (except PL 874), reimbursements, 460 repair of buildings, 700 property/equipment, 3300 community services, 4300 architectural and engineering services, and transfers (except Special Reserve Fund).	\$9,267,517	\$7,943,258
Supplemental General Fund (08) <u>Excludes:</u> reimbursements, 460 repair of buildings, 700 property/equipment, 3300 community services, 4300 architectural & engineering services & transfers.	\$1,382,759	\$1,254,284
Adult Education Fund (10) <u>Excludes:</u> federal aid & 700 property/equipment.	\$15,000	\$15,000
Preschool-Aged At-Risk (4 Year Olds) Fund (11) <u>Excludes:</u> federal aid, reimbursements & 700 property/equipment.	\$0	\$0
At Risk (K-12) Fund (13) <u>Excludes:</u> federal aid, reimbursements & 700 property/equipment.	\$682,805	\$1,274,735
Bilingual Education Fund (14) <u>Excludes:</u> federal aid & 700 property/equipment.	\$70	\$0
Virtual Education Fund (15) Excludes: 700 property/equipment.	\$38,900	\$61,758
Driver Training Fund (18) <u>Excludes:</u> 700 property/equipment.	\$17,864	\$25,042
Extraordinary School Program Fund (22) Excludes 700 property/equipment.	\$0	\$0
Food Service Fund (24) <u>Excludes:</u> student receipts, adult receipts, federal aid & 700 property/equipment.	\$8,350	\$0





D0491 Eudora	2020-2021 Actuals	2021-2022 Actuals
Professional Development Fund (26) Excludes: federal aid & 700 property/equipment.	\$37,959	\$13,641
Parent Education Program Fund (28) Excludes federal aid and 700 property/equipment.	\$0	\$0
Summer School Fund (29) <u>Excludes:</u> federal aid, 700 property/equipment & 3300 community services.	\$0	\$0
Special Education Fund (30) <u>Excludes:</u> federal aid, 700 property/equipment & 3300 community services.	\$3,270,639	\$3,402,952
Career & Technical Education Fund (34) <u>Excludes:</u> federal aid, 700 property/equipment & 3300 community services.	\$565,002	\$635,073
Special Liability Expense Fund (42)	\$0	\$0
KPERS Special Retirement Contribution Fund (51)	\$1,391,323	\$1,478,079
Contingency Reserve Fund (53) <u>Excludes:</u> 460 repair of buildings, 700 property/equipment, 3300 community services & all transfers.	\$0	\$0
Activity Fund (56) Excludes all reimbursements and 700 property/equipment.	\$93,863	\$185,435
Total General Education Expenditures Sum of Funds 06-56 <u>May use higher of</u> : Total General Education Expenditures or ADA per Pupil for MOE.	\$16,772,051	\$16,289,257
Average Daily Attendance (ADA) Submitted to KIDS web application on EOYA collection.	1,608.67	1,546.97
Expenditure Per Pupil		
Total General Education Expenditures ÷ ADA <u>May use higher of</u> : Total General Education Expenditures or Expenditure per Pupil for MOE.	\$10,426	\$10,530

For more information, contact:

Sara (Barnes) McCullah Assistant Director School Finance (785) 296-4972 <u>smccullah@ksde.org</u>



Kansas State Department of Education 900 S.W. Jackson Street, Suite 356 Topeka, Kansas 66612-1212

(785) 296-3201

www.ksde.org

ITI F

(Revised 9-29-2023)

Maintenance of Effort

2023-2024 LOCAL CONSOLIDATED PLAN

The following are the USD's general education expenditures for Title I Maintenance of Effort. 2020-2021 expenditures are from the 2021-2022 USD budget and 2021-2022 expenditures are from the 2022-2023 USD budget.

D0492 Flinthills	2020-2021 Actuals	2021-2022 Actuals
General Fund (06) <u>Excludes:</u> all federal revenue (except PL 874), reimbursements, 460 repair of buildings, 700 property/equipment, 3300 community services, 4300 architectural and engineering services, and transfers (except Special Reserve Fund).	\$1,983,435	\$1,697,331
Supplemental General Fund (08) <u>Excludes:</u> reimbursements, 460 repair of buildings, 700 property/equipment, 3300 community services, 4300 architectural & engineering services & transfers.	\$510,636	\$776,715
Adult Education Fund (10) <u>Excludes:</u> federal aid & 700 property/equipment.	\$0	\$0
Preschool-Aged At-Risk (4 Year Olds) Fund (11) <u>Excludes:</u> federal aid, reimbursements & 700 property/equipment.	\$18,500	\$11,765
At Risk (K-12) Fund (13) <u>Excludes:</u> federal aid, reimbursements & 700 property/equipment.	\$281,912	\$457,284
Bilingual Education Fund (14) <u>Excludes:</u> federal aid & 700 property/equipment.	\$0	\$0
Virtual Education Fund (15) Excludes: 700 property/equipment.	\$0	\$0
Driver Training Fund (18) <u>Excludes:</u> 700 property/equipment.	\$12,208	\$7,113
Extraordinary School Program Fund (22) Excludes 700 property/equipment.	\$0	\$0
Food Service Fund (24) <u>Excludes:</u> student receipts, adult receipts, federal aid & 700 property/equipment.	\$14,895	\$0





D0492 Flinthills	2020-2021 Actuals	2021-2022 Actuals
Professional Development Fund (26) Excludes: federal aid & 700 property/equipment.	\$19,552	\$15,000
Parent Education Program Fund (28) Excludes federal aid and 700 property/equipment.	\$0	\$0
Summer School Fund (29) <u>Excludes:</u> federal aid, 700 property/equipment & 3300 community services.	\$0	\$0
Special Education Fund (30) <u>Excludes:</u> federal aid, 700 property/equipment & 3300 community services.	\$461,115	\$473,505
Career & Technical Education Fund (34) <u>Excludes:</u> federal aid, 700 property/equipment & 3300 community services.	\$99,198	\$147,613
Special Liability Expense Fund (42)	\$0	\$0
KPERS Special Retirement Contribution Fund (51)	\$300,447	\$322,077
Contingency Reserve Fund (53) <u>Excludes:</u> 460 repair of buildings, 700 property/equipment, 3300 community services & all transfers.	\$0	\$0
Activity Fund (56) Excludes all reimbursements and 700 property/equipment.	\$8,279	\$11,974
Total General Education Expenditures Sum of Funds 06-56 <u>May use higher of</u> : Total General Education Expenditures or ADA per Pupil for MOE.	\$3,710,177	\$3,920,377
Average Daily Attendance (ADA) Submitted to KIDS web application on EOYA collection.	265.70	255.25
Expenditure Per Pupil		
Total General Education Expenditures ÷ ADA <u>May use higher of:</u> Total General Education Expenditures or Expenditure per Pupil for MOE.	\$13,964	\$15,359

For more information, contact:

Sara (Barnes) McCullah Assistant Director School Finance (785) 296-4972 <u>smccullah@ksde.org</u>



Kansas State Department of Education 900 S.W. Jackson Street, Suite 356 Topeka, Kansas 66612-1212

(785) 296-3201

www.ksde.org

ITI F

(Revised 9-29-2023)

Maintenance of Effort

2023-2024 LOCAL CONSOLIDATED PLAN

The following are the USD's general education expenditures for Title I Maintenance of Effort. 2020-2021 expenditures are from the 2021-2022 USD budget and 2021-2022 expenditures are from the 2022-2023 USD budget.

D0493 Columbus	2020-2021 Actuals	2021-2022 Actuals
General Fund (06) <u>Excludes:</u> all federal revenue (except PL 874), reimbursements, 460 repair of buildings, 700 property/equipment, 3300 community services, 4300 architectural and engineering services, and transfers (except Special Reserve Fund).	\$6,009,207	\$5,549,552
Supplemental General Fund (08) <u>Excludes:</u> reimbursements, 460 repair of buildings, 700 property/equipment, 3300 community services, 4300 architectural & engineering services & transfers.	\$1,047,225	\$1,623,167
Adult Education Fund (10) <u>Excludes:</u> federal aid & 700 property/equipment.	\$0	\$0
Preschool-Aged At-Risk (4 Year Olds) Fund (11) <u>Excludes:</u> federal aid, reimbursements & 700 property/equipment.	\$85,958	\$91,983
At Risk (K-12) Fund (13) <u>Excludes:</u> federal aid, reimbursements & 700 property/equipment.	\$999,197	\$1,158,357
Bilingual Education Fund (14) <u>Excludes:</u> federal aid & 700 property/equipment.	\$0	\$0
Virtual Education Fund (15) Excludes: 700 property/equipment.	\$0	\$22,224
Driver Training Fund (18) <u>Excludes:</u> 700 property/equipment.	\$15,512	\$14,534
Extraordinary School Program Fund (22) Excludes 700 property/equipment.	\$0	\$0
Food Service Fund (24) <u>Excludes:</u> student receipts, adult receipts, federal aid & 700 property/equipment.	\$0	\$0





D0493 Columbus	2020-2021 Actuals	2021-2022 Actuals
Professional Development Fund (26) Excludes: federal aid & 700 property/equipment.	\$25,314	\$11,336
Parent Education Program Fund (28) Excludes federal aid and 700 property/equipment.	\$0	\$0
Summer School Fund (29) <u>Excludes:</u> federal aid, 700 property/equipment & 3300 community services.	\$0	\$0
Special Education Fund (30) <u>Excludes:</u> federal aid, 700 property/equipment & 3300 community services.	\$1,516,005	\$1,489,858
Career & Technical Education Fund (34) <u>Excludes:</u> federal aid, 700 property/equipment & 3300 community services.	\$370,275	\$390,963
Special Liability Expense Fund (42)	\$0	\$0
KPERS Special Retirement Contribution Fund (51)	\$920,531	\$960,412
Contingency Reserve Fund (53) <u>Excludes:</u> 460 repair of buildings, 700 property/equipment, 3300 community services & all transfers.	\$105,312	\$0
Activity Fund (56) Excludes all reimbursements and 700 property/equipment.	\$39,151	\$32,641
Total General Education Expenditures Sum of Funds 06-56 <u>May use higher of</u> : Total General Education Expenditures or ADA per Pupil for MOE.	\$11,133,687	\$11,345,027
Average Daily Attendance (ADA) Submitted to KIDS web application on EOYA collection.	631.23	868.24
Expenditure Per Pupil		
Total General Education Expenditures ÷ ADA <u>May use higher of:</u> Total General Education Expenditures or Expenditure per Pupil for MOE.	\$17,638	\$13,067

For more information, contact:

Sara (Barnes) McCullah Assistant Director School Finance (785) 296-4972 <u>smccullah@ksde.org</u>



Kansas State Department of Education 900 S.W. Jackson Street, Suite 356 Topeka, Kansas 66612-1212

(785) 296-3201

www.ksde.org

ITI F

(Revised 9-29-2023)

Maintenance of Effort

2023-2024 LOCAL CONSOLIDATED PLAN

The following are the USD's general education expenditures for Title I Maintenance of Effort. 2020-2021 expenditures are from the 2021-2022 USD budget and 2021-2022 expenditures are from the 2022-2023 USD budget.

D0494 Syracuse	2020-2021 Actuals	2021-2022 Actuals
General Fund (06) <u>Excludes:</u> all federal revenue (except PL 874), reimbursements, 460 repair of buildings, 700 property/equipment, 3300 community services, 4300 architectural and engineering services, and transfers (except Special Reserve Fund).	\$2,875,564	\$2,880,296
Supplemental General Fund (08) <u>Excludes:</u> reimbursements, 460 repair of buildings, 700 property/equipment, 3300 community services, 4300 architectural & engineering services & transfers.	\$930,040	\$1,183,160
Adult Education Fund (10) <u>Excludes:</u> federal aid & 700 property/equipment.	\$0	\$0
Preschool-Aged At-Risk (4 Year Olds) Fund (11) <u>Excludes:</u> federal aid, reimbursements & 700 property/equipment.	\$70,286	\$72,739
At Risk (K-12) Fund (13) <u>Excludes:</u> federal aid, reimbursements & 700 property/equipment.	\$1,016,806	\$1,194,155
Bilingual Education Fund (14) <u>Excludes:</u> federal aid & 700 property/equipment.	\$281,389	\$195,090
Virtual Education Fund (15) <u>Excludes:</u> 700 property/equipment.	\$0	\$0
Driver Training Fund (18) <u>Excludes:</u> 700 property/equipment.	\$0	\$0
Extraordinary School Program Fund (22) Excludes 700 property/equipment.	\$0	\$0
Food Service Fund (24) <u>Excludes:</u> student receipts, adult receipts, federal aid & 700 property/equipment.	\$105,653	\$0





D0494 Syracuse	2020-2021 Actuals	2021-2022 Actuals
Professional Development Fund (26) <u>Excludes:</u> federal aid & 700 property/equipment.	\$8,922	\$86,137
Parent Education Program Fund (28) Excludes federal aid and 700 property/equipment.	\$0	\$0
Summer School Fund (29) <u>Excludes:</u> federal aid, 700 property/equipment & 3300 community services.	\$0	\$0
Special Education Fund (30) <u>Excludes:</u> federal aid, 700 property/equipment & 3300 community services.	\$553,623	\$580,428
Career & Technical Education Fund (34) <u>Excludes:</u> federal aid, 700 property/equipment & 3300 community services.	\$153,702	\$177,245
Special Liability Expense Fund (42)	\$0	\$0
KPERS Special Retirement Contribution Fund (51)	\$469,184	\$491,094
Contingency Reserve Fund (53) <u>Excludes:</u> 460 repair of buildings, 700 property/equipment, 3300 community services & all transfers.	\$0	\$0
Activity Fund (56) Excludes all reimbursements and 700 property/equipment.	\$44,362	\$49,500
Total General Education Expenditures Sum of Funds 06-56 <u>May use higher of</u> : Total General Education Expenditures or ADA per Pupil for MOE.	\$6,509,531	\$6,909,844
Average Daily Attendance (ADA) Submitted to KIDS web application on EOYA collection.	501.02	517.25
Expenditure Per Pupil		
Total General Education Expenditures ÷ ADA <u>May use higher of</u> : Total General Education Expenditures or Expenditure per Pupil for MOE.	\$12,993	\$13,359

For more information, contact:

Sara (Barnes) McCullah Assistant Director School Finance (785) 296-4972 <u>smccullah@ksde.org</u>



Kansas State Department of Education 900 S.W. Jackson Street, Suite 356 Topeka, Kansas 66612-1212

(785) 296-3201

www.ksde.org

ITI F

(Revised 9-29-2023)

Maintenance of Effort

2023-2024 LOCAL CONSOLIDATED PLAN

The following are the USD's general education expenditures for Title I Maintenance of Effort. 2020-2021 expenditures are from the 2021-2022 USD budget and 2021-2022 expenditures are from the 2022-2023 USD budget.

D0495 Ft Larned	2020-2021 Actuals	2021-2022 Actuals
General Fund (06) <u>Excludes:</u> all federal revenue (except PL 874), reimbursements, 460 repair of buildings, 700 property/equipment, 3300 community services, 4300 architectural and engineering services, and transfers (except Special Reserve Fund).	\$5,423,630	\$5,452,227
Supplemental General Fund (08) <u>Excludes:</u> reimbursements, 460 repair of buildings, 700 property/equipment, 3300 community services, 4300 architectural & engineering services & transfers.	\$358,418	\$723,273
Adult Education Fund (10) <u>Excludes:</u> federal aid & 700 property/equipment.	\$0	\$0
Preschool-Aged At-Risk (4 Year Olds) Fund (11) <u>Excludes:</u> federal aid, reimbursements & 700 property/equipment.	\$36,746	\$39,074
At Risk (K-12) Fund (13) <u>Excludes:</u> federal aid, reimbursements & 700 property/equipment.	\$1,548,433	\$1,436,349
Bilingual Education Fund (14) <u>Excludes:</u> federal aid & 700 property/equipment.	\$31,180	\$26,083
Virtual Education Fund (15) Excludes: 700 property/equipment.	\$0	\$0
Driver Training Fund (18) <u>Excludes:</u> 700 property/equipment.	\$11,039	\$19,924
Extraordinary School Program Fund (22) Excludes 700 property/equipment.	\$0	\$0
Food Service Fund (24) <u>Excludes:</u> student receipts, adult receipts, federal aid & 700 property/equipment.	\$0	\$0





Maintenance of Effort

2023-2024 LOCAL CONSOLIDATED PLAN

D0495 Ft Larned	2020-2021 Actuals	2021-2022 Actuals
Professional Development Fund (26) Excludes: federal aid & 700 property/equipment.	\$22,782	\$27,744
Parent Education Program Fund (28) Excludes federal aid and 700 property/equipment.	\$50,209	\$52,851
Summer School Fund (29) <u>Excludes:</u> federal aid, 700 property/equipment & 3300 community services.	\$0	\$0
Special Education Fund (30) <u>Excludes:</u> federal aid, 700 property/equipment & 3300 community services.	\$1,700,652	\$1,795,181
Career & Technical Education Fund (34) <u>Excludes:</u> federal aid, 700 property/equipment & 3300 community services.	\$171,471	\$183,705
Special Liability Expense Fund (42)	\$0	\$0
KPERS Special Retirement Contribution Fund (51)	\$1,097,170	\$1,104,950
Contingency Reserve Fund (53) <u>Excludes:</u> 460 repair of buildings, 700 property/equipment, 3300 community services & all transfers.	\$0	\$0
Activity Fund (56) Excludes all reimbursements and 700 property/equipment.	\$39,000	\$75,000
Total General Education Expenditures Sum of Funds 06-56 <u>May use higher of</u> : Total General Education Expenditures or ADA per Pupil for MOE.	\$10,490,730	\$10,936,361
Average Daily Attendance (ADA) Submitted to KIDS web application on EOYA collection.	804.47	875.14
Expenditure Per Pupil		
Total General Education Expenditures ÷ ADA <u>May use higher of</u> : Total General Education Expenditures or Expenditure per Pupil for MOE.	\$13,041	\$12,497

For more information, contact:

Sara (Barnes) McCullah Assistant Director School Finance (785) 296-4972 smccullah@ksde.org



Kansas State Department of Education 900 S.W. Jackson Street, Suite 356 Topeka, Kansas 66612-1212

(785) 296-3201

www.ksde.org

ITI F

(Revised 9-29-2023)

Maintenance of Effort

2023-2024 LOCAL CONSOLIDATED PLAN

The following are the USD's general education expenditures for Title I Maintenance of Effort. 2020-2021 expenditures are from the 2021-2022 USD budget and 2021-2022 expenditures are from the 2022-2023 USD budget.

D0496 Pawnee Heights	2020-2021 Actuals	2021-2022 Actuals
General Fund (06) <u>Excludes:</u> all federal revenue (except PL 874), reimbursements, 460 repair of buildings, 700 property/equipment, 3300 community services, 4300 architectural and engineering services, and transfers (except Special Reserve Fund).	\$1,408,361	\$1,324,877
Supplemental General Fund (08) <u>Excludes:</u> reimbursements, 460 repair of buildings, 700 property/equipment, 3300 community services, 4300 architectural & engineering services & transfers.	\$312,003	\$218,616
Adult Education Fund (10) <u>Excludes:</u> federal aid & 700 property/equipment.	\$0	\$0
Preschool-Aged At-Risk (4 Year Olds) Fund (11) <u>Excludes:</u> federal aid, reimbursements & 700 property/equipment.	\$0	\$18,543
At Risk (K-12) Fund (13) <u>Excludes:</u> federal aid, reimbursements & 700 property/equipment.	\$143,957	\$258,129
Bilingual Education Fund (14) <u>Excludes:</u> federal aid & 700 property/equipment.	\$2,741	\$941
Virtual Education Fund (15) Excludes: 700 property/equipment.	\$13,740	\$8,677
Driver Training Fund (18) <u>Excludes:</u> 700 property/equipment.	\$2,418	\$2,723
Extraordinary School Program Fund (22) Excludes 700 property/equipment.	\$0	\$0
Food Service Fund (24) <u>Excludes:</u> student receipts, adult receipts, federal aid & 700 property/equipment.	\$33,070	\$20,152





Maintenance of Effort

2023-2024 LOCAL CONSOLIDATED PLAN

D0496 Pawnee Heights	2020-2021 Actuals	2021-2022 Actuals
Professional Development Fund (26) Excludes: federal aid & 700 property/equipment.	\$4,562	\$7,155
Parent Education Program Fund (28) Excludes federal aid and 700 property/equipment.	\$0	\$0
Summer School Fund (29) <u>Excludes:</u> federal aid, 700 property/equipment & 3300 community services.	\$0	\$0
Special Education Fund (30) <u>Excludes:</u> federal aid, 700 property/equipment & 3300 community services.	\$274,121	\$287,353
Career & Technical Education Fund (34) <u>Excludes:</u> federal aid, 700 property/equipment & 3300 community services.	\$0	\$0
Special Liability Expense Fund (42)	\$0	\$0
KPERS Special Retirement Contribution Fund (51)	\$164,353	\$170,117
Contingency Reserve Fund (53) <u>Excludes:</u> 460 repair of buildings, 700 property/equipment, 3300 community services & all transfers.	\$0	\$40,567
Activity Fund (56) Excludes all reimbursements and 700 property/equipment.	\$22,000	\$25,500
Total General Education Expenditures Sum of Funds 06-56 <u>May use higher of</u> : Total General Education Expenditures or ADA per Pupil for MOE.	\$2,381,326	\$2,383,350
Average Daily Attendance (ADA) Submitted to KIDS web application on EOYA collection.	153.44	150.90
Expenditure Per Pupil		
Total General Education Expenditures ÷ ADA <u>May use higher of:</u> Total General Education Expenditures or Expenditure per Pupil for MOE.	\$15,520	\$15,794

For more information, contact:

Sara (Barnes) McCullah Assistant Director School Finance (785) 296-4972 <u>smccullah@ksde.org</u>



Kansas State Department of Education 900 S.W. Jackson Street, Suite 356 Topeka, Kansas 66612-1212

(785) 296-3201

www.ksde.org

ITI F

(Revised 9-29-2023)

Maintenance of Effort

2023-2024 LOCAL CONSOLIDATED PLAN

The following are the USD's general education expenditures for Title I Maintenance of Effort. 2020-2021 expenditures are from the 2021-2022 USD budget and 2021-2022 expenditures are from the 2022-2023 USD budget.

D0497 Lawrence	2020-2021 Actuals	2021-2022 Actuals
General Fund (06) <u>Excludes:</u> all federal revenue (except PL 874), reimbursements, 460 repair of buildings, 700 property/equipment, 3300 community services, 4300 architectural and engineering services, and transfers (except Special Reserve Fund).	\$49,754,704	\$47,335,202
Supplemental General Fund (08) <u>Excludes:</u> reimbursements, 460 repair of buildings, 700 property/equipment, 3300 community services, 4300 architectural & engineering services & transfers.	\$16,449,746	\$16,367,782
Adult Education Fund (10) <u>Excludes:</u> federal aid & 700 property/equipment.	\$374,161	\$388,132
Preschool-Aged At-Risk (4 Year Olds) Fund (11) <u>Excludes:</u> federal aid, reimbursements & 700 property/equipment.	\$447,908	\$416,625
At Risk (K-12) Fund (13) <u>Excludes:</u> federal aid, reimbursements & 700 property/equipment.	\$7,323,025	\$7,925,937
Bilingual Education Fund (14) <u>Excludes:</u> federal aid & 700 property/equipment.	\$725,808	\$730,720
Virtual Education Fund (15) Excludes: 700 property/equipment.	\$5,253,231	\$4,478,440
Driver Training Fund (18) <u>Excludes:</u> 700 property/equipment.	\$33,592	\$118
Extraordinary School Program Fund (22) Excludes 700 property/equipment.	\$0	\$0
Food Service Fund (24) <u>Excludes:</u> student receipts, adult receipts, federal aid & 700 property/equipment.	\$0	\$0





D0497 Lawrence	2020-2021 Actuals	2021-2022 Actuals
Professional Development Fund (26) Excludes: federal aid & 700 property/equipment.	\$291,882	\$213,709
Parent Education Program Fund (28) Excludes federal aid and 700 property/equipment.	\$180,600	\$178,122
Summer School Fund (29) <u>Excludes:</u> federal aid, 700 property/equipment & 3300 community services.	\$24,919	\$25,604
Special Education Fund (30) <u>Excludes:</u> federal aid, 700 property/equipment & 3300 community services.	\$23,176,812	\$22,876,312
Career & Technical Education Fund (34) <u>Excludes:</u> federal aid, 700 property/equipment & 3300 community services.	\$1,733,930	\$1,750,102
Special Liability Expense Fund (42)	\$0	\$0
KPERS Special Retirement Contribution Fund (51)	\$10,756,607	\$11,008,377
Contingency Reserve Fund (53) <u>Excludes:</u> 460 repair of buildings, 700 property/equipment, 3300 community services & all transfers.	\$392,558	\$24,039
Activity Fund (56) Excludes all reimbursements and 700 property/equipment.	\$183,833	\$349,806
Total General Education Expenditures Sum of Funds 06-56 <u>May use higher of</u> : Total General Education Expenditures or ADA per Pupil for MOE.	\$117,103,316	\$114,069,027
Average Daily Attendance (ADA) Submitted to KIDS web application on EOYA collection.	10,284.94	9,653.26
Expenditure Per Pupil		
Total General Education Expenditures ÷ ADA <u>May use higher of</u> : Total General Education Expenditures or Expenditure per Pupil for MOE.	\$11,386	\$11,817

For more information, contact:

Sara (Barnes) McCullah Assistant Director School Finance (785) 296-4972 <u>smccullah@ksde.org</u>



Kansas State Department of Education 900 S.W. Jackson Street, Suite 356 Topeka, Kansas 66612-1212

(785) 296-3201

www.ksde.org

ITI F

(Revised 9-29-2023)

Maintenance of Effort

2023-2024 LOCAL CONSOLIDATED PLAN

The following are the USD's general education expenditures for Title I Maintenance of Effort. 2020-2021 expenditures are from the 2021-2022 USD budget and 2021-2022 expenditures are from the 2022-2023 USD budget.

D0498 Valley Heights	2020-2021 Actuals	2021-2022 Actuals
General Fund (06) <u>Excludes:</u> all federal revenue (except PL 874), reimbursements, 460 repair of buildings, 700 property/equipment, 3300 community services, 4300 architectural and engineering services, and transfers (except Special Reserve Fund).	\$2,770,931	\$2,770,959
Supplemental General Fund (08) <u>Excludes:</u> reimbursements, 460 repair of buildings, 700 property/equipment, 3300 community services, 4300 architectural & engineering services & transfers.	\$637,122	\$762,872
Adult Education Fund (10) <u>Excludes:</u> federal aid & 700 property/equipment.	\$0	\$0
Preschool-Aged At-Risk (4 Year Olds) Fund (11) <u>Excludes:</u> federal aid, reimbursements & 700 property/equipment.	\$25,130	\$20,676
At Risk (K-12) Fund (13) <u>Excludes:</u> federal aid, reimbursements & 700 property/equipment.	\$372,830	\$348,450
Bilingual Education Fund (14) <u>Excludes:</u> federal aid & 700 property/equipment.	\$3,198	\$1,200
Virtual Education Fund (15) Excludes: 700 property/equipment.	\$0	\$0
Driver Training Fund (18) <u>Excludes:</u> 700 property/equipment.	\$6,301	\$8,116
Extraordinary School Program Fund (22) Excludes 700 property/equipment.	\$0	\$0
Food Service Fund (24) <u>Excludes:</u> student receipts, adult receipts, federal aid & 700 property/equipment.	\$2,309	\$0





D0498 Valley Heights	2020-2021 Actuals	2021-2022 Actuals
Professional Development Fund (26) Excludes: federal aid & 700 property/equipment.	\$22,089	\$20,275
Parent Education Program Fund (28) Excludes federal aid and 700 property/equipment.	\$96,320	\$91,357
Summer School Fund (29) <u>Excludes:</u> federal aid, 700 property/equipment & 3300 community services.	\$0	\$0
Special Education Fund (30) <u>Excludes:</u> federal aid, 700 property/equipment & 3300 community services.	\$856,218	\$825,877
Career & Technical Education Fund (34) <u>Excludes:</u> federal aid, 700 property/equipment & 3300 community services.	\$112,662	\$144,141
Special Liability Expense Fund (42)	\$0	\$0
KPERS Special Retirement Contribution Fund (51)	\$413,297	\$433,911
Contingency Reserve Fund (53) <u>Excludes:</u> 460 repair of buildings, 700 property/equipment, 3300 community services & all transfers.	\$0	\$0
Activity Fund (56) Excludes all reimbursements and 700 property/equipment.	\$81,749	\$99,889
Total General Education Expenditures Sum of Funds 06-56 <u>May use higher of</u> : Total General Education Expenditures or ADA per Pupil for MOE.	\$5,400,156	\$5,527,723
Average Daily Attendance (ADA) Submitted to KIDS web application on EOYA collection.	403.17	396.26
Expenditure Per Pupil		
Total General Education Expenditures ÷ ADA <u>May use higher of</u> : Total General Education Expenditures or Expenditure per Pupil for MOE.	\$13,394	\$13,950

For more information, contact:

Sara (Barnes) McCullah Assistant Director School Finance (785) 296-4972 <u>smccullah@ksde.org</u>



Kansas State Department of Education 900 S.W. Jackson Street, Suite 356 Topeka, Kansas 66612-1212

(785) 296-3201

www.ksde.org

ITI F

(Revised 9-29-2023)

Maintenance of Effort

2023-2024 LOCAL CONSOLIDATED PLAN

The following are the USD's general education expenditures for Title I Maintenance of Effort. 2020-2021 expenditures are from the 2021-2022 USD budget and 2021-2022 expenditures are from the 2022-2023 USD budget.

D0499 Galena	2020-2021 Actuals	2021-2022 Actuals
General Fund (06) <u>Excludes:</u> all federal revenue (except PL 874), reimbursements, 460 repair of buildings, 700 property/equipment, 3300 community services, 4300 architectural and engineering services, and transfers (except Special Reserve Fund).	\$5,643,057	\$4,821,070
Supplemental General Fund (08) <u>Excludes:</u> reimbursements, 460 repair of buildings, 700 property/equipment, 3300 community services, 4300 architectural & engineering services & transfers.	\$397,504	\$1,202,256
Adult Education Fund (10) <u>Excludes:</u> federal aid & 700 property/equipment.	\$0	\$0
Preschool-Aged At-Risk (4 Year Olds) Fund (11) <u>Excludes:</u> federal aid, reimbursements & 700 property/equipment.	\$73,185	\$73,682
At Risk (K-12) Fund (13) <u>Excludes:</u> federal aid, reimbursements & 700 property/equipment.	\$1,010,375	\$1,263,844
Bilingual Education Fund (14) <u>Excludes:</u> federal aid & 700 property/equipment.	\$0	\$0
Virtual Education Fund (15) Excludes: 700 property/equipment.	\$21,500	\$35,000
Driver Training Fund (18) <u>Excludes:</u> 700 property/equipment.	\$12,324	\$16,520
Extraordinary School Program Fund (22) Excludes 700 property/equipment.	\$0	\$0
Food Service Fund (24) <u>Excludes:</u> student receipts, adult receipts, federal aid & 700 property/equipment.	\$0	\$0





D0499 Galena	2020-2021 Actuals	2021-2022 Actuals
Professional Development Fund (26) Excludes: federal aid & 700 property/equipment.	\$10,120	\$150
Parent Education Program Fund (28) Excludes federal aid and 700 property/equipment.	\$9,600	\$0
Summer School Fund (29) <u>Excludes:</u> federal aid, 700 property/equipment & 3300 community services.	\$0	\$0
Special Education Fund (30) <u>Excludes:</u> federal aid, 700 property/equipment & 3300 community services.	\$1,287,736	\$1,274,416
Career & Technical Education Fund (34) <u>Excludes:</u> federal aid, 700 property/equipment & 3300 community services.	\$208,821	\$187,293
Special Liability Expense Fund (42)	\$0	\$0
KPERS Special Retirement Contribution Fund (51)	\$759,150	\$784,528
Contingency Reserve Fund (53) <u>Excludes:</u> 460 repair of buildings, 700 property/equipment, 3300 community services & all transfers.	\$0	\$100,320
Activity Fund (56) Excludes all reimbursements and 700 property/equipment.	\$0	\$24,816
Total General Education Expenditures Sum of Funds 06-56 <u>May use higher of</u> : Total General Education Expenditures or ADA per Pupil for MOE.	\$9,433,372	\$9,783,895
Average Daily Attendance (ADA) Submitted to KIDS web application on EOYA collection.	771.41	758.60
Expenditure Per Pupil		
Total General Education Expenditures ÷ ADA <u>May use higher of</u> : Total General Education Expenditures or Expenditure per Pupil for MOE.	\$12,229	\$12,897

For more information, contact:

Sara (Barnes) McCullah Assistant Director School Finance (785) 296-4972 <u>smccullah@ksde.org</u>



Kansas State Department of Education 900 S.W. Jackson Street, Suite 356 Topeka, Kansas 66612-1212

(785) 296-3201

www.ksde.org

ITI F

(Revised 9-29-2023)

Maintenance of Effort

2023-2024 LOCAL CONSOLIDATED PLAN

The following are the USD's general education expenditures for Title I Maintenance of Effort. 2020-2021 expenditures are from the 2021-2022 USD budget and 2021-2022 expenditures are from the 2022-2023 USD budget.

D0500 Kansas City	2020-2021 Actuals	2021-2022 Actuals
General Fund (06) <u>Excludes:</u> all federal revenue (except PL 874), reimbursements, 460 repair of buildings, 700 property/equipment, 3300 community services, 4300 architectural and engineering services, and transfers (except Special Reserve Fund).	\$101,084,346	\$100,051,417
Supplemental General Fund (08) <u>Excludes:</u> reimbursements, 460 repair of buildings, 700 property/equipment, 3300 community services, 4300 architectural & engineering services & transfers.	\$38,751,963	\$43,406,039
Adult Education Fund (10) <u>Excludes:</u> federal aid & 700 property/equipment.	\$0	\$0
Preschool-Aged At-Risk (4 Year Olds) Fund (11) Excludes: federal aid, reimbursements & 700 property/equipment.	\$757,390	\$1,140,310
At Risk (K-12) Fund (13) <u>Excludes:</u> federal aid, reimbursements & 700 property/equipment.	\$33,777,244	\$52,239,292
Bilingual Education Fund (14) <u>Excludes:</u> federal aid & 700 property/equipment.	\$7,597,966	\$7,590,540
Virtual Education Fund (15) Excludes: 700 property/equipment.	\$641,591	\$1,241,996
Driver Training Fund (18) <u>Excludes:</u> 700 property/equipment.	\$0	\$0
Extraordinary School Program Fund (22) Excludes 700 property/equipment.	\$0	\$0
Food Service Fund (24) <u>Excludes:</u> student receipts, adult receipts, federal aid & 700 property/equipment.	\$3,708,306	\$0





D0500 Kansas City	2020-2021 Actuals	2021-2022 Actuals
Professional Development Fund (26) Excludes: federal aid & 700 property/equipment.	\$0	\$0
Parent Education Program Fund (28) Excludes federal aid and 700 property/equipment.	\$1,093,976	\$1,270,046
Summer School Fund (29) <u>Excludes:</u> federal aid, 700 property/equipment & 3300 community services.	\$0	\$0
Special Education Fund (30) <u>Excludes:</u> federal aid, 700 property/equipment & 3300 community services.	\$23,997,188	\$25,765,363
Career & Technical Education Fund (34) <u>Excludes:</u> federal aid, 700 property/equipment & 3300 community services.	\$2,192,225	\$2,764,155
Special Liability Expense Fund (42)	\$0	\$0
KPERS Special Retirement Contribution Fund (51)	\$25,431,848	\$27,445,307
Contingency Reserve Fund (53) <u>Excludes:</u> 460 repair of buildings, 700 property/equipment, 3300 community services & all transfers.	\$3,250,701	\$3,496,000
Activity Fund (56) Excludes all reimbursements and 700 property/equipment.	\$8,646	\$62,680
Total General Education Expenditures Sum of Funds 06-56 <u>May use higher of</u> : Total General Education Expenditures or ADA per Pupil for MOE.	\$242,293,390	\$266,473,145
Average Daily Attendance (ADA) Submitted to KIDS web application on EOYA collection.	18,750.87	18,512.97
Expenditure Per Pupil		
Total General Education Expenditures ÷ ADA <u>May use higher of</u> : Total General Education Expenditures or Expenditure per Pupil for MOE.	\$12,922	\$14,394

For more information, contact:

Sara (Barnes) McCullah Assistant Director School Finance (785) 296-4972 <u>smccullah@ksde.org</u>



Kansas State Department of Education 900 S.W. Jackson Street, Suite 356 Topeka, Kansas 66612-1212

(785) 296-3201

www.ksde.org

ITI F

(Revised 9-29-2023)

Maintenance of Effort

2023-2024 LOCAL CONSOLIDATED PLAN

The following are the USD's general education expenditures for Title I Maintenance of Effort. 2020-2021 expenditures are from the 2021-2022 USD budget and 2021-2022 expenditures are from the 2022-2023 USD budget.

D0501 Topeka Public Schools	2020-2021 Actuals	2021-2022 Actuals
General Fund (06) <u>Excludes:</u> all federal revenue (except PL 874), reimbursements, 460 repair of buildings, 700 property/equipment, 3300 community services, 4300 architectural and engineering services, and transfers (except Special Reserve Fund).	\$59,737,012	\$56,509,697
Supplemental General Fund (08) <u>Excludes:</u> reimbursements, 460 repair of buildings, 700 property/equipment, 3300 community services, 4300 architectural & engineering services & transfers.	\$6,685,590	\$9,276,030
Adult Education Fund (10) <u>Excludes:</u> federal aid & 700 property/equipment.	\$0	\$0
Preschool-Aged At-Risk (4 Year Olds) Fund (11) <u>Excludes:</u> federal aid, reimbursements & 700 property/equipment.	\$1,297,712	\$1,115,835
At Risk (K-12) Fund (13) <u>Excludes:</u> federal aid, reimbursements & 700 property/equipment.	\$26,416,682	\$24,686,560
Bilingual Education Fund (14) <u>Excludes:</u> federal aid & 700 property/equipment.	\$3,941,261	\$3,758,502
Virtual Education Fund (15) Excludes: 700 property/equipment.	\$2,481	\$494,788
Driver Training Fund (18) <u>Excludes:</u> 700 property/equipment.	\$0	\$0
Extraordinary School Program Fund (22) Excludes 700 property/equipment.	\$0	\$0
Food Service Fund (24) <u>Excludes:</u> student receipts, adult receipts, federal aid & 700 property/equipment.	\$0	\$0





D0501 Topeka Public Schools	2020-2021 Actuals	2021-2022 Actuals
Professional Development Fund (26) Excludes: federal aid & 700 property/equipment.	\$226,789	\$229,129
Parent Education Program Fund (28) Excludes federal aid and 700 property/equipment.	\$498,121	\$538,447
Summer School Fund (29) <u>Excludes:</u> federal aid, 700 property/equipment & 3300 community services.	\$70,794	\$13,358
Special Education Fund (30) <u>Excludes:</u> federal aid, 700 property/equipment & 3300 community services.	\$33,112,617	\$35,367,682
Career & Technical Education Fund (34) <u>Excludes:</u> federal aid, 700 property/equipment & 3300 community services.	\$2,856,343	\$2,972,667
Special Liability Expense Fund (42)	\$249,386	\$238,436
KPERS Special Retirement Contribution Fund (51)	\$15,913,365	\$16,721,336
Contingency Reserve Fund (53) <u>Excludes:</u> 460 repair of buildings, 700 property/equipment, 3300 community services & all transfers.	\$512,058	\$1,500,000
Activity Fund (56) Excludes all reimbursements and 700 property/equipment.	\$117,733	\$168,025
Total General Education Expenditures Sum of Funds 06-56 <u>May use higher of</u> : Total General Education Expenditures or ADA per Pupil for MOE.	\$151,637,944	\$153,590,492
Average Daily Attendance (ADA) Submitted to KIDS web application on EOYA collection.	11,455.90	11,180.10
Expenditure Per Pupil		
Total General Education Expenditures ÷ ADA <u>May use higher of</u> : Total General Education Expenditures or Expenditure per Pupil for MOE.	\$13,237	\$13,738

For more information, contact:

Sara (Barnes) McCullah Assistant Director School Finance (785) 296-4972 <u>smccullah@ksde.org</u>



Kansas State Department of Education 900 S.W. Jackson Street, Suite 356 Topeka, Kansas 66612-1212

(785) 296-3201

www.ksde.org

Maintenance of Effort

2023-2024 LOCAL CONSOLIDATED PLAN

The following are the USD's general education expenditures for Title I Maintenance of Effort. 2020-2021 expenditures are from the 2021-2022 USD budget and 2021-2022 expenditures are from the 2022-2023 USD budget.

D0502 Lewis	2020-2021 Actuals	2021-2022 Actuals
General Fund (06) <u>Excludes:</u> all federal revenue (except PL 874), reimbursements, 460 repair of buildings, 700 property/equipment, 3300 community services, 4300 architectural and engineering services, and transfers (except Special Reserve Fund).	\$1,113,438	\$987,162
Supplemental General Fund (08) <u>Excludes:</u> reimbursements, 460 repair of buildings, 700 property/equipment, 3300 community services, 4300 architectural & engineering services & transfers.	\$0	\$0
Adult Education Fund (10) <u>Excludes:</u> federal aid & 700 property/equipment.	\$0	\$0
Preschool-Aged At-Risk (4 Year Olds) Fund (11) <u>Excludes:</u> federal aid, reimbursements & 700 property/equipment.	\$831	\$27,696
At Risk (K-12) Fund (13) <u>Excludes:</u> federal aid, reimbursements & 700 property/equipment.	\$116,108	\$271,242
Bilingual Education Fund (14) <u>Excludes:</u> federal aid & 700 property/equipment.	\$62,502	\$72,577
Virtual Education Fund (15) Excludes: 700 property/equipment.	\$0	\$0
Driver Training Fund (18) <u>Excludes:</u> 700 property/equipment.	\$0	\$0
Extraordinary School Program Fund (22) Excludes 700 property/equipment.	\$0	\$0
Food Service Fund (24) <u>Excludes:</u> student receipts, adult receipts, federal aid & 700 property/equipment.	\$13,773	\$22,764





D0502 Lewis	2020-2021 Actuals	2021-2022 Actuals
Professional Development Fund (26) Excludes: federal aid & 700 property/equipment.	\$8,722	\$2,910
Parent Education Program Fund (28) Excludes federal aid and 700 property/equipment.	\$0	\$0
Summer School Fund (29) <u>Excludes:</u> federal aid, 700 property/equipment & 3300 community services.	\$0	\$0
Special Education Fund (30) <u>Excludes:</u> federal aid, 700 property/equipment & 3300 community services.	\$216,657	\$224,488
Career & Technical Education Fund (34) <u>Excludes:</u> federal aid, 700 property/equipment & 3300 community services.	\$0	\$2,610
Special Liability Expense Fund (42)	\$0	\$0
KPERS Special Retirement Contribution Fund (51)	\$112,165	\$117,399
Contingency Reserve Fund (53) <u>Excludes:</u> 460 repair of buildings, 700 property/equipment, 3300 community services & all transfers.	\$4,000	\$0
Activity Fund (56) Excludes all reimbursements and 700 property/equipment.	\$5,711	\$4,245
Total General Education Expenditures Sum of Funds 06-56 <u>May use higher of</u> : Total General Education Expenditures or ADA per Pupil for MOE.	\$1,653,907	\$1,733,093
Average Daily Attendance (ADA) Submitted to KIDS web application on EOYA collection.	73.06	73.48
Expenditure Per Pupil		
Total General Education Expenditures ÷ ADA <u>May use higher of:</u> Total General Education Expenditures or Expenditure per Pupil for MOE.	\$22,638	\$23,586

For more information, contact:

Sara (Barnes) McCullah Assistant Director School Finance (785) 296-4972 <u>smccullah@ksde.org</u>



Kansas State Department of Education 900 S.W. Jackson Street, Suite 356 Topeka, Kansas 66612-1212

(785) 296-3201

www.ksde.org

ITI F

(Revised 9-29-2023)

Maintenance of Effort

2023-2024 LOCAL CONSOLIDATED PLAN

The following are the USD's general education expenditures for Title I Maintenance of Effort. 2020-2021 expenditures are from the 2021-2022 USD budget and 2021-2022 expenditures are from the 2022-2023 USD budget.

D0503 Parsons	2020-2021 Actuals	2021-2022 Actuals
General Fund (06) <u>Excludes:</u> all federal revenue (except PL 874), reimbursements, 460 repair of buildings, 700 property/equipment, 3300 community services, 4300 architectural and engineering services, and transfers (except Special Reserve Fund).	\$6,606,361	\$5,599,565
Supplemental General Fund (08) <u>Excludes:</u> reimbursements, 460 repair of buildings, 700 property/equipment, 3300 community services, 4300 architectural & engineering services & transfers.	\$2,003,758	\$2,060,060
Adult Education Fund (10) <u>Excludes:</u> federal aid & 700 property/equipment.	\$0	\$0
Preschool-Aged At-Risk (4 Year Olds) Fund (11) <u>Excludes:</u> federal aid, reimbursements & 700 property/equipment.	\$120,111	\$115,074
At Risk (K-12) Fund (13) <u>Excludes:</u> federal aid, reimbursements & 700 property/equipment.	\$1,999,800	\$3,154,959
Bilingual Education Fund (14) <u>Excludes:</u> federal aid & 700 property/equipment.	\$11,879	\$22,000
Virtual Education Fund (15) Excludes: 700 property/equipment.	\$38,500	\$21,000
Driver Training Fund (18) <u>Excludes:</u> 700 property/equipment.	\$24,035	\$16,833
Extraordinary School Program Fund (22) Excludes 700 property/equipment.	\$0	\$0
Food Service Fund (24) <u>Excludes:</u> student receipts, adult receipts, federal aid & 700 property/equipment.	\$0	\$73,215





D0503 Parsons	2020-2021 Actuals	2021-2022 Actuals
Professional Development Fund (26) Excludes: federal aid & 700 property/equipment.	\$14,121	\$15,051
Parent Education Program Fund (28) Excludes federal aid and 700 property/equipment.	\$0	\$0
Summer School Fund (29) <u>Excludes:</u> federal aid, 700 property/equipment & 3300 community services.	\$0	\$0
Special Education Fund (30) <u>Excludes:</u> federal aid, 700 property/equipment & 3300 community services.	\$2,149,919	\$2,212,705
Career & Technical Education Fund (34) <u>Excludes:</u> federal aid, 700 property/equipment & 3300 community services.	\$395,836	\$460,080
Special Liability Expense Fund (42)	\$0	\$0
KPERS Special Retirement Contribution Fund (51)	\$1,127,023	\$1,260,300
Contingency Reserve Fund (53) <u>Excludes:</u> 460 repair of buildings, 700 property/equipment, 3300 community services & all transfers.	\$0	\$0
Activity Fund (56) Excludes all reimbursements and 700 property/equipment.	\$90,887	\$57,102
Total General Education Expenditures Sum of Funds 06-56 <u>May use higher of</u> : Total General Education Expenditures or ADA per Pupil for MOE.	\$14,582,230	\$15,067,944
Average Daily Attendance (ADA) Submitted to KIDS web application on EOYA collection.	1,175.70	1,197.50
Expenditure Per Pupil		
Total General Education Expenditures ÷ ADA <u>May use higher of:</u> Total General Education Expenditures or Expenditure per Pupil for MOE.	\$12,403	\$12,583

For more information, contact:

Sara (Barnes) McCullah Assistant Director School Finance (785) 296-4972 <u>smccullah@ksde.org</u>



Kansas State Department of Education 900 S.W. Jackson Street, Suite 356 Topeka, Kansas 66612-1212

(785) 296-3201

www.ksde.org

ITI F

(Revised 9-29-2023)

Maintenance of Effort

2023-2024 LOCAL CONSOLIDATED PLAN

The following are the USD's general education expenditures for Title I Maintenance of Effort. 2020-2021 expenditures are from the 2021-2022 USD budget and 2021-2022 expenditures are from the 2022-2023 USD budget.

D0504 Oswego	2020-2021 Actuals	2021-2022 Actuals
General Fund (06) <u>Excludes:</u> all federal revenue (except PL 874), reimbursements, 460 repair of buildings, 700 property/equipment, 3300 community services, 4300 architectural and engineering services, and transfers (except Special Reserve Fund).	\$3,274,854	\$3,104,185
Supplemental General Fund (08) <u>Excludes:</u> reimbursements, 460 repair of buildings, 700 property/equipment, 3300 community services, 4300 architectural & engineering services & transfers.	\$741,108	\$814,807
Adult Education Fund (10) Excludes: federal aid & 700 property/equipment.	\$0	\$0
Preschool-Aged At-Risk (4 Year Olds) Fund (11) Excludes: federal aid, reimbursements & 700 property/equipment.	\$63,017	\$87,840
At Risk (K-12) Fund (13) Excludes: federal aid, reimbursements & 700 property/equipment.	\$549,385	\$461,468
Bilingual Education Fund (14) Excludes: federal aid & 700 property/equipment.	\$0	\$0
Virtual Education Fund (15) Excludes: 700 property/equipment.	\$0	\$0
Driver Training Fund (18) Excludes: 700 property/equipment.	\$0	\$0
Extraordinary School Program Fund (22) Excludes 700 property/equipment.	\$0	\$0
Food Service Fund (24) <u>Excludes:</u> student receipts, adult receipts, federal aid & 700 property/equipment.	\$41,166	\$0





D0504 Oswego	2020-2021 Actuals	2021-2022 Actuals
Professional Development Fund (26) Excludes: federal aid & 700 property/equipment.	\$22,088	\$6,171
Parent Education Program Fund (28) Excludes federal aid and 700 property/equipment.	\$8,000	\$0
Summer School Fund (29) <u>Excludes:</u> federal aid, 700 property/equipment & 3300 community services.	\$0	\$0
Special Education Fund (30) <u>Excludes:</u> federal aid, 700 property/equipment & 3300 community services.	\$755,445	\$765,374
Career & Technical Education Fund (34) <u>Excludes:</u> federal aid, 700 property/equipment & 3300 community services.	\$124,652	\$125,056
Special Liability Expense Fund (42)	\$0	\$0
KPERS Special Retirement Contribution Fund (51)	\$493,469	\$489,727
Contingency Reserve Fund (53) <u>Excludes:</u> 460 repair of buildings, 700 property/equipment, 3300 community services & all transfers.	\$0	\$0
Activity Fund (56) Excludes all reimbursements and 700 property/equipment.	\$24,341	\$21,464
Total General Education Expenditures Sum of Funds 06-56 <u>May use higher of</u> : Total General Education Expenditures or ADA per Pupil for MOE.	\$6,097,525	\$5,876,092
Average Daily Attendance (ADA) Submitted to KIDS web application on EOYA collection.	402.03	402.79
Expenditure Per Pupil		
Total General Education Expenditures ÷ ADA <u>May use higher of:</u> Total General Education Expenditures or Expenditure per Pupil for MOE.	\$15,167	\$14,588

For more information, contact:

Sara (Barnes) McCullah Assistant Director School Finance (785) 296-4972 <u>smccullah@ksde.org</u>



Kansas State Department of Education 900 S.W. Jackson Street, Suite 356 Topeka, Kansas 66612-1212

(785) 296-3201

www.ksde.org

ITI F

(Revised 9-29-2023)

Maintenance of Effort

2023-2024 LOCAL CONSOLIDATED PLAN

The following are the USD's general education expenditures for Title I Maintenance of Effort. 2020-2021 expenditures are from the 2021-2022 USD budget and 2021-2022 expenditures are from the 2022-2023 USD budget.

D0505 Chetopa-St.Paul	2020-2021 Actuals	2021-2022 Actuals
General Fund (06) <u>Excludes:</u> all federal revenue (except PL 874), reimbursements, 460 repair of buildings, 700 property/equipment, 3300 community services, 4300 architectural and engineering services, and transfers (except Special Reserve Fund).	\$2,481,458	\$2,424,209
Supplemental General Fund (08) <u>Excludes:</u> reimbursements, 460 repair of buildings, 700 property/equipment, 3300 community services, 4300 architectural & engineering services & transfers.	\$942,790	\$954,446
Adult Education Fund (10) <u>Excludes:</u> federal aid & 700 property/equipment.	\$0	\$0
Preschool-Aged At-Risk (4 Year Olds) Fund (11) <u>Excludes:</u> federal aid, reimbursements & 700 property/equipment.	\$17,954	\$62,900
At Risk (K-12) Fund (13) Excludes: federal aid, reimbursements & 700 property/equipment.	\$451,115	\$531,798
Bilingual Education Fund (14) <u>Excludes:</u> federal aid & 700 property/equipment.	\$0	\$1,350
Virtual Education Fund (15) Excludes: 700 property/equipment.	\$10,676	\$4,442
Driver Training Fund (18) <u>Excludes:</u> 700 property/equipment.	\$0	\$0
Extraordinary School Program Fund (22) Excludes 700 property/equipment.	\$0	\$0
Food Service Fund (24) <u>Excludes:</u> student receipts, adult receipts, federal aid & 700 property/equipment.	\$47,449	\$38,880





Maintenance of Effort

2023-2024 LOCAL CONSOLIDATED PLAN

D0505 Chetopa-St.Paul	2020-2021 Actuals	2021-2022 Actuals
Professional Development Fund (26) Excludes: federal aid & 700 property/equipment.	\$13,938	\$8,099
Parent Education Program Fund (28) Excludes federal aid and 700 property/equipment.	\$0	\$0
Summer School Fund (29) <u>Excludes:</u> federal aid, 700 property/equipment & 3300 community services.	\$0	\$0
Special Education Fund (30) <u>Excludes:</u> federal aid, 700 property/equipment & 3300 community services.	\$653,996	\$660,647
Career & Technical Education Fund (34) <u>Excludes:</u> federal aid, 700 property/equipment & 3300 community services.	\$189,365	\$220,127
Special Liability Expense Fund (42)	\$0	\$0
KPERS Special Retirement Contribution Fund (51)	\$416,281	\$443,519
Contingency Reserve Fund (53) <u>Excludes:</u> 460 repair of buildings, 700 property/equipment, 3300 community services & all transfers.	\$0	\$0
Activity Fund (56) Excludes all reimbursements and 700 property/equipment.	\$11,863	\$20,109
Total General Education Expenditures Sum of Funds 06-56 <u>May use higher of</u> : Total General Education Expenditures or ADA per Pupil for MOE.	\$5,236,885	\$5,370,526
Average Daily Attendance (ADA) Submitted to KIDS web application on EOYA collection.	346.39	344.45
Expenditure Per Pupil		
Total General Education Expenditures ÷ ADA <u>May use higher of</u> : Total General Education Expenditures or Expenditure per Pupil for MOE.	\$15,118	\$15,592

For more information, contact:

Sara (Barnes) McCullah Assistant Director School Finance (785) 296-4972 smccullah@ksde.org



Kansas State Department of Education 900 S.W. Jackson Street, Suite 356 Topeka, Kansas 66612-1212

(785) 296-3201

www.ksde.org

ITI F

(Revised 9-29-2023)

Maintenance of Effort

2023-2024 LOCAL CONSOLIDATED PLAN

The following are the USD's general education expenditures for Title I Maintenance of Effort. 2020-2021 expenditures are from the 2021-2022 USD budget and 2021-2022 expenditures are from the 2022-2023 USD budget.

D0506 Labette County	2020-2021 Actuals	2021-2022 Actuals
General Fund (06) <u>Excludes:</u> all federal revenue (except PL 874), reimbursements, 460 repair of buildings, 700 property/equipment, 3300 community services, 4300 architectural and engineering services, and transfers (except Special Reserve Fund).	\$8,528,861	\$7,982,829
Supplemental General Fund (08) <u>Excludes:</u> reimbursements, 460 repair of buildings, 700 property/equipment, 3300 community services, 4300 architectural & engineering services & transfers.	\$1,684,991	\$2,136,079
Adult Education Fund (10) Excludes: federal aid & 700 property/equipment.	\$0	\$0
Preschool-Aged At-Risk (4 Year Olds) Fund (11) <u>Excludes:</u> federal aid, reimbursements & 700 property/equipment.	\$13,114	\$105,075
At Risk (K-12) Fund (13) <u>Excludes:</u> federal aid, reimbursements & 700 property/equipment.	\$1,633,549	\$1,750,389
Bilingual Education Fund (14) <u>Excludes:</u> federal aid & 700 property/equipment.	\$0	\$0
Virtual Education Fund (15) Excludes: 700 property/equipment.	\$0	\$20,000
Driver Training Fund (18) <u>Excludes:</u> 700 property/equipment.	\$10,390	\$10,856
Extraordinary School Program Fund (22) Excludes 700 property/equipment.	\$0	\$0
Food Service Fund (24) <u>Excludes:</u> student receipts, adult receipts, federal aid & 700 property/equipment.	\$0	\$0





D0506 Labette County	2020-2021 Actuals	2021-2022 Actuals
Professional Development Fund (26) Excludes: federal aid & 700 property/equipment.	\$39,734	\$33,647
Parent Education Program Fund (28) Excludes federal aid and 700 property/equipment.	\$16,000	\$18,000
Summer School Fund (29) <u>Excludes:</u> federal aid, 700 property/equipment & 3300 community services.	\$0	\$0
Special Education Fund (30) <u>Excludes:</u> federal aid, 700 property/equipment & 3300 community services.	\$2,466,814	\$2,558,895
Career & Technical Education Fund (34) <u>Excludes:</u> federal aid, 700 property/equipment & 3300 community services.	\$318,000	\$330,848
Special Liability Expense Fund (42)	\$0	\$0
KPERS Special Retirement Contribution Fund (51)	\$1,270,807	\$1,336,645
Contingency Reserve Fund (53) <u>Excludes:</u> 460 repair of buildings, 700 property/equipment, 3300 community services & all transfers.	\$130,819	\$95
Activity Fund (56) Excludes all reimbursements and 700 property/equipment.	\$57,573	\$75,790
Total General Education Expenditures Sum of Funds 06-56 <u>May use higher of</u> : Total General Education Expenditures or ADA per Pupil for MOE.	\$16,170,652	\$16,359,148
Average Daily Attendance (ADA) Submitted to KIDS web application on EOYA collection.	1,381.27	1,379.27
Expenditure Per Pupil		
Total General Education Expenditures ÷ ADA <u>May use higher of</u> : Total General Education Expenditures or Expenditure per Pupil for MOE.	\$11,707	\$11,861

For more information, contact:

Sara (Barnes) McCullah Assistant Director School Finance (785) 296-4972 <u>smccullah@ksde.org</u>



Kansas State Department of Education 900 S.W. Jackson Street, Suite 356 Topeka, Kansas 66612-1212

(785) 296-3201

www.ksde.org

ITI F

(Revised 9-29-2023)

Maintenance of Effort

2023-2024 LOCAL CONSOLIDATED PLAN

The following are the USD's general education expenditures for Title I Maintenance of Effort. 2020-2021 expenditures are from the 2021-2022 USD budget and 2021-2022 expenditures are from the 2022-2023 USD budget.

D0507 Satanta	2020-2021 Actuals	2021-2022 Actuals
General Fund (06) <u>Excludes:</u> all federal revenue (except PL 874), reimbursements, 460 repair of buildings, 700 property/equipment, 3300 community services, 4300 architectural and engineering services, and transfers (except Special Reserve Fund).	\$1,778,739	\$1,787,314
Supplemental General Fund (08) <u>Excludes:</u> reimbursements, 460 repair of buildings, 700 property/equipment, 3300 community services, 4300 architectural & engineering services & transfers.	\$331,451	\$370,316
Adult Education Fund (10) <u>Excludes:</u> federal aid & 700 property/equipment.	\$0	\$0
Preschool-Aged At-Risk (4 Year Olds) Fund (11) <u>Excludes:</u> federal aid, reimbursements & 700 property/equipment.	\$37,549	\$48,433
At Risk (K-12) Fund (13) <u>Excludes:</u> federal aid, reimbursements & 700 property/equipment.	\$483,957	\$534,886
Bilingual Education Fund (14) <u>Excludes:</u> federal aid & 700 property/equipment.	\$207,041	\$227,000
Virtual Education Fund (15) Excludes: 700 property/equipment.	\$0	\$0
Driver Training Fund (18) <u>Excludes:</u> 700 property/equipment.	\$0	\$0
Extraordinary School Program Fund (22) Excludes 700 property/equipment.	\$0	\$0
Food Service Fund (24) <u>Excludes:</u> student receipts, adult receipts, federal aid & 700 property/equipment.	\$24,786	\$41,360





D0507 Satanta	2020-2021 Actuals	2021-2022 Actuals
Professional Development Fund (26) <u>Excludes:</u> federal aid & 700 property/equipment.	\$24,405	\$23,524
Parent Education Program Fund (28) Excludes federal aid and 700 property/equipment.	\$0	\$0
Summer School Fund (29) <u>Excludes:</u> federal aid, 700 property/equipment & 3300 community services.	\$0	\$0
Special Education Fund (30) <u>Excludes:</u> federal aid, 700 property/equipment & 3300 community services.	\$285,426	\$256,214
Career & Technical Education Fund (34) <u>Excludes:</u> federal aid, 700 property/equipment & 3300 community services.	\$205,919	\$200,629
Special Liability Expense Fund (42)	\$0	\$0
KPERS Special Retirement Contribution Fund (51)	\$328,435	\$348,542
Contingency Reserve Fund (53) <u>Excludes:</u> 460 repair of buildings, 700 property/equipment, 3300 community services & all transfers.	\$0	\$97,595
Activity Fund (56) Excludes all reimbursements and 700 property/equipment.	\$28,531	\$45,211
Total General Education Expenditures Sum of Funds 06-56 <u>May use higher of</u> : Total General Education Expenditures or ADA per Pupil for MOE.	\$3,736,239	\$3,981,024
Average Daily Attendance (ADA) Submitted to KIDS web application on EOYA collection.	236.97	225.95
Expenditure Per Pupil		
Total General Education Expenditures ÷ ADA <u>May use higher of</u> : Total General Education Expenditures or Expenditure per Pupil for MOE.	\$15,767	\$17,619

For more information, contact:

Sara (Barnes) McCullah Assistant Director School Finance (785) 296-4972 <u>smccullah@ksde.org</u>



Kansas State Department of Education 900 S.W. Jackson Street, Suite 356 Topeka, Kansas 66612-1212

(785) 296-3201

www.ksde.org

ITI F

(Revised 9-29-2023)

Maintenance of Effort

2023-2024 LOCAL CONSOLIDATED PLAN

The following are the USD's general education expenditures for Title I Maintenance of Effort. 2020-2021 expenditures are from the 2021-2022 USD budget and 2021-2022 expenditures are from the 2022-2023 USD budget.

D0508 Baxter Springs	2020-2021 Actuals	2021-2022 Actuals
General Fund (06) <u>Excludes:</u> all federal revenue (except PL 874), reimbursements, 460 repair of buildings, 700 property/equipment, 3300 community services, 4300 architectural and engineering services, and transfers (except Special Reserve Fund).	\$6,541,267	\$5,445,765
Supplemental General Fund (08) <u>Excludes:</u> reimbursements, 460 repair of buildings, 700 property/equipment, 3300 community services, 4300 architectural & engineering services & transfers.	\$23,640	\$994,434
Adult Education Fund (10) <u>Excludes:</u> federal aid & 700 property/equipment.	\$0	\$0
Preschool-Aged At-Risk (4 Year Olds) Fund (11) <u>Excludes:</u> federal aid, reimbursements & 700 property/equipment.	\$89,262	\$71,462
At Risk (K-12) Fund (13) <u>Excludes:</u> federal aid, reimbursements & 700 property/equipment.	\$1,098,269	\$1,394,509
Bilingual Education Fund (14) <u>Excludes:</u> federal aid & 700 property/equipment.	\$24,561	\$27,475
Virtual Education Fund (15) Excludes: 700 property/equipment.	\$126,997	\$142,711
Driver Training Fund (18) <u>Excludes:</u> 700 property/equipment.	\$14,657	\$9,567
Extraordinary School Program Fund (22) Excludes 700 property/equipment.	\$0	\$0
Food Service Fund (24) <u>Excludes:</u> student receipts, adult receipts, federal aid & 700 property/equipment.	\$4,469	\$57,755





D0508 Baxter Springs	2020-2021 Actuals	2021-2022 Actuals
Professional Development Fund (26) Excludes: federal aid & 700 property/equipment.	\$6,319	\$10,829
Parent Education Program Fund (28) Excludes federal aid and 700 property/equipment.	\$0	\$0
Summer School Fund (29) <u>Excludes:</u> federal aid, 700 property/equipment & 3300 community services.	\$0	\$0
Special Education Fund (30) <u>Excludes:</u> federal aid, 700 property/equipment & 3300 community services.	\$1,424,590	\$1,403,879
Career & Technical Education Fund (34) <u>Excludes:</u> federal aid, 700 property/equipment & 3300 community services.	\$421,360	\$374,159
Special Liability Expense Fund (42)	\$0	\$0
KPERS Special Retirement Contribution Fund (51)	\$850,041	\$879,990
Contingency Reserve Fund (53) <u>Excludes:</u> 460 repair of buildings, 700 property/equipment, 3300 community services & all transfers.	\$0	\$0
Activity Fund (56) Excludes all reimbursements and 700 property/equipment.	\$19,012	\$30,543
Total General Education Expenditures Sum of Funds 06-56 <u>May use higher of</u> : Total General Education Expenditures or ADA per Pupil for MOE.	\$10,644,444	\$10,843,078
Average Daily Attendance (ADA) Submitted to KIDS web application on EOYA collection.	811.80	790.71
Expenditure Per Pupil		
Total General Education Expenditures ÷ ADA <u>May use higher of:</u> Total General Education Expenditures or Expenditure per Pupil for MOE.	\$13,112	\$13,713

For more information, contact:

Sara (Barnes) McCullah Assistant Director School Finance (785) 296-4972 <u>smccullah@ksde.org</u>



Kansas State Department of Education 900 S.W. Jackson Street, Suite 356 Topeka, Kansas 66612-1212

(785) 296-3201

www.ksde.org

ITI F

(Revised 9-29-2023)

Maintenance of Effort

2023-2024 LOCAL CONSOLIDATED PLAN

The following are the USD's general education expenditures for Title I Maintenance of Effort. 2020-2021 expenditures are from the 2021-2022 USD budget and 2021-2022 expenditures are from the 2022-2023 USD budget.

D0509 South Haven	2020-2021 Actuals	2021-2022 Actuals
General Fund (06) <u>Excludes:</u> all federal revenue (except PL 874), reimbursements, 460 repair of buildings, 700 property/equipment, 3300 community services, 4300 architectural and engineering services, and transfers (except Special Reserve Fund).	\$1,320,490	\$1,548,439
Supplemental General Fund (08) <u>Excludes:</u> reimbursements, 460 repair of buildings, 700 property/equipment, 3300 community services, 4300 architectural & engineering services & transfers.	\$503,409	\$498,038
Adult Education Fund (10) <u>Excludes:</u> federal aid & 700 property/equipment.	\$0	\$0
Preschool-Aged At-Risk (4 Year Olds) Fund (11) <u>Excludes:</u> federal aid, reimbursements & 700 property/equipment.	\$12,843	\$12,819
At Risk (K-12) Fund (13) <u>Excludes:</u> federal aid, reimbursements & 700 property/equipment.	\$160,000	\$190,000
Bilingual Education Fund (14) <u>Excludes:</u> federal aid & 700 property/equipment.	\$0	\$0
Virtual Education Fund (15) Excludes: 700 property/equipment.	\$0	\$0
Driver Training Fund (18) <u>Excludes:</u> 700 property/equipment.	\$2,189	\$1,988
Extraordinary School Program Fund (22) Excludes 700 property/equipment.	\$0	\$0
Food Service Fund (24) <u>Excludes:</u> student receipts, adult receipts, federal aid & 700 property/equipment.	\$4,083	\$0





D0509 South Haven	2020-2021 Actuals	2021-2022 Actuals
Professional Development Fund (26) Excludes: federal aid & 700 property/equipment.	\$20,032	\$0
Parent Education Program Fund (28) Excludes federal aid and 700 property/equipment.	\$0	\$0
Summer School Fund (29) <u>Excludes:</u> federal aid, 700 property/equipment & 3300 community services.	\$0	\$0
Special Education Fund (30) <u>Excludes:</u> federal aid, 700 property/equipment & 3300 community services.	\$439,050	\$470,505
Career & Technical Education Fund (34) <u>Excludes:</u> federal aid, 700 property/equipment & 3300 community services.	\$176,275	\$180,505
Special Liability Expense Fund (42)	\$0	\$0
KPERS Special Retirement Contribution Fund (51)	\$221,675	\$239,288
Contingency Reserve Fund (53) <u>Excludes:</u> 460 repair of buildings, 700 property/equipment, 3300 community services & all transfers.	\$0	\$0
Activity Fund (56) Excludes all reimbursements and 700 property/equipment.	\$24,352	\$27,373
Total General Education Expenditures Sum of Funds 06-56 <u>May use higher of</u> : Total General Education Expenditures or ADA per Pupil for MOE.	\$2,884,398	\$3,168,955
Average Daily Attendance (ADA) Submitted to KIDS web application on EOYA collection.	199.93	200.71
Expenditure Per Pupil		
Total General Education Expenditures ÷ ADA <u>May use higher of:</u> Total General Education Expenditures or Expenditure per Pupil for MOE.	\$14,427	\$15,789

For more information, contact:

Sara (Barnes) McCullah Assistant Director School Finance (785) 296-4972 <u>smccullah@ksde.org</u>



Kansas State Department of Education 900 S.W. Jackson Street, Suite 356 Topeka, Kansas 66612-1212

(785) 296-3201

www.ksde.org

Maintenance of Effort

2023-2024 LOCAL CONSOLIDATED PLAN

The following are the USD's general education expenditures for Title I Maintenance of Effort. 2020-2021 expenditures are from the 2021-2022 USD budget and 2021-2022 expenditures are from the 2022-2023 USD budget.

D0511 Attica	2020-2021 Actuals	2021-2022 Actuals
General Fund (06) <u>Excludes:</u> all federal revenue (except PL 874), reimbursements, 460 repair of buildings, 700 property/equipment, 3300 community services, 4300 architectural and engineering services, and transfers (except Special Reserve Fund).	\$1,407,365	\$1,402,742
Supplemental General Fund (08) <u>Excludes:</u> reimbursements, 460 repair of buildings, 700 property/equipment, 3300 community services, 4300 architectural & engineering services & transfers.	\$408,061	\$414,135
Adult Education Fund (10) <u>Excludes:</u> federal aid & 700 property/equipment.	\$0	\$0
Preschool-Aged At-Risk (4 Year Olds) Fund (11) <u>Excludes:</u> federal aid, reimbursements & 700 property/equipment.	\$9,138	\$9,412
At Risk (K-12) Fund (13) <u>Excludes:</u> federal aid, reimbursements & 700 property/equipment.	\$135,000	\$118,463
Bilingual Education Fund (14) <u>Excludes:</u> federal aid & 700 property/equipment.	\$0	\$0
Virtual Education Fund (15) <u>Excludes:</u> 700 property/equipment.	\$0	\$0
Driver Training Fund (18) <u>Excludes:</u> 700 property/equipment.	\$0	\$4,396
Extraordinary School Program Fund (22) Excludes 700 property/equipment.	\$0	\$0
Food Service Fund (24) <u>Excludes:</u> student receipts, adult receipts, federal aid & 700 property/equipment.	\$14,238	\$68,402





D0511 Attica	2020-2021 Actuals	2021-2022 Actuals
Professional Development Fund (26) Excludes: federal aid & 700 property/equipment.	\$6,694	\$1,771
Parent Education Program Fund (28) Excludes federal aid and 700 property/equipment.	\$0	\$0
Summer School Fund (29) <u>Excludes:</u> federal aid, 700 property/equipment & 3300 community services.	\$0	\$0
Special Education Fund (30) <u>Excludes:</u> federal aid, 700 property/equipment & 3300 community services.	\$295,672	\$345,853
Career & Technical Education Fund (34) <u>Excludes:</u> federal aid, 700 property/equipment & 3300 community services.	\$14,164	\$15,530
Special Liability Expense Fund (42)	\$0	\$0
KPERS Special Retirement Contribution Fund (51)	\$211,315	\$225,944
Contingency Reserve Fund (53) <u>Excludes:</u> 460 repair of buildings, 700 property/equipment, 3300 community services & all transfers.	\$7,000	\$17,207
Activity Fund (56) Excludes all reimbursements and 700 property/equipment.	\$59,095	\$50,291
Total General Education Expenditures Sum of Funds 06-56 <u>May use higher of</u> : Total General Education Expenditures or ADA per Pupil for MOE.	\$2,567,742	\$2,674,146
Average Daily Attendance (ADA) Submitted to KIDS web application on EOYA collection.	152.14	167.68
Expenditure Per Pupil		
Total General Education Expenditures ÷ ADA <u>May use higher of:</u> Total General Education Expenditures or Expenditure per Pupil for MOE.	\$16,877	\$15,948

For more information, contact:

Sara (Barnes) McCullah Assistant Director School Finance (785) 296-4972 <u>smccullah@ksde.org</u>



Kansas State Department of Education 900 S.W. Jackson Street, Suite 356 Topeka, Kansas 66612-1212

(785) 296-3201

www.ksde.org

ITI F

(Revised 9-29-2023)

Maintenance of Effort

2023-2024 LOCAL CONSOLIDATED PLAN

The following are the USD's general education expenditures for Title I Maintenance of Effort. 2020-2021 expenditures are from the 2021-2022 USD budget and 2021-2022 expenditures are from the 2022-2023 USD budget.

D0512 Shawnee Mission Public Schools	2020-2021 Actuals	2021-2022 Actuals
General Fund (06) <u>Excludes:</u> all federal revenue (except PL 874), reimbursements, 460 repair of buildings, 700 property/equipment, 3300 community services, 4300 architectural and engineering services, and transfers (except Special Reserve Fund).	\$144,301,936	\$146,684,017
Supplemental General Fund (08) <u>Excludes:</u> reimbursements, 460 repair of buildings, 700 property/equipment, 3300 community services, 4300 architectural & engineering services & transfers.	\$20,875,635	\$18,667,817
Adult Education Fund (10) <u>Excludes:</u> federal aid & 700 property/equipment.	\$0	\$0
Preschool-Aged At-Risk (4 Year Olds) Fund (11) <u>Excludes:</u> federal aid, reimbursements & 700 property/equipment.	\$1,178,629	\$1,095,420
At Risk (K-12) Fund (13) <u>Excludes:</u> federal aid, reimbursements & 700 property/equipment.	\$20,568,236	\$21,317,253
Bilingual Education Fund (14) <u>Excludes:</u> federal aid & 700 property/equipment.	\$2,582,806	\$2,706,344
Virtual Education Fund (15) Excludes: 700 property/equipment.	\$152,969	\$106,421
Driver Training Fund (18) <u>Excludes:</u> 700 property/equipment.	\$0	\$0
Extraordinary School Program Fund (22) Excludes 700 property/equipment.	\$84,232	\$83,565
Food Service Fund (24) <u>Excludes:</u> student receipts, adult receipts, federal aid & 700 property/equipment.	\$11,756	\$0





D0512 Shawnee Mission Public Schools	2020-2021 Actuals	2021-2022 Actuals
Professional Development Fund (26) Excludes: federal aid & 700 property/equipment.	\$183,898	\$181,050
Parent Education Program Fund (28) Excludes federal aid and 700 property/equipment.	\$615,113	\$598,471
Summer School Fund (29) <u>Excludes:</u> federal aid, 700 property/equipment & 3300 community services.	\$204,474	\$320,481
Special Education Fund (30) <u>Excludes:</u> federal aid, 700 property/equipment & 3300 community services.	\$40,424,466	\$42,971,031
Career & Technical Education Fund (34) <u>Excludes:</u> federal aid, 700 property/equipment & 3300 community services.	\$5,400,599	\$5,893,469
Special Liability Expense Fund (42)	\$728,436	\$679,628
KPERS Special Retirement Contribution Fund (51)	\$25,536,619	\$27,058,198
Contingency Reserve Fund (53) <u>Excludes:</u> 460 repair of buildings, 700 property/equipment, 3300 community services & all transfers.	\$0	\$0
Activity Fund (56) Excludes all reimbursements and 700 property/equipment.	\$297,595	\$607,272
Total General Education Expenditures Sum of Funds 06-56 <u>May use higher of</u> : Total General Education Expenditures or ADA per Pupil for MOE.	\$263,147,399	\$268,970,437
Average Daily Attendance (ADA) Submitted to KIDS web application on EOYA collection.	22,920.14	23,369.55
Expenditure Per Pupil		
Total General Education Expenditures ÷ ADA <u>May use higher of</u> : Total General Education Expenditures or Expenditure per Pupil for MOE.	\$11,481	\$11,509

For more information, contact:

Sara (Barnes) McCullah Assistant Director School Finance (785) 296-4972 <u>smccullah@ksde.org</u>



Kansas State Department of Education 900 S.W. Jackson Street, Suite 356 Topeka, Kansas 66612-1212

(785) 296-3201

www.ksde.org