Title & Food Service Programs

D0101 ERIE-GALESBURG

2020-2021

1.	Unallowed Costs	108,047
2.	Restricted Direct + Unallowed Costs	6,168,369
3.	Restricted Indirect – Unallowed Costs	220,614
4.	Restricted Recovery Under or Over	16,349
5.	Restricted Net Cost - Unallowed Costs	236,963
6.	Restricted Rate	3.84%
7.	Unrestricted Direct + Unallowed Costs	5,599,764
8.	Unrestricted Indirect – Unallowed Costs	789,219
9.	Unrestricted Recovery Under or Over	16,396
10	. Unrestricted Net Cost – Unallowed Costs	805,615
11	. Unrestricted Rate	14.39%

I certify that the information contained herein conforms with the criteria in the OMB uniform administrative requirements guidance under 2 CFR 200 and education department general administrative regulations (EDGAR) 34 CFR parts 75.561 and 76.561 (b) and (c) is correct to the best of my knowledge and belief. No costs other than those incurred by this agency have been included in the indirect cost rate application. The same costs that have been treated as indirect costs have not been and will not be claimed as direct costs, and similar types of costs have been accorded consistent treatment. All expenditures detailed on the application form have been made, and records supporting them have been maintained and are available for audit.

We hereby apply for the indirect cost rates as listed above.

	Board of Education.
	June 25, 2020
Date	Date
	D. Cinj Museul
Superintendent or other authorized official	Craig Neuenswander, Director of School Finance

Above rates were computed by using 2018-2019 actual data from USD budget on file with the State Department of Education. Supplementary data was furnished by the local education agency.



Title & Food Service Programs

D01	102	CIN	ΔΛ	RR	\bigcap	1_F1	17	IGNI	
\cup \cup	$I \cup Z$		VI/¬	Γ	\cup \cap	1 – L I	\sim	IUII	

2020-2021

1.	Unallowed Costs	135,741
2.	Restricted Direct + Unallowed Costs	7,091,038
3.	Restricted Indirect – Unallowed Costs	121,565
4.	Restricted Recovery Under or Over	26,305
5.	Restricted Net Cost - Unallowed Costs	95,260
6.	Restricted Rate	1.34%
	(Line 3 + Line 2) × 100	
7.	Unrestricted Direct + Unallowed Costs	6,658,598
8.	Unrestricted Indirect – Unallowed Costs	554,005
9.	Unrestricted Recovery Under or Over	142,519
10	. Unrestricted Net Cost – Unallowed Costs	411,486
11	. Unrestricted Rate	6.18%

I certify that the information contained herein conforms with the criteria in the OMB uniform administrative requirements guidance under 2 CFR 200 and education department general administrative regulations (EDGAR) 34 CFR parts 75.561 and 76.561 (b) and (c) is correct to the best of my knowledge and belief. No costs other than those incurred by this agency have been included in the indirect cost rate application. The same costs that have been treated as indirect costs have not been and will not be claimed as direct costs, and similar types of costs have been accorded consistent treatment. All expenditures detailed on the application form have been made, and records supporting them have been maintained and are available for audit.

We hereby apply for the indirect cost rates as listed above.

	Board of Education.
	June 25, 2020
Date	Date Date
Superintendent or other authorized official	Craig Neuenswander, Director of School Finance

Above rates were computed by using 2018-2019 actual data from USD budget on file with the State Department of Education. Supplementary data was furnished by the local education agency.



Title & Food Service Programs

01	03 CHEYLIN	2020-2021
1.	Unallowed Costs	48,678
2.	Restricted Direct + Unallowed Costs	2,054,745
3.	Restricted Indirect – Unallowed Costs	159,347
4.	Restricted Recovery Under or Over	62,337
5.	Restricted Net Cost - Unallowed Costs	97,010
6.	Restricted Rate	4.72%
7.	Unrestricted Direct + Unallowed Costs	1,888,061
8.	Unrestricted Indirect – Unallowed Costs	326,031
9.	Unrestricted Recovery Under or Over	79,893
10	. Unrestricted Net Cost – Unallowed Costs	246,138
11	. Unrestricted Rate	13.04%

I certify that the information contained herein conforms with the criteria in the OMB uniform administrative requirements guidance under 2 CFR 200 and education department general administrative regulations (EDGAR) 34 CFR parts 75.561 and 76.561 (b) and (c) is correct to the best of my knowledge and belief. No costs other than those incurred by this agency have been included in the indirect cost rate application. The same costs that have been treated as indirect costs have not been and will not be claimed as direct costs, and similar types of costs have been accorded consistent treatment. All expenditures detailed on the application form have been made, and records supporting them have been maintained and are available for audit.

We hereby apply for the indirect cost rates as listed above.

	Board of Education.
	June 25, 2020
Date	Date Date
Superintendent or other authorized official	Craig Neuenswander, Director of School Finance

Above rates were computed by using 2018-2019 actual data from USD budget on file with the State Department of Education. Supplementary data was furnished by the local education agency.



Title & Food Service Programs

D0105 RAWLINS COUNTY	2020-2021
1. Unallowed Costs	61,271
2. Restricted Direct + Unallowed Costs	4,059,948
3. Restricted Indirect – Unallowed Costs	98,462
4. Restricted Recovery Under or Over	13,212
5. Restricted Net Cost – Unallowed Costs	111,674
6. Restricted Rate	2.75%
7. Unrestricted Direct + Unallowed Costs	3,637,045
8. Unrestricted Indirect – Unallowed Costs	521,365
9. Unrestricted Recovery Under or Over	31,841
10. Unrestricted Net Cost – Unallowed Costs	553,206

I certify that the information contained herein conforms with the criteria in the OMB uniform administrative requirements guidance under 2 CFR 200 and education department general administrative regulations (EDGAR) 34 CFR parts 75.561 and 76.561 (b) and (c) is correct to the best of my knowledge and belief. No costs other than those incurred by this agency have been included in the indirect cost rate application. The same costs that have been treated as indirect costs have not been and will not be claimed as direct costs, and similar types of costs have been accorded consistent treatment. All expenditures detailed on the application form have been made, and records supporting them have been maintained and are available for audit.

We hereby apply for the indirect cost rates as listed above.

(Line 10 ÷ Line 7) x 100

	Board of Education.
	June 25, 2020
Date	Date
	S. Cing / Kusan
Superintendent or other authorized official	Craig Neuenswander, Director of School Finance

Above rates were computed by using 2018-2019 actual data from USD budget on file with the State Department of Education. Supplementary data was furnished by the local education agency.



Title & Food Service Programs

001	06 WESTERN PLAINS	2020-2021
1.	Unallowed Costs	48,764
2.	Restricted Direct + Unallowed Costs	1,894,426
3.	Restricted Indirect – Unallowed Costs	238,283
4.	Restricted Recovery Under or Over	4,672
5.	Restricted Net Cost - Unallowed Costs	242,955
6.	Restricted Rate	12.82%
7.	Unrestricted Direct + Unallowed Costs	1,542,666
8.	Unrestricted Indirect – Unallowed Costs	590,043
9.	Unrestricted Recovery Under or Over	228,130
10). Unrestricted Net Cost – Unallowed Costs	818,173

I certify that the information contained herein conforms with the criteria in the OMB uniform administrative requirements guidance under 2 CFR 200 and education department general administrative regulations (EDGAR) 34 CFR parts 75.561 and 76.561 (b) and (c) is correct to the best of my knowledge and belief. No costs other than those incurred by this agency have been included in the indirect cost rate application. The same costs that have been treated as indirect costs have not been and will not be claimed as direct costs, and similar types of costs have been accorded consistent treatment. All expenditures detailed on the application form have been made, and records supporting them have been maintained and are available for audit.

We hereby apply for the indirect cost rates as listed above.

(Line 10 ÷ Line 7) x 100

	Board of Education.
	June 25, 2020
Date	Date
	S. Cing / Kusan
Superintendent or other authorized official	Craig Neuenswander, Director of School Finance

Above rates were computed by using 2018-2019 actual data from USD budget on file with the State Department of Education. Supplementary data was furnished by the local education agency.



Title & Food Service Programs

D0107 ROCK HILLS	2020-2021
1. Unallowed Costs	60,576
2. Restricted Direct + Unallowed Costs	4,200,067
3. Restricted Indirect – Unallowed Costs	165,281
4. Restricted Recovery Under or Over	22,546
5. Restricted Net Cost - Unallowed Costs	142,735
6. Restricted Rate	3.40%
7. Unrestricted Direct + Unallowed Costs	3,807,144
8. Unrestricted Indirect – Unallowed Costs	558,204
9. Unrestricted Recovery Under or Over	1,657
10. Unrestricted Net Cost – Unallowed Costs	559,861
11 Unrestricted Rate	14 71%

I certify that the information contained herein conforms with the criteria in the OMB uniform administrative requirements guidance under 2 CFR 200 and education department general administrative regulations (EDGAR) 34 CFR parts 75.561 and 76.561 (b) and (c) is correct to the best of my knowledge and belief. No costs other than those incurred by this agency have been included in the indirect cost rate application. The same costs that have been treated as indirect costs have not been and will not be claimed as direct costs, and similar types of costs have been accorded consistent treatment. All expenditures detailed on the application form have been made, and records supporting them have been maintained and are available for audit.

We hereby apply for the indirect cost rates as listed above.

(Line 10 ÷ Line 7) x 100

	Board of Education.
	June 25, 2020
Date	Date
	S. Cing / Kusan
Superintendent or other authorized official	Craig Neuenswander, Director of School Finance

Above rates were computed by using 2018-2019 actual data from USD budget on file with the State Department of Education. Supplementary data was furnished by the local education agency.



Title & Food Service Programs

D0108 WASHINGTON CO. SCHOOLS

2020-2021

1.	Unallowed Costs	117,053
2.	Restricted Direct + Unallowed Costs	4,539,487
3.	Restricted Indirect – Unallowed Costs	208,886
4.	Restricted Recovery Under or Over	4,800
5.	Restricted Net Cost – Unallowed Costs	213,686
6.	Restricted Rate	4.71%
	(Line 5 ÷ Line 2) x 100	
7.	Unrestricted Direct + Unallowed Costs	3,902,894
8.	Unrestricted Indirect - Unallowed Costs	845,479
9.	Unrestricted Recovery Under or Over	88,363
10	. Unrestricted Net Cost – Unallowed Costs	933,842
11	. Unrestricted Rate (Line 10 ÷ Line 7) x 100	23.93%

I certify that the information contained herein conforms with the criteria in the OMB uniform administrative requirements guidance under 2 CFR 200 and education department general administrative regulations (EDGAR) 34 CFR parts 75.561 and 76.561 (b) and (c) is correct to the best of my knowledge and belief. No costs other than those incurred by this agency have been included in the indirect cost rate application. The same costs that have been treated as indirect costs have not been and will not be claimed as direct costs, and similar types of costs have been accorded consistent treatment. All expenditures detailed on the application form have been made, and records supporting them have been maintained and are available for audit.

We hereby apply for the indirect cost rates as listed above.

	Board of Education.
	June 25, 2020
Date	Date /
	D. Cinj Museul
Superintendent or other authorized official	Craig Neuenswander, Director of School Finance

Above rates were computed by using 2018-2019 actual data from USD budget on file with the State Department of Education. Supplementary data was furnished by the local education agency.



Title & Food Service Programs

D0100	REPUBL	100	NITV
1707109	KEPUDI	Γ	$I \setminus I \setminus Y$

2020-2021

1.	Unallowed Costs	118,357
2.	Restricted Direct + Unallowed Costs	5,851,232
3.	Restricted Indirect – Unallowed Costs	173,502
4.	Restricted Recovery Under or Over	6,053
5.	Restricted Net Cost - Unallowed Costs	167,449
6.	Restricted Rate	2.86%
7.	Unrestricted Direct + Unallowed Costs	5,298,648
8.	Unrestricted Indirect – Unallowed Costs	726,086
9.	Unrestricted Recovery Under or Over	47,806
10	. Unrestricted Net Cost – Unallowed Costs	678,280
11	. Unrestricted Rate	12.80%

I certify that the information contained herein conforms with the criteria in the OMB uniform administrative requirements guidance under 2 CFR 200 and education department general administrative regulations (EDGAR) 34 CFR parts 75.561 and 76.561 (b) and (c) is correct to the best of my knowledge and belief. No costs other than those incurred by this agency have been included in the indirect cost rate application. The same costs that have been treated as indirect costs have not been and will not be claimed as direct costs, and similar types of costs have been accorded consistent treatment. All expenditures detailed on the application form have been made, and records supporting them have been maintained and are available for audit.

We hereby apply for the indirect cost rates as listed above.

	Board of Education.
	June 25, 2020
Date	Date Date
Superintendent or other authorized official	Craig Neuenswander, Director of School Finance

Above rates were computed by using 2018-2019 actual data from USD budget on file with the State Department of Education. Supplementary data was furnished by the local education agency.



Title & Food Service Programs

D0110	THUNDER	RIDGE	SCHOOLS
1 / () 1 ()		Γ Π Π Π Π	

2020-2021

1.	Unallowed Costs	38,333
2.	Restricted Direct + Unallowed Costs	3,283,555
3.	Restricted Indirect – Unallowed Costs	181,730
4.	Restricted Recovery Under or Over	28,876
5.	Restricted Net Cost - Unallowed Costs	152,854
6.	Restricted Rate	4.66%
	(Line 5 ÷ Line 2) x 100	
7.	Unrestricted Direct + Unallowed Costs	2,909,561
8.	Unrestricted Indirect – Unallowed Costs	555,724
9.	Unrestricted Recovery Under or Over	157,229
10	. Unrestricted Net Cost – Unallowed Costs	712,953
11	. Unrestricted Rate	24.50%

I certify that the information contained herein conforms with the criteria in the OMB uniform administrative requirements guidance under 2 CFR 200 and education department general administrative regulations (EDGAR) 34 CFR parts 75.561 and 76.561 (b) and (c) is correct to the best of my knowledge and belief. No costs other than those incurred by this agency have been included in the indirect cost rate application. The same costs that have been treated as indirect costs have not been and will not be claimed as direct costs, and similar types of costs have been accorded consistent treatment. All expenditures detailed on the application form have been made, and records supporting them have been maintained and are available for audit.

We hereby apply for the indirect cost rates as listed above.

	Board of Education.
	June 25, 2020
Date	Date
	D. Cin human
Superintendent or other authorized official	Craig Neuenswander, Director of School Finance

Above rates were computed by using 2018-2019 actual data from USD budget on file with the State Department of Education. Supplementary data was furnished by the local education agency.



Title & Food Service Programs

1	\bigcap	1	1	1	Γ	7	\cap	М	ΙD	<u> </u>	ΙΔ	Λ	1	۱۸	/ F	\subset	Γ <	\sim	`	10) (\cap	15	
	<i>)</i> (, ,	- 1	- 1	- 1	,	()	I M	Γ	- 1	$I \sim$	١I١	d .	VV) I	1) (- 1	1 (, (. ,	ר ו	,

2020-2021

1.	Unallowed Costs	64,226
2.	Restricted Direct + Unallowed Costs	4,449,604
3.	Restricted Indirect – Unallowed Costs	96,717
4.	Restricted Recovery Under or Over	81,665
5.	Restricted Net Cost - Unallowed Costs	15,052
6.	Restricted Rate	0.34%
7.	Unrestricted Direct + Unallowed Costs	3,964,638
8.	Unrestricted Indirect - Unallowed Costs	581,683
9.	Unrestricted Recovery Under or Over	13,275
10	. Unrestricted Net Cost – Unallowed Costs	594,958
11	. Unrestricted Rate	15.01%

I certify that the information contained herein conforms with the criteria in the OMB uniform administrative requirements guidance under 2 CFR 200 and education department general administrative regulations (EDGAR) 34 CFR parts 75.561 and 76.561 (b) and (c) is correct to the best of my knowledge and belief. No costs other than those incurred by this agency have been included in the indirect cost rate application. The same costs that have been treated as indirect costs have not been and will not be claimed as direct costs, and similar types of costs have been accorded consistent treatment. All expenditures detailed on the application form have been made, and records supporting them have been maintained and are available for audit.

We hereby apply for the indirect cost rates as listed above.

	Board of Education.
	June 25, 2020
Date	Date /
	D. Cin Museul
Superintendent or other authorized official	Craig Neuenswander, Director of School Finance

Above rates were computed by using 2018-2019 actual data from USD budget on file with the State Department of Education. Supplementary data was furnished by the local education agency.



Title & Food Service Programs

D0112 CENTRAL PLAINS	
1 Unallowed Costs	

2020-2021

1.	Unallowed Costs	107,887
2.	Restricted Direct + Unallowed Costs	6,882,288
3.	Restricted Indirect - Unallowed Costs	201,451
4.	Restricted Recovery Under or Over	14,486
5.	Restricted Net Cost - Unallowed Costs	215,937
6.	Restricted Rate(Line 5 ÷ Line 2) x 100	3.14%
7.	Unrestricted Direct + Unallowed Costs	6,138,415
8.	Unrestricted Indirect – Unallowed Costs	945,324
9.	Unrestricted Recovery Under or Over	383,522
10). Unrestricted Net Cost – Unallowed Costs	1,328,846
11	I. Unrestricted Rate (Line 10 ÷ Line 7) x 100	21.65%

I certify that the information contained herein conforms with the criteria in the OMB uniform administrative requirements guidance under 2 CFR 200 and education department general administrative regulations (EDGAR) 34 CFR parts 75.561 and 76.561 (b) and (c) is correct to the best of my knowledge and belief. No costs other than those incurred by this agency have been included in the indirect cost rate application. The same costs that have been treated as indirect costs have not been and will not be claimed as direct costs, and similar types of costs have been accorded consistent treatment. All expenditures detailed on the application form have been made, and records supporting them have been maintained and are available for audit.

We hereby apply for the indirect cost rates as listed above.

	Board of Education.
	June 25, 2020
Date	Date Date
Superintendent or other authorized official	Craig Neuenswander, Director of School Finance

Above rates were computed by using 2018-2019 actual data from USD budget on file with the State Department of Education. Supplementary data was furnished by the local education agency.



Title & Food Service Programs

D0113 PRAIRIE HILLS	2020-2021
1. Unallowed Costs	215,382
2. Restricted Direct + Unallowed Costs	11,596,480
3. Restricted Indirect – Unallowed Costs	873,187
4. Restricted Recovery Under or Over	332,478
5. Restricted Net Cost – Unallowed Costs	1,205,665
6. Restricted Rate	10.40%
7. Unrestricted Direct + Unallowed Costs	10,583,581
8. Unrestricted Indirect – Unallowed Costs	1,886,086
9. Unrestricted Recovery Under or Over	438,322
10. Unrestricted Net Cost – Unallowed Costs	2,324,408
11 Unrestricted Rate	21 96%

I certify that the information contained herein conforms with the criteria in the OMB uniform administrative requirements guidance under 2 CFR 200 and education department general administrative regulations (EDGAR) 34 CFR parts 75.561 and 76.561 (b) and (c) is correct to the best of my knowledge and belief. No costs other than those incurred by this agency have been included in the indirect cost rate application. The same costs that have been treated as indirect costs have not been and will not be claimed as direct costs, and similar types of costs have been accorded consistent treatment. All expenditures detailed on the application form have been made, and records supporting them have been maintained and are available for audit.

We hereby apply for the indirect cost rates as listed above.

(Line 10 ÷ Line 7) x 100

	Board of Education.
	June 25, 2020
Date	Date
	S. Cing / Kusan
Superintendent or other authorized official	Craig Neuenswander, Director of School Finance

Above rates were computed by using 2018-2019 actual data from USD budget on file with the State Department of Education. Supplementary data was furnished by the local education agency.



Title & Food Service Programs

D0114 RIVERSIDE	2020-2021
1. Unallowed Costs	138,336
2. Restricted Direct + Unallowed Costs	6,522,156
3. Restricted Indirect – Unallowed Costs	174,426
4. Restricted Recovery Under or Over	80,760
5. Restricted Net Cost – Unallowed Costs	93,666
6. Restricted Rate	1.44%
7. Unrestricted Direct + Unallowed Costs	5,983,097
8. Unrestricted Indirect – Unallowed Costs	713,485
9. Unrestricted Recovery Under or Over	252,371
10. Unrestricted Net Cost – Unallowed Costs	461,114
11 Unrestricted Rate	7 71%

I certify that the information contained herein conforms with the criteria in the OMB uniform administrative requirements guidance under 2 CFR 200 and education department general administrative regulations (EDGAR) 34 CFR parts 75.561 and 76.561 (b) and (c) is correct to the best of my knowledge and belief. No costs other than those incurred by this agency have been included in the indirect cost rate application. The same costs that have been treated as indirect costs have not been and will not be claimed as direct costs, and similar types of costs have been accorded consistent treatment. All expenditures detailed on the application form have been made, and records supporting them have been maintained and are available for audit.

We hereby apply for the indirect cost rates as listed above.

(Line 10 ÷ Line 7) x 100

	Board of Education.
	June 25, 2020
Date	Date Date
Superintendent or other authorized official	Craig Neuenswander, Director of School Finance

Above rates were computed by using 2018-2019 actual data from USD budget on file with the State Department of Education. Supplementary data was furnished by the local education agency.



Title & Food Service Programs

D0115 NEMAHA CENTRAL

2020-2021

1.	Unallowed Costs	130,027
2.	Restricted Direct + Unallowed Costs	6,537,228
3.	Restricted Indirect – Unallowed Costs	299,117
4.	Restricted Recovery Under or Over	5,332
5.	Restricted Net Cost – Unallowed Costs	293,785
6.	Restricted Rate	4.49%
7.	Unrestricted Direct + Unallowed Costs	5,982,215
8.	Unrestricted Indirect - Unallowed Costs	854,130
9.	Unrestricted Recovery Under or Over	58,759
10	. Unrestricted Net Cost – Unallowed Costs	912,889
11	. Unrestricted Rate (Line 10 ÷ Line 7) x 100	15.26%

I certify that the information contained herein conforms with the criteria in the OMB uniform administrative requirements guidance under 2 CFR 200 and education department general administrative regulations (EDGAR) 34 CFR parts 75.561 and 76.561 (b) and (c) is correct to the best of my knowledge and belief. No costs other than those incurred by this agency have been included in the indirect cost rate application. The same costs that have been treated as indirect costs have not been and will not be claimed as direct costs, and similar types of costs have been accorded consistent treatment. All expenditures detailed on the application form have been made, and records supporting them have been maintained and are available for audit.

We hereby apply for the indirect cost rates as listed above.

	Board of Education.
	June 25, 2020
Date	Date /
	D. Cinj Muse
Superintendent or other authorized official	Craig Neuenswander, Director of School Finance

Above rates were computed by using 2018-2019 actual data from USD budget on file with the State Department of Education. Supplementary data was furnished by the local education agency.



Title & Food Service Programs

$\mathbb{D}($	17	\cap	7	\subseteq	D		- 1	\vdash	/		\cap	١I	П	N	T	V (\subset	$\overline{}$	Ш	\cap		۱۱	\subset	
I ノし	1/	w	,	۱٦	ベ	ГΓ	_		Y	(l l	")	ΙN		Y	`	(()	ι.	, ,	``)

2020-2021

1.	Unallowed Costs	76,339
2.	Restricted Direct + Unallowed Costs	2,997,221
3.	Restricted Indirect – Unallowed Costs	86,445
4.	Restricted Recovery Under or Over	5,213
5.	Restricted Net Cost – Unallowed Costs	91,658
6.	Restricted Rate	3.06%
	(Line 5 ÷ Line 2) x 100	
7.	Unrestricted Direct + Unallowed Costs	2,680,702
8.	Unrestricted Indirect - Unallowed Costs	402,964
9.	Unrestricted Recovery Under or Over	16,500
10	. Unrestricted Net Cost – Unallowed Costs	386,464
11	. Unrestricted Rate(Line 10 ÷ Line 7) x 100	14.42%

I certify that the information contained herein conforms with the criteria in the OMB uniform administrative requirements guidance under 2 CFR 200 and education department general administrative regulations (EDGAR) 34 CFR parts 75.561 and 76.561 (b) and (c) is correct to the best of my knowledge and belief. No costs other than those incurred by this agency have been included in the indirect cost rate application. The same costs that have been treated as indirect costs have not been and will not be claimed as direct costs, and similar types of costs have been accorded consistent treatment. All expenditures detailed on the application form have been made, and records supporting them have been maintained and are available for audit.

We hereby apply for the indirect cost rates as listed above.

	Board of Education.
	June 25, 2020
Date	Date
	S. Cing / Kusan
Superintendent or other authorized official	Craig Neuenswander, Director of School Finance

Above rates were computed by using 2018-2019 actual data from USD budget on file with the State Department of Education. Supplementary data was furnished by the local education agency.



Title & Food Service Programs

D0202 TURNER-KANSAS CITY

2020-2021

1.	Unallowed Costs	666,132
2.	Restricted Direct + Unallowed Costs	40,640,161
3.	Restricted Indirect – Unallowed Costs	2,456,861
4.	Restricted Recovery Under or Over	366,608
5.	Restricted Net Cost - Unallowed Costs	2,823,469
6.	Restricted Rate	6.95%
7.	Unrestricted Direct + Unallowed Costs	35,133,327
8.	Unrestricted Indirect – Unallowed Costs	7,963,695
9.	Unrestricted Recovery Under or Over	1,095,843
10	. Unrestricted Net Cost – Unallowed Costs	9,059,538
11	. Unrestricted Rate	25.79%

I certify that the information contained herein conforms with the criteria in the OMB uniform administrative requirements guidance under 2 CFR 200 and education department general administrative regulations (EDGAR) 34 CFR parts 75.561 and 76.561 (b) and (c) is correct to the best of my knowledge and belief. No costs other than those incurred by this agency have been included in the indirect cost rate application. The same costs that have been treated as indirect costs have not been and will not be claimed as direct costs, and similar types of costs have been accorded consistent treatment. All expenditures detailed on the application form have been made, and records supporting them have been maintained and are available for audit.

We hereby apply for the indirect cost rates as listed above.

	Board of Education.		
	June 25, 2020		
Date	Date		
	D. Cig Musel		
Superintendent or other authorized official	Craig Neuenswander, Director of School Finance		

Above rates were computed by using 2018-2019 actual data from USD budget on file with the State Department of Education. Supplementary data was furnished by the local education agency.



Title & Food Service Programs

020	03 PIPER-KANSAS CITY	2020-2021
1.	Unallowed Costs	244,424
2.	Restricted Direct + Unallowed Costs	21,688,541
3.	Restricted Indirect – Unallowed Costs	882,834
4.	Restricted Recovery Under or Over	280,277
5.	Restricted Net Cost - Unallowed Costs	1,163,111
6.	Restricted Rate	5.36%
7.	Unrestricted Direct + Unallowed Costs	19,924,582
8.	Unrestricted Indirect – Unallowed Costs	2,646,793
9.	Unrestricted Recovery Under or Over	671,743
10	. Unrestricted Net Cost – Unallowed Costs	3,318,536

I certify that the information contained herein conforms with the criteria in the OMB uniform administrative requirements guidance under 2 CFR 200 and education department general administrative regulations (EDGAR) 34 CFR parts 75.561 and 76.561 (b) and (c) is correct to the best of my knowledge and belief. No costs other than those incurred by this agency have been included in the indirect cost rate application. The same costs that have been treated as indirect costs have not been and will not be claimed as direct costs, and similar types of costs have been accorded consistent treatment. All expenditures detailed on the application form have been made, and records supporting them have been maintained and are available for audit.

We hereby apply for the indirect cost rates as listed above.

(Line 10 ÷ Line 7) x 100

	Board of Education.	
	June 25, 2020	
Date	Date Date	
Superintendent or other authorized official	Craig Neuenswander, Director of School Finance	

Above rates were computed by using 2018-2019 actual data from USD budget on file with the State Department of Education. Supplementary data was furnished by the local education agency.



Title & Food Service Programs

2020-2021

1.	Unallowed Costs	421,396
2.	Restricted Direct + Unallowed Costs	28,064,578
3.	Restricted Indirect – Unallowed Costs	629,712
4.	Restricted Recovery Under or Over	141,514
5.	Restricted Net Cost - Unallowed Costs	771,226
6.	Restricted Rate	2.75%
	(Line 5 ÷ Line 2) x 100	
7.	Unrestricted Direct + Unallowed Costs	26,065,323
8.	Unrestricted Indirect - Unallowed Costs	2,628,967
9.	Unrestricted Recovery Under or Over	197,127
10	. Unrestricted Net Cost – Unallowed Costs	2,826,094
11	. Unrestricted Rate(Line 10 ÷ Line 7) x 100	10.84%

I certify that the information contained herein conforms with the criteria in the OMB uniform administrative requirements guidance under 2 CFR 200 and education department general administrative regulations (EDGAR) 34 CFR parts 75.561 and 76.561 (b) and (c) is correct to the best of my knowledge and belief. No costs other than those incurred by this agency have been included in the indirect cost rate application. The same costs that have been treated as indirect costs have not been and will not be claimed as direct costs, and similar types of costs have been accorded consistent treatment. All expenditures detailed on the application form have been made, and records supporting them have been maintained and are available for audit.

We hereby apply for the indirect cost rates as listed above.

	Board of Education.		
	June 25, 2020		
Date	Date		
	D. Cinj humand		
Superintendent or other authorized official	Craig Neuenswander, Director of School Finance		

Above rates were computed by using 2018-2019 actual data from USD budget on file with the State Department of Education. Supplementary data was furnished by the local education agency.



Title & Food Service Programs

D0205 BLUESTEM	2020-2021
1. Unallowed Costs	118,841
2. Restricted Direct + Unallowed Costs	6,083,508
3. Restricted Indirect – Unallowed Costs	180,285
4. Restricted Recovery Under or Over	163,677
5. Restricted Net Cost – Unallowed Costs	16,608
6. Restricted Rate	0.27%
7. Unrestricted Direct + Unallowed Costs	5,415,238
8. Unrestricted Indirect – Unallowed Costs	848,555
9. Unrestricted Recovery Under or Over	372,867
10. Unrestricted Net Cost – Unallowed Costs	475,688
11. Unrestricted Rate	8.78%

I certify that the information contained herein conforms with the criteria in the OMB uniform administrative requirements guidance under 2 CFR 200 and education department general administrative regulations (EDGAR) 34 CFR parts 75.561 and 76.561 (b) and (c) is correct to the best of my knowledge and belief. No costs other than those incurred by this agency have been included in the indirect cost rate application. The same costs that have been treated as indirect costs have not been and will not be claimed as direct costs, and similar types of costs have been accorded consistent treatment. All expenditures detailed on the application form have been made, and records supporting them have been maintained and are available for audit.

We hereby apply for the indirect cost rates as listed above.

(Line 10 ÷ Line 7) x 100

	Board of Education.	
	June 25, 2020	
Date	Date	
	S. Cing / Kusan	
Superintendent or other authorized official	Craig Neuenswander, Director of School Finance	

Above rates were computed by using 2018-2019 actual data from USD budget on file with the State Department of Education. Supplementary data was furnished by the local education agency.



Title & Food Service Programs

D0206	REMINISTO	N-WHITEWATER
1 1 1 1 / () ()		//\-\\\ \\\\

2020-2021

1.	Unallowed Costs	131,556
2.	Restricted Direct + Unallowed Costs	6,158,573
3.	Restricted Indirect – Unallowed Costs	223,216
4.	Restricted Recovery Under or Over	14,459
5.	Restricted Net Cost - Unallowed Costs	208,757
6.	Restricted Rate	3.39%
	(Line 5 ÷ Line 2) x 100	
7.	Unrestricted Direct + Unallowed Costs	5,607,975
8.	Unrestricted Indirect - Unallowed Costs	773,814
9.	Unrestricted Recovery Under or Over	17,309
10	. Unrestricted Net Cost – Unallowed Costs	756,505
11	. Unrestricted Rate(Line 10 ÷ Line 7) x 100	13.49%

I certify that the information contained herein conforms with the criteria in the OMB uniform administrative requirements guidance under 2 CFR 200 and education department general administrative regulations (EDGAR) 34 CFR parts 75.561 and 76.561 (b) and (c) is correct to the best of my knowledge and belief. No costs other than those incurred by this agency have been included in the indirect cost rate application. The same costs that have been treated as indirect costs have not been and will not be claimed as direct costs, and similar types of costs have been accorded consistent treatment. All expenditures detailed on the application form have been made, and records supporting them have been maintained and are available for audit.

We hereby apply for the indirect cost rates as listed above.

	Board of Education.
	June 25, 2020
Date	Date
	D. Cin human
Superintendent or other authorized official	Craig Neuenswander, Director of School Finance

Above rates were computed by using 2018-2019 actual data from USD budget on file with the State Department of Education. Supplementary data was furnished by the local education agency.



Title & Food Service Programs

D0207 FT LEAVENWORTH	2020-2021
1. Unallowed Costs	144,900
2. Restricted Direct + Unallowed Costs	18,502,306
3. Restricted Indirect – Unallowed Costs	1,231,304
4. Restricted Recovery Under or Over	49,426
5. Restricted Net Cost – Unallowed Costs	1,181,878
6. Restricted Rate	6.39%
7. Unrestricted Direct + Unallowed Costs	16,999,408
8. Unrestricted Indirect – Unallowed Costs	2,734,202
9. Unrestricted Recovery Under or Over	595,151
10. Unrestricted Net Cost – Unallowed Costs	3,329,353

I certify that the information contained herein conforms with the criteria in the OMB uniform administrative requirements guidance under 2 CFR 200 and education department general administrative regulations (EDGAR) 34 CFR parts 75.561 and 76.561 (b) and (c) is correct to the best of my knowledge and belief. No costs other than those incurred by this agency have been included in the indirect cost rate application. The same costs that have been treated as indirect costs have not been and will not be claimed as direct costs, and similar types of costs have been accorded consistent treatment. All expenditures detailed on the application form have been made, and records supporting them have been maintained and are available for audit.

We hereby apply for the indirect cost rates as listed above.

(Line 10 ÷ Line 7) x 100

	Board of Education.
	June 25, 2020
Date	Date Date
Superintendent or other authorized official	Craig Neuenswander, Director of School Finance

Above rates were computed by using 2018-2019 actual data from USD budget on file with the State Department of Education. Supplementary data was furnished by the local education agency.



Title & Food Service Programs

D0208 WAKEENEY	2020-2021
1. Unallowed Costs	109,181
2. Restricted Direct + Unallowed Costs	4,659,287
3. Restricted Indirect – Unallowed Costs	142,183
4. Restricted Recovery Under or Over	43,100
5. Restricted Net Cost – Unallowed Costs	185,283
6. Restricted Rate	3.98%
7. Unrestricted Direct + Unallowed Costs	4,242,204
8. Unrestricted Indirect – Unallowed Costs	559,266
9. Unrestricted Recovery Under or Over	98,621
10. Unrestricted Net Cost – Unallowed Costs	657,887
11. Unrestricted Rate	15.51%

I certify that the information contained herein conforms with the criteria in the OMB uniform administrative requirements guidance under 2 CFR 200 and education department general administrative regulations (EDGAR) 34 CFR parts 75.561 and 76.561 (b) and (c) is correct to the best of my knowledge and belief. No costs other than those incurred by this agency have been included in the indirect cost rate application. The same costs that have been treated as indirect costs have not been and will not be claimed as direct costs, and similar types of costs have been accorded consistent treatment. All expenditures detailed on the application form have been made, and records supporting them have been maintained and are available for audit.

We hereby apply for the indirect cost rates as listed above.

(Line 10 ÷ Line 7) x 100

	Board of Education.
	June 25, 2020
Date	Date
	S. Cing / Kusan
Superintendent or other authorized official	Craig Neuenswander, Director of School Finance

Above rates were computed by using 2018-2019 actual data from USD budget on file with the State Department of Education. Supplementary data was furnished by the local education agency.



Title & Food Service Programs

D0209 MOSCOW PUBLIC SCHOOLS

2020-2021

1.	Unallowed Costs	52,055
2.	Restricted Direct + Unallowed Costs	2,655,262
3.	Restricted Indirect – Unallowed Costs	99,612
4.	Restricted Recovery Under or Over	7,188
5.	Restricted Net Cost – Unallowed Costs	92,424
6.	Restricted Rate(Line 5 ÷ Line 2) x 100	3.48%
7.	Unrestricted Direct + Unallowed Costs	2,245,688
8.	Unrestricted Indirect - Unallowed Costs	509,186
9.	Unrestricted Recovery Under or Over	223,168
10	. Unrestricted Net Cost – Unallowed Costs	732,354
11	. Unrestricted Rate (Line 10 ÷ Line 7) x 100	32.61%

I certify that the information contained herein conforms with the criteria in the OMB uniform administrative requirements guidance under 2 CFR 200 and education department general administrative regulations (EDGAR) 34 CFR parts 75.561 and 76.561 (b) and (c) is correct to the best of my knowledge and belief. No costs other than those incurred by this agency have been included in the indirect cost rate application. The same costs that have been treated as indirect costs have not been and will not be claimed as direct costs, and similar types of costs have been accorded consistent treatment. All expenditures detailed on the application form have been made, and records supporting them have been maintained and are available for audit.

We hereby apply for the indirect cost rates as listed above.

	Board of Education.
	June 25, 2020
Date	Date Date
Superintendent or other authorized official	Craig Neuenswander, Director of School Finance

Above rates were computed by using 2018-2019 actual data from USD budget on file with the State Department of Education. Supplementary data was furnished by the local education agency.



Title & Food Service Programs

D0210	HUGOTON	DIIRIIC	CCHOOLC
1111/11	$\square \cup \cup$	PUBLIC	\mathcal{L}

2020-2021

1.	Unallowed Costs	122,552
2.	Restricted Direct + Unallowed Costs	12,719,124
3.	Restricted Indirect – Unallowed Costs	453,031
4.	Restricted Recovery Under or Over	140,349
5.	Restricted Net Cost – Unallowed Costs	312,682
6.	Restricted Rate	2.46%
	(Line 5 ÷ Line 2) x 100	
7.	Unrestricted Direct + Unallowed Costs	11,226,286
8.	Unrestricted Indirect – Unallowed Costs	1,945,869
9.	Unrestricted Recovery Under or Over	701,956
10	. Unrestricted Net Cost – Unallowed Costs	2,647,825
11	. Unrestricted Rate (Line 10 ÷ Line 7) x 100	23.59%

I certify that the information contained herein conforms with the criteria in the OMB uniform administrative requirements guidance under 2 CFR 200 and education department general administrative regulations (EDGAR) 34 CFR parts 75.561 and 76.561 (b) and (c) is correct to the best of my knowledge and belief. No costs other than those incurred by this agency have been included in the indirect cost rate application. The same costs that have been treated as indirect costs have not been and will not be claimed as direct costs, and similar types of costs have been accorded consistent treatment. All expenditures detailed on the application form have been made, and records supporting them have been maintained and are available for audit.

We hereby apply for the indirect cost rates as listed above.

	Board of Education.
	June 25, 2020
Date	Date
	S. Cing / Kusan
Superintendent or other authorized official	Craig Neuenswander, Director of School Finance

Above rates were computed by using 2018-2019 actual data from USD budget on file with the State Department of Education. Supplementary data was furnished by the local education agency.



Title & Food Service Programs

D0211	NORTON	COMMUNITY	SCHOOLS
1 / / / / 1 /) ((/ (/)

2020-2021

1.	Unallowed Costs	116,384
2.	Restricted Direct + Unallowed Costs	7,716,752
3.	Restricted Indirect – Unallowed Costs	418,164
4.	Restricted Recovery Under or Over	1,250
5.	Restricted Net Cost - Unallowed Costs	419,414
6.	Restricted Rate	5.44%
7.	Unrestricted Direct + Unallowed Costs	6,943,736
8.	Unrestricted Indirect - Unallowed Costs	1,191,180
9.	Unrestricted Recovery Under or Over	29,996
10	. Unrestricted Net Cost – Unallowed Costs	1,221,176
11	. Unrestricted Rate(Line 10 ÷ Line 7) x 100	17.59%

I certify that the information contained herein conforms with the criteria in the OMB uniform administrative requirements guidance under 2 CFR 200 and education department general administrative regulations (EDGAR) 34 CFR parts 75.561 and 76.561 (b) and (c) is correct to the best of my knowledge and belief. No costs other than those incurred by this agency have been included in the indirect cost rate application. The same costs that have been treated as indirect costs have not been and will not be claimed as direct costs, and similar types of costs have been accorded consistent treatment. All expenditures detailed on the application form have been made, and records supporting them have been maintained and are available for audit.

We hereby apply for the indirect cost rates as listed above.

	Board of Education.
	June 25, 2020
Date	Date /
	D. Cinj Museul
Superintendent or other authorized official	Craig Neuenswander, Director of School Finance

Above rates were computed by using 2018-2019 actual data from USD budget on file with the State Department of Education. Supplementary data was furnished by the local education agency.



Title & Food Service Programs

D0212 NORTHERN VALLEY

2020-2021

1.	Unallowed Costs	59,008
2.	Restricted Direct + Unallowed Costs	2,283,283
3.	Restricted Indirect – Unallowed Costs	210,924
4.	Restricted Recovery Under or Over	5,650
5.	Restricted Net Cost - Unallowed Costs	216,574
6.	Restricted Rate	9.49%
	(Line 5 ÷ Line 2) x 100	
7.	Unrestricted Direct + Unallowed Costs	2,018,492
8.	Unrestricted Indirect – Unallowed Costs	475,715
9.	Unrestricted Recovery Under or Over	44,630
10	. Unrestricted Net Cost – Unallowed Costs	520,345
11	. Unrestricted Rate	25.78%

I certify that the information contained herein conforms with the criteria in the OMB uniform administrative requirements guidance under 2 CFR 200 and education department general administrative regulations (EDGAR) 34 CFR parts 75.561 and 76.561 (b) and (c) is correct to the best of my knowledge and belief. No costs other than those incurred by this agency have been included in the indirect cost rate application. The same costs that have been treated as indirect costs have not been and will not be claimed as direct costs, and similar types of costs have been accorded consistent treatment. All expenditures detailed on the application form have been made, and records supporting them have been maintained and are available for audit.

We hereby apply for the indirect cost rates as listed above.

	Board of Education.
	June 25, 2020
Date	Date
	D. Cin humand
Superintendent or other authorized official	Craig Neuenswander, Director of School Finance

Above rates were computed by using 2018-2019 actual data from USD budget on file with the State Department of Education. Supplementary data was furnished by the local education agency.



Title & Food Service Programs

002	14 ULYSSES	2020-2021
1.	Unallowed Costs	295,406
2.	Restricted Direct + Unallowed Costs	15,769,145
3.	Restricted Indirect – Unallowed Costs	690,866
4.	Restricted Recovery Under or Over	113,101
5.	Restricted Net Cost – Unallowed Costs	803,967
6.	Restricted Rate	5.10%
7.	Unrestricted Direct + Unallowed Costs	14,230,625
8.	Unrestricted Indirect – Unallowed Costs	2,229,386
9.	Unrestricted Recovery Under or Over	89,342
10	. Unrestricted Net Cost – Unallowed Costs	2,318,728
11.	. Unrestricted Rate	16.29%

I certify that the information contained herein conforms with the criteria in the OMB uniform administrative requirements guidance under 2 CFR 200 and education department general administrative regulations (EDGAR) 34 CFR parts 75.561 and 76.561 (b) and (c) is correct to the best of my knowledge and belief. No costs other than those incurred by this agency have been included in the indirect cost rate application. The same costs that have been treated as indirect costs have not been and will not be claimed as direct costs, and similar types of costs have been accorded consistent treatment. All expenditures detailed on the application form have been made, and records supporting them have been maintained and are available for audit.

We hereby apply for the indirect cost rates as listed above.

(Line 10 ÷ Line 7) x 100

	Board of Education.
	June 25, 2020
Date	Date
	D. Cinj Museul
Superintendent or other authorized official	Craig Neuenswander, Director of School Finance

Above rates were computed by using 2018-2019 actual data from USD budget on file with the State Department of Education. Supplementary data was furnished by the local education agency.



Title & Food Service Programs

002	15 LAKIN	2020-2021
1.	Unallowed Costs	120,881
2.	Restricted Direct + Unallowed Costs	7,112,094
3.	Restricted Indirect – Unallowed Costs	200,462
4.	Restricted Recovery Under or Over	733,845
5.	Restricted Net Cost – Unallowed Costs	533,383
6.	Restricted Rate	0.00%
7.	Unrestricted Direct + Unallowed Costs	6,331,292
8.	Unrestricted Indirect - Unallowed Costs	981,264
9.	Unrestricted Recovery Under or Over	644,568
10	. Unrestricted Net Cost – Unallowed Costs	336,696
11.	. Unrestricted Rate	5.32%

I certify that the information contained herein conforms with the criteria in the OMB uniform administrative requirements guidance under 2 CFR 200 and education department general administrative regulations (EDGAR) 34 CFR parts 75.561 and 76.561 (b) and (c) is correct to the best of my knowledge and belief. No costs other than those incurred by this agency have been included in the indirect cost rate application. The same costs that have been treated as indirect costs have not been and will not be claimed as direct costs, and similar types of costs have been accorded consistent treatment. All expenditures detailed on the application form have been made, and records supporting them have been maintained and are available for audit.

We hereby apply for the indirect cost rates as listed above.

(Line 10 ÷ Line 7) x 100

	Board of Education.
	June 25, 2020
Date	D. Cig Muse L
Superintendent or other authorized official	Craig Neuenswander, Director of School Finance

Above rates were computed by using 2018-2019 actual data from USD budget on file with the State Department of Education. Supplementary data was furnished by the local education agency.

Please submit signed copy by July 31, 2020 to KSDE's School Finance team by emailing to Christie Wyckoff (cwyckoff@ksde.org).



Accepted and approved by the Kansas State

Title & Food Service Programs

D0216 DEERFIELD	2020-2021
1. Unallowed Costs	88,277
2. Restricted Direct + Unallowed Costs	3,186,803
3. Restricted Indirect – Unallowed Costs	235,511
4. Restricted Recovery Under or Over	19,536
5. Restricted Net Cost – Unallowed Costs	255,047
6. Restricted Rate	8.00%
7. Have stricted Disease Hardley and Conta	
7. Unrestricted Direct + Unallowed Costs	2,784,125
Unrestricted Indirect – Unallowed Costs Unrestricted Indirect – Unallowed Costs	, ,
	638,189
8. Unrestricted Indirect – Unallowed Costs	638,189

I certify that the information contained herein conforms with the criteria in the OMB uniform administrative requirements guidance under 2 CFR 200 and education department general administrative regulations (EDGAR) 34 CFR parts 75.561 and 76.561 (b) and (c) is correct to the best of my knowledge and belief. No costs other than those incurred by this agency have been included in the indirect cost rate application. The same costs that have been treated as indirect costs have not been and will not be claimed as direct costs, and similar types of costs have been accorded consistent treatment. All expenditures detailed on the application form have been made, and records supporting them have been maintained and are available for audit.

We hereby apply for the indirect cost rates as listed above.

(Line 10 ÷ Line 7) x 100

	Board of Education.
	June 25, 2020
Date	Date
	S. Cing / Kusan
Superintendent or other authorized official	Craig Neuenswander, Director of School Finance

Above rates were computed by using 2018-2019 actual data from USD budget on file with the State Department of Education. Supplementary data was furnished by the local education agency.



Title & Food Service Programs

002	17 ROLLA	2020-2021
1.	Unallowed Costs	74,564
2.	Restricted Direct + Unallowed Costs	2,118,526
3.	Restricted Indirect – Unallowed Costs	99,758
4.	Restricted Recovery Under or Over	11,925
5.	Restricted Net Cost – Unallowed Costs	87,833
6.	Restricted Rate	4.15%
7.	Unrestricted Direct + Unallowed Costs	1,796,612
8.	Unrestricted Indirect - Unallowed Costs	421,672
9.	Unrestricted Recovery Under or Over	13,035
10	. Unrestricted Net Cost – Unallowed Costs	434,707
11	. Unrestricted Rate	24.20%

I certify that the information contained herein conforms with the criteria in the OMB uniform administrative requirements guidance under 2 CFR 200 and education department general administrative regulations (EDGAR) 34 CFR parts 75.561 and 76.561 (b) and (c) is correct to the best of my knowledge and belief. No costs other than those incurred by this agency have been included in the indirect cost rate application. The same costs that have been treated as indirect costs have not been and will not be claimed as direct costs, and similar types of costs have been accorded consistent treatment. All expenditures detailed on the application form have been made, and records supporting them have been maintained and are available for audit.

We hereby apply for the indirect cost rates as listed above.

	Board of Education.
	June 25, 2020
Date	Date
	S. Cing / Kusan
Superintendent or other authorized official	Craig Neuenswander, Director of School Finance

Above rates were computed by using 2018-2019 actual data from USD budget on file with the State Department of Education. Supplementary data was furnished by the local education agency.



Title & Food Service Programs

002	18 ELKHART	2020-2021
1.	Unallowed Costs	137,630
2.	Restricted Direct + Unallowed Costs	9,440,327
3.	Restricted Indirect – Unallowed Costs	251,423
4.	Restricted Recovery Under or Over	26,082
5.	Restricted Net Cost - Unallowed Costs	225,341
6.	Restricted Rate	2.39%
7.	Unrestricted Direct + Unallowed Costs	8,875,852
8.	Unrestricted Indirect - Unallowed Costs	815,898
9.	Unrestricted Recovery Under or Over	2,071
10	. Unrestricted Net Cost – Unallowed Costs	813,827
11	. Unrestricted Rate (Line 10 ÷ Line 7) x 100	9.17%

I certify that the information contained herein conforms with the criteria in the OMB uniform administrative requirements guidance under 2 CFR 200 and education department general administrative regulations (EDGAR) 34 CFR parts 75.561 and 76.561 (b) and (c) is correct to the best of my knowledge and belief. No costs other than those incurred by this agency have been included in the indirect cost rate application. The same costs that have been treated as indirect costs have not been and will not be claimed as direct costs, and similar types of costs have been accorded consistent treatment. All expenditures detailed on the application form have been made, and records supporting them have been maintained and are available for audit.

We hereby apply for the indirect cost rates as listed above.

	Board of Education.
	June 25, 2020
Date	Date Date
Superintendent or other authorized official	Craig Neuenswander, Director of School Finance

Above rates were computed by using 2018-2019 actual data from USD budget on file with the State Department of Education. Supplementary data was furnished by the local education agency.



Title & Food Service Programs

D0219 MINNEOLA	2020-2021
1. Unallowed Costs	125,954
2. Restricted Direct + Unallowed Costs	3,364,407
3. Restricted Indirect – Unallowed Costs	116,743
4. Restricted Recovery Under or Over	30,715
5. Restricted Net Cost – Unallowed Costs	86,028
6. Restricted Rate	2.56%
7. Unrestricted Direct + Unallowed Costs	3,126,803
8. Unrestricted Indirect – Unallowed Costs	354,347
9. Unrestricted Recovery Under or Over	158,852
10. Unrestricted Net Cost – Unallowed Costs	195,495
11 Unrestricted Rate	6.25%

I certify that the information contained herein conforms with the criteria in the OMB uniform administrative requirements guidance under 2 CFR 200 and education department general administrative regulations (EDGAR) 34 CFR parts 75.561 and 76.561 (b) and (c) is correct to the best of my knowledge and belief. No costs other than those incurred by this agency have been included in the indirect cost rate application. The same costs that have been treated as indirect costs have not been and will not be claimed as direct costs, and similar types of costs have been accorded consistent treatment. All expenditures detailed on the application form have been made, and records supporting them have been maintained and are available for audit.

We hereby apply for the indirect cost rates as listed above.

(Line 10 ÷ Line 7) x 100

	Board of Education.
	June 25, 2020
Date	Date
	S. Cing / Kusan
Superintendent or other authorized official	Craig Neuenswander, Director of School Finance

Above rates were computed by using 2018-2019 actual data from USD budget on file with the State Department of Education. Supplementary data was furnished by the local education agency.



Title & Food Service Programs

0022	20 ASHLAND	2020-2021
1.	Unallowed Costs	54,615
2.	Restricted Direct + Unallowed Costs	2,981,861
3.	Restricted Indirect – Unallowed Costs	175,525
4.	Restricted Recovery Under or Over	8,665
5.	Restricted Net Cost – Unallowed Costs	166,860
6.	Restricted Rate	5.60%
7.	Unrestricted Direct + Unallowed Costs	2,737,016
8.	Unrestricted Indirect - Unallowed Costs	420,370
9.	Unrestricted Recovery Under or Over	65,368
10	. Unrestricted Net Cost – Unallowed Costs	485,738
11	. Unrestricted Rate(Line 10 ÷ Line 7) x 100	17.75%

I certify that the information contained herein conforms with the criteria in the OMB uniform administrative requirements guidance under 2 CFR 200 and education department general administrative regulations (EDGAR) 34 CFR parts 75.561 and 76.561 (b) and (c) is correct to the best of my knowledge and belief. No costs other than those incurred by this agency have been included in the indirect cost rate application. The same costs that have been treated as indirect costs have not been and will not be claimed as direct costs, and similar types of costs have been accorded consistent treatment. All expenditures detailed on the application form have been made, and records supporting them have been maintained and are available for audit.

We hereby apply for the indirect cost rates as listed above.

	Board of Education.
	June 25, 2020
Date	Date Date
Superintendent or other authorized official	Craig Neuenswander, Director of School Finance

Above rates were computed by using 2018-2019 actual data from USD budget on file with the State Department of Education. Supplementary data was furnished by the local education agency.



Title & Food Service Programs

)()22	23 BARNES	2020-2021
	1.	Unallowed Costs	99,145
	2.	Restricted Direct + Unallowed Costs	4,586,303
	3.	Restricted Indirect – Unallowed Costs	147,563
	4.	Restricted Recovery Under or Over	3,337
	5.	Restricted Net Cost - Unallowed Costs	150,900
	6.	Restricted Rate	3.29%
	7.	Unrestricted Direct + Unallowed Costs	4,187,553
	8.	Unrestricted Indirect - Unallowed Costs	546,313
	9.	Unrestricted Recovery Under or Over	19,403
	10.	. Unrestricted Net Cost – Unallowed Costs	526,910
	11.	. Unrestricted Rate	12.58%

I certify that the information contained herein conforms with the criteria in the OMB uniform administrative requirements guidance under 2 CFR 200 and education department general administrative regulations (EDGAR) 34 CFR parts 75.561 and 76.561 (b) and (c) is correct to the best of my knowledge and belief. No costs other than those incurred by this agency have been included in the indirect cost rate application. The same costs that have been treated as indirect costs have not been and will not be claimed as direct costs, and similar types of costs have been accorded consistent treatment. All expenditures detailed on the application form have been made, and records supporting them have been maintained and are available for audit.

We hereby apply for the indirect cost rates as listed above.

(Line 10 ÷ Line 7) x 100

	Board of Education.
	June 25, 2020
Date	Date
	S. Cing / Kusan
Superintendent or other authorized official	Craig Neuenswander, Director of School Finance

Above rates were computed by using 2018-2019 actual data from USD budget on file with the State Department of Education. Supplementary data was furnished by the local education agency.



Title & Food Service Programs

D0224 CLIFTON-CLYDE	2020-2021
1. Unallowed Costs	61,330
2. Restricted Direct + Unallowed Costs	4,214,682
3. Restricted Indirect – Unallowed Costs	190,789
4. Restricted Recovery Under or Over	14,368
5. Restricted Net Cost – Unallowed Costs	176,421
6. Restricted Rate	4.19%
7. Unrestricted Direct + Unallowed Costs	3,524,354
8. Unrestricted Indirect – Unallowed Costs	881,117
9. Unrestricted Recovery Under or Over	197,595
10. Unrestricted Net Cost – Unallowed Costs	1,078,712
11 Unrestricted Rate	30.61%

I certify that the information contained herein conforms with the criteria in the OMB uniform administrative requirements guidance under 2 CFR 200 and education department general administrative regulations (EDGAR) 34 CFR parts 75.561 and 76.561 (b) and (c) is correct to the best of my knowledge and belief. No costs other than those incurred by this agency have been included in the indirect cost rate application. The same costs that have been treated as indirect costs have not been and will not be claimed as direct costs, and similar types of costs have been accorded consistent treatment. All expenditures detailed on the application form have been made, and records supporting them have been maintained and are available for audit.

We hereby apply for the indirect cost rates as listed above.

(Line 10 ÷ Line 7) x 100

	Board of Education.
	June 25, 2020
Date	Date
	S. Cing / Kusan
Superintendent or other authorized official	Craig Neuenswander, Director of School Finance

Above rates were computed by using 2018-2019 actual data from USD budget on file with the State Department of Education. Supplementary data was furnished by the local education agency.




Title & Food Service Programs

022	25 FOWLER	2020-2021
1.	Unallowed Costs	130,995
2.	Restricted Direct + Unallowed Costs	2,153,099
3.	Restricted Indirect – Unallowed Costs	125,146
4.	Restricted Recovery Under or Over	32,098
5.	Restricted Net Cost – Unallowed Costs	157,244
6.	Restricted Rate	7.30%
7.	Unrestricted Direct + Unallowed Costs	1,735,314
8.	Unrestricted Indirect - Unallowed Costs	542,931
9.	Unrestricted Recovery Under or Over	176,683
10	. Unrestricted Net Cost – Unallowed Costs	719,614
11	. Unrestricted Rate(Line 10 ÷ Line 7) x 100	41.47%

I certify that the information contained herein conforms with the criteria in the OMB uniform administrative requirements guidance under 2 CFR 200 and education department general administrative regulations (EDGAR) 34 CFR parts 75.561 and 76.561 (b) and (c) is correct to the best of my knowledge and belief. No costs other than those incurred by this agency have been included in the indirect cost rate application. The same costs that have been treated as indirect costs have not been and will not be claimed as direct costs, and similar types of costs have been accorded consistent treatment. All expenditures detailed on the application form have been made, and records supporting them have been maintained and are available for audit.

We hereby apply for the indirect cost rates as listed above.



Above rates were computed by using 2018-2019 actual data from USD budget on file with the State Department of Education. Supplementary data was furnished by the local education agency.



Title & Food Service Programs

002	226 MEADE	2020-2021
1.	Unallowed Costs	124,045
2.	Restricted Direct + Unallowed Costs	4,786,343
3.	Restricted Indirect – Unallowed Costs	131,879
4.	Restricted Recovery Under or Over	5,330
5.	Restricted Net Cost - Unallowed Costs	137,209
6.	Restricted Rate	2.87%
7.	Unrestricted Direct + Unallowed Costs	4,191,691
8.	Unrestricted Indirect - Unallowed Costs	726,531
9.	Unrestricted Recovery Under or Over	95,647
1(0. Unrestricted Net Cost – Unallowed Costs	822,178
1	1. Unrestricted Rate	19.61%

I certify that the information contained herein conforms with the criteria in the OMB uniform administrative requirements guidance under 2 CFR 200 and education department general administrative regulations (EDGAR) 34 CFR parts 75.561 and 76.561 (b) and (c) is correct to the best of my knowledge and belief. No costs other than those incurred by this agency have been included in the indirect cost rate application. The same costs that have been treated as indirect costs have not been and will not be claimed as direct costs, and similar types of costs have been accorded consistent treatment. All expenditures detailed on the application form have been made, and records supporting them have been maintained and are available for audit.

We hereby apply for the indirect cost rates as listed above.

(Line 10 ÷ Line 7) x 100

	Board of Education.
	June 25, 2020
Date	Date Date
Superintendent or other authorized official	Craig Neuenswander, Director of School Finance

Above rates were computed by using 2018-2019 actual data from USD budget on file with the State Department of Education. Supplementary data was furnished by the local education agency.



Title & Food Service Programs

022	27 JETMORE	2020-2021
1.	Unallowed Costs	62,229
2.	Restricted Direct + Unallowed Costs	3,408,774
3.	Restricted Indirect - Unallowed Costs	126,383
4.	Restricted Recovery Under or Over	42,905
5.	Restricted Net Cost - Unallowed Costs	169,288
6.	Restricted Rate	4.97%
7.	Unrestricted Direct + Unallowed Costs	3,112,165
8.	Unrestricted Indirect - Unallowed Costs	422,992
	Unrestricted Recovery Under or Over	
10	. Unrestricted Net Cost – Unallowed Costs	496,483
11	. Unrestricted Rate	15.95%

I certify that the information contained herein conforms with the criteria in the OMB uniform administrative requirements guidance under 2 CFR 200 and education department general administrative regulations (EDGAR) 34 CFR parts 75.561 and 76.561 (b) and (c) is correct to the best of my knowledge and belief. No costs other than those incurred by this agency have been included in the indirect cost rate application. The same costs that have been treated as indirect costs have not been and will not be claimed as direct costs, and similar types of costs have been accorded consistent treatment. All expenditures detailed on the application form have been made, and records supporting them have been maintained and are available for audit.

We hereby apply for the indirect cost rates as listed above.

(Line 10 ÷ Line 7) x 100

	Board of Education.
	June 25, 2020
Date	D. Cig Muse L
Superintendent or other authorized official	Craig Neuenswander, Director of School Finance

Above rates were computed by using 2018-2019 actual data from USD budget on file with the State Department of Education. Supplementary data was furnished by the local education agency.

Please submit signed copy by July 31, 2020 to KSDE's School Finance team by emailing to Christie Wyckoff (cwyckoff@ksde.org).



Accepted and approved by the Kansas State


Title & Food Service Programs

D0229 BLUE VALLEY	2020-2021
1. Unallowed Costs	1,296,129
2. Restricted Direct + Unallowed Costs	226,560,720
3. Restricted Indirect – Unallowed Costs	9,059,743
4. Restricted Recovery Under or Over	1,323,094
5. Restricted Net Cost – Unallowed Costs	7,736,649
6. Restricted Rate	3.41%
7. Unrestricted Direct + Unallowed Costs	203,766,886
8. Unrestricted Indirect – Unallowed Costs	
o. Officed france: Offanowed costs	31,853,577
Unrestricted Recovery Under or Over	, ,
	1,906,406

I certify that the information contained herein conforms with the criteria in the OMB uniform administrative requirements guidance under 2 CFR 200 and education department general administrative regulations (EDGAR) 34 CFR parts 75.561 and 76.561 (b) and (c) is correct to the best of my knowledge and belief. No costs other than those incurred by this agency have been included in the indirect cost rate application. The same costs that have been treated as indirect costs have not been and will not be claimed as direct costs, and similar types of costs have been accorded consistent treatment. All expenditures detailed on the application form have been made, and records supporting them have been maintained and are available for audit.

We hereby apply for the indirect cost rates as listed above.

(Line 10 ÷ Line 7) x 100



Above rates were computed by using 2018-2019 actual data from USD budget on file with the State Department of Education. Supplementary data was furnished by the local education agency.



Title & Food Service Programs

D0230 SPRING HILL	2020-2021
1. Unallowed Costs	535,324
2. Restricted Direct + Unallowed Costs	36,958,735
3. Restricted Indirect – Unallowed Costs	966,406
4. Restricted Recovery Under or Over	159,518
5. Restricted Net Cost – Unallowed Costs	1,125,924
6. Restricted Rate	3.05%
7. Unrestricted Direct + Unallowed Costs	33,183,134
8. Unrestricted Indirect – Unallowed Costs	4,742,007
9. Unrestricted Recovery Under or Over	2,245,986
10. Unrestricted Net Cost – Unallowed Costs	6,987,993
11. Unrestricted Rate	

I certify that the information contained herein conforms with the criteria in the OMB uniform administrative requirements guidance under 2 CFR 200 and education department general administrative regulations (EDGAR) 34 CFR parts 75.561 and 76.561 (b) and (c) is correct to the best of my knowledge and belief. No costs other than those incurred by this agency have been included in the indirect cost rate application. The same costs that have been treated as indirect costs have not been and will not be claimed as direct costs, and similar types of costs have been accorded consistent treatment. All expenditures detailed on the application form have been made, and records supporting them have been maintained and are available for audit.

We hereby apply for the indirect cost rates as listed above.

(Line 10 ÷ Line 7) x 100

	Board of Education.
	June 25, 2020
Date	Date
	S. Cing / Kusan
Superintendent or other authorized official	Craig Neuenswander, Director of School Finance

Above rates were computed by using 2018-2019 actual data from USD budget on file with the State Department of Education. Supplementary data was furnished by the local education agency.



Title & Food Service Programs

\Box	\cap	1	2	1	\subseteq	Λ	D	1	(I	\vdash	D)	F	\Box	(_	F	D	Т	\cap	۱١	(I	
ΙJ	1	/ /	\neg	- 1	Г٦	\vdash	\Box	 <i>)</i>	N		П	.		IJ	ι.	ור		\Box	- 1	l,	<i>ו</i> וי	/I	

2020-2021

1.	Unallowed Costs	1,221,308
2.	Restricted Direct + Unallowed Costs	59,958,208
3.	Restricted Indirect - Unallowed Costs	776,085
4.	Restricted Recovery Under or Over	393,592
5.	Restricted Net Cost - Unallowed Costs	382,493
6.	Restricted Rate	0.64%
	(Line 5 ÷ Line 2) x 100	
7.	Unrestricted Direct + Unallowed Costs	54,412,508
8.	Unrestricted Indirect – Unallowed Costs	6,321,785
9.	Unrestricted Recovery Under or Over	2,213,435
10	. Unrestricted Net Cost – Unallowed Costs	8,535,220
11	. Unrestricted Rate(Line 10 ÷ Line 7) x 100	15.69%

I certify that the information contained herein conforms with the criteria in the OMB uniform administrative requirements guidance under 2 CFR 200 and education department general administrative regulations (EDGAR) 34 CFR parts 75.561 and 76.561 (b) and (c) is correct to the best of my knowledge and belief. No costs other than those incurred by this agency have been included in the indirect cost rate application. The same costs that have been treated as indirect costs have not been and will not be claimed as direct costs, and similar types of costs have been accorded consistent treatment. All expenditures detailed on the application form have been made, and records supporting them have been maintained and are available for audit.

We hereby apply for the indirect cost rates as listed above.

	Board of Education.
	June 25, 2020
Date	Date Date
Superintendent or other authorized official	Craig Neuenswander, Director of School Finance

Above rates were computed by using 2018-2019 actual data from USD budget on file with the State Department of Education. Supplementary data was furnished by the local education agency.



Title & Food Service Programs

D0232 DE SOTO	2020-2021
1. Unallowed Costs	1,242,762
2. Restricted Direct + Unallowed Costs	66,654,982
3. Restricted Indirect – Unallowed Costs	529,837
4. Restricted Recovery Under or Over	102,922
5. Restricted Net Cost – Unallowed Costs	426,915
6. Restricted Rate	0.64%
7. Unrestricted Direct + Unallowed Costs	59,815,227
8. Unrestricted Indirect – Unallowed Costs	7,369,592
9. Unrestricted Recovery Under or Over	1,967,062
10. Unrestricted Net Cost – Unallowed Costs	9,336,654

I certify that the information contained herein conforms with the criteria in the OMB uniform administrative requirements guidance under 2 CFR 200 and education department general administrative regulations (EDGAR) 34 CFR parts 75.561 and 76.561 (b) and (c) is correct to the best of my knowledge and belief. No costs other than those incurred by this agency have been included in the indirect cost rate application. The same costs that have been treated as indirect costs have not been and will not be claimed as direct costs, and similar types of costs have been accorded consistent treatment. All expenditures detailed on the application form have been made, and records supporting them have been maintained and are available for audit.

We hereby apply for the indirect cost rates as listed above.

(Line 10 ÷ Line 7) x 100

	Board of Education.
	June 25, 2020
Date	Date Date
Superintendent or other authorized official	Craig Neuenswander, Director of School Finance

Above rates were computed by using 2018-2019 actual data from USD budget on file with the State Department of Education. Supplementary data was furnished by the local education agency.



Title & Food Service Programs

02	33 OLATHE	2020-2021
1.	Unallowed Costs	1,354,451
2.	Restricted Direct + Unallowed Costs	334,149,797
3.	Restricted Indirect – Unallowed Costs	12,373,220
4.	Restricted Recovery Under or Over	1,381,524
5.	Restricted Net Cost - Unallowed Costs	13,754,744
6.	Restricted Rate(Line 5 ÷ Line 2) x 100	4.12%
7.	Unrestricted Direct + Unallowed Costs	303,913,014
8.	Unrestricted Indirect – Unallowed Costs	42,610,003
9.	Unrestricted Recovery Under or Over	17,874,068
10). Unrestricted Net Cost – Unallowed Costs	60,484,071
11	. Unrestricted Rate	19.90%

I certify that the information contained herein conforms with the criteria in the OMB uniform administrative requirements guidance under 2 CFR 200 and education department general administrative regulations (EDGAR) 34 CFR parts 75.561 and 76.561 (b) and (c) is correct to the best of my knowledge and belief. No costs other than those incurred by this agency have been included in the indirect cost rate application. The same costs that have been treated as indirect costs have not been and will not be claimed as direct costs, and similar types of costs have been accorded consistent treatment. All expenditures detailed on the application form have been made, and records supporting them have been maintained and are available for audit.

We hereby apply for the indirect cost rates as listed above.

	Board of Education.
	June 25, 2020
Date	Date Date
Superintendent or other authorized official	Craig Neuenswander, Director of School Finance

Above rates were computed by using 2018-2019 actual data from USD budget on file with the State Department of Education. Supplementary data was furnished by the local education agency.



Title & Food Service Programs

D0234 FORT SCOTT	2020-2021
1. Unallowed Costs	133,501
2. Restricted Direct + Unallowed Costs	19,263,273
3. Restricted Indirect – Unallowed Costs	566,515
4. Restricted Recovery Under or Over	81,638
5. Restricted Net Cost – Unallowed Costs	484,877
6. Restricted Rate	2.52%
7. Unrestricted Direct + Unallowed Costs	17,443,783
8. Unrestricted Indirect – Unallowed Costs	2,386,005
9. Unrestricted Recovery Under or Over	1,168,348
10. Unrestricted Net Cost – Unallowed Costs	3,554,353
11 Unrestricted Rate	20.38%

I certify that the information contained herein conforms with the criteria in the OMB uniform administrative requirements guidance under 2 CFR 200 and education department general administrative regulations (EDGAR) 34 CFR parts 75.561 and 76.561 (b) and (c) is correct to the best of my knowledge and belief. No costs other than those incurred by this agency have been included in the indirect cost rate application. The same costs that have been treated as indirect costs have not been and will not be claimed as direct costs, and similar types of costs have been accorded consistent treatment. All expenditures detailed on the application form have been made, and records supporting them have been maintained and are available for audit.

We hereby apply for the indirect cost rates as listed above.

(Line 10 ÷ Line 7) x 100

	Board of Education.
	June 25, 2020
Date	Date
	S. Cing / Kusan
Superintendent or other authorized official	Craig Neuenswander, Director of School Finance

Above rates were computed by using 2018-2019 actual data from USD budget on file with the State Department of Education. Supplementary data was furnished by the local education agency.



Title & Food Service Programs

D0235 UNIONTOWN	2020-2021
1. Unallowed Costs	102,610
2. Restricted Direct + Unallowed Costs	5,739,074
3. Restricted Indirect – Unallowed Costs	160,696
4. Restricted Recovery Under or Over	62,351
5. Restricted Net Cost - Unallowed Costs	98,345
6. Restricted Rate	1.71%
7. Unrestricted Direct + Unallowed Costs	5,117,632
8. Unrestricted Indirect – Unallowed Costs	782,138
9. Unrestricted Recovery Under or Over	123,575
10. Unrestricted Net Cost – Unallowed Costs	658,563
11. Unrestricted Rate	12.87%

I certify that the information contained herein conforms with the criteria in the OMB uniform administrative requirements guidance under 2 CFR 200 and education department general administrative regulations (EDGAR) 34 CFR parts 75.561 and 76.561 (b) and (c) is correct to the best of my knowledge and belief. No costs other than those incurred by this agency have been included in the indirect cost rate application. The same costs that have been treated as indirect costs have not been and will not be claimed as direct costs, and similar types of costs have been accorded consistent treatment. All expenditures detailed on the application form have been made, and records supporting them have been maintained and are available for audit.

We hereby apply for the indirect cost rates as listed above.

(Line 10 ÷ Line 7) x 100

	Board of Education.
	June 25, 2020
Date	Date
	D. Cinj Museul
Superintendent or other authorized official	Craig Neuenswander, Director of School Finance

Above rates were computed by using 2018-2019 actual data from USD budget on file with the State Department of Education. Supplementary data was furnished by the local education agency.



Title & Food Service Programs

D0237 SMITH CENTER	2020-2021
1. Unallowed Costs	107,988
2. Restricted Direct + Unallowed Costs	5,271,005
3. Restricted Indirect – Unallowed Costs	168,681
4. Restricted Recovery Under or Over	31,194
5. Restricted Net Cost – Unallowed Costs	137,487
6. Restricted Rate	2.61%
7. Unrestricted Direct + Unallowed Costs	4 650 409
	4,030,403
8. Unrestricted Indirect – Unallowed Costs	, ,
 Unrestricted Indirect – Unallowed Costs Unrestricted Recovery Under or Over 	789,277
	789,277 45,714

I certify that the information contained herein conforms with the criteria in the OMB uniform administrative requirements guidance under 2 CFR 200 and education department general administrative regulations (EDGAR) 34 CFR parts 75.561 and 76.561 (b) and (c) is correct to the best of my knowledge and belief. No costs other than those incurred by this agency have been included in the indirect cost rate application. The same costs that have been treated as indirect costs have not been and will not be claimed as direct costs, and similar types of costs have been accorded consistent treatment. All expenditures detailed on the application form have been made, and records supporting them have been maintained and are available for audit.

We hereby apply for the indirect cost rates as listed above.

(Line 10 ÷ Line 7) x 100

	Board of Education.
	June 25, 2020
Date	Date
	D. Cinj Museul
Superintendent or other authorized official	Craig Neuenswander, Director of School Finance

Above rates were computed by using 2018-2019 actual data from USD budget on file with the State Department of Education. Supplementary data was furnished by the local education agency.



Title & Food Service Programs

DU339	NORTH	$\bigcap TTA \setminus A \setminus A$	COUNTY
1111/ 17			(() () () ()

2020-2021

1.	Unallowed Costs	116,314
2.	Restricted Direct + Unallowed Costs	7,671,718
3.	Restricted Indirect – Unallowed Costs	147,487
4.	Restricted Recovery Under or Over	64,567
5.	Restricted Net Cost - Unallowed Costs	82,920
6.	Restricted Rate	1.08%
	(Line 5 ÷ Line 2) x 100	
7.	Unrestricted Direct + Unallowed Costs	6,925,383
8.	Unrestricted Indirect – Unallowed Costs	893,822
9.	Unrestricted Recovery Under or Over	59,444
10	. Unrestricted Net Cost – Unallowed Costs	834,378
11	. Unrestricted Rate	12.05%

I certify that the information contained herein conforms with the criteria in the OMB uniform administrative requirements guidance under 2 CFR 200 and education department general administrative regulations (EDGAR) 34 CFR parts 75.561 and 76.561 (b) and (c) is correct to the best of my knowledge and belief. No costs other than those incurred by this agency have been included in the indirect cost rate application. The same costs that have been treated as indirect costs have not been and will not be claimed as direct costs, and similar types of costs have been accorded consistent treatment. All expenditures detailed on the application form have been made, and records supporting them have been maintained and are available for audit.

We hereby apply for the indirect cost rates as listed above.

	Board of Education.
	June 25, 2020
Date	Date /
	D. Cin Museul
Superintendent or other authorized official	Craig Neuenswander, Director of School Finance

Above rates were computed by using 2018-2019 actual data from USD budget on file with the State Department of Education. Supplementary data was furnished by the local education agency.



Title & Food Service Programs

D0240 TWIN VALLEY	2020-2021
1. Unallowed Costs	121,780
2. Restricted Direct + Unallowed Costs	6,382,953
3. Restricted Indirect – Unallowed Costs	305,960
4. Restricted Recovery Under or Over	5,941
5. Restricted Net Cost – Unallowed Costs	311,901
6. Restricted Rate	4.89%
7. Unrestricted Direct + Unallowed Costs	5,849,032
8. Unrestricted Indirect – Unallowed Costs	839,881
9. Unrestricted Recovery Under or Over	2,320
10. Unrestricted Net Cost – Unallowed Costs	842,201
11 Unrestricted Rate	14 40%

I certify that the information contained herein conforms with the criteria in the OMB uniform administrative requirements guidance under 2 CFR 200 and education department general administrative regulations (EDGAR) 34 CFR parts 75.561 and 76.561 (b) and (c) is correct to the best of my knowledge and belief. No costs other than those incurred by this agency have been included in the indirect cost rate application. The same costs that have been treated as indirect costs have not been and will not be claimed as direct costs, and similar types of costs have been accorded consistent treatment. All expenditures detailed on the application form have been made, and records supporting them have been maintained and are available for audit.

We hereby apply for the indirect cost rates as listed above.

(Line 10 ÷ Line 7) x 100

	Board of Education.		
	June 25, 2020		
Date	Date		
	D. Cinj Museul		
Superintendent or other authorized official	Craig Neuenswander, Director of School Finance		

Above rates were computed by using 2018-2019 actual data from USD budget on file with the State Department of Education. Supplementary data was furnished by the local education agency.



Title & Food Service Programs

D0211	\	$\wedge \subset \Box$	COLINIT	YSCHO	$) \cap [$
1111/41	VVAII	$A \cup F$		$Y \rightarrow U \mapsto U$	\mathcal{M}

2020-2021

1.	Unallowed Costs	59,585
2.	Restricted Direct + Unallowed Costs	2,374,728
3.	Restricted Indirect – Unallowed Costs	322,877
4.	Restricted Recovery Under or Over	34,440
5.	Restricted Net Cost – Unallowed Costs	357,317
6.	Restricted Rate	15.05%
	(Line 5 ÷ Line 2) x 100	
7.	Unrestricted Direct + Unallowed Costs	2,112,905
8.	Unrestricted Indirect - Unallowed Costs	584,700
9.	Unrestricted Recovery Under or Over	106,128
10	. Unrestricted Net Cost – Unallowed Costs	690,828
11	. Unrestricted Rate(Line 10 ÷ Line 7) x 100	32.70%

I certify that the information contained herein conforms with the criteria in the OMB uniform administrative requirements guidance under 2 CFR 200 and education department general administrative regulations (EDGAR) 34 CFR parts 75.561 and 76.561 (b) and (c) is correct to the best of my knowledge and belief. No costs other than those incurred by this agency have been included in the indirect cost rate application. The same costs that have been treated as indirect costs have not been and will not be claimed as direct costs, and similar types of costs have been accorded consistent treatment. All expenditures detailed on the application form have been made, and records supporting them have been maintained and are available for audit.

We hereby apply for the indirect cost rates as listed above.

	Board of Education.	
	June 25, 2020	
Date	Date /	
	V. Cing Numan	
Superintendent or other authorized official	Craig Neuenswander, Director of School Finance	

Above rates were computed by using 2018-2019 actual data from USD budget on file with the State Department of Education. Supplementary data was furnished by the local education agency.




Title & Food Service Programs

0024	42 WESKAN	2020-2021
1.	Unallowed Costs	43,980
2.	Restricted Direct + Unallowed Costs	1,600,140
3.	Restricted Indirect – Unallowed Costs	51,645
4.	Restricted Recovery Under or Over	22,671
5.	Restricted Net Cost – Unallowed Costs	28,974
6.	Restricted Rate	1.81%
7.	Unrestricted Direct + Unallowed Costs	1,430,575
8.	Unrestricted Indirect – Unallowed Costs	221,210
9.	Unrestricted Recovery Under or Over	77,541
10	Unrestricted Net Cost – Unallowed Costs	298,751
11	Unrestricted Rate(Line 10 ÷ Line 7) x 100	20.88%

I certify that the information contained herein conforms with the criteria in the OMB uniform administrative requirements guidance under 2 CFR 200 and education department general administrative regulations (EDGAR) 34 CFR parts 75.561 and 76.561 (b) and (c) is correct to the best of my knowledge and belief. No costs other than those incurred by this agency have been included in the indirect cost rate application. The same costs that have been treated as indirect costs have not been and will not be claimed as direct costs, and similar types of costs have been accorded consistent treatment. All expenditures detailed on the application form have been made, and records supporting them have been maintained and are available for audit.

We hereby apply for the indirect cost rates as listed above.



Above rates were computed by using 2018-2019 actual data from USD budget on file with the State Department of Education. Supplementary data was furnished by the local education agency.



Title & Food Service Programs

D0243 LEBO-WAVERLY	2020-2021
1. Unallowed Costs	100,360
2. Restricted Direct + Unallowed Costs	5,553,350
3. Restricted Indirect – Unallowed Costs	142,521
4. Restricted Recovery Under or Over	4,401
5. Restricted Net Cost – Unallowed Costs	146,922
6. Restricted Rate	2.65%
7. Unrestricted Direct + Unallowed Costs	4,949,506
8. Unrestricted Indirect – Unallowed Costs	746,365
9. Unrestricted Recovery Under or Over	442,952
10 I large tricted Net Coot I I hallowed Coots	
10. Unrestricted Net Cost – Unallowed Costs	1,189,317

I certify that the information contained herein conforms with the criteria in the OMB uniform administrative requirements guidance under 2 CFR 200 and education department general administrative regulations (EDGAR) 34 CFR parts 75.561 and 76.561 (b) and (c) is correct to the best of my knowledge and belief. No costs other than those incurred by this agency have been included in the indirect cost rate application. The same costs that have been treated as indirect costs have not been and will not be claimed as direct costs, and similar types of costs have been accorded consistent treatment. All expenditures detailed on the application form have been made, and records supporting them have been maintained and are available for audit.

We hereby apply for the indirect cost rates as listed above.

(Line 10 ÷ Line 7) x 100

	Board of Education.		
	June 25, 2020		
Date	Date		
	S. Cing / Kusan		
Superintendent or other authorized official	Craig Neuenswander, Director of School Finance		

Above rates were computed by using 2018-2019 actual data from USD budget on file with the State Department of Education. Supplementary data was furnished by the local education agency.



Title & Food Service Programs

1.	Unallowed Costs	172,467
2.	Restricted Direct + Unallowed Costs	10,505,508
3.	Restricted Indirect – Unallowed Costs	147,454

4. Restricted Recovery Under or Over.....-27,691

(Line 10 ÷ Line 7) x 100

D0244 BURLINGTON

I certify that the information contained herein conforms with the criteria in the OMB uniform administrative requirements guidance under 2 CFR 200 and education department general administrative regulations (EDGAR) 34 CFR parts 75.561 and 76.561 (b) and (c) is correct to the best of my knowledge and belief. No costs other than those incurred by this agency have been included in the indirect cost rate application. The same costs that have been treated as indirect costs have not been and will not be claimed as direct costs, and similar types of costs have been accorded consistent treatment. All expenditures detailed on the application form have been made, and records supporting them have been maintained and are available for audit.

We hereby apply for the indirect cost rates as listed above.

	Board of Education.	
	June 25, 2020	
Date	Date	
	D. Cin humand	
Superintendent or other authorized official	Craig Neuenswander, Director of School Finance	

Above rates were computed by using 2018-2019 actual data from USD budget on file with the State Department of Education. Supplementary data was furnished by the local education agency.

Please submit signed copy by July 31, 2020 to KSDE's School Finance team by emailing to Christie Wyckoff (cwyckoff@ksde.org).



2020-2021

Title & Food Service Programs

D0245 LEROY-GRIDLEY	2020-2021
1. Unallowed Costs	91,100
2. Restricted Direct + Unallowed Costs	3,084,412
3. Restricted Indirect – Unallowed Costs	54,702
4. Restricted Recovery Under or Over	51,409
5. Restricted Net Cost – Unallowed Costs	•
6. Restricted Rate	0.11%
7. Unrestricted Direct + Unallowed Costs	2,767,583
8. Unrestricted Indirect – Unallowed Costs	371,531
9. Unrestricted Recovery Under or Over	38,319
10. Unrestricted Net Cost – Unallowed Costs	409,850
11. Unrestricted Rate	14.81%

I certify that the information contained herein conforms with the criteria in the OMB uniform administrative requirements guidance under 2 CFR 200 and education department general administrative regulations (EDGAR) 34 CFR parts 75.561 and 76.561 (b) and (c) is correct to the best of my knowledge and belief. No costs other than those incurred by this agency have been included in the indirect cost rate application. The same costs that have been treated as indirect costs have not been and will not be claimed as direct costs, and similar types of costs have been accorded consistent treatment. All expenditures detailed on the application form have been made, and records supporting them have been maintained and are available for audit.

We hereby apply for the indirect cost rates as listed above.

(Line 10 ÷ Line 7) x 100

	Board of Education.		
	June 25, 2020		
Date	Date		
	D. Cinj Museul		
Superintendent or other authorized official	Craig Neuenswander, Director of School Finance		

Above rates were computed by using 2018-2019 actual data from USD budget on file with the State Department of Education. Supplementary data was furnished by the local education agency.



Title & Food Service Programs

D024	16 NORTHEAST	2020-2021
1.	Unallowed Costs	104,084
2.	Restricted Direct + Unallowed Costs	6,168,999
3.	Restricted Indirect – Unallowed Costs	208,855
4.	Restricted Recovery Under or Over	19,884
5.	Restricted Net Cost - Unallowed Costs	188,971
6.	Restricted Rate	3.06%
7.	Unrestricted Direct + Unallowed Costs	5,543,054
8.	Unrestricted Indirect – Unallowed Costs	834,800
9.	Unrestricted Recovery Under or Over	96,195
10.	Unrestricted Net Cost - Unallowed Costs	930,995
11	Unrestricted Rate	16.80%

I certify that the information contained herein conforms with the criteria in the OMB uniform administrative requirements guidance under 2 CFR 200 and education department general administrative regulations (EDGAR) 34 CFR parts 75.561 and 76.561 (b) and (c) is correct to the best of my knowledge and belief. No costs other than those incurred by this agency have been included in the indirect cost rate application. The same costs that have been treated as indirect costs have not been and will not be claimed as direct costs, and similar types of costs have been accorded consistent treatment. All expenditures detailed on the application form have been made, and records supporting them have been maintained and are available for audit.

We hereby apply for the indirect cost rates as listed above.

(Line 10 ÷ Line 7) x 100

	Board of Education.
	June 25, 2020
Date	Date
	S. Cing / Kusan
Superintendent or other authorized official	Craig Neuenswander, Director of School Finance

Above rates were computed by using 2018-2019 actual data from USD budget on file with the State Department of Education. Supplementary data was furnished by the local education agency.



Title & Food Service Programs

I certify that the information contained herein conforms with the criteria in the OMB uniform administrative requirements guidance under 2 CFR 200 and education department general administrative regulations (EDGAR) 34 CFR parts 75.561 and 76.561 (b) and (c) is correct to the best of my knowledge and belief. No costs other than those incurred by this agency have been included in the indirect cost rate application. The same costs that have been treated as indirect costs have not been and will not be claimed as direct costs, and similar types of costs have been accorded consistent treatment. All expenditures detailed on the application form have been made, and records supporting them have been maintained and are available for audit.

We hereby apply for the indirect cost rates as listed above.

(Line 10 ÷ Line 7) x 100

	Board of Education.
	June 25, 2020
Date	Date
	S. Cing / Kusan
Superintendent or other authorized official	Craig Neuenswander, Director of School Finance

Above rates were computed by using 2018-2019 actual data from USD budget on file with the State Department of Education. Supplementary data was furnished by the local education agency.

Please submit signed copy by July 31, 2020 to KSDE's School Finance team by emailing to Christie Wyckoff (cwyckoff@ksde.org).



Accounted and approved by the Kansas Ctate

Title & Food Service Programs

024	48 GIRARD	2020-2021
1.	Unallowed Costs	162,081
2.	Restricted Direct + Unallowed Costs	10,995,617
3.	Restricted Indirect – Unallowed Costs	399,451
	Restricted Recovery Under or Over	
5.	Restricted Net Cost - Unallowed Costs	403,234
6.	Restricted Rate	3.67%
7.	Unrestricted Direct + Unallowed Costs	9,729,593
8.	Unrestricted Indirect - Unallowed Costs	1,665,475
9.	Unrestricted Recovery Under or Over	64,917
10.	. Unrestricted Net Cost – Unallowed Costs	1,600,558

I certify that the information contained herein conforms with the criteria in the OMB uniform administrative requirements guidance under 2 CFR 200 and education department general administrative regulations (EDGAR) 34 CFR parts 75.561 and 76.561 (b) and (c) is correct to the best of my knowledge and belief. No costs other than those incurred by this agency have been included in the indirect cost rate application. The same costs that have been treated as indirect costs have not been and will not be claimed as direct costs, and similar types of costs have been accorded consistent treatment. All expenditures detailed on the application form have been made, and records supporting them have been maintained and are available for audit.

We hereby apply for the indirect cost rates as listed above.

(Line 10 ÷ Line 7) x 100

	Board of Education.
	June 25, 2020
Date	Date Date
Superintendent or other authorized official	Craig Neuenswander, Director of School Finance

Above rates were computed by using 2018-2019 actual data from USD budget on file with the State Department of Education. Supplementary data was furnished by the local education agency.



Title & Food Service Programs

DN2/19	FRONTENA	AC PIIRI	ICSC	HOOLS	
1111147		~\	1) (11(/(//)	

2020-2021

1.	Unallowed Costs	137,110
2.	Restricted Direct + Unallowed Costs	9,641,995
3.	Restricted Indirect – Unallowed Costs	172,180
4.	Restricted Recovery Under or Over	696
5.	Restricted Net Cost - Unallowed Costs	171,484
6.	Restricted Rate	1.78%
	(Line 5 ÷ Line 2) x 100	
7.	Unrestricted Direct + Unallowed Costs	8,703,526
8.	Unrestricted Indirect - Unallowed Costs	1,110,649
9.	Unrestricted Recovery Under or Over	193,969
10	. Unrestricted Net Cost – Unallowed Costs	1,304,618
11	. Unrestricted Rate(Line 10 ÷ Line 7) x 100	14.99%

I certify that the information contained herein conforms with the criteria in the OMB uniform administrative requirements guidance under 2 CFR 200 and education department general administrative regulations (EDGAR) 34 CFR parts 75.561 and 76.561 (b) and (c) is correct to the best of my knowledge and belief. No costs other than those incurred by this agency have been included in the indirect cost rate application. The same costs that have been treated as indirect costs have not been and will not be claimed as direct costs, and similar types of costs have been accorded consistent treatment. All expenditures detailed on the application form have been made, and records supporting them have been maintained and are available for audit.

We hereby apply for the indirect cost rates as listed above.

	Board of Education.
	June 25, 2020
Date	Date Date
Superintendent or other authorized official	Craig Neuenswander, Director of School Finance

Above rates were computed by using 2018-2019 actual data from USD budget on file with the State Department of Education. Supplementary data was furnished by the local education agency.



Title & Food Service Programs

D0250 PITTSBURG	2020-2021
1. Unallowed Costs	376,011
2. Restricted Direct + Unallowed Costs	32,001,551
3. Restricted Indirect – Unallowed Costs	1,049,585
4. Restricted Recovery Under or Over	57,681
5. Restricted Net Cost – Unallowed Costs	991,904
6. Restricted Rate	3.10%
7. Unrestricted Direct + Unallowed Costs	29,831,658
8. Unrestricted Indirect – Unallowed Costs	3,219,478
9. Unrestricted Recovery Under or Over	287,454
10. Unrestricted Net Cost – Unallowed Costs	2,932,024
11. Unrestricted Rate	9.83%

I certify that the information contained herein conforms with the criteria in the OMB uniform administrative requirements guidance under 2 CFR 200 and education department general administrative regulations (EDGAR) 34 CFR parts 75.561 and 76.561 (b) and (c) is correct to the best of my knowledge and belief. No costs other than those incurred by this agency have been included in the indirect cost rate application. The same costs that have been treated as indirect costs have not been and will not be claimed as direct costs, and similar types of costs have been accorded consistent treatment. All expenditures detailed on the application form have been made, and records supporting them have been maintained and are available for audit.

We hereby apply for the indirect cost rates as listed above.

(Line 10 ÷ Line 7) x 100

	Board of Education.
	June 25, 2020
Date	Date
	S. Cing / Kusan
Superintendent or other authorized official	Craig Neuenswander, Director of School Finance

Above rates were computed by using 2018-2019 actual data from USD budget on file with the State Department of Education. Supplementary data was furnished by the local education agency.



Title & Food Service Programs

Γ)(1251	NORTH	$I \vee \cap V$	I COUNTY	

2020-2021

1.	Unallowed Costs	119,401
2.	Restricted Direct + Unallowed Costs	4,951,190
3.	Restricted Indirect – Unallowed Costs	243,655
4.	Restricted Recovery Under or Over	129,066
5.	Restricted Net Cost – Unallowed Costs	114,589
6.	Restricted Rate	2.31%
7.	Unrestricted Direct + Unallowed Costs	4,503,260
8.	Unrestricted Indirect - Unallowed Costs	691,585
9.	Unrestricted Recovery Under or Over	2,920
10	. Unrestricted Net Cost – Unallowed Costs	688,665
11	. Unrestricted Rate	15.29%

I certify that the information contained herein conforms with the criteria in the OMB uniform administrative requirements guidance under 2 CFR 200 and education department general administrative regulations (EDGAR) 34 CFR parts 75.561 and 76.561 (b) and (c) is correct to the best of my knowledge and belief. No costs other than those incurred by this agency have been included in the indirect cost rate application. The same costs that have been treated as indirect costs have not been and will not be claimed as direct costs, and similar types of costs have been accorded consistent treatment. All expenditures detailed on the application form have been made, and records supporting them have been maintained and are available for audit.

We hereby apply for the indirect cost rates as listed above.

	Board of Education.
	June 25, 2020
Date	Date /
	D. Cin Museul
Superintendent or other authorized official	Craig Neuenswander, Director of School Finance

Above rates were computed by using 2018-2019 actual data from USD budget on file with the State Department of Education. Supplementary data was furnished by the local education agency.



Title & Food Service Programs

D0252	SOUTH	FRNIYON	COLINITY
1 / (/ /) /) (/ (/	1 1 1 1 1 1 1 1 1 1 1 1 1 1 1 1 1 1 1 1	

2020-2021

1.	Unallowed Costs	124,205
2.	Restricted Direct + Unallowed Costs	6,741,377
3.	Restricted Indirect - Unallowed Costs	157,690
4.	Restricted Recovery Under or Over	7,384
5.	Restricted Net Cost – Unallowed Costs	150,306
6.	Restricted Rate	2.23%
	(Line 5 ÷ Line 2) x 100	
7.	Unrestricted Direct + Unallowed Costs	6,009,687
8.	Unrestricted Indirect - Unallowed Costs	889,380
9.	Unrestricted Recovery Under or Over	116,017
10	. Unrestricted Net Cost – Unallowed Costs	1,005,397
11	. Unrestricted Rate(Line 10 ÷ Line 7) x 100	16.73%

I certify that the information contained herein conforms with the criteria in the OMB uniform administrative requirements guidance under 2 CFR 200 and education department general administrative regulations (EDGAR) 34 CFR parts 75.561 and 76.561 (b) and (c) is correct to the best of my knowledge and belief. No costs other than those incurred by this agency have been included in the indirect cost rate application. The same costs that have been treated as indirect costs have not been and will not be claimed as direct costs, and similar types of costs have been accorded consistent treatment. All expenditures detailed on the application form have been made, and records supporting them have been maintained and are available for audit.

We hereby apply for the indirect cost rates as listed above.

	Board of Education.
	June 25, 2020
Date	Date Date
Superintendent or other authorized official	Craig Neuenswander, Director of School Finance

Above rates were computed by using 2018-2019 actual data from USD budget on file with the State Department of Education. Supplementary data was furnished by the local education agency.



Title & Food Service Programs

02	53 EMPORIA	2020-2021
1.	Unallowed Costs	781,619
2.	Restricted Direct + Unallowed Costs	46,512,834
3.	Restricted Indirect – Unallowed Costs	1,244,535
4.	Restricted Recovery Under or Over	276,653
5.	Restricted Net Cost - Unallowed Costs	967,882
6.	Restricted Rate	2.08%
7.	Unrestricted Direct + Unallowed Costs	42,540,916
8.	Unrestricted Indirect - Unallowed Costs	5,216,453
9.	Unrestricted Recovery Under or Over	1,001,333
10	D. Unrestricted Net Cost – Unallowed Costs	4,215,120
1′	1. Unrestricted Rate	9.91%

I certify that the information contained herein conforms with the criteria in the OMB uniform administrative requirements guidance under 2 CFR 200 and education department general administrative regulations (EDGAR) 34 CFR parts 75.561 and 76.561 (b) and (c) is correct to the best of my knowledge and belief. No costs other than those incurred by this agency have been included in the indirect cost rate application. The same costs that have been treated as indirect costs have not been and will not be claimed as direct costs, and similar types of costs have been accorded consistent treatment. All expenditures detailed on the application form have been made, and records supporting them have been maintained and are available for audit.

We hereby apply for the indirect cost rates as listed above.

(Line 10 ÷ Line 7) x 100

	Board of Education.
	June 25, 2020
Date	Date Date
Superintendent or other authorized official	Craig Neuenswander, Director of School Finance

Above rates were computed by using 2018-2019 actual data from USD budget on file with the State Department of Education. Supplementary data was furnished by the local education agency.



Title & Food Service Programs

D025/	RARRER	COUNTY	NORTH
1 / () / -			

2020-2021

1.	Unallowed Costs	108,509
2.	Restricted Direct + Unallowed Costs	5,693,689
3.	Restricted Indirect – Unallowed Costs	160,885
4.	Restricted Recovery Under or Over	14,087
5.	Restricted Net Cost – Unallowed Costs	146,798
6.	Restricted Rate	2.58%
	(Line 5 ÷ Line 2) x 100	
7.	Unrestricted Direct + Unallowed Costs	5,097,082
8.	Unrestricted Indirect – Unallowed Costs	757,492
9.	Unrestricted Recovery Under or Over	200,959
10	. Unrestricted Net Cost – Unallowed Costs	958,451
11	. Unrestricted Rate(Line 10 ÷ Line 7) x 100	18.80%

I certify that the information contained herein conforms with the criteria in the OMB uniform administrative requirements guidance under 2 CFR 200 and education department general administrative regulations (EDGAR) 34 CFR parts 75.561 and 76.561 (b) and (c) is correct to the best of my knowledge and belief. No costs other than those incurred by this agency have been included in the indirect cost rate application. The same costs that have been treated as indirect costs have not been and will not be claimed as direct costs, and similar types of costs have been accorded consistent treatment. All expenditures detailed on the application form have been made, and records supporting them have been maintained and are available for audit.

We hereby apply for the indirect cost rates as listed above.

	Board of Education.
	June 25, 2020
Date	Date /
	V. Cing Numan
Superintendent or other authorized official	Craig Neuenswander, Director of School Finance

Above rates were computed by using 2018-2019 actual data from USD budget on file with the State Department of Education. Supplementary data was furnished by the local education agency.



Title & Food Service Programs

2020-2021
105,136
3,172,441
123,285
25,061
98,224
3.10%
2,842,313
453,413
20,551
432,862
15.23%

I certify that the information contained herein conforms with the criteria in the OMB uniform administrative requirements guidance under 2 CFR 200 and education department general administrative regulations (EDGAR) 34 CFR parts 75.561 and 76.561 (b) and (c) is correct to the best of my knowledge and belief. No costs other than those incurred by this agency have been included in the indirect cost rate application. The same costs that have been treated as indirect costs have not been and will not be claimed as direct costs, and similar types of costs have been accorded consistent treatment. All expenditures detailed on the application form have been made, and records supporting them have been maintained and are available for audit.

We hereby apply for the indirect cost rates as listed above.

(Line 10 ÷ Line 7) x 100

	Board of Education.
	June 25, 2020
Date	Date
	D. Cinj Museul
Superintendent or other authorized official	Craig Neuenswander, Director of School Finance

Above rates were computed by using 2018-2019 actual data from USD budget on file with the State Department of Education. Supplementary data was furnished by the local education agency.



Title & Food Service Programs

\Box	\cap	12	\subseteq	6	Λ	Λ	Λ	D	Λ	Λ	Λ	Т	\cap	Λ	ı	\ /	Λ	Ι	1	F	= \	/	
IJ	١.	1 /	$\overline{}$	$^{\circ}$	- 1\	/ 1 /	Н	К	11	/ [Н		()	111	J	V	\vdash		- 1	г	_ `	ľ	

2020-2021

1.	Unallowed Costs	81,804
2.	Restricted Direct + Unallowed Costs	4,001,996
3.	Restricted Indirect – Unallowed Costs	146,448
4.	Restricted Recovery Under or Over	29,804
5.	Restricted Net Cost - Unallowed Costs	116,644
6.	Restricted Rate	2.91%
7.	Unrestricted Direct + Unallowed Costs	3,599,289
8.	Unrestricted Indirect - Unallowed Costs	549,155
9.	Unrestricted Recovery Under or Over	30,422
10	. Unrestricted Net Cost – Unallowed Costs	579,577
11	. Unrestricted Rate	16.10%

I certify that the information contained herein conforms with the criteria in the OMB uniform administrative requirements guidance under 2 CFR 200 and education department general administrative regulations (EDGAR) 34 CFR parts 75.561 and 76.561 (b) and (c) is correct to the best of my knowledge and belief. No costs other than those incurred by this agency have been included in the indirect cost rate application. The same costs that have been treated as indirect costs have not been and will not be claimed as direct costs, and similar types of costs have been accorded consistent treatment. All expenditures detailed on the application form have been made, and records supporting them have been maintained and are available for audit.

We hereby apply for the indirect cost rates as listed above.

	Board of Education.	
	June 25, 2020	
Date	Date /	
	D. Cinj Muse	
Superintendent or other authorized official	Craig Neuenswander, Director of School Finance	

Above rates were computed by using 2018-2019 actual data from USD budget on file with the State Department of Education. Supplementary data was furnished by the local education agency.



Title & Food Service Programs

002	57 IOLA	2020-2021
1.	Unallowed Costs	140,614
2.	Restricted Direct + Unallowed Costs	14,648,895
3.	Restricted Indirect - Unallowed Costs	570,507
4.	Restricted Recovery Under or Over	11,690
5.	Restricted Net Cost - Unallowed Costs	582,197
6.	Restricted Rate	3.97%
7.	Unrestricted Direct + Unallowed Costs	13,130,432
8.	Unrestricted Indirect – Unallowed Costs	2,088,970
9.	Unrestricted Recovery Under or Over	88,838
10	. Unrestricted Net Cost – Unallowed Costs	2,177,808
11	. Unrestricted Rate	16.59%

I certify that the information contained herein conforms with the criteria in the OMB uniform administrative requirements guidance under 2 CFR 200 and education department general administrative regulations (EDGAR) 34 CFR parts 75.561 and 76.561 (b) and (c) is correct to the best of my knowledge and belief. No costs other than those incurred by this agency have been included in the indirect cost rate application. The same costs that have been treated as indirect costs have not been and will not be claimed as direct costs, and similar types of costs have been accorded consistent treatment. All expenditures detailed on the application form have been made, and records supporting them have been maintained and are available for audit.

We hereby apply for the indirect cost rates as listed above.

(Line 10 ÷ Line 7) x 100

	Board of Education.	
	June 25, 2020	
Date	Date Date	
Superintendent or other authorized official	Craig Neuenswander, Director of School Finance	

Above rates were computed by using 2018-2019 actual data from USD budget on file with the State Department of Education. Supplementary data was furnished by the local education agency.



Title & Food Service Programs

D0258 HUMBOLDT	2020-2021
1. Unallowed Costs	128,213
2. Restricted Direct + Unallowed Costs	
3. Restricted Indirect – Unallowed Costs	222,167
4. Restricted Recovery Under or Over	50,437
5. Restricted Net Cost – Unallowed Costs	171,730
6. Restricted Rate	2.07%
(Line 5 ÷ Line 2) x 100	7,542,994
 (Line 5 ÷ Line 2) x 100 7. Unrestricted Direct + Unallowed Costs	7,542,994 989,836 247,955
 (Line 5 ÷ Line 2) x 100 7. Unrestricted Direct + Unallowed Costs	7,542,994 989,836 247,955

I certify that the information contained herein conforms with the criteria in the OMB uniform administrative requirements guidance under 2 CFR 200 and education department general administrative regulations (EDGAR) 34 CFR parts 75.561 and 76.561 (b) and (c) is correct to the best of my knowledge and belief. No costs other than those incurred by this agency have been included in the indirect cost rate application. The same costs that have been treated as indirect costs have not been and will not be claimed as direct costs, and similar types of costs have been accorded consistent treatment. All expenditures detailed on the application form have been made, and records supporting them have been maintained and are available for audit.

We hereby apply for the indirect cost rates as listed above.

(Line 10 ÷ Line 7) x 100

	Board of Education.	
	June 25, 2020	
Date	Date	
	S. Cing / Kusan	
Superintendent or other authorized official	Craig Neuenswander, Director of School Finance	

Above rates were computed by using 2018-2019 actual data from USD budget on file with the State Department of Education. Supplementary data was furnished by the local education agency.



Title & Food Service Programs

D0259 WICHITA	2020-2021
1. Unallowed Costs	2,073,507
2. Restricted Direct + Unallowed Costs	554,842,683
3. Restricted Indirect – Unallowed Costs	21,626,672
4. Restricted Recovery Under or Over	3,005,863
5. Restricted Net Cost – Unallowed Costs	24,632,535
6. Restricted Rate	4.44%
7. Unrestricted Direct + Unallowed Costs	504,106,906
8. Unrestricted Indirect – Unallowed Costs	72,362,449
9. Unrestricted Recovery Under or Over	8,653,068
10. Unrestricted Net Cost – Unallowed Costs	81,015,517
11 Unrestricted Rate	16.07%

I certify that the information contained herein conforms with the criteria in the OMB uniform administrative requirements guidance under 2 CFR 200 and education department general administrative regulations (EDGAR) 34 CFR parts 75.561 and 76.561 (b) and (c) is correct to the best of my knowledge and belief. No costs other than those incurred by this agency have been included in the indirect cost rate application. The same costs that have been treated as indirect costs have not been and will not be claimed as direct costs, and similar types of costs have been accorded consistent treatment. All expenditures detailed on the application form have been made, and records supporting them have been maintained and are available for audit.

We hereby apply for the indirect cost rates as listed above.

(Line 10 ÷ Line 7) x 100

	Board of Education.	
	June 25, 2020	
Date	Date Date	
Superintendent or other authorized official	Craig Neuenswander, Director of School Finance	

Above rates were computed by using 2018-2019 actual data from USD budget on file with the State Department of Education. Supplementary data was furnished by the local education agency.



Title & Food Service Programs

D0260 DERBY 2020-2021

1.	Unallowed Costs	508,605
2.	Restricted Direct + Unallowed Costs	64,094,297
3.	Restricted Indirect – Unallowed Costs	1,734,011
4.	Restricted Recovery Under or Over	19,725
5.	Restricted Net Cost – Unallowed Costs	1,714,286
6.	Restricted Rate	2.67%
	(Line 5 ÷ Line 2) x 100	
7.	Unrestricted Direct + Unallowed Costs	58,077,303
8.	Unrestricted Indirect - Unallowed Costs	7,751,005
9.	Unrestricted Recovery Under or Over	1,364,469
10	. Unrestricted Net Cost – Unallowed Costs	9,115,474
11.	. Unrestricted Rate (Line 10 ÷ Line 7) x 100	15.70%

I certify that the information contained herein conforms with the criteria in the OMB uniform administrative requirements guidance under 2 CFR 200 and education department general administrative regulations (EDGAR) 34 CFR parts 75.561 and 76.561 (b) and (c) is correct to the best of my knowledge and belief. No costs other than those incurred by this agency have been included in the indirect cost rate application. The same costs that have been treated as indirect costs have not been and will not be claimed as direct costs, and similar types of costs have been accorded consistent treatment. All expenditures detailed on the application form have been made, and records supporting them have been maintained and are available for audit.

We hereby apply for the indirect cost rates as listed above.

	Board of Education.	
	June 25, 2020	
Date	Date Date	
Superintendent or other authorized official	Craig Neuenswander, Director of School Finance	

Above rates were computed by using 2018-2019 actual data from USD budget on file with the State Department of Education. Supplementary data was furnished by the local education agency.



Title & Food Service Programs

D0261 HAYSVILLE	2020-2021
1. Unallowed Costs	211,714
2. Restricted Direct + Unallowed Costs	58,150,182
3. Restricted Indirect – Unallowed Costs	2,163,821
4. Restricted Recovery Under or Over	416,532
5. Restricted Net Cost – Unallowed Costs	1,747,289
6. Restricted Rate	3.00%
7. Unrestricted Direct + Unallowed Costs	53,171,367
8. Unrestricted Indirect – Unallowed Costs	7,142,636
9. Unrestricted Recovery Under or Over	308,758
10. Unrestricted Net Cost – Unallowed Costs	
To. officed the cost officion costs	7,451,394

I certify that the information contained herein conforms with the criteria in the OMB uniform administrative requirements guidance under 2 CFR 200 and education department general administrative regulations (EDGAR) 34 CFR parts 75.561 and 76.561 (b) and (c) is correct to the best of my knowledge and belief. No costs other than those incurred by this agency have been included in the indirect cost rate application. The same costs that have been treated as indirect costs have not been and will not be claimed as direct costs, and similar types of costs have been accorded consistent treatment. All expenditures detailed on the application form have been made, and records supporting them have been maintained and are available for audit.

We hereby apply for the indirect cost rates as listed above.

(Line 10 ÷ Line 7) x 100

	Board of Education.	
	June 25, 2020	
Date	Date	
	D. Cinj Museul	
Superintendent or other authorized official	Craig Neuenswander, Director of School Finance	

Above rates were computed by using 2018-2019 actual data from USD budget on file with the State Department of Education. Supplementary data was furnished by the local education agency.



Title & Food Service Programs

D0262 VALLEY CENTER PUB SCH

2020-2021

1.	Unallowed Costs	504,130
2.	Restricted Direct + Unallowed Costs	26,448,110
3.	Restricted Indirect – Unallowed Costs	1,004,913
4.	Restricted Recovery Under or Over	262,322
5.	Restricted Net Cost – Unallowed Costs	742,591
6.	Restricted Rate	2.81%
	(Line 5 ÷ Line 2) x 100	
7.	Unrestricted Direct + Unallowed Costs	23,857,146
8.	Unrestricted Indirect – Unallowed Costs	3,595,877
9.	Unrestricted Recovery Under or Over	453,356
10	. Unrestricted Net Cost – Unallowed Costs	3,142,521
11	. Unrestricted Rate(Line 10 ÷ Line 7) x 100	13.17%

I certify that the information contained herein conforms with the criteria in the OMB uniform administrative requirements guidance under 2 CFR 200 and education department general administrative regulations (EDGAR) 34 CFR parts 75.561 and 76.561 (b) and (c) is correct to the best of my knowledge and belief. No costs other than those incurred by this agency have been included in the indirect cost rate application. The same costs that have been treated as indirect costs have not been and will not be claimed as direct costs, and similar types of costs have been accorded consistent treatment. All expenditures detailed on the application form have been made, and records supporting them have been maintained and are available for audit.

We hereby apply for the indirect cost rates as listed above.

	Board of Education.
	June 25, 2020
Date	Date
	D. Cin humand
Superintendent or other authorized official	Craig Neuenswander, Director of School Finance

Above rates were computed by using 2018-2019 actual data from USD budget on file with the State Department of Education. Supplementary data was furnished by the local education agency.



Title & Food Service Programs

D02	63 MULVANE	2020-2021
1.	Unallowed Costs	217,028
2.	Restricted Direct + Unallowed Costs	16,994,758
3.	Restricted Indirect – Unallowed Costs	670,720
4.	Restricted Recovery Under or Over	49,550
5.	Restricted Net Cost - Unallowed Costs	621,170
6.	Restricted Rate	3.66%
7.	Unrestricted Direct + Unallowed Costs	15,082,857
8.	Unrestricted Indirect - Unallowed Costs	2,582,621
9.	Unrestricted Recovery Under or Over	385,425
10	. Unrestricted Net Cost – Unallowed Costs	2,968,046
11	. Unrestricted Rate	19.68%

I certify that the information contained herein conforms with the criteria in the OMB uniform administrative requirements guidance under 2 CFR 200 and education department general administrative regulations (EDGAR) 34 CFR parts 75.561 and 76.561 (b) and (c) is correct to the best of my knowledge and belief. No costs other than those incurred by this agency have been included in the indirect cost rate application. The same costs that have been treated as indirect costs have not been and will not be claimed as direct costs, and similar types of costs have been accorded consistent treatment. All expenditures detailed on the application form have been made, and records supporting them have been maintained and are available for audit.

We hereby apply for the indirect cost rates as listed above.

(Line 10 ÷ Line 7) x 100

	Board of Education.
	June 25, 2020
Date	Date Date
Superintendent or other authorized official	Craig Neuenswander, Director of School Finance

Above rates were computed by using 2018-2019 actual data from USD budget on file with the State Department of Education. Supplementary data was furnished by the local education agency.



Title & Food Service Programs

D0264 CLEARWATER	2020-2021
1. Unallowed Costs	136,537
2. Restricted Direct + Unallowed Costs	11,426,168
3. Restricted Indirect – Unallowed Costs	286,684
4. Restricted Recovery Under or Over	20,149
5. Restricted Net Cost – Unallowed Costs	266,535
6. Restricted Rate	2.33%
7. Unrestricted Direct + Unallowed Costs	10,141,202
8. Unrestricted Indirect – Unallowed Costs	1 571 650
	1,371,030
9. Unrestricted Recovery Under or Over	194,849
9. Unrestricted Recovery Under or Over 10. Unrestricted Net Cost – Unallowed Costs	194,849

I certify that the information contained herein conforms with the criteria in the OMB uniform administrative requirements guidance under 2 CFR 200 and education department general administrative regulations (EDGAR) 34 CFR parts 75.561 and 76.561 (b) and (c) is correct to the best of my knowledge and belief. No costs other than those incurred by this agency have been included in the indirect cost rate application. The same costs that have been treated as indirect costs have not been and will not be claimed as direct costs, and similar types of costs have been accorded consistent treatment. All expenditures detailed on the application form have been made, and records supporting them have been maintained and are available for audit.

We hereby apply for the indirect cost rates as listed above.

(Line 10 ÷ Line 7) x 100

	Board of Education.
	June 25, 2020
Date	Date
	D. Cinj Museul
Superintendent or other authorized official	Craig Neuenswander, Director of School Finance

Above rates were computed by using 2018-2019 actual data from USD budget on file with the State Department of Education. Supplementary data was furnished by the local education agency.



Title & Food Service Programs

D0265 GODDARD	2020-2021
1. Unallowed Costs	336,538
2. Restricted Direct + Unallowed Costs	51,815,376
3. Restricted Indirect – Unallowed Costs	3,132,416
4. Restricted Recovery Under or Over	1,642,446
5. Restricted Net Cost – Unallowed Costs	4,774,862
6. Restricted Rate	9.22%
7. Unrestricted Direct + Unallowed Costs	46,888,326
8. Unrestricted Indirect – Unallowed Costs	8,059,466
9. Unrestricted Recovery Under or Over	1,487,553
10. Unrestricted Net Cost – Unallowed Costs	9,547,019
11 Unrestricted Rate	20.36%

I certify that the information contained herein conforms with the criteria in the OMB uniform administrative requirements guidance under 2 CFR 200 and education department general administrative regulations (EDGAR) 34 CFR parts 75.561 and 76.561 (b) and (c) is correct to the best of my knowledge and belief. No costs other than those incurred by this agency have been included in the indirect cost rate application. The same costs that have been treated as indirect costs have not been and will not be claimed as direct costs, and similar types of costs have been accorded consistent treatment. All expenditures detailed on the application form have been made, and records supporting them have been maintained and are available for audit.

We hereby apply for the indirect cost rates as listed above.

(Line 10 ÷ Line 7) x 100

	Board of Education.
	June 25, 2020
Date	Date
	D. Cinj Museul
Superintendent or other authorized official	Craig Neuenswander, Director of School Finance

Above rates were computed by using 2018-2019 actual data from USD budget on file with the State Department of Education. Supplementary data was furnished by the local education agency.



Title & Food Service Programs

02	66 MAIZE	2020-2021
1.	Unallowed Costs	513,200
2.	Restricted Direct + Unallowed Costs	61,382,794
3.	Restricted Indirect – Unallowed Costs	1,198,195
4.	Restricted Recovery Under or Over	106,718
5.	Restricted Net Cost – Unallowed Costs	1,304,913
6.	Restricted Rate	2.13%
_		
/.	Unrestricted Direct + Unallowed Costs	55,387,386
	Unrestricted Direct + Unallowed Costs	, ,
8.		7,193,603
8. 9.	Unrestricted Indirect – Unallowed Costs	7,193,603 805,271

I certify that the information contained herein conforms with the criteria in the OMB uniform administrative requirements guidance under 2 CFR 200 and education department general administrative regulations (EDGAR) 34 CFR parts 75.561 and 76.561 (b) and (c) is correct to the best of my knowledge and belief. No costs other than those incurred by this agency have been included in the indirect cost rate application. The same costs that have been treated as indirect costs have not been and will not be claimed as direct costs, and similar types of costs have been accorded consistent treatment. All expenditures detailed on the application form have been made, and records supporting them have been maintained and are available for audit.

We hereby apply for the indirect cost rates as listed above.

(Line 10 ÷ Line 7) x 100

	Board of Education.
	June 25, 2020
Date	Date Date
Superintendent or other authorized official	Craig Neuenswander, Director of School Finance

Above rates were computed by using 2018-2019 actual data from USD budget on file with the State Department of Education. Supplementary data was furnished by the local education agency.



Title & Food Service Programs

<i>)</i> 02	6/ RENWICK	2020-2021
1.	Unallowed Costs	299,061
2.	Restricted Direct + Unallowed Costs	17,793,749
3.	Restricted Indirect – Unallowed Costs	514,154
4.	Restricted Recovery Under or Over	72,202
5.	Restricted Net Cost - Unallowed Costs	586,356
6.	Restricted Rate(Line 5 ÷ Line 2) x 100	3.30%
7.	Unrestricted Direct + Unallowed Costs	15,676,137
8.	Unrestricted Indirect – Unallowed Costs	2,631,766
9.	Unrestricted Recovery Under or Over	218,186

I certify that the information contained herein conforms with the criteria in the OMB uniform administrative requirements guidance under 2 CFR 200 and education department general administrative regulations (EDGAR) 34 CFR parts 75.561 and 76.561 (b) and (c) is correct to the best of my knowledge and belief. No costs other than those incurred by this agency have been included in the indirect cost rate application. The same costs that have been treated as indirect costs have not been and will not be claimed as direct costs, and similar types of costs have been accorded consistent treatment. All expenditures detailed on the application form have been made, and records supporting them have been maintained and are available for audit.

We hereby apply for the indirect cost rates as listed above.

(Line 10 ÷ Line 7) x 100

	Board of Education.
	June 25, 2020
Date	Date Date
Superintendent or other authorized official	Craig Neuenswander, Director of School Finance

Above rates were computed by using 2018-2019 actual data from USD budget on file with the State Department of Education. Supplementary data was furnished by the local education agency.



Title & Food Service Programs

I certify that the information contained herein conforms with the criteria in the OMB uniform administrative requirements guidance under 2 CFR 200 and education department general administrative regulations (EDGAR) 34 CFR parts 75.561 and 76.561 (b) and (c) is correct to the best of my knowledge and belief. No costs other than those incurred by this agency have been included in the indirect cost rate application. The same costs that have been treated as indirect costs have not been and will not be claimed as direct costs, and similar types of costs have been accorded consistent treatment. All expenditures detailed on the application form have been made, and records supporting them have been maintained and are available for audit.

We hereby apply for the indirect cost rates as listed above.

(Line 10 ÷ Line 7) x 100

	Accepted and approved by the Kansas State Board of Education.
	June 25, 2020
Date	Date
	D. Cinj Museul
Superintendent or other authorized official	Craig Neuenswander, Director of School Finance

Above rates were computed by using 2018-2019 actual data from USD budget on file with the State Department of Education. Supplementary data was furnished by the local education agency.



Title & Food Service Programs

002	69 PALCO	2020-2021
1.	Unallowed Costs	44,115
2.	Restricted Direct + Unallowed Costs	1,645,973
3.	Restricted Indirect - Unallowed Costs	114,161
4.	Restricted Recovery Under or Over	15,711
5.	Restricted Net Cost – Unallowed Costs	129,872
6.	Restricted Rate	7.89%
7.	Unrestricted Direct + Unallowed Costs	1,416,269
8.	Unrestricted Indirect – Unallowed Costs	343,865
9.	Unrestricted Recovery Under or Over	9,727
10	. Unrestricted Net Cost – Unallowed Costs	334,138
11	. Unrestricted Rate	23.59%

I certify that the information contained herein conforms with the criteria in the OMB uniform administrative requirements guidance under 2 CFR 200 and education department general administrative regulations (EDGAR) 34 CFR parts 75.561 and 76.561 (b) and (c) is correct to the best of my knowledge and belief. No costs other than those incurred by this agency have been included in the indirect cost rate application. The same costs that have been treated as indirect costs have not been and will not be claimed as direct costs, and similar types of costs have been accorded consistent treatment. All expenditures detailed on the application form have been made, and records supporting them have been maintained and are available for audit.

We hereby apply for the indirect cost rates as listed above.

	Board of Education.
	June 25, 2020
Date	Date Date
Superintendent or other authorized official	Craig Neuenswander, Director of School Finance

Above rates were computed by using 2018-2019 actual data from USD budget on file with the State Department of Education. Supplementary data was furnished by the local education agency.



Title & Food Service Programs

D0270 PLAINVILLE	2020-2021
1. Unallowed Costs	73,439
2. Restricted Direct + Unallowed Costs	4,181,138
3. Restricted Indirect – Unallowed Costs	138,500
4. Restricted Recovery Under or Over	10,240
5. Restricted Net Cost – Unallowed Costs	148,740
6. Restricted Rate	3.56%
7. Unrestricted Direct + Unallowed Costs	3,703,441
8. Unrestricted Indirect – Unallowed Costs	616,197
9. Unrestricted Recovery Under or Over	53,077
10. Unrestricted Net Cost – Unallowed Costs	563,120
11. Unrestricted Rate	15.21%

I certify that the information contained herein conforms with the criteria in the OMB uniform administrative requirements guidance under 2 CFR 200 and education department general administrative regulations (EDGAR) 34 CFR parts 75.561 and 76.561 (b) and (c) is correct to the best of my knowledge and belief. No costs other than those incurred by this agency have been included in the indirect cost rate application. The same costs that have been treated as indirect costs have not been and will not be claimed as direct costs, and similar types of costs have been accorded consistent treatment. All expenditures detailed on the application form have been made, and records supporting them have been maintained and are available for audit.

We hereby apply for the indirect cost rates as listed above.

(Line 10 ÷ Line 7) x 100

	Board of Education.
	June 25, 2020
Date	Date
	S. Cing / Kusan
Superintendent or other authorized official	Craig Neuenswander, Director of School Finance

Above rates were computed by using 2018-2019 actual data from USD budget on file with the State Department of Education. Supplementary data was furnished by the local education agency.




Title & Food Service Programs

D0271 STOCKTON	2020-2021
1. Unallowed Costs	57,654
2. Restricted Direct + Unallowed Costs	4,151,978
3. Restricted Indirect – Unallowed Costs	219,786
4. Restricted Recovery Under or Over	10,635
5. Restricted Net Cost – Unallowed Costs	230,421
6. Restricted Rate	5.55%
7. Unrestricted Direct + Unallowed Costs	3,706,151
8. Unrestricted Indirect – Unallowed Costs	665 613
Unrestricted Recovery Under or Over	,
	151,189

I certify that the information contained herein conforms with the criteria in the OMB uniform administrative requirements guidance under 2 CFR 200 and education department general administrative regulations (EDGAR) 34 CFR parts 75.561 and 76.561 (b) and (c) is correct to the best of my knowledge and belief. No costs other than those incurred by this agency have been included in the indirect cost rate application. The same costs that have been treated as indirect costs have not been and will not be claimed as direct costs, and similar types of costs have been accorded consistent treatment. All expenditures detailed on the application form have been made, and records supporting them have been maintained and are available for audit.

We hereby apply for the indirect cost rates as listed above.

(Line 10 ÷ Line 7) x 100



Above rates were computed by using 2018-2019 actual data from USD budget on file with the State Department of Education. Supplementary data was furnished by the local education agency.



Title & Food Service Programs

D0272 WACONDA	2020-2021
1. Unallowed Costs	104,183
2. Restricted Direct + Unallowed Costs	4,073,099
3. Restricted Indirect – Unallowed Costs	151,435
4. Restricted Recovery Under or Over	11,538
5. Restricted Net Cost – Unallowed Costs	139,897
C Doctricted Data	2 420/
6. Restricted Rate	3.43%
(Line 5 ÷ Line 2) x 100	3,748,285
(Line 5 ÷ Line 2) x 100 7. Unrestricted Direct + Unallowed Costs	3,748,285
 (Line 5 ÷ Line 2) x 100 7. Unrestricted Direct + Unallowed Costs	3,748,285 476,249 160,924

I certify that the information contained herein conforms with the criteria in the OMB uniform administrative requirements guidance under 2 CFR 200 and education department general administrative regulations (EDGAR) 34 CFR parts 75.561 and 76.561 (b) and (c) is correct to the best of my knowledge and belief. No costs other than those incurred by this agency have been included in the indirect cost rate application. The same costs that have been treated as indirect costs have not been and will not be claimed as direct costs, and similar types of costs have been accorded consistent treatment. All expenditures detailed on the application form have been made, and records supporting them have been maintained and are available for audit.

We hereby apply for the indirect cost rates as listed above.

(Line 10 ÷ Line 7) x 100

	Board of Education.	
	June 25, 2020	
Date	Date Date	
Superintendent or other authorized official	Craig Neuenswander, Director of School Finance	

Above rates were computed by using 2018-2019 actual data from USD budget on file with the State Department of Education. Supplementary data was furnished by the local education agency.



Title & Food Service Programs

)()27	73 BELOIT	2020-2021
	1.	Unallowed Costs	123,069
	2.	Restricted Direct + Unallowed Costs	9,598,487
	3.	Restricted Indirect – Unallowed Costs	272,397
	4.	Restricted Recovery Under or Over	47,388
	5.	Restricted Net Cost - Unallowed Costs	319,785
	6.	Restricted Rate (Line 5 ÷ Line 2) x 100	3.33%
	7.	Unrestricted Direct + Unallowed Costs	8,722,835
	8.	Unrestricted Indirect - Unallowed Costs	1,148,049
	9.	Unrestricted Recovery Under or Over	135,679
	10.	. Unrestricted Net Cost – Unallowed Costs	1,283,728
	11.	. Unrestricted Rate	14.72%

I certify that the information contained herein conforms with the criteria in the OMB uniform administrative requirements guidance under 2 CFR 200 and education department general administrative regulations (EDGAR) 34 CFR parts 75.561 and 76.561 (b) and (c) is correct to the best of my knowledge and belief. No costs other than those incurred by this agency have been included in the indirect cost rate application. The same costs that have been treated as indirect costs have not been and will not be claimed as direct costs, and similar types of costs have been accorded consistent treatment. All expenditures detailed on the application form have been made, and records supporting them have been maintained and are available for audit.

We hereby apply for the indirect cost rates as listed above.

(Line 10 ÷ Line 7) x 100

	Board of Education.	
	June 25, 2020	
Date	Date Date	
Superintendent or other authorized official	Craig Neuenswander, Director of School Finance	

Above rates were computed by using 2018-2019 actual data from USD budget on file with the State Department of Education. Supplementary data was furnished by the local education agency.



Title & Food Service Programs

02	74 OAKLEY	2020-2021
1.	Unallowed Costs	106,021
2.	Restricted Direct + Unallowed Costs	4,704,070
3.	Restricted Indirect – Unallowed Costs	250,397
4.	Restricted Recovery Under or Over	9,354
5.	Restricted Net Cost – Unallowed Costs	241,043
6.	Restricted Rate	5.12%
7.	Unrestricted Direct + Unallowed Costs	4,304,011
8.	Unrestricted Indirect – Unallowed Costs	650,456
9.	Unrestricted Recovery Under or Over	135,433
10	. Unrestricted Net Cost – Unallowed Costs	785,889
11	. Unrestricted Rate	18.26%

I certify that the information contained herein conforms with the criteria in the OMB uniform administrative requirements guidance under 2 CFR 200 and education department general administrative regulations (EDGAR) 34 CFR parts 75.561 and 76.561 (b) and (c) is correct to the best of my knowledge and belief. No costs other than those incurred by this agency have been included in the indirect cost rate application. The same costs that have been treated as indirect costs have not been and will not be claimed as direct costs, and similar types of costs have been accorded consistent treatment. All expenditures detailed on the application form have been made, and records supporting them have been maintained and are available for audit.

We hereby apply for the indirect cost rates as listed above.

	Board of Education.	
	June 25, 2020	
Date	Date Date	
Superintendent or other authorized official	Craig Neuenswander, Director of School Finance	

Above rates were computed by using 2018-2019 actual data from USD budget on file with the State Department of Education. Supplementary data was furnished by the local education agency.



Title & Food Service Programs

D0275 TRIPLAINS	2020-2021
1. Unallowed Costs	38,200
2. Restricted Direct + Unallowed Costs	1,269,500
Restricted Indirect – Unallowed Costs	89,782
4. Restricted Recovery Under or Over	43,988
5. Restricted Net Cost – Unallowed Costs	133,770
6. Restricted Rate	10.54%
7. Unrestricted Direct + Unallowed Costs	1,142,252
8. Unrestricted Indirect – Unallowed Costs	217,030
9. Unrestricted Recovery Under or Over	58,352
10. Unrestricted Net Cost – Unallowed Costs	275,382
11. Unrestricted Rate	24.11%

I certify that the information contained herein conforms with the criteria in the OMB uniform administrative requirements guidance under 2 CFR 200 and education department general administrative regulations (EDGAR) 34 CFR parts 75.561 and 76.561 (b) and (c) is correct to the best of my knowledge and belief. No costs other than those incurred by this agency have been included in the indirect cost rate application. The same costs that have been treated as indirect costs have not been and will not be claimed as direct costs, and similar types of costs have been accorded consistent treatment. All expenditures detailed on the application form have been made, and records supporting them have been maintained and are available for audit.

We hereby apply for the indirect cost rates as listed above.

(Line 10 ÷ Line 7) x 100

	Board of Education.	
	June 25, 2020	
Date	Date Date	
Superintendent or other authorized official	Craig Neuenswander, Director of School Finance	

Above rates were computed by using 2018-2019 actual data from USD budget on file with the State Department of Education. Supplementary data was furnished by the local education agency.



Title & Food Service Programs

D0281	GRAHAM	COUNTY

2020-2021

1.	Unallowed Costs	125,249
2.	Restricted Direct + Unallowed Costs	4,746,207
3.	Restricted Indirect – Unallowed Costs	199,707
4.	Restricted Recovery Under or Over	3,488
5.	Restricted Net Cost - Unallowed Costs	196,219
6.	Restricted Rate	4.13%
	(Line 5 ÷ Line 2) x 100	
7.	Unrestricted Direct + Unallowed Costs	4,035,692
8.	Unrestricted Indirect - Unallowed Costs	910,222
9.	Unrestricted Recovery Under or Over	330,070
10	. Unrestricted Net Cost – Unallowed Costs	1,240,292
11	. Unrestricted Rate (Line 10 ÷ Line 7) x 100	30.73%

I certify that the information contained herein conforms with the criteria in the OMB uniform administrative requirements guidance under 2 CFR 200 and education department general administrative regulations (EDGAR) 34 CFR parts 75.561 and 76.561 (b) and (c) is correct to the best of my knowledge and belief. No costs other than those incurred by this agency have been included in the indirect cost rate application. The same costs that have been treated as indirect costs have not been and will not be claimed as direct costs, and similar types of costs have been accorded consistent treatment. All expenditures detailed on the application form have been made, and records supporting them have been maintained and are available for audit.

We hereby apply for the indirect cost rates as listed above.

	Board of Education.	
	June 25, 2020	
Date	Date	
	S. Cing / Kusan	
Superintendent or other authorized official	Craig Neuenswander, Director of School Finance	

Above rates were computed by using 2018-2019 actual data from USD budget on file with the State Department of Education. Supplementary data was furnished by the local education agency.



Title & Food Service Programs

D0282 WEST ELK	2020-2021
1. Unallowed Costs	53,739
2. Restricted Direct + Unallowed Costs	5,113,675
3. Restricted Indirect – Unallowed Costs	200,552
4. Restricted Recovery Under or Over	34,456
5. Restricted Net Cost – Unallowed Costs	166,096
6. Restricted Rate	3.25%
7. Unrestricted Direct + Unallowed Costs	4,737,898
8. Unrestricted Indirect – Unallowed Costs	576,329
9. Unrestricted Recovery Under or Over	17,582
10. Unrestricted Net Cost – Unallowed Costs	593,911
11. Unrestricted Rate	12.54%

I certify that the information contained herein conforms with the criteria in the OMB uniform administrative requirements guidance under 2 CFR 200 and education department general administrative regulations (EDGAR) 34 CFR parts 75.561 and 76.561 (b) and (c) is correct to the best of my knowledge and belief. No costs other than those incurred by this agency have been included in the indirect cost rate application. The same costs that have been treated as indirect costs have not been and will not be claimed as direct costs, and similar types of costs have been accorded consistent treatment. All expenditures detailed on the application form have been made, and records supporting them have been maintained and are available for audit.

We hereby apply for the indirect cost rates as listed above.

(Line 10 ÷ Line 7) x 100

	Board of Education.
	June 25, 2020
Date	Date
	D. Cinj Museul
Superintendent or other authorized official	Craig Neuenswander, Director of School Finance

Above rates were computed by using 2018-2019 actual data from USD budget on file with the State Department of Education. Supplementary data was furnished by the local education agency.



Title & Food Service Programs

D0283 ELK VALLEY	2020-2021
1. Unallowed Costs	67,843
2. Restricted Direct + Unallowed Costs	1,888,560
3. Restricted Indirect – Unallowed Costs	132,458
4. Restricted Recovery Under or Over	20,134
5. Restricted Net Cost – Unallowed Costs	152,592
6. Restricted Rate	8.08%
7 Upgatricted Direct I Upglowed Costs	
7. Unrestricted Direct + Unallowed Costs	1,700,514
8. Unrestricted Indirect – Unallowed Costs	, ,
	320,504
8. Unrestricted Indirect – Unallowed Costs	320,504

I certify that the information contained herein conforms with the criteria in the OMB uniform administrative requirements guidance under 2 CFR 200 and education department general administrative regulations (EDGAR) 34 CFR parts 75.561 and 76.561 (b) and (c) is correct to the best of my knowledge and belief. No costs other than those incurred by this agency have been included in the indirect cost rate application. The same costs that have been treated as indirect costs have not been and will not be claimed as direct costs, and similar types of costs have been accorded consistent treatment. All expenditures detailed on the application form have been made, and records supporting them have been maintained and are available for audit.

We hereby apply for the indirect cost rates as listed above.

(Line 10 ÷ Line 7) x 100

	Board of Education.
	June 25, 2020
Date	Date Date
Superintendent or other authorized official	Craig Neuenswander, Director of School Finance

Above rates were computed by using 2018-2019 actual data from USD budget on file with the State Department of Education. Supplementary data was furnished by the local education agency.

Please submit signed copy by July 31, 2020 to KSDE's School Finance team by emailing to Christie Wyckoff (cwyckoff@ksde.org).



Accepted and approved by the Kansas State

Title & Food Service Programs

D0284 CHASE COUNTY	2020-2021
1. Unallowed Costs	108,521
2. Restricted Direct + Unallowed Costs	4,515,071
3. Restricted Indirect – Unallowed Costs	160,573
4. Restricted Recovery Under or Over	13,098
5. Restricted Net Cost - Unallowed Costs	173,671
6. Restricted Rate (Line 5 ÷ Line 2) x 100	3.85%
7. Unrestricted Direct + Unallowed Costs	4,057,867
8. Unrestricted Indirect – Unallowed Costs	617,777
9. Unrestricted Recovery Under or Over	53,922

I certify that the information contained herein conforms with the criteria in the OMB uniform administrative requirements guidance under 2 CFR 200 and education department general administrative regulations (EDGAR) 34 CFR parts 75.561 and 76.561 (b) and (c) is correct to the best of my knowledge and belief. No costs other than those incurred by this agency have been included in the indirect cost rate application. The same costs that have been treated as indirect costs have not been and will not be claimed as direct costs, and similar types of costs have been accorded consistent treatment. All expenditures detailed on the application form have been made, and records supporting them have been maintained and are available for audit.

We hereby apply for the indirect cost rates as listed above.

(Line 10 ÷ Line 7) x 100

	Accepted and approved by the Kansas State Board of Education.
	June 25, 2020
Date	Date
	D. Cinj Museul
Superintendent or other authorized official	Craig Neuenswander, Director of School Finance

Above rates were computed by using 2018-2019 actual data from USD budget on file with the State Department of Education. Supplementary data was furnished by the local education agency.




Title & Food Service Programs

D0285 CEDAR VALE	2020-2021
1. Unallowed Costs	88,915
2. Restricted Direct + Unallowed Costs	2,004,167
3. Restricted Indirect – Unallowed Costs	148,779
4. Restricted Recovery Under or Over	24,222
5. Restricted Net Cost – Unallowed Costs	124,557
6. Restricted Rate	6.21%
7. Unrestricted Direct + Unallowed Costs	1,751,266
8. Unrestricted Indirect – Unallowed Costs	401,680
9. Unrestricted Recovery Under or Over	99,675
10. Unrestricted Net Cost – Unallowed Costs	501,355
11. Unrestricted Rate	28.63%

I certify that the information contained herein conforms with the criteria in the OMB uniform administrative requirements guidance under 2 CFR 200 and education department general administrative regulations (EDGAR) 34 CFR parts 75.561 and 76.561 (b) and (c) is correct to the best of my knowledge and belief. No costs other than those incurred by this agency have been included in the indirect cost rate application. The same costs that have been treated as indirect costs have not been and will not be claimed as direct costs, and similar types of costs have been accorded consistent treatment. All expenditures detailed on the application form have been made, and records supporting them have been maintained and are available for audit.

We hereby apply for the indirect cost rates as listed above.

(Line 10 ÷ Line 7) x 100



Above rates were computed by using 2018-2019 actual data from USD budget on file with the State Department of Education. Supplementary data was furnished by the local education agency.



Title & Food Service Programs

D0286	CHAUTAUQ	UA CO	COMM	UNITY
DOZOO		O/(CO)		\bigcirc I VI I I

2020-2021

1.	Unallowed Costs	119,502
2.	Restricted Direct + Unallowed Costs	4,790,306
3.	Restricted Indirect – Unallowed Costs	39,511
4.	Restricted Recovery Under or Over	92,657
5.	Restricted Net Cost - Unallowed Costs	53,146
6.	Restricted Rate	0.00%
7.	Unrestricted Direct + Unallowed Costs	4,181,845
8.	Unrestricted Indirect – Unallowed Costs	647,972
9.	Unrestricted Recovery Under or Over	319,516
10	. Unrestricted Net Cost – Unallowed Costs	328,456
11	. Unrestricted Rate	7.85%

I certify that the information contained herein conforms with the criteria in the OMB uniform administrative requirements guidance under 2 CFR 200 and education department general administrative regulations (EDGAR) 34 CFR parts 75.561 and 76.561 (b) and (c) is correct to the best of my knowledge and belief. No costs other than those incurred by this agency have been included in the indirect cost rate application. The same costs that have been treated as indirect costs have not been and will not be claimed as direct costs, and similar types of costs have been accorded consistent treatment. All expenditures detailed on the application form have been made, and records supporting them have been maintained and are available for audit.

We hereby apply for the indirect cost rates as listed above.

	Board of Education.
	June 25, 2020
Date	Date
	S. Cing / Kusan
Superintendent or other authorized official	Craig Neuenswander, Director of School Finance

Above rates were computed by using 2018-2019 actual data from USD budget on file with the State Department of Education. Supplementary data was furnished by the local education agency.



Title & Food Service Programs

2020-2021

1.	Unallowed Costs	190,667
2.	Restricted Direct + Unallowed Costs	8,381,804
3.	Restricted Indirect – Unallowed Costs	146,404
4.	Restricted Recovery Under or Over	6,771
5.	Restricted Net Cost - Unallowed Costs	153,175
6.	Restricted Rate	1.83%
	(Line 5 ÷ Line 2) x 100	
7.	Unrestricted Direct + Unallowed Costs	7,605,093
8.	Unrestricted Indirect – Unallowed Costs	923,115
9.	Unrestricted Recovery Under or Over	382,085
10	. Unrestricted Net Cost – Unallowed Costs	1,305,200
11	. Unrestricted Rate	17.16%

I certify that the information contained herein conforms with the criteria in the OMB uniform administrative requirements guidance under 2 CFR 200 and education department general administrative regulations (EDGAR) 34 CFR parts 75.561 and 76.561 (b) and (c) is correct to the best of my knowledge and belief. No costs other than those incurred by this agency have been included in the indirect cost rate application. The same costs that have been treated as indirect costs have not been and will not be claimed as direct costs, and similar types of costs have been accorded consistent treatment. All expenditures detailed on the application form have been made, and records supporting them have been maintained and are available for audit.

We hereby apply for the indirect cost rates as listed above.

	Board of Education.
	June 25, 2020
Date	Date /
	V. Cing Numan
Superintendent or other authorized official	Craig Neuenswander, Director of School Finance

Above rates were computed by using 2018-2019 actual data from USD budget on file with the State Department of Education. Supplementary data was furnished by the local education agency.



Title & Food Service Programs

D0288 CENTRAL HEIGHTS	2020-2021
1. Unallowed Costs	115,913
2. Restricted Direct + Unallowed Costs	7,133,185
3. Restricted Indirect – Unallowed Costs	292,263
4. Restricted Recovery Under or Over	2,247
5. Restricted Net Cost – Unallowed Costs	294,510
6. Restricted Rate	4.13%
7. Unrestricted Direct + Unallowed Costs	6,512,534
8. Unrestricted Indirect – Unallowed Costs	912,914
9. Unrestricted Recovery Under or Over	22,859
10. Unrestricted Net Cost – Unallowed Costs	935,773
11 Unrestricted Rate	14 37%

I certify that the information contained herein conforms with the criteria in the OMB uniform administrative requirements guidance under 2 CFR 200 and education department general administrative regulations (EDGAR) 34 CFR parts 75.561 and 76.561 (b) and (c) is correct to the best of my knowledge and belief. No costs other than those incurred by this agency have been included in the indirect cost rate application. The same costs that have been treated as indirect costs have not been and will not be claimed as direct costs, and similar types of costs have been accorded consistent treatment. All expenditures detailed on the application form have been made, and records supporting them have been maintained and are available for audit.

We hereby apply for the indirect cost rates as listed above.

(Line 10 ÷ Line 7) x 100

	Board of Education.
	June 25, 2020
Date	Date
	S. Cing / Kusan
Superintendent or other authorized official	Craig Neuenswander, Director of School Finance

Above rates were computed by using 2018-2019 actual data from USD budget on file with the State Department of Education. Supplementary data was furnished by the local education agency.



Title & Food Service Programs

D0289 WELLSVILLE	2020-2021
1. Unallowed Costs	114,399
2. Restricted Direct + Unallowed Costs	8,498,642
Restricted Indirect – Unallowed Costs	194,653
4. Restricted Recovery Under or Over	12,953
5. Restricted Net Cost – Unallowed Costs	207,606
6. Restricted Rate	2.44%
(Line 5 ÷ Line 2) x 100	7,619,329
 (Line 5 ÷ Line 2) x 100 7. Unrestricted Direct + Unallowed Costs	7,619,329 1,073,966 127,398
 (Line 5 ÷ Line 2) x 100 7. Unrestricted Direct + Unallowed Costs	7,619,329 1,073,966 127,398

I certify that the information contained herein conforms with the criteria in the OMB uniform administrative requirements guidance under 2 CFR 200 and education department general administrative regulations (EDGAR) 34 CFR parts 75.561 and 76.561 (b) and (c) is correct to the best of my knowledge and belief. No costs other than those incurred by this agency have been included in the indirect cost rate application. The same costs that have been treated as indirect costs have not been and will not be claimed as direct costs, and similar types of costs have been accorded consistent treatment. All expenditures detailed on the application form have been made, and records supporting them have been maintained and are available for audit.

We hereby apply for the indirect cost rates as listed above.

(Line 10 ÷ Line 7) x 100

	Board of Education.
	June 25, 2020
Date	Date
	S. Cing / Kusan
Superintendent or other authorized official	Craig Neuenswander, Director of School Finance

Above rates were computed by using 2018-2019 actual data from USD budget on file with the State Department of Education. Supplementary data was furnished by the local education agency.



Title & Food Service Programs

002	90 OTTAWA	2020-2021
1.	Unallowed Costs	254,645
2.	Restricted Direct + Unallowed Costs	26,693,333
3.	Restricted Indirect – Unallowed Costs	590,750
4.	Restricted Recovery Under or Over	129,433
5.	Restricted Net Cost - Unallowed Costs	461,317
6.	Restricted Rate(Line 5 ÷ Line 2) x 100	1.73%
7.	Unrestricted Direct + Unallowed Costs	24,255,059
8.	Unrestricted Indirect – Unallowed Costs	3,029,024
9.	Unrestricted Recovery Under or Over	269,217
10	O. Unrestricted Net Cost – Unallowed Costs	3,298,241
11	1. Unrestricted Rate	13.60%

I certify that the information contained herein conforms with the criteria in the OMB uniform administrative requirements guidance under 2 CFR 200 and education department general administrative regulations (EDGAR) 34 CFR parts 75.561 and 76.561 (b) and (c) is correct to the best of my knowledge and belief. No costs other than those incurred by this agency have been included in the indirect cost rate application. The same costs that have been treated as indirect costs have not been and will not be claimed as direct costs, and similar types of costs have been accorded consistent treatment. All expenditures detailed on the application form have been made, and records supporting them have been maintained and are available for audit.

We hereby apply for the indirect cost rates as listed above.

(Line 10 ÷ Line 7) x 100

	Board of Education.
	June 25, 2020
Date	Date
	S. Cing / Kusan
Superintendent or other authorized official	Craig Neuenswander, Director of School Finance

Above rates were computed by using 2018-2019 actual data from USD budget on file with the State Department of Education. Supplementary data was furnished by the local education agency.



Title & Food Service Programs

D0201	CDININIELL	DIIDIIC	SCHOOLS	
1111/91	$(\neg K V V F I $	PUBLIC	\mathcal{L}	

2020-2021

1.	Unallowed Costs	43,606
2.	Restricted Direct + Unallowed Costs	1,514,895
3.	Restricted Indirect – Unallowed Costs	97,233
4.	Restricted Recovery Under or Over	19,135
5.	Restricted Net Cost - Unallowed Costs	78,098
6.	Restricted Rate(Line 5 ÷ Line 2) x 100	5.16%
7.	Unrestricted Direct + Unallowed Costs	1,371,948
8.	Unrestricted Indirect – Unallowed Costs	240,180
9.	Unrestricted Recovery Under or Over	40,355
10). Unrestricted Net Cost – Unallowed Costs	280,535
11	. Unrestricted Rate	20.45%

I certify that the information contained herein conforms with the criteria in the OMB uniform administrative requirements guidance under 2 CFR 200 and education department general administrative regulations (EDGAR) 34 CFR parts 75.561 and 76.561 (b) and (c) is correct to the best of my knowledge and belief. No costs other than those incurred by this agency have been included in the indirect cost rate application. The same costs that have been treated as indirect costs have not been and will not be claimed as direct costs, and similar types of costs have been accorded consistent treatment. All expenditures detailed on the application form have been made, and records supporting them have been maintained and are available for audit.

We hereby apply for the indirect cost rates as listed above.

	Board of Education.
	June 25, 2020
Date	Date /
	D. Cinj Muse
Superintendent or other authorized official	Craig Neuenswander, Director of School Finance

Above rates were computed by using 2018-2019 actual data from USD budget on file with the State Department of Education. Supplementary data was furnished by the local education agency.



Title & Food Service Programs

D0292 WHEATLAND	2020-2021
1. Unallowed Costs	46,829
2. Restricted Direct + Unallowed Costs	2,099,077
3. Restricted Indirect – Unallowed Costs	119,046
4. Restricted Recovery Under or Over	19,137
5. Restricted Net Cost - Unallowed Costs	138,183
6. Restricted Rate	6.58%
7. Unrestricted Direct + Unallowed Costs	1,918,280
8. Unrestricted Indirect – Unallowed Costs	299,843
8. Unrestricted Indirect - Unallowed Costs9. Unrestricted Recovery Under or Over	,
	133,478

I certify that the information contained herein conforms with the criteria in the OMB uniform administrative requirements guidance under 2 CFR 200 and education department general administrative regulations (EDGAR) 34 CFR parts 75.561 and 76.561 (b) and (c) is correct to the best of my knowledge and belief. No costs other than those incurred by this agency have been included in the indirect cost rate application. The same costs that have been treated as indirect costs have not been and will not be claimed as direct costs, and similar types of costs have been accorded consistent treatment. All expenditures detailed on the application form have been made, and records supporting them have been maintained and are available for audit.

We hereby apply for the indirect cost rates as listed above.

(Line 10 ÷ Line 7) x 100

	Board of Education.
	June 25, 2020
Date	Date
	S. Cing / Kusan
Superintendent or other authorized official	Craig Neuenswander, Director of School Finance

Above rates were computed by using 2018-2019 actual data from USD budget on file with the State Department of Education. Supplementary data was furnished by the local education agency.



Title & Food Service Programs

2020-2021

1.	Unallowed Costs	64,470
2.	Restricted Direct + Unallowed Costs	3,751,382
3.	Restricted Indirect – Unallowed Costs	137,743
4.	Restricted Recovery Under or Over	18,918
5.	Restricted Net Cost - Unallowed Costs	118,825
6.	Restricted Rate	3.17%
	(Line 5 ÷ Line 2) x 100	
7.	Unrestricted Direct + Unallowed Costs	3,467,134
8.	Unrestricted Indirect – Unallowed Costs	421,991
9.	Unrestricted Recovery Under or Over	39,477
10	. Unrestricted Net Cost – Unallowed Costs	382,514
11	. Unrestricted Rate(Line 10 ÷ Line 7) x 100	11.03%

I certify that the information contained herein conforms with the criteria in the OMB uniform administrative requirements guidance under 2 CFR 200 and education department general administrative regulations (EDGAR) 34 CFR parts 75.561 and 76.561 (b) and (c) is correct to the best of my knowledge and belief. No costs other than those incurred by this agency have been included in the indirect cost rate application. The same costs that have been treated as indirect costs have not been and will not be claimed as direct costs, and similar types of costs have been accorded consistent treatment. All expenditures detailed on the application form have been made, and records supporting them have been maintained and are available for audit.

We hereby apply for the indirect cost rates as listed above.

	Board of Education.
	June 25, 2020
Date	Date
	D. Cig Musel
Superintendent or other authorized official	Craig Neuenswander, Director of School Finance

Above rates were computed by using 2018-2019 actual data from USD budget on file with the State Department of Education. Supplementary data was furnished by the local education agency.



Title & Food Service Programs

029	94 OBERLIN	2020-2021
1.	Unallowed Costs	49,535
2.	Restricted Direct + Unallowed Costs	4,281,209
3.	Restricted Indirect - Unallowed Costs	194,701
4.	Restricted Recovery Under or Over	12,716
5.	Restricted Net Cost - Unallowed Costs	181,985
6.	Restricted Rate (Line 5 ÷ Line 2) x 100	4.25%
7.	Unrestricted Direct + Unallowed Costs	3,782,961
8.	Unrestricted Indirect – Unallowed Costs	692,949
9.	Unrestricted Recovery Under or Over	68,855
10	. Unrestricted Net Cost – Unallowed Costs	761,804
11	Unrestricted Rate(Line 10 ÷ Line 7) x 100	20.14%

I certify that the information contained herein conforms with the criteria in the OMB uniform administrative requirements guidance under 2 CFR 200 and education department general administrative regulations (EDGAR) 34 CFR parts 75.561 and 76.561 (b) and (c) is correct to the best of my knowledge and belief. No costs other than those incurred by this agency have been included in the indirect cost rate application. The same costs that have been treated as indirect costs have not been and will not be claimed as direct costs, and similar types of costs have been accorded consistent treatment. All expenditures detailed on the application form have been made, and records supporting them have been maintained and are available for audit.

We hereby apply for the indirect cost rates as listed above.

	Board of Education.
	June 25, 2020
Date	Date Date
Superintendent or other authorized official	Craig Neuenswander, Director of School Finance

Above rates were computed by using 2018-2019 actual data from USD budget on file with the State Department of Education. Supplementary data was furnished by the local education agency.



Title & Food Service Programs

D0297 ST FRANCIS COMM SCH

2020-2021

1.	Unallowed Costs	98,600
2.	Restricted Direct + Unallowed Costs	3,536,976
3.	Restricted Indirect – Unallowed Costs	77,391
4.	Restricted Recovery Under or Over	4,051
5.	Restricted Net Cost - Unallowed Costs	81,442
6.	Restricted Rate	2.30%
	(Line 5 ÷ Line 2) x 100	
7.	Unrestricted Direct + Unallowed Costs	3,243,982
8.	Unrestricted Indirect – Unallowed Costs	370,385
9.	Unrestricted Recovery Under or Over	8,759
10	. Unrestricted Net Cost – Unallowed Costs	361,626
11	. Unrestricted Rate(Line 10 ÷ Line 7) x 100	11.15%

I certify that the information contained herein conforms with the criteria in the OMB uniform administrative requirements guidance under 2 CFR 200 and education department general administrative regulations (EDGAR) 34 CFR parts 75.561 and 76.561 (b) and (c) is correct to the best of my knowledge and belief. No costs other than those incurred by this agency have been included in the indirect cost rate application. The same costs that have been treated as indirect costs have not been and will not be claimed as direct costs, and similar types of costs have been accorded consistent treatment. All expenditures detailed on the application form have been made, and records supporting them have been maintained and are available for audit.

We hereby apply for the indirect cost rates as listed above.

	Board of Education.
	June 25, 2020
Date	Date /
	V. Cing Numan
Superintendent or other authorized official	Craig Neuenswander, Director of School Finance

Above rates were computed by using 2018-2019 actual data from USD budget on file with the State Department of Education. Supplementary data was furnished by the local education agency.



Title & Food Service Programs

 D0298 LINCOLN
 2020-2021

 1. Unallowed Costs
 109,318

 2. Restricted Direct + Unallowed Costs
 4,466,633

 3. Restricted Indirect - Unallowed Costs
 281,850

 4. Restricted Recovery Under or Over
 3,769

 5. Restricted Net Cost - Unallowed Costs
 285,619

 6. Restricted Rate
 6.39%

 (Line 5 ÷ Line 2) x 100
 4,016,349

 8. Unrestricted Direct + Unallowed Costs
 732,134

 9. Unrestricted Recovery Under or Over
 219,149

 10. Unrestricted Net Cost - Unallowed Costs
 951,283

I certify that the information contained herein conforms with the criteria in the OMB uniform administrative requirements guidance under 2 CFR 200 and education department general administrative regulations (EDGAR) 34 CFR parts 75.561 and 76.561 (b) and (c) is correct to the best of my knowledge and belief. No costs other than those incurred by this agency have been included in the indirect cost rate application. The same costs that have been treated as indirect costs have not been and will not be claimed as direct costs, and similar types of costs have been accorded consistent treatment. All expenditures detailed on the application form have been made, and records supporting them have been maintained and are available for audit.

We hereby apply for the indirect cost rates as listed above.

(Line 10 ÷ Line 7) x 100

	Board of Education.
	June 25, 2020
Date	Date
	S. Cing / Kusan
Superintendent or other authorized official	Craig Neuenswander, Director of School Finance

Above rates were computed by using 2018-2019 actual data from USD budget on file with the State Department of Education. Supplementary data was furnished by the local education agency.

Please submit signed copy by July 31, 2020 to KSDE's School Finance team by emailing to Christie Wyckoff (cwyckoff@ksde.org).



Accounted and approved by the Kansas Ctate

Title & Food Service Programs

D0299 SYLVAN GROVE	2020-2021
1. Unallowed Costs	66,061
2. Restricted Direct + Unallowed Costs	3,391,879
3. Restricted Indirect – Unallowed Costs	83,735
4. Restricted Recovery Under or Over	33,423
5. Restricted Net Cost - Unallowed Costs	117,158
6. Restricted Rate	3.45%
7. Unrestricted Direct + Unallowed Costs	2,961,689
8. Unrestricted Indirect – Unallowed Costs	513,925
9. Unrestricted Recovery Under or Over	189,028
10. Unrestricted Net Cost – Unallowed Costs	702,953
11. Unrestricted Rate	23.73%

I certify that the information contained herein conforms with the criteria in the OMB uniform administrative requirements guidance under 2 CFR 200 and education department general administrative regulations (EDGAR) 34 CFR parts 75.561 and 76.561 (b) and (c) is correct to the best of my knowledge and belief. No costs other than those incurred by this agency have been included in the indirect cost rate application. The same costs that have been treated as indirect costs have not been and will not be claimed as direct costs, and similar types of costs have been accorded consistent treatment. All expenditures detailed on the application form have been made, and records supporting them have been maintained and are available for audit.

We hereby apply for the indirect cost rates as listed above.

(Line 10 ÷ Line 7) x 100

	Board of Education.
	June 25, 2020
Date	Date
	S. Cing / Kusan
Superintendent or other authorized official	Craig Neuenswander, Director of School Finance

Above rates were computed by using 2018-2019 actual data from USD budget on file with the State Department of Education. Supplementary data was furnished by the local education agency.



Title & Food Service Programs

D0300 COMANCHE COUNTY

2020-2021

1.	Unallowed Costs	106,157
2.	Restricted Direct + Unallowed Costs	4,532,543
3.	Restricted Indirect – Unallowed Costs	182,836
4.	Restricted Recovery Under or Over	18,377
5.	Restricted Net Cost – Unallowed Costs	164,459
6.	Restricted Rate	3.63%
	(Line 5 ÷ Line 2) x 100	
7.	Unrestricted Direct + Unallowed Costs	4,037,975
8.	Unrestricted Indirect - Unallowed Costs	677,404
9.	Unrestricted Recovery Under or Over	243,605
10	. Unrestricted Net Cost – Unallowed Costs	921,009
11	. Unrestricted Rate (Line 10 ÷ Line 7) x 100	22.81%

I certify that the information contained herein conforms with the criteria in the OMB uniform administrative requirements guidance under 2 CFR 200 and education department general administrative regulations (EDGAR) 34 CFR parts 75.561 and 76.561 (b) and (c) is correct to the best of my knowledge and belief. No costs other than those incurred by this agency have been included in the indirect cost rate application. The same costs that have been treated as indirect costs have not been and will not be claimed as direct costs, and similar types of costs have been accorded consistent treatment. All expenditures detailed on the application form have been made, and records supporting them have been maintained and are available for audit.

We hereby apply for the indirect cost rates as listed above.

	Board of Education.
	June 25, 2020
Date	Date
	D. Cin humand
Superintendent or other authorized official	Craig Neuenswander, Director of School Finance

Above rates were computed by using 2018-2019 actual data from USD budget on file with the State Department of Education. Supplementary data was furnished by the local education agency.



Title & Food Service Programs

D0303 NESS CITY	2020-2021
1. Unallowed Costs	79,734
2. Restricted Direct + Unallowed Costs	3,191,604
3. Restricted Indirect – Unallowed Costs	228,214
4. Restricted Recovery Under or Over	9,181
5. Restricted Net Cost – Unallowed Costs	237,395
6. Restricted Rate	7.44%
7. Unrestricted Direct + Unallowed Costs	2,839,741
	, ,
8. Unrestricted Indirect – Unallowed Costs	, ,
8. Unrestricted Indirect – Unallowed Costs 9. Unrestricted Recovery Under or Over	580,077
	580,077

I certify that the information contained herein conforms with the criteria in the OMB uniform administrative requirements guidance under 2 CFR 200 and education department general administrative regulations (EDGAR) 34 CFR parts 75.561 and 76.561 (b) and (c) is correct to the best of my knowledge and belief. No costs other than those incurred by this agency have been included in the indirect cost rate application. The same costs that have been treated as indirect costs have not been and will not be claimed as direct costs, and similar types of costs have been accorded consistent treatment. All expenditures detailed on the application form have been made, and records supporting them have been maintained and are available for audit.

We hereby apply for the indirect cost rates as listed above.

(Line 10 ÷ Line 7) x 100

	Board of Education.
	June 25, 2020
Date	Date Date
Superintendent or other authorized official	Craig Neuenswander, Director of School Finance

Above rates were computed by using 2018-2019 actual data from USD budget on file with the State Department of Education. Supplementary data was furnished by the local education agency.



Title & Food Service Programs

D0305 SALINA 2020-2021

1.	Unallowed Costs	203,705
2.	Restricted Direct + Unallowed Costs	79,860,609
3.	Restricted Indirect – Unallowed Costs	3,278,351
4.	Restricted Recovery Under or Over	89,850
5.	Restricted Net Cost - Unallowed Costs	3,188,501
6.	Restricted Rate	3.99%
	(Line 5 ÷ Line 2) x 100	
7.	Unrestricted Direct + Unallowed Costs	72,493,615
8.	Unrestricted Indirect – Unallowed Costs	10,645,345
9.	Unrestricted Recovery Under or Over	921,704
10	. Unrestricted Net Cost – Unallowed Costs	11,567,049
11	. Unrestricted Rate	15.96%

I certify that the information contained herein conforms with the criteria in the OMB uniform administrative requirements guidance under 2 CFR 200 and education department general administrative regulations (EDGAR) 34 CFR parts 75.561 and 76.561 (b) and (c) is correct to the best of my knowledge and belief. No costs other than those incurred by this agency have been included in the indirect cost rate application. The same costs that have been treated as indirect costs have not been and will not be claimed as direct costs, and similar types of costs have been accorded consistent treatment. All expenditures detailed on the application form have been made, and records supporting them have been maintained and are available for audit.

We hereby apply for the indirect cost rates as listed above.

	Board of Education.
	June 25, 2020
Date	Date
	S. Cing / Kusan
Superintendent or other authorized official	Craig Neuenswander, Director of School Finance

Above rates were computed by using 2018-2019 actual data from USD budget on file with the State Department of Education. Supplementary data was furnished by the local education agency.



Title & Food Service Programs

\Box	\cap	10	\cap	6	\subset	\cap	1.1	ΤL	J ⊏	AS	Т ($\supset \Gamma$	- (^ ^	П	N	
1)	Ι.	ノろ		0		()	U	1 1	7 F	$A \supset$	1 (. <i>)</i>	- `	$A \in$	H	$ \rangle$	

2020-2021

1.	Unallowed Costs	124,193
2.	Restricted Direct + Unallowed Costs	7,598,382
3.	Restricted Indirect - Unallowed Costs	321,027
4.	Restricted Recovery Under or Over	12,866
5.	Restricted Net Cost – Unallowed Costs	308,161
6.	Restricted Rate	4.06%
	(Line 5 ÷ Line 2) x 100	
7.	Unrestricted Direct + Unallowed Costs	6,945,745
8.	Unrestricted Indirect – Unallowed Costs	973,664
9.	Unrestricted Recovery Under or Over	13,795
10	. Unrestricted Net Cost – Unallowed Costs	959,869
11	. Unrestricted Rate (Line 10 ÷ Line 7) x 100	13.82%

I certify that the information contained herein conforms with the criteria in the OMB uniform administrative requirements guidance under 2 CFR 200 and education department general administrative regulations (EDGAR) 34 CFR parts 75.561 and 76.561 (b) and (c) is correct to the best of my knowledge and belief. No costs other than those incurred by this agency have been included in the indirect cost rate application. The same costs that have been treated as indirect costs have not been and will not be claimed as direct costs, and similar types of costs have been accorded consistent treatment. All expenditures detailed on the application form have been made, and records supporting them have been maintained and are available for audit.

We hereby apply for the indirect cost rates as listed above.

	Board of Education.
	June 25, 2020
Date	Date
	S. Cing / Kusan
Superintendent or other authorized official	Craig Neuenswander, Director of School Finance

Above rates were computed by using 2018-2019 actual data from USD budget on file with the State Department of Education. Supplementary data was furnished by the local education agency.



Title & Food Service Programs

D0307 ELL-SALINE	2020-2021
1. Unallowed Costs	97,035
2. Restricted Direct + Unallowed Costs	5,398,619
3. Restricted Indirect – Unallowed Costs	230,426
4. Restricted Recovery Under or Over	31,448
5. Restricted Net Cost – Unallowed Costs	261,874
6. Restricted Rate	4.85%
7. Unrestricted Direct + Unallowed Costs	4,794,968
8. Unrestricted Indirect – Unallowed Costs	834,077
9. Unrestricted Recovery Under or Over	49,396
10. Unrestricted Net Cost – Unallowed Costs	883,473
11. Unrestricted Rate(Line 10 ÷ Line 7) x 100	18.43%

I certify that the information contained herein conforms with the criteria in the OMB uniform administrative requirements guidance under 2 CFR 200 and education department general administrative regulations (EDGAR) 34 CFR parts 75.561 and 76.561 (b) and (c) is correct to the best of my knowledge and belief. No costs other than those incurred by this agency have been included in the indirect cost rate application. The same costs that have been treated as indirect costs have not been and will not be claimed as direct costs, and similar types of costs have been accorded consistent treatment. All expenditures detailed on the application form have been made, and records supporting them have been maintained and are available for audit.

We hereby apply for the indirect cost rates as listed above.

	Board of Education.
	June 25, 2020
Date	Date
	D. Cinj Museul
Superintendent or other authorized official	Craig Neuenswander, Director of School Finance

Above rates were computed by using 2018-2019 actual data from USD budget on file with the State Department of Education. Supplementary data was furnished by the local education agency.



Title & Food Service Programs

Γ) (12	\cap 9	2	Н	LT	T(^	41	Λ		\cap	Λ.		DΙ	- [R			\subseteq		Н	\cap	\bigcap	LS	
	ハし	$I \supset$	\cup ()	11	\cup	1 (_	11	1 \	1.)	()	<i>י</i> ۱ ′	V	Γ	.)	1)	1	1 (.)	(11	しノ	()	1)

2020-2021

1.	Unallowed Costs	363,307
2.	Restricted Direct + Unallowed Costs	51,997,511
3.	Restricted Indirect – Unallowed Costs	1,788,902
4.	Restricted Recovery Under or Over	43,356
5.	Restricted Net Cost – Unallowed Costs	1,745,546
6.	Restricted Rate	3.36%
	(Line 5 ÷ Line 2) x 100	
7.	Unrestricted Direct + Unallowed Costs	47,193,498
8.	Unrestricted Indirect - Unallowed Costs	6,592,915
9.	Unrestricted Recovery Under or Over	288,287
10	. Unrestricted Net Cost – Unallowed Costs	6,881,202
11	. Unrestricted Rate	14.58%

I certify that the information contained herein conforms with the criteria in the OMB uniform administrative requirements guidance under 2 CFR 200 and education department general administrative regulations (EDGAR) 34 CFR parts 75.561 and 76.561 (b) and (c) is correct to the best of my knowledge and belief. No costs other than those incurred by this agency have been included in the indirect cost rate application. The same costs that have been treated as indirect costs have not been and will not be claimed as direct costs, and similar types of costs have been accorded consistent treatment. All expenditures detailed on the application form have been made, and records supporting them have been maintained and are available for audit.

We hereby apply for the indirect cost rates as listed above.

	Board of Education.
	June 25, 2020
Date	Date Date
Superintendent or other authorized official	Craig Neuenswander, Director of School Finance

Above rates were computed by using 2018-2019 actual data from USD budget on file with the State Department of Education. Supplementary data was furnished by the local education agency.



Title & Food Service Programs

)3(09 NICKERSON	2020-2021
1.	Unallowed Costs	207,501
2.	Restricted Direct + Unallowed Costs	13,092,283
3.	Restricted Indirect – Unallowed Costs	238,196
4.	Restricted Recovery Under or Over	3,072
5.	Restricted Net Cost – Unallowed Costs	235,124
6.	Restricted Rate	1.80%
7.	Unrestricted Direct + Unallowed Costs	11,751,521
8.	Unrestricted Indirect - Unallowed Costs	1,578,958
9.	Unrestricted Recovery Under or Over	98,568
10.	. Unrestricted Net Cost – Unallowed Costs	1,480,390

I certify that the information contained herein conforms with the criteria in the OMB uniform administrative requirements guidance under 2 CFR 200 and education department general administrative regulations (EDGAR) 34 CFR parts 75.561 and 76.561 (b) and (c) is correct to the best of my knowledge and belief. No costs other than those incurred by this agency have been included in the indirect cost rate application. The same costs that have been treated as indirect costs have not been and will not be claimed as direct costs, and similar types of costs have been accorded consistent treatment. All expenditures detailed on the application form have been made, and records supporting them have been maintained and are available for audit.

We hereby apply for the indirect cost rates as listed above.

(Line 10 ÷ Line 7) x 100

	Board of Education.
	June 25, 2020
Date	Date Date
Superintendent or other authorized official	Craig Neuenswander, Director of School Finance

Above rates were computed by using 2018-2019 actual data from USD budget on file with the State Department of Education. Supplementary data was furnished by the local education agency.



Title & Food Service Programs

D0310 FAIRFIELD	2020-2021
1. Unallowed Costs	80,840
2. Restricted Direct + Unallowed Costs	4,137,865
3. Restricted Indirect – Unallowed Costs	284,650
4. Restricted Recovery Under or Over	104,759
5. Restricted Net Cost – Unallowed Costs	389,409
6. Restricted Rate	9.41%
7. Unrestricted Direct + Unallowed Costs	3,815,690
8. Unrestricted Indirect – Unallowed Costs	606,825
9. Unrestricted Recovery Under or Over	19,408
10. Unrestricted Net Cost – Unallowed Costs	587,417
11. Unrestricted Rate(Line 10 ÷ Line 7) x 100	15.39%

I certify that the information contained herein conforms with the criteria in the OMB uniform administrative requirements guidance under 2 CFR 200 and education department general administrative regulations (EDGAR) 34 CFR parts 75.561 and 76.561 (b) and (c) is correct to the best of my knowledge and belief. No costs other than those incurred by this agency have been included in the indirect cost rate application. The same costs that have been treated as indirect costs have not been and will not be claimed as direct costs, and similar types of costs have been accorded consistent treatment. All expenditures detailed on the application form have been made, and records supporting them have been maintained and are available for audit.

We hereby apply for the indirect cost rates as listed above.

	Board of Education.
	June 25, 2020
Date	Date
	D. Cinj Museul
Superintendent or other authorized official	Craig Neuenswander, Director of School Finance

Above rates were computed by using 2018-2019 actual data from USD budget on file with the State Department of Education. Supplementary data was furnished by the local education agency.



Title & Food Service Programs

D0311 PRETTY PRAIRIE	2020-2021
1. Unallowed Costs	95,018
2. Restricted Direct + Unallowed Costs	3,473,676
3. Restricted Indirect – Unallowed Costs	161,079
4. Restricted Recovery Under or Over	66,356
5. Restricted Net Cost - Unallowed Costs	227,435
6. Restricted Rate	6.55%
(Line 5 ÷ Line 2) x 100	3,102,056
(Line 5 ÷ Line 2) x 100 7. Unrestricted Direct + Unallowed Costs	3,102,056
 (Line 5 ÷ Line 2) x 100 7. Unrestricted Direct + Unallowed Costs	3,102,056 532,699 144,786

I certify that the information contained herein conforms with the criteria in the OMB uniform administrative requirements guidance under 2 CFR 200 and education department general administrative regulations (EDGAR) 34 CFR parts 75.561 and 76.561 (b) and (c) is correct to the best of my knowledge and belief. No costs other than those incurred by this agency have been included in the indirect cost rate application. The same costs that have been treated as indirect costs have not been and will not be claimed as direct costs, and similar types of costs have been accorded consistent treatment. All expenditures detailed on the application form have been made, and records supporting them have been maintained and are available for audit.

We hereby apply for the indirect cost rates as listed above.

(Line 10 ÷ Line 7) x 100

	Board of Education.
	June 25, 2020
Date	Date
	S. Cing / Kusan
Superintendent or other authorized official	Craig Neuenswander, Director of School Finance

Above rates were computed by using 2018-2019 actual data from USD budget on file with the State Department of Education. Supplementary data was furnished by the local education agency.



Title & Food Service Programs

D0312 HAVEN PUBLIC SCHOOLS

2020-2021

1.	Unallowed Costs	283,478
2.	Restricted Direct + Unallowed Costs	9,337,209
3.	Restricted Indirect – Unallowed Costs	75,744
4.	Restricted Recovery Under or Over	15,249
5.	Restricted Net Cost – Unallowed Costs	60,495
6.	Restricted Rate	0.65%
	(Line 5 ÷ Line 2) x 100	
7.	Unrestricted Direct + Unallowed Costs	8,511,359
8.	Unrestricted Indirect - Unallowed Costs	901,594
9.	Unrestricted Recovery Under or Over	125,781
10	. Unrestricted Net Cost – Unallowed Costs	775,813
11	. Unrestricted Rate (Line 10 ÷ Line 7) x 100	9.12%

I certify that the information contained herein conforms with the criteria in the OMB uniform administrative requirements guidance under 2 CFR 200 and education department general administrative regulations (EDGAR) 34 CFR parts 75.561 and 76.561 (b) and (c) is correct to the best of my knowledge and belief. No costs other than those incurred by this agency have been included in the indirect cost rate application. The same costs that have been treated as indirect costs have not been and will not be claimed as direct costs, and similar types of costs have been accorded consistent treatment. All expenditures detailed on the application form have been made, and records supporting them have been maintained and are available for audit.

We hereby apply for the indirect cost rates as listed above.

	Board of Education.
	June 25, 2020
Date	Date
	D. Cin Museul
Superintendent or other authorized official	Craig Neuenswander, Director of School Finance

Above rates were computed by using 2018-2019 actual data from USD budget on file with the State Department of Education. Supplementary data was furnished by the local education agency.



Title & Food Service Programs

03	B13 BUHLER	2020-2021
1.	Unallowed Costs	265,381
2.	Restricted Direct + Unallowed Costs	22,636,545
3.	Restricted Indirect – Unallowed Costs	680,756
4.	Restricted Recovery Under or Over	21,798
5.	Restricted Net Cost – Unallowed Costs	658,958
6.	Restricted Rate	2.91%
7.	Unrestricted Direct + Unallowed Costs	20,334,778
8.	Unrestricted Indirect – Unallowed Costs	2,982,523
9.	Unrestricted Recovery Under or Over	268,681
1	0. Unrestricted Net Cost – Unallowed Costs	3,251,204
1	1. Unrestricted Rate(Line 10 ÷ Line 7) x 100	15.99%

I certify that the information contained herein conforms with the criteria in the OMB uniform administrative requirements guidance under 2 CFR 200 and education department general administrative regulations (EDGAR) 34 CFR parts 75.561 and 76.561 (b) and (c) is correct to the best of my knowledge and belief. No costs other than those incurred by this agency have been included in the indirect cost rate application. The same costs that have been treated as indirect costs have not been and will not be claimed as direct costs, and similar types of costs have been accorded consistent treatment. All expenditures detailed on the application form have been made, and records supporting them have been maintained and are available for audit.

We hereby apply for the indirect cost rates as listed above.

	Board of Education.
	June 25, 2020
Date	Date Date
Superintendent or other authorized official	Craig Neuenswander, Director of School Finance

Above rates were computed by using 2018-2019 actual data from USD budget on file with the State Department of Education. Supplementary data was furnished by the local education agency.



Title & Food Service Programs

D031	14 BREWSTER	2020-2021
1.	Unallowed Costs	58,400
2.	Restricted Direct + Unallowed Costs	1,893,933
3.	Restricted Indirect – Unallowed Costs	85,325
4.	Restricted Recovery Under or Over	21,023
5.	Restricted Net Cost – Unallowed Costs	64,302
6.	Restricted Rate	3.40%
7.	Unrestricted Direct + Unallowed Costs	1,594,101
8.	Unrestricted Indirect – Unallowed Costs	385,157
9.	Unrestricted Recovery Under or Over	44,260
10.	Unrestricted Net Cost – Unallowed Costs	429,417
11.	Unrestricted Rate	26.94%

I certify that the information contained herein conforms with the criteria in the OMB uniform administrative requirements guidance under 2 CFR 200 and education department general administrative regulations (EDGAR) 34 CFR parts 75.561 and 76.561 (b) and (c) is correct to the best of my knowledge and belief. No costs other than those incurred by this agency have been included in the indirect cost rate application. The same costs that have been treated as indirect costs have not been and will not be claimed as direct costs, and similar types of costs have been accorded consistent treatment. All expenditures detailed on the application form have been made, and records supporting them have been maintained and are available for audit.

We hereby apply for the indirect cost rates as listed above.

(Line 10 ÷ Line 7) x 100

	Board of Education.
	June 25, 2020
Date	Date
	S. Cing / Kusan
Superintendent or other authorized official	Craig Neuenswander, Director of School Finance

Above rates were computed by using 2018-2019 actual data from USD budget on file with the State Department of Education. Supplementary data was furnished by the local education agency.



Title & Food Service Programs

D0315 COLBY PUBLIC SCHOOLS

2020-2021

1.	Unallowed Costs	111,645
2.	Restricted Direct + Unallowed Costs	9,895,835
3.	Restricted Indirect – Unallowed Costs	284,985
4.	Restricted Recovery Under or Over	40,657
5.	Restricted Net Cost – Unallowed Costs	244,328
6.	Restricted Rate	2.47%
	(Line 5 ÷ Line 2) x 100	
7.	Unrestricted Direct + Unallowed Costs	8,812,631
8.	Unrestricted Indirect – Unallowed Costs	1,368,189
9.	Unrestricted Recovery Under or Over	576,457
10	. Unrestricted Net Cost – Unallowed Costs	1,944,646
11	. Unrestricted Rate(Line 10 ÷ Line 7) x 100	22.07%

I certify that the information contained herein conforms with the criteria in the OMB uniform administrative requirements guidance under 2 CFR 200 and education department general administrative regulations (EDGAR) 34 CFR parts 75.561 and 76.561 (b) and (c) is correct to the best of my knowledge and belief. No costs other than those incurred by this agency have been included in the indirect cost rate application. The same costs that have been treated as indirect costs have not been and will not be claimed as direct costs, and similar types of costs have been accorded consistent treatment. All expenditures detailed on the application form have been made, and records supporting them have been maintained and are available for audit.

We hereby apply for the indirect cost rates as listed above.

	Board of Education.
	June 25, 2020
Date	Date
	D. Cinj Museul
Superintendent or other authorized official	Craig Neuenswander, Director of School Finance

hove rates were computed by using 2018-2019 actual data from USD hudget on file

Above rates were computed by using 2018-2019 actual data from USD budget on file with the State Department of Education. Supplementary data was furnished by the local education agency.



Title & Food Service Programs

D0316 GOLDEN PLAINS	2020-2021
1. Unallowed Costs	94,248
2. Restricted Direct + Unallowed Costs	2,877,207
3. Restricted Indirect – Unallowed Costs	235,934
4. Restricted Recovery Under or Over	22,570
5. Restricted Net Cost – Unallowed Costs	258,504
6. Restricted Rate	8.98%
7. Unrestricted Direct + Unallowed Costs	2,597,565
 Unrestricted Direct + Unallowed Costs Unrestricted Indirect - Unallowed Costs 	, ,
	515,576
8. Unrestricted Indirect – Unallowed Costs	515,576

I certify that the information contained herein conforms with the criteria in the OMB uniform administrative requirements guidance under 2 CFR 200 and education department general administrative regulations (EDGAR) 34 CFR parts 75.561 and 76.561 (b) and (c) is correct to the best of my knowledge and belief. No costs other than those incurred by this agency have been included in the indirect cost rate application. The same costs that have been treated as indirect costs have not been and will not be claimed as direct costs, and similar types of costs have been accorded consistent treatment. All expenditures detailed on the application form have been made, and records supporting them have been maintained and are available for audit.

We hereby apply for the indirect cost rates as listed above.

(Line 10 ÷ Line 7) x 100

	Board of Education.
	June 25, 2020
Date	Date
	D. Cinj Museul
Superintendent or other authorized official	Craig Neuenswander, Director of School Finance

Above rates were computed by using 2018-2019 actual data from USD budget on file with the State Department of Education. Supplementary data was furnished by the local education agency.



Title & Food Service Programs

0032	20 WAMEGO	2020-2021
1.	Unallowed Costs	136,024
2.	Restricted Direct + Unallowed Costs	14,647,797
3.	Restricted Indirect – Unallowed Costs	462,875
4.	Restricted Recovery Under or Over	16,788
5.	Restricted Net Cost – Unallowed Costs	479,663
6.	Restricted Rate	3.27%
7.	Unrestricted Direct + Unallowed Costs	13,112,505
8.	Unrestricted Indirect - Unallowed Costs	1,998,167
9.	Unrestricted Recovery Under or Over	148,218
10	. Unrestricted Net Cost – Unallowed Costs	2,146,385
11	. Unrestricted Rate (Line 10 ÷ Line 7) x 100	16.37%

I certify that the information contained herein conforms with the criteria in the OMB uniform administrative requirements guidance under 2 CFR 200 and education department general administrative regulations (EDGAR) 34 CFR parts 75.561 and 76.561 (b) and (c) is correct to the best of my knowledge and belief. No costs other than those incurred by this agency have been included in the indirect cost rate application. The same costs that have been treated as indirect costs have not been and will not be claimed as direct costs, and similar types of costs have been accorded consistent treatment. All expenditures detailed on the application form have been made, and records supporting them have been maintained and are available for audit.

We hereby apply for the indirect cost rates as listed above.

	Board of Education.
	June 25, 2020
Date	Date
	S. Cing / Kusan
Superintendent or other authorized official	Craig Neuenswander, Director of School Finance

Above rates were computed by using 2018-2019 actual data from USD budget on file with the State Department of Education. Supplementary data was furnished by the local education agency.



Title & Food Service Programs

D0321 KAW VALLEY

2020-2021

1.	Unallowed Costs	108,964
2.	Restricted Direct + Unallowed Costs	14,620,785
3.	Restricted Indirect – Unallowed Costs	180,325
4.	Restricted Recovery Under or Over	10,097
5.	Restricted Net Cost – Unallowed Costs	170,228
6.	Restricted Rate	1.16%
	(Line 5 ÷ Line 2) x 100	
7.	Unrestricted Direct + Unallowed Costs	12,875,823
8.	Unrestricted Indirect – Unallowed Costs	1,925,287
9.	Unrestricted Recovery Under or Over	1,025,606
10	. Unrestricted Net Cost – Unallowed Costs	2,950,893
11	. Unrestricted Rate(Line 10 ÷ Line 7) x 100	22.92%

I certify that the information contained herein conforms with the criteria in the OMB uniform administrative requirements guidance under 2 CFR 200 and education department general administrative regulations (EDGAR) 34 CFR parts 75.561 and 76.561 (b) and (c) is correct to the best of my knowledge and belief. No costs other than those incurred by this agency have been included in the indirect cost rate application. The same costs that have been treated as indirect costs have not been and will not be claimed as direct costs, and similar types of costs have been accorded consistent treatment. All expenditures detailed on the application form have been made, and records supporting them have been maintained and are available for audit.

We hereby apply for the indirect cost rates as listed above.

Accepted and approved by the Kansas State
Board of Education.

June 25, 2020

Date

Superintendent or other authorized official

Accepted and approved by the Kansas State
Board of Education.

June 25, 2020

Craig Neuenswander, Director of School Finance

Above rates were computed by using 2018-2019 actual data from USD budget on file with the State Department of Education. Supplementary data was furnished by the local education agency.



Title & Food Service Programs

D0322 ONAGA-HAVENSVILLE-WHEATON

2020-2021

1.	Unallowed Costs	108,378
2.	Restricted Direct + Unallowed Costs	4,164,273
3.	Restricted Indirect – Unallowed Costs	229,178
4.	Restricted Recovery Under or Over	30,432
5.	Restricted Net Cost - Unallowed Costs	259,610
6.	Restricted Rate	6.23%
	(Line 5 ÷ Line 2) x 100	
7.	Unrestricted Direct + Unallowed Costs	3,808,620
8.	Unrestricted Indirect – Unallowed Costs	584,831
9.	Unrestricted Recovery Under or Over	35,119
10	. Unrestricted Net Cost – Unallowed Costs	549,712
11	. Unrestricted Rate	14.43%

I certify that the information contained herein conforms with the criteria in the OMB uniform administrative requirements guidance under 2 CFR 200 and education department general administrative regulations (EDGAR) 34 CFR parts 75.561 and 76.561 (b) and (c) is correct to the best of my knowledge and belief. No costs other than those incurred by this agency have been included in the indirect cost rate application. The same costs that have been treated as indirect costs have not been and will not be claimed as direct costs, and similar types of costs have been accorded consistent treatment. All expenditures detailed on the application form have been made, and records supporting them have been maintained and are available for audit.

We hereby apply for the indirect cost rates as listed above.

	Board of Education.
	June 25, 2020
Date	Date /
	V. Cing Numan
Superintendent or other authorized official	Craig Neuenswander, Director of School Finance

Above rates were computed by using 2018-2019 actual data from USD budget on file with the State Department of Education. Supplementary data was furnished by the local education agency.



Title & Food Service Programs

D0323 ROCK CREEK	2020-2021
1. Unallowed Costs	125,239
2. Restricted Direct + Unallowed Costs	10,198,357
3. Restricted Indirect – Unallowed Costs	233,845
4. Restricted Recovery Under or Over	13,000
5. Restricted Net Cost - Unallowed Costs	246,845
6. Restricted Rate (Line 5 ÷ Line 2) x 100	2.42%
7. Unrestricted Direct + Unallowed Costs	9,099,079
8. Unrestricted Indirect – Unallowed Costs	1,333,123
9. Unrestricted Recovery Under or Over	18,751
10. Unrestricted Net Cost – Unallowed Costs	1,351,874
11. Unrestricted Rate	

I certify that the information contained herein conforms with the criteria in the OMB uniform administrative requirements guidance under 2 CFR 200 and education department general administrative regulations (EDGAR) 34 CFR parts 75.561 and 76.561 (b) and (c) is correct to the best of my knowledge and belief. No costs other than those incurred by this agency have been included in the indirect cost rate application. The same costs that have been treated as indirect costs have not been and will not be claimed as direct costs, and similar types of costs have been accorded consistent treatment. All expenditures detailed on the application form have been made, and records supporting them have been maintained and are available for audit.

We hereby apply for the indirect cost rates as listed above.

(Line 10 ÷ Line 7) x 100

	Board of Education.	
	June 25, 2020	
Date	Date Date	
Superintendent or other authorized official	Craig Neuenswander, Director of School Finance	

Above rates were computed by using 2018-2019 actual data from USD budget on file with the State Department of Education. Supplementary data was furnished by the local education agency.



Title & Food Service Programs

D0325 PHILLIPSBURG	2020-2021
1. Unallowed Costs	93,036
2. Restricted Direct + Unallowed Costs	6,689,682
3. Restricted Indirect – Unallowed Costs	248,362
4. Restricted Recovery Under or Over	50
5. Restricted Net Cost - Unallowed Costs	248,312
6. Restricted Rate	3.71%
7. Unrestricted Direct + Unallowed Costs	6,029,275
8. Unrestricted Indirect – Unallowed Costs	908,769
9. Unrestricted Recovery Under or Over	128,441
10. Unrestricted Net Cost – Unallowed Costs	780,328
11 Unrestricted Rate	12 94%

I certify that the information contained herein conforms with the criteria in the OMB uniform administrative requirements guidance under 2 CFR 200 and education department general administrative regulations (EDGAR) 34 CFR parts 75.561 and 76.561 (b) and (c) is correct to the best of my knowledge and belief. No costs other than those incurred by this agency have been included in the indirect cost rate application. The same costs that have been treated as indirect costs have not been and will not be claimed as direct costs, and similar types of costs have been accorded consistent treatment. All expenditures detailed on the application form have been made, and records supporting them have been maintained and are available for audit.

We hereby apply for the indirect cost rates as listed above.

(Line 10 ÷ Line 7) x 100

	Board of Education.
	June 25, 2020
Date	Date
	S. Cing / Kusan
Superintendent or other authorized official	Craig Neuenswander, Director of School Finance

Above rates were computed by using 2018-2019 actual data from USD budget on file with the State Department of Education. Supplementary data was furnished by the local education agency.



Title & Food Service Programs

 D0326 LOGAN
 2020-2021

 1. Unallowed Costs
 52,572

 2. Restricted Direct + Unallowed Costs
 2,328,452

 3. Restricted Indirect - Unallowed Costs
 67,224

 4. Restricted Recovery Under or Over
 -367

 5. Restricted Net Cost - Unallowed Costs
 66,857

 6. Restricted Rate
 2.87%

 (Line 5 + Line 2) x 100
 2,039,672

 8. Unrestricted Direct + Unallowed Costs
 2,039,672

 8. Unrestricted Indirect - Unallowed Costs
 356,004

 9. Unrestricted Recovery Under or Over
 47,548

 10. Unrestricted Net Cost - Unallowed Costs
 .403,552

I certify that the information contained herein conforms with the criteria in the OMB uniform administrative requirements guidance under 2 CFR 200 and education department general administrative regulations (EDGAR) 34 CFR parts 75.561 and 76.561 (b) and (c) is correct to the best of my knowledge and belief. No costs other than those incurred by this agency have been included in the indirect cost rate application. The same costs that have been treated as indirect costs have not been and will not be claimed as direct costs, and similar types of costs have been accorded consistent treatment. All expenditures detailed on the application form have been made, and records supporting them have been maintained and are available for audit.

We hereby apply for the indirect cost rates as listed above.

(Line 10 ÷ Line 7) x 100

	Board of Education.
	June 25, 2020
Date	Date Date
Superintendent or other authorized official	Craig Neuenswander, Director of School Finance

Above rates were computed by using 2018-2019 actual data from USD budget on file with the State Department of Education. Supplementary data was furnished by the local education agency.



Title & Food Service Programs

D0327 ELLSWORTH	2020-2021
1. Unallowed Costs	115,308
2. Restricted Direct + Unallowed Costs	7,205,074
3. Restricted Indirect – Unallowed Costs	329,211
4. Restricted Recovery Under or Over	29,552
5. Restricted Net Cost – Unallowed Costs	299,659
6. Restricted Rate	4.16%
(Line 5 ÷ Line 2) x 100	
7. Unrestricted Direct + Unallowed Costs	6,411,651
	, ,
7. Unrestricted Direct + Unallowed Costs	1,122,634
7. Unrestricted Direct + Unallowed Costs	1,122,634

I certify that the information contained herein conforms with the criteria in the OMB uniform administrative requirements guidance under 2 CFR 200 and education department general administrative regulations (EDGAR) 34 CFR parts 75.561 and 76.561 (b) and (c) is correct to the best of my knowledge and belief. No costs other than those incurred by this agency have been included in the indirect cost rate application. The same costs that have been treated as indirect costs have not been and will not be claimed as direct costs, and similar types of costs have been accorded consistent treatment. All expenditures detailed on the application form have been made, and records supporting them have been maintained and are available for audit.

We hereby apply for the indirect cost rates as listed above.

(Line 10 ÷ Line 7) x 100

	Board of Education.
	June 25, 2020
Date	Date
	D. Cinj Museul
Superintendent or other authorized official	Craig Neuenswander, Director of School Finance

Above rates were computed by using 2018-2019 actual data from USD budget on file with the State Department of Education. Supplementary data was furnished by the local education agency.



Title & Food Service Programs

D0329 MILL CREEK VALLEY

2020-2021

1.	Unallowed Costs	104,206
2.	Restricted Direct + Unallowed Costs	5,984,526
3.	Restricted Indirect – Unallowed Costs	246,310
4.	Restricted Recovery Under or Over	86,101
5.	Restricted Net Cost – Unallowed Costs	332,411
6.	Restricted Rate	5.55%
7.	Unrestricted Direct + Unallowed Costs	5,293,601
8.	Unrestricted Indirect - Unallowed Costs	937,235
9.	Unrestricted Recovery Under or Over	440,510
10	. Unrestricted Net Cost – Unallowed Costs	1,377,745
11	. Unrestricted Rate(Line 10 ÷ Line 7) x 100	26.03%

I certify that the information contained herein conforms with the criteria in the OMB uniform administrative requirements guidance under 2 CFR 200 and education department general administrative regulations (EDGAR) 34 CFR parts 75.561 and 76.561 (b) and (c) is correct to the best of my knowledge and belief. No costs other than those incurred by this agency have been included in the indirect cost rate application. The same costs that have been treated as indirect costs have not been and will not be claimed as direct costs, and similar types of costs have been accorded consistent treatment. All expenditures detailed on the application form have been made, and records supporting them have been maintained and are available for audit.

We hereby apply for the indirect cost rates as listed above.

	Board of Education.
	June 25, 2020
Date	Date
	S. Cing / Kusan
Superintendent or other authorized official	Craig Neuenswander, Director of School Finance

Above rates were computed by using 2018-2019 actual data from USD budget on file with the State Department of Education. Supplementary data was furnished by the local education agency.



Title & Food Service Programs

D0330 MISSION VALLEY	2020-2021
1. Unallowed Costs	60,347
2. Restricted Direct + Unallowed Costs	6,433,121
3. Restricted Indirect – Unallowed Costs	264,683
4. Restricted Recovery Under or Over	93,226
5. Restricted Net Cost – Unallowed Costs	357,909
6. Restricted Rate	5.56%
7. Unrestricted Direct + Unallowed Costs	5,679,746
8. Unrestricted Indirect – Unallowed Costs	1,018,058
9. Unrestricted Recovery Under or Over	221,513
10. Unrestricted Net Cost – Unallowed Costs	1,239,571
11 Unrestricted Rate	21.82%

I certify that the information contained herein conforms with the criteria in the OMB uniform administrative requirements guidance under 2 CFR 200 and education department general administrative regulations (EDGAR) 34 CFR parts 75.561 and 76.561 (b) and (c) is correct to the best of my knowledge and belief. No costs other than those incurred by this agency have been included in the indirect cost rate application. The same costs that have been treated as indirect costs have not been and will not be claimed as direct costs, and similar types of costs have been accorded consistent treatment. All expenditures detailed on the application form have been made, and records supporting them have been maintained and are available for audit.

We hereby apply for the indirect cost rates as listed above.

(Line 10 ÷ Line 7) x 100

	Board of Education.
	June 25, 2020
Date	Date Date
Superintendent or other authorized official	Craig Neuenswander, Director of School Finance

Above rates were computed by using 2018-2019 actual data from USD budget on file with the State Department of Education. Supplementary data was furnished by the local education agency.



Title & Food Service Programs

D0331 KINGMAN - NORWICH

2020-2021

1.	Unallowed Costs	257,367
2.	Restricted Direct + Unallowed Costs	10,510,444
3.	Restricted Indirect – Unallowed Costs	443,368
4.	Restricted Recovery Under or Over	5,593
5.	Restricted Net Cost – Unallowed Costs	448,961
6.	Restricted Rate	4.27%
7.	Unrestricted Direct + Unallowed Costs	9,407,168
8.	Unrestricted Indirect - Unallowed Costs	1,546,644
9.	Unrestricted Recovery Under or Over	74,840
10	. Unrestricted Net Cost – Unallowed Costs	1,621,484
11	. Unrestricted Rate(Line 10 ÷ Line 7) x 100	17.24%

I certify that the information contained herein conforms with the criteria in the OMB uniform administrative requirements guidance under 2 CFR 200 and education department general administrative regulations (EDGAR) 34 CFR parts 75.561 and 76.561 (b) and (c) is correct to the best of my knowledge and belief. No costs other than those incurred by this agency have been included in the indirect cost rate application. The same costs that have been treated as indirect costs have not been and will not be claimed as direct costs, and similar types of costs have been accorded consistent treatment. All expenditures detailed on the application form have been made, and records supporting them have been maintained and are available for audit.

We hereby apply for the indirect cost rates as listed above.

	Board of Education.		
	June 25, 2020		
Date	Date /		
	V. Cing Numan		
Superintendent or other authorized official	Craig Neuenswander, Director of School Finance		

Above rates were computed by using 2018-2019 actual data from USD budget on file with the State Department of Education. Supplementary data was furnished by the local education agency.



Title & Food Service Programs

D0332 CUNNINGHAM	2020-2021
1. Unallowed Costs	102,500
2. Restricted Direct + Unallowed Costs	2,560,428
3. Restricted Indirect – Unallowed Costs	134,276
4. Restricted Recovery Under or Over	34,931
5. Restricted Net Cost – Unallowed Costs	169,207
6. Restricted Rate	6.61%
7. Unrestricted Direct + Unallowed Costs	2,323,298
8. Unrestricted Indirect – Unallowed Costs	371,406
9. Unrestricted Recovery Under or Over	184,939
 Unrestricted Recovery Under or Over Unrestricted Net Cost – Unallowed Costs 	

I certify that the information contained herein conforms with the criteria in the OMB uniform administrative requirements guidance under 2 CFR 200 and education department general administrative regulations (EDGAR) 34 CFR parts 75.561 and 76.561 (b) and (c) is correct to the best of my knowledge and belief. No costs other than those incurred by this agency have been included in the indirect cost rate application. The same costs that have been treated as indirect costs have not been and will not be claimed as direct costs, and similar types of costs have been accorded consistent treatment. All expenditures detailed on the application form have been made, and records supporting them have been maintained and are available for audit.

We hereby apply for the indirect cost rates as listed above.

(Line 10 ÷ Line 7) x 100

	Board of Education.
	June 25, 2020
Date	Date
	S. Cing / Kusan
Superintendent or other authorized official	Craig Neuenswander, Director of School Finance

Above rates were computed by using 2018-2019 actual data from USD budget on file with the State Department of Education. Supplementary data was furnished by the local education agency.



Title & Food Service Programs

D0333 CONCORDIA	2020-2021
1. Unallowed Costs	161,014
2. Restricted Direct + Unallowed Costs	12,493,072
3. Restricted Indirect – Unallowed Costs	313,753
4. Restricted Recovery Under or Over	193,573
5. Restricted Net Cost – Unallowed Costs	120,180
6. Restricted Rate	0.96%
7. Unrestricted Direct + Unallowed Costs	11,237,975
8. Unrestricted Indirect – Unallowed Costs	1,568,850
9. Unrestricted Recovery Under or Over	58,767
10. Unrestricted Net Cost – Unallowed Costs	1 [10 002
	1,510,083

I certify that the information contained herein conforms with the criteria in the OMB uniform administrative requirements guidance under 2 CFR 200 and education department general administrative regulations (EDGAR) 34 CFR parts 75.561 and 76.561 (b) and (c) is correct to the best of my knowledge and belief. No costs other than those incurred by this agency have been included in the indirect cost rate application. The same costs that have been treated as indirect costs have not been and will not be claimed as direct costs, and similar types of costs have been accorded consistent treatment. All expenditures detailed on the application form have been made, and records supporting them have been maintained and are available for audit.

We hereby apply for the indirect cost rates as listed above.

(Line 10 ÷ Line 7) x 100

	Board of Education.
	June 25, 2020
Date	Date
	S. Cing / Kusan
Superintendent or other authorized official	Craig Neuenswander, Director of School Finance

Above rates were computed by using 2018-2019 actual data from USD budget on file with the State Department of Education. Supplementary data was furnished by the local education agency.



Title & Food Service Programs

D0334 SOUTHERN CLOUD	2020-2021
1. Unallowed Costs	61,632
2. Restricted Direct + Unallowed Costs	2,929,036
3. Restricted Indirect – Unallowed Costs	80,494
4. Restricted Recovery Under or Over	986
5. Restricted Net Cost - Unallowed Costs	81,480
6. Restricted Rate	2.78%
7. Unrestricted Direct + Unallowed Costs	2,577,025
 Unrestricted Direct + Unallowed Costs Unrestricted Indirect - Unallowed Costs 	, ,
	432,505
8. Unrestricted Indirect – Unallowed Costs	432,505

I certify that the information contained herein conforms with the criteria in the OMB uniform administrative requirements guidance under 2 CFR 200 and education department general administrative regulations (EDGAR) 34 CFR parts 75.561 and 76.561 (b) and (c) is correct to the best of my knowledge and belief. No costs other than those incurred by this agency have been included in the indirect cost rate application. The same costs that have been treated as indirect costs have not been and will not be claimed as direct costs, and similar types of costs have been accorded consistent treatment. All expenditures detailed on the application form have been made, and records supporting them have been maintained and are available for audit.

We hereby apply for the indirect cost rates as listed above.

(Line 10 ÷ Line 7) x 100

	Board of Education.
	June 25, 2020
Date	Date Date
Superintendent or other authorized official	Craig Neuenswander, Director of School Finance

Above rates were computed by using 2018-2019 actual data from USD budget on file with the State Department of Education. Supplementary data was furnished by the local education agency.



Title & Food Service Programs

D0335 NORTH JACKSON

2020-2021

1.	Unallowed Costs	111,312
2.	Restricted Direct + Unallowed Costs	4,268,572
3.	Restricted Indirect – Unallowed Costs	135,837
4.	Restricted Recovery Under or Over	51,459
5.	Restricted Net Cost - Unallowed Costs	84,378
6.	Restricted Rate	1.98%
	(Line 5 ÷ Line 2) x 100	
7.	Unrestricted Direct + Unallowed Costs	3,695,537
8.	Unrestricted Indirect – Unallowed Costs	708,872
9.	Unrestricted Recovery Under or Over	117,792
10	. Unrestricted Net Cost – Unallowed Costs	591,080
11	. Unrestricted Rate	15.99%

I certify that the information contained herein conforms with the criteria in the OMB uniform administrative requirements guidance under 2 CFR 200 and education department general administrative regulations (EDGAR) 34 CFR parts 75.561 and 76.561 (b) and (c) is correct to the best of my knowledge and belief. No costs other than those incurred by this agency have been included in the indirect cost rate application. The same costs that have been treated as indirect costs have not been and will not be claimed as direct costs, and similar types of costs have been accorded consistent treatment. All expenditures detailed on the application form have been made, and records supporting them have been maintained and are available for audit.

We hereby apply for the indirect cost rates as listed above.

	Board of Education.
	June 25, 2020
Date	Date
	D. Cin human
Superintendent or other authorized official	Craig Neuenswander, Director of School Finance

Above rates were computed by using 2018-2019 actual data from USD budget on file with the State Department of Education. Supplementary data was furnished by the local education agency.



Title & Food Service Programs

03	36 HOLTON	2020-2021
1.	Unallowed Costs	139,430
2.	Restricted Direct + Unallowed Costs	12,275,131
3.	Restricted Indirect – Unallowed Costs	108,407
4.	Restricted Recovery Under or Over	19,685
5.	Restricted Net Cost – Unallowed Costs	128,092
6.	Restricted Rate	1.04%
7.	Unrestricted Direct + Unallowed Costs	11,151,910
8.	Unrestricted Indirect – Unallowed Costs	1,231,628
9.	Unrestricted Recovery Under or Over	119,306
10	. Unrestricted Net Cost – Unallowed Costs	1,350,934
11	. Unrestricted Rate (Line 10 ÷ Line 7) x 100	12.11%

I certify that the information contained herein conforms with the criteria in the OMB uniform administrative requirements guidance under 2 CFR 200 and education department general administrative regulations (EDGAR) 34 CFR parts 75.561 and 76.561 (b) and (c) is correct to the best of my knowledge and belief. No costs other than those incurred by this agency have been included in the indirect cost rate application. The same costs that have been treated as indirect costs have not been and will not be claimed as direct costs, and similar types of costs have been accorded consistent treatment. All expenditures detailed on the application form have been made, and records supporting them have been maintained and are available for audit.

We hereby apply for the indirect cost rates as listed above.

	Board of Education.
	June 25, 2020
Date	Date Date
Superintendent or other authorized official	Craig Neuenswander, Director of School Finance

Above rates were computed by using 2018-2019 actual data from USD budget on file with the State Department of Education. Supplementary data was furnished by the local education agency.



Title & Food Service Programs

03	37 ROYAL VALLEY	2020-2021
1.	Unallowed Costs	195,848
2.	Restricted Direct + Unallowed Costs	9,642,201
3.	Restricted Indirect – Unallowed Costs	31,785
4.	Restricted Recovery Under or Over	55,247
5.	Restricted Net Cost – Unallowed Costs	23,462
6.	Restricted Rate	0.00%
7.	Unrestricted Direct + Unallowed Costs	8,718,664
8.	Unrestricted Indirect – Unallowed Costs	955,322
9.	Unrestricted Recovery Under or Over	40,856
10	. Unrestricted Net Cost – Unallowed Costs	914,466

I certify that the information contained herein conforms with the criteria in the OMB uniform administrative requirements guidance under 2 CFR 200 and education department general administrative regulations (EDGAR) 34 CFR parts 75.561 and 76.561 (b) and (c) is correct to the best of my knowledge and belief. No costs other than those incurred by this agency have been included in the indirect cost rate application. The same costs that have been treated as indirect costs have not been and will not be claimed as direct costs, and similar types of costs have been accorded consistent treatment. All expenditures detailed on the application form have been made, and records supporting them have been maintained and are available for audit.

We hereby apply for the indirect cost rates as listed above.

(Line 10 ÷ Line 7) x 100

	Board of Education.
	June 25, 2020
Date	Date
	D. Cinj Museul
Superintendent or other authorized official	Craig Neuenswander, Director of School Finance

Above rates were computed by using 2018-2019 actual data from USD budget on file with the State Department of Education. Supplementary data was furnished by the local education agency.



Title & Food Service Programs

D0338 VALLEY FALLS	2020-2021
1. Unallowed Costs	113,224
2. Restricted Direct + Unallowed Costs	4,355,533
3. Restricted Indirect – Unallowed Costs	419,683
4. Restricted Recovery Under or Over	48,305
5. Restricted Net Cost – Unallowed Costs	467,988
6. Restricted Rate	10.74%
7. Unrestricted Direct + Unallowed Costs	4,039,164
8. Unrestricted Indirect – Unallowed Costs	736,052
9. Unrestricted Recovery Under or Over	95,823
10. Unrestricted Net Cost – Unallowed Costs	640,229
11. Unrestricted Rate	15.85%

I certify that the information contained herein conforms with the criteria in the OMB uniform administrative requirements guidance under 2 CFR 200 and education department general administrative regulations (EDGAR) 34 CFR parts 75.561 and 76.561 (b) and (c) is correct to the best of my knowledge and belief. No costs other than those incurred by this agency have been included in the indirect cost rate application. The same costs that have been treated as indirect costs have not been and will not be claimed as direct costs, and similar types of costs have been accorded consistent treatment. All expenditures detailed on the application form have been made, and records supporting them have been maintained and are available for audit.

We hereby apply for the indirect cost rates as listed above.

(Line 10 ÷ Line 7) x 100

	Board of Education.
	June 25, 2020
Date	Date
	S. Cing / Kusan
Superintendent or other authorized official	Craig Neuenswander, Director of School Finance

Above rates were computed by using 2018-2019 actual data from USD budget on file with the State Department of Education. Supplementary data was furnished by the local education agency.



Title & Food Service Programs

D0339	JEFFERSON (YTMLLOD	NORTH
DUJJJ		COUNTI	11011111

2020-2021

1.	Unallowed Costs	117,593
2.	Restricted Direct + Unallowed Costs	5,472,490
3.	Restricted Indirect - Unallowed Costs	274,551
4.	Restricted Recovery Under or Over	44,747
5.	Restricted Net Cost – Unallowed Costs	229,804
6.	Restricted Rate	4.20%
	(Line 5 ÷ Line 2) x 100	
7.	Unrestricted Direct + Unallowed Costs	4,888,268
8.	Unrestricted Indirect – Unallowed Costs	858,773
9.	Unrestricted Recovery Under or Over	70,102
10	. Unrestricted Net Cost – Unallowed Costs	788,671
11	. Unrestricted Rate (Line 10 ÷ Line 7) x 100	16.13%

I certify that the information contained herein conforms with the criteria in the OMB uniform administrative requirements guidance under 2 CFR 200 and education department general administrative regulations (EDGAR) 34 CFR parts 75.561 and 76.561 (b) and (c) is correct to the best of my knowledge and belief. No costs other than those incurred by this agency have been included in the indirect cost rate application. The same costs that have been treated as indirect costs have not been and will not be claimed as direct costs, and similar types of costs have been accorded consistent treatment. All expenditures detailed on the application form have been made, and records supporting them have been maintained and are available for audit.

We hereby apply for the indirect cost rates as listed above.

	Board of Education.
	June 25, 2020
Date	Date /
	V. Cing Numan
Superintendent or other authorized official	Craig Neuenswander, Director of School Finance

Above rates were computed by using 2018-2019 actual data from USD budget on file with the State Department of Education. Supplementary data was furnished by the local education agency.



Title & Food Service Programs

2020-2021

1.	Unallowed Costs	121,296
2.	Restricted Direct + Unallowed Costs	10,004,787
3.	Restricted Indirect – Unallowed Costs	231,326
4.	Restricted Recovery Under or Over	8,267
5.	Restricted Net Cost – Unallowed Costs	239,593
6.	Restricted Rate	2.39%
	(Line 5 ÷ Line 2) x 100	
7.	Unrestricted Direct + Unallowed Costs	8,904,570
8.	Unrestricted Indirect – Unallowed Costs	1,331,543
9.	Unrestricted Recovery Under or Over	392,934
10	. Unrestricted Net Cost – Unallowed Costs	1,724,477
11	. Unrestricted Rate (Line 10 ÷ Line 7) x 100	19.37%

I certify that the information contained herein conforms with the criteria in the OMB uniform administrative requirements guidance under 2 CFR 200 and education department general administrative regulations (EDGAR) 34 CFR parts 75.561 and 76.561 (b) and (c) is correct to the best of my knowledge and belief. No costs other than those incurred by this agency have been included in the indirect cost rate application. The same costs that have been treated as indirect costs have not been and will not be claimed as direct costs, and similar types of costs have been accorded consistent treatment. All expenditures detailed on the application form have been made, and records supporting them have been maintained and are available for audit.

We hereby apply for the indirect cost rates as listed above.

	Board of Education.
	June 25, 2020
Date	Date /
	V. Cing Numan
Superintendent or other authorized official	Craig Neuenswander, Director of School Finance

Above rates were computed by using 2018-2019 actual data from USD budget on file with the State Department of Education. Supplementary data was furnished by the local education agency.



Title & Food Service Programs

D0341 OSKALOOSA PUBLIC SCHOOLS

2020-2021

1.	Unallowed Costs	122,052
2.	Restricted Direct + Unallowed Costs	7,561,838
3.	Restricted Indirect - Unallowed Costs	244,744
4.	Restricted Recovery Under or Over	11,487
5.	Restricted Net Cost – Unallowed Costs	233,257
6.	Restricted Rate	3.08%
	(Line 5 ÷ Line 2) x 100	
7.	Unrestricted Direct + Unallowed Costs	6,897,446
8.	Unrestricted Indirect – Unallowed Costs	909,136
9.	Unrestricted Recovery Under or Over	51,698
10	. Unrestricted Net Cost – Unallowed Costs	857,438
11	. Unrestricted Rate (Line 10 ÷ Line 7) x 100	12.43%

I certify that the information contained herein conforms with the criteria in the OMB uniform administrative requirements guidance under 2 CFR 200 and education department general administrative regulations (EDGAR) 34 CFR parts 75.561 and 76.561 (b) and (c) is correct to the best of my knowledge and belief. No costs other than those incurred by this agency have been included in the indirect cost rate application. The same costs that have been treated as indirect costs have not been and will not be claimed as direct costs, and similar types of costs have been accorded consistent treatment. All expenditures detailed on the application form have been made, and records supporting them have been maintained and are available for audit.

We hereby apply for the indirect cost rates as listed above.

	Board of Education.
	June 25, 2020
Date	Date /
	D. Cin Museul
Superintendent or other authorized official	Craig Neuenswander, Director of School Finance

Above rates were computed by using 2018-2019 actual data from USD budget on file with the State Department of Education. Supplementary data was furnished by the local education agency.



Title & Food Service Programs

I certify that the information contained herein conforms with the criteria in the OMB uniform administrative requirements guidance under 2 CFR 200 and education department general administrative regulations (EDGAR) 34 CFR parts 75.561 and 76.561 (b) and (c) is correct to the best of my knowledge and belief. No costs other than those incurred by this agency have been included in the indirect cost rate application. The same costs that have been treated as indirect costs have not been and will not be claimed as direct costs, and similar types of costs have been accorded consistent treatment. All expenditures detailed on the application form have been made, and records supporting them have been maintained and are available for audit.

We hereby apply for the indirect cost rates as listed above.

(Line 10 ÷ Line 7) x 100

	Accepted and approved by the Kansas State Board of Education.
	June 25, 2020
Date	Date
	D. Cinj Museul
Superintendent or other authorized official	Craig Neuenswander, Director of School Finance

Above rates were computed by using 2018-2019 actual data from USD budget on file with the State Department of Education. Supplementary data was furnished by the local education agency.



Title & Food Service Programs

D0343 PERRY PUBLIC SCHOOLS

2020-2021

1.	Unallowed Costs	278,465
2.	Restricted Direct + Unallowed Costs	9,051,454
3.	Restricted Indirect – Unallowed Costs	184,815
4.	Restricted Recovery Under or Over	65,262
5.	Restricted Net Cost – Unallowed Costs	250,077
6.	Restricted Rate	2.76%
	(Line 5 ÷ Line 2) x 100	
7.	Unrestricted Direct + Unallowed Costs	8,314,987
8.	Unrestricted Indirect – Unallowed Costs	921,282
9.	Unrestricted Recovery Under or Over	67,630
10	. Unrestricted Net Cost – Unallowed Costs	988,912
11	. Unrestricted Rate (Line 10 ÷ Line 7) x 100	11.89%

I certify that the information contained herein conforms with the criteria in the OMB uniform administrative requirements guidance under 2 CFR 200 and education department general administrative regulations (EDGAR) 34 CFR parts 75.561 and 76.561 (b) and (c) is correct to the best of my knowledge and belief. No costs other than those incurred by this agency have been included in the indirect cost rate application. The same costs that have been treated as indirect costs have not been and will not be claimed as direct costs, and similar types of costs have been accorded consistent treatment. All expenditures detailed on the application form have been made, and records supporting them have been maintained and are available for audit.

We hereby apply for the indirect cost rates as listed above.

	Board of Education.
	June 25, 2020
Date	Date /
	V. Cing Numan
Superintendent or other authorized official	Craig Neuenswander, Director of School Finance

Above rates were computed by using 2018-2019 actual data from USD budget on file with the State Department of Education. Supplementary data was furnished by the local education agency.



Title & Food Service Programs

 D0344 PLEASANTON
 2020-2021

 1. Unallowed Costs
 126,955

 2. Restricted Direct + Unallowed Costs
 4,148,767

 3. Restricted Indirect - Unallowed Costs
 284,700

 4. Restricted Recovery Under or Over
 6,025

 5. Restricted Net Cost - Unallowed Costs
 290,725

 6. Restricted Rate
 7.01%

 (Line 5 ÷ Line 2) x 100
 3,863,851

 8. Unrestricted Direct + Unallowed Costs
 569,616

 9. Unrestricted Recovery Under or Over
 -174,153

I certify that the information contained herein conforms with the criteria in the OMB uniform administrative requirements guidance under 2 CFR 200 and education department general administrative regulations (EDGAR) 34 CFR parts 75.561 and 76.561 (b) and (c) is correct to the best of my knowledge and belief. No costs other than those incurred by this agency have been included in the indirect cost rate application. The same costs that have been treated as indirect costs have not been and will not be claimed as direct costs, and similar types of costs have been accorded consistent treatment. All expenditures detailed on the application form have been made, and records supporting them have been maintained and are available for audit.

We hereby apply for the indirect cost rates as listed above.

(Line 10 ÷ Line 7) x 100

	Accepted and approved by the Kansas State Board of Education.
	June 25, 2020
Date	O a A Date
	V. Cing Museul
Superintendent or other authorized official	Craig Neuenswander, Director of School Finance

Above rates were computed by using 2018-2019 actual data from USD budget on file with the State Department of Education. Supplementary data was furnished by the local education agency.



Title & Food Service Programs

0034	45 SEAMAN	2020-2021
1.	Unallowed Costs	493,921
2.	Restricted Direct + Unallowed Costs	38,450,234
3.	Restricted Indirect – Unallowed Costs	938,888
4.	Restricted Recovery Under or Over	27,750
5.	Restricted Net Cost – Unallowed Costs	966,638
6.	Restricted Rate	2.51%
7.	Unrestricted Direct + Unallowed Costs	34,987,254
8.	Unrestricted Indirect – Unallowed Costs	4,401,868
9.	Unrestricted Recovery Under or Over	327,739
10	. Unrestricted Net Cost – Unallowed Costs	4,074,129
11.	. Unrestricted Rate (Line 10 ÷ Line 7) x 100	11.64%

I certify that the information contained herein conforms with the criteria in the OMB uniform administrative requirements guidance under 2 CFR 200 and education department general administrative regulations (EDGAR) 34 CFR parts 75.561 and 76.561 (b) and (c) is correct to the best of my knowledge and belief. No costs other than those incurred by this agency have been included in the indirect cost rate application. The same costs that have been treated as indirect costs have not been and will not be claimed as direct costs, and similar types of costs have been accorded consistent treatment. All expenditures detailed on the application form have been made, and records supporting them have been maintained and are available for audit.

We hereby apply for the indirect cost rates as listed above.

	Board of Education.
	June 25, 2020
Date	Date
	S. Cing / Kusan
Superintendent or other authorized official	Craig Neuenswander, Director of School Finance

Above rates were computed by using 2018-2019 actual data from USD budget on file with the State Department of Education. Supplementary data was furnished by the local education agency.



Title & Food Service Programs

D0346 JAYHAWK	2020-2021
1. Unallowed Costs	157,670
2. Restricted Direct + Unallowed Costs	7,432,158
3. Restricted Indirect – Unallowed Costs	142,800
4. Restricted Recovery Under or Over	22,146
5. Restricted Net Cost - Unallowed Costs	120,654
6. Restricted Rate	1.62%
7. Unrestricted Direct + Unallowed Costs	6,582,991
8. Unrestricted Indirect – Unallowed Costs	991,967
9. Unrestricted Recovery Under or Over	59,215
10. Unrestricted Net Cost – Unallowed Costs	1,051,182
11. Unrestricted Rate	15 97%

I certify that the information contained herein conforms with the criteria in the OMB uniform administrative requirements guidance under 2 CFR 200 and education department general administrative regulations (EDGAR) 34 CFR parts 75.561 and 76.561 (b) and (c) is correct to the best of my knowledge and belief. No costs other than those incurred by this agency have been included in the indirect cost rate application. The same costs that have been treated as indirect costs have not been and will not be claimed as direct costs, and similar types of costs have been accorded consistent treatment. All expenditures detailed on the application form have been made, and records supporting them have been maintained and are available for audit.

We hereby apply for the indirect cost rates as listed above.

(Line 10 ÷ Line 7) x 100

	Board of Education.
	June 25, 2020
Date	Date
	S. Cing / Kusan
Superintendent or other authorized official	Craig Neuenswander, Director of School Finance

Above rates were computed by using 2018-2019 actual data from USD budget on file with the State Department of Education. Supplementary data was furnished by the local education agency.



Title & Food Service Programs

D0347 KINSLEY-OFFERLE

2020-2021

1.	Unallowed Costs	99,068
2.	Restricted Direct + Unallowed Costs	4,309,484
3.	Restricted Indirect – Unallowed Costs	195,860
4.	Restricted Recovery Under or Over	41,486
5.	Restricted Net Cost - Unallowed Costs	154,374
6.	Restricted Rate	3.58%
	(Line 5 ÷ Line 2) x 100	
7.	Unrestricted Direct + Unallowed Costs	3,832,211
8.	Unrestricted Indirect – Unallowed Costs	673,133
9.	Unrestricted Recovery Under or Over	57,232
10	. Unrestricted Net Cost – Unallowed Costs	615,901
11	. Unrestricted Rate(Line 10 ÷ Line 7) x 100	16.07%

I certify that the information contained herein conforms with the criteria in the OMB uniform administrative requirements guidance under 2 CFR 200 and education department general administrative regulations (EDGAR) 34 CFR parts 75.561 and 76.561 (b) and (c) is correct to the best of my knowledge and belief. No costs other than those incurred by this agency have been included in the indirect cost rate application. The same costs that have been treated as indirect costs have not been and will not be claimed as direct costs, and similar types of costs have been accorded consistent treatment. All expenditures detailed on the application form have been made, and records supporting them have been maintained and are available for audit.

We hereby apply for the indirect cost rates as listed above.

	Board of Education.
	June 25, 2020
Date	Date
	J. Cuy / husen
Superintendent or other authorized official	Craig Neuenswander, Director of School Finance

Above rates were computed by using 2018-2019 actual data from USD budget on file with the State Department of Education. Supplementary data was furnished by the local education agency.



Title & Food Service Programs

D0348 BALDWIN CITY	2020-2021
1. Unallowed Costs	161,748
2. Restricted Direct + Unallowed Costs	13,670,632
Restricted Indirect – Unallowed Costs	445,700
4. Restricted Recovery Under or Over	3,888
5. Restricted Net Cost - Unallowed Costs	449,588
6. Restricted Rate	3.29%
(Line 5 ÷ Line 2) x 100	12,323,866
 (Line 5 ÷ Line 2) x 100 7. Unrestricted Direct + Unallowed Costs	12,323,866 1,792,466 94,653
 (Line 5 ÷ Line 2) x 100 7. Unrestricted Direct + Unallowed Costs	12,323,866 1,792,466 94,653

I certify that the information contained herein conforms with the criteria in the OMB uniform administrative requirements guidance under 2 CFR 200 and education department general administrative regulations (EDGAR) 34 CFR parts 75.561 and 76.561 (b) and (c) is correct to the best of my knowledge and belief. No costs other than those incurred by this agency have been included in the indirect cost rate application. The same costs that have been treated as indirect costs have not been and will not be claimed as direct costs, and similar types of costs have been accorded consistent treatment. All expenditures detailed on the application form have been made, and records supporting them have been maintained and are available for audit.

We hereby apply for the indirect cost rates as listed above.

(Line 10 ÷ Line 7) x 100

	Board of Education.
	June 25, 2020
Date	Date
	D. Cinj Museul
Superintendent or other authorized official	Craig Neuenswander, Director of School Finance

Above rates were computed by using 2018-2019 actual data from USD budget on file with the State Department of Education. Supplementary data was furnished by the local education agency.



Title & Food Service Programs

D0349 STAFFORD	2020-2021
1. Unallowed Costs	115,697
2. Restricted Direct + Unallowed Costs	3,558,282
3. Restricted Indirect – Unallowed Costs	421,375
4. Restricted Recovery Under or Over	62,588
5. Restricted Net Cost – Unallowed Costs	358,787
6. Restricted Rate	10.08%
7. Unrestricted Direct + Unallowed Costs	3,282,152
8. Unrestricted Indirect – Unallowed Costs	697,505
9. Unrestricted Recovery Under or Over	69,492
10. Unrestricted Net Cost – Unallowed Costs	628,013
11. Unrestricted Rate	19.13%

I certify that the information contained herein conforms with the criteria in the OMB uniform administrative requirements guidance under 2 CFR 200 and education department general administrative regulations (EDGAR) 34 CFR parts 75.561 and 76.561 (b) and (c) is correct to the best of my knowledge and belief. No costs other than those incurred by this agency have been included in the indirect cost rate application. The same costs that have been treated as indirect costs have not been and will not be claimed as direct costs, and similar types of costs have been accorded consistent treatment. All expenditures detailed on the application form have been made, and records supporting them have been maintained and are available for audit.

We hereby apply for the indirect cost rates as listed above.

(Line 10 ÷ Line 7) x 100

	Board of Education.
	June 25, 2020
Date	Date
	S. Cing / Kusan
Superintendent or other authorized official	Craig Neuenswander, Director of School Finance

Above rates were computed by using 2018-2019 actual data from USD budget on file with the State Department of Education. Supplementary data was furnished by the local education agency.



Title & Food Service Programs

D0350 ST JOHN-HUDSON

2020-2021

	-	
1.	Unallowed Costs	134,282
2.	Restricted Direct + Unallowed Costs	4,564,664
3.	Restricted Indirect – Unallowed Costs	160,633
4.	Restricted Recovery Under or Over	23,038
5.	Restricted Net Cost - Unallowed Costs	137,595
6.	Restricted Rate	3.01%
	(Line 5 ÷ Line 2) x 100	
7.	Unrestricted Direct + Unallowed Costs	4,062,969
8.	Unrestricted Indirect – Unallowed Costs	662,328
9.	Unrestricted Recovery Under or Over	6,583
10	. Unrestricted Net Cost – Unallowed Costs	668,911
11	. Unrestricted Rate(Line 10 ÷ Line 7) x 100	16.46%

I certify that the information contained herein conforms with the criteria in the OMB uniform administrative requirements guidance under 2 CFR 200 and education department general administrative regulations (EDGAR) 34 CFR parts 75.561 and 76.561 (b) and (c) is correct to the best of my knowledge and belief. No costs other than those incurred by this agency have been included in the indirect cost rate application. The same costs that have been treated as indirect costs have not been and will not be claimed as direct costs, and similar types of costs have been accorded consistent treatment. All expenditures detailed on the application form have been made, and records supporting them have been maintained and are available for audit.

We hereby apply for the indirect cost rates as listed above.

	Board of Education.
	June 25, 2020
Date	Date
	D. Cinj Muse
Superintendent or other authorized official	Craig Neuenswander, Director of School Finance

Above rates were computed by using 2018-2019 actual data from USD budget on file with the State Department of Education. Supplementary data was furnished by the local education agency.



Title & Food Service Programs

D0351 MACKSVILLE	2020-2021
1. Unallowed Costs	96,800
2. Restricted Direct + Unallowed Costs	3,497,528
3. Restricted Indirect – Unallowed Costs	210,926
4. Restricted Recovery Under or Over	25,507
5. Restricted Net Cost – Unallowed Costs	185,419
6. Restricted Rate	5.30%
7. Unrestricted Direct + Unallowed Costs	3,107,899
8. Unrestricted Indirect – Unallowed Costs	600,555
9. Unrestricted Recovery Under or Over	88,646
10. Unrestricted Net Cost – Unallowed Costs	689,201
11. Unrestricted Rate	22.18%

I certify that the information contained herein conforms with the criteria in the OMB uniform administrative requirements guidance under 2 CFR 200 and education department general administrative regulations (EDGAR) 34 CFR parts 75.561 and 76.561 (b) and (c) is correct to the best of my knowledge and belief. No costs other than those incurred by this agency have been included in the indirect cost rate application. The same costs that have been treated as indirect costs have not been and will not be claimed as direct costs, and similar types of costs have been accorded consistent treatment. All expenditures detailed on the application form have been made, and records supporting them have been maintained and are available for audit.

We hereby apply for the indirect cost rates as listed above.

(Line 10 ÷ Line 7) x 100

	Board of Education.
	June 25, 2020
Date	Date
	S. Cing / Kusan
Superintendent or other authorized official	Craig Neuenswander, Director of School Finance

Above rates were computed by using 2018-2019 actual data from USD budget on file with the State Department of Education. Supplementary data was furnished by the local education agency.



Title & Food Service Programs

D0352 GOODLAND	2020-2021
1. Unallowed Costs	152,757
2. Restricted Direct + Unallowed Costs	10,221,085
3. Restricted Indirect – Unallowed Costs	228,837
4. Restricted Recovery Under or Over	24,813
5. Restricted Net Cost – Unallowed Costs	204,024
6. Restricted Rate	2.00%
7. Unrestricted Direct + Unallowed Costs	9,028,228
8. Unrestricted Indirect – Unallowed Costs	1,421,694
9. Unrestricted Recovery Under or Over	20,675

I certify that the information contained herein conforms with the criteria in the OMB uniform administrative requirements guidance under 2 CFR 200 and education department general administrative regulations (EDGAR) 34 CFR parts 75.561 and 76.561 (b) and (c) is correct to the best of my knowledge and belief. No costs other than those incurred by this agency have been included in the indirect cost rate application. The same costs that have been treated as indirect costs have not been and will not be claimed as direct costs, and similar types of costs have been accorded consistent treatment. All expenditures detailed on the application form have been made, and records supporting them have been maintained and are available for audit.

We hereby apply for the indirect cost rates as listed above.

(Line 10 ÷ Line 7) x 100

	Board of Education.
	June 25, 2020
Date	Date Date
Superintendent or other authorized official	Craig Neuenswander, Director of School Finance

Above rates were computed by using 2018-2019 actual data from USD budget on file with the State Department of Education. Supplementary data was furnished by the local education agency.



Title & Food Service Programs

D0353 WELLINGTON	2020-2021
1. Unallowed Costs	234,404
2. Restricted Direct + Unallowed Costs	17,689,725
3. Restricted Indirect – Unallowed Costs	522,552
4. Restricted Recovery Under or Over	227,330
5. Restricted Net Cost – Unallowed Costs	295,222
6. Restricted Rate	1.67%
7. Unrestricted Direct + Unallowed Costs	15,789,422
8. Unrestricted Indirect – Unallowed Costs	2,422,855
9. Unrestricted Recovery Under or Over	422,752
10. Unrestricted Net Cost – Unallowed Costs	2,845,607
11. Unrestricted Rate	18 02%

I certify that the information contained herein conforms with the criteria in the OMB uniform administrative requirements guidance under 2 CFR 200 and education department general administrative regulations (EDGAR) 34 CFR parts 75.561 and 76.561 (b) and (c) is correct to the best of my knowledge and belief. No costs other than those incurred by this agency have been included in the indirect cost rate application. The same costs that have been treated as indirect costs have not been and will not be claimed as direct costs, and similar types of costs have been accorded consistent treatment. All expenditures detailed on the application form have been made, and records supporting them have been maintained and are available for audit.

We hereby apply for the indirect cost rates as listed above.

(Line 10 ÷ Line 7) x 100

	Board of Education.
	June 25, 2020
Date	Date
	S. Cing / Kusan
Superintendent or other authorized official	Craig Neuenswander, Director of School Finance

Above rates were computed by using 2018-2019 actual data from USD budget on file with the State Department of Education. Supplementary data was furnished by the local education agency.



Title & Food Service Programs

Γ)(13	5	5	F		Ν	1	Λ	() (\cap	Γ)	Р	П	R	1	1	5	$\overline{}$	Н	() [5	

2020-2021

1.	Unallowed Costs	122,836
2.	Restricted Direct + Unallowed Costs	5,490,479
3.	Restricted Indirect – Unallowed Costs	178,316
4.	Restricted Recovery Under or Over	67,735
5.	Restricted Net Cost - Unallowed Costs	246,051
6.	Restricted Rate	4.48%
	(Line 5 ÷ Line 2) x 100	
7.	Unrestricted Direct + Unallowed Costs	4,849,253
8.	Unrestricted Indirect - Unallowed Costs	819,542
9.	Unrestricted Recovery Under or Over	144,320
10	. Unrestricted Net Cost – Unallowed Costs	963,862
11	. Unrestricted Rate	19.88%

I certify that the information contained herein conforms with the criteria in the OMB uniform administrative requirements guidance under 2 CFR 200 and education department general administrative regulations (EDGAR) 34 CFR parts 75.561 and 76.561 (b) and (c) is correct to the best of my knowledge and belief. No costs other than those incurred by this agency have been included in the indirect cost rate application. The same costs that have been treated as indirect costs have not been and will not be claimed as direct costs, and similar types of costs have been accorded consistent treatment. All expenditures detailed on the application form have been made, and records supporting them have been maintained and are available for audit.

We hereby apply for the indirect cost rates as listed above.

	Board of Education.
	June 25, 2020
Date	Date /
	D. Cin Museul
Superintendent or other authorized official	Craig Neuenswander, Director of School Finance

Above rates were computed by using 2018-2019 actual data from USD budget on file with the State Department of Education. Supplementary data was furnished by the local education agency.



Title & Food Service Programs

D0356 CONWAY SPRINGS	2020-2021
1. Unallowed Costs	130,214
2. Restricted Direct + Unallowed Costs	5,441,101
3. Restricted Indirect – Unallowed Costs	138,945
4. Restricted Recovery Under or Over	-1,858
5. Restricted Net Cost – Unallowed Costs.	137,087
6. Restricted Rate	2.52%
7. Unrestricted Direct + Unallowed Costs.	4,590,304
8. Unrestricted Indirect – Unallowed Costs	5989,742
9. Unrestricted Recovery Under or Over	114,203
10. Unrestricted Net Cost – Unallowed Cost	zs1,103,945
11 Unrestricted Rate	24.05%

I certify that the information contained herein conforms with the criteria in the OMB uniform administrative requirements guidance under 2 CFR 200 and education department general administrative regulations (EDGAR) 34 CFR parts 75.561 and 76.561 (b) and (c) is correct to the best of my knowledge and belief. No costs other than those incurred by this agency have been included in the indirect cost rate application. The same costs that have been treated as indirect costs have not been and will not be claimed as direct costs, and similar types of costs have been accorded consistent treatment. All expenditures detailed on the application form have been made, and records supporting them have been maintained and are available for audit.

We hereby apply for the indirect cost rates as listed above.

(Line 10 ÷ Line 7) x 100

	Board of Education.
	June 25, 2020
Date	Date
	D. Cinj Museul
Superintendent or other authorized official	Craig Neuenswander, Director of School Finance

Above rates were computed by using 2018-2019 actual data from USD budget on file with the State Department of Education. Supplementary data was furnished by the local education agency.



Title & Food Service Programs

D0357 BELLE PLAINE	2020-2021
1. Unallowed Costs	144,995
2. Restricted Direct + Unallowed Costs	7,452,842
3. Restricted Indirect – Unallowed Costs	237,470
4. Restricted Recovery Under or Over	105,530
5. Restricted Net Cost – Unallowed Costs	131,940
6. Restricted Rate	1.77%
7. Unrestricted Direct + Unallowed Costs	C 010 100
8. Unrestricted Indirect – Unallowed Costs	, ,
	871,122
8. Unrestricted Indirect – Unallowed Costs	871,122 269,460

I certify that the information contained herein conforms with the criteria in the OMB uniform administrative requirements guidance under 2 CFR 200 and education department general administrative regulations (EDGAR) 34 CFR parts 75.561 and 76.561 (b) and (c) is correct to the best of my knowledge and belief. No costs other than those incurred by this agency have been included in the indirect cost rate application. The same costs that have been treated as indirect costs have not been and will not be claimed as direct costs, and similar types of costs have been accorded consistent treatment. All expenditures detailed on the application form have been made, and records supporting them have been maintained and are available for audit.

We hereby apply for the indirect cost rates as listed above.

(Line 10 ÷ Line 7) x 100

	Board of Education.
	June 25, 2020
Date	Date
	S. Cing / Kusan
Superintendent or other authorized official	Craig Neuenswander, Director of School Finance

Above rates were computed by using 2018-2019 actual data from USD budget on file with the State Department of Education. Supplementary data was furnished by the local education agency.



Title & Food Service Programs

03!	58 OXFORD	2020-2021
1.	Unallowed Costs	56,427
2.	Restricted Direct + Unallowed Costs	4,502,817
3.	Restricted Indirect – Unallowed Costs	135,904
4.	Restricted Recovery Under or Over	139,647
5.	Restricted Net Cost - Unallowed Costs	3,743
6.	Restricted Rate	0.00%
7.	Unrestricted Direct + Unallowed Costs	4,157,920
8.	Unrestricted Indirect - Unallowed Costs	480,801
9.	Unrestricted Recovery Under or Over	49,377
10	. Unrestricted Net Cost – Unallowed Costs	530,178
11	. Unrestricted Rate (Line 10 ÷ Line 7) x 100	12.75%

I certify that the information contained herein conforms with the criteria in the OMB uniform administrative requirements guidance under 2 CFR 200 and education department general administrative regulations (EDGAR) 34 CFR parts 75.561 and 76.561 (b) and (c) is correct to the best of my knowledge and belief. No costs other than those incurred by this agency have been included in the indirect cost rate application. The same costs that have been treated as indirect costs have not been and will not be claimed as direct costs, and similar types of costs have been accorded consistent treatment. All expenditures detailed on the application form have been made, and records supporting them have been maintained and are available for audit.

We hereby apply for the indirect cost rates as listed above.

	Board of Education.
	June 25, 2020
Date	Date
	S. Cing / Kusan
Superintendent or other authorized official	Craig Neuenswander, Director of School Finance

Above rates were computed by using 2018-2019 actual data from USD budget on file with the State Department of Education. Supplementary data was furnished by the local education agency.



Title & Food Service Programs

DACCC	$\lambda D C O I I I \lambda$	DIIDIIC	SCHOOLS	
1111354	$\Delta R = 1 \times 1$	PIIRIII	I HI II I	
1 / (/) / /	$\neg \cap \cap \cap \cap$	1 ()) () ((/ (/)	

2020-2021

1.	Unallowed Costs	60,163
2.	Restricted Direct + Unallowed Costs	2,696,165
3.	Restricted Indirect – Unallowed Costs	95,828
4.	Restricted Recovery Under or Over	36,308
5.	Restricted Net Cost - Unallowed Costs	59,520
6.	Restricted Rate	2.21%
7.	Unrestricted Direct + Unallowed Costs	2,421,641
8.	Unrestricted Indirect – Unallowed Costs	370,352
9.	Unrestricted Recovery Under or Over	54,406
10	. Unrestricted Net Cost – Unallowed Costs	315,946
11	. Unrestricted Rate	13.05%

I certify that the information contained herein conforms with the criteria in the OMB uniform administrative requirements guidance under 2 CFR 200 and education department general administrative regulations (EDGAR) 34 CFR parts 75.561 and 76.561 (b) and (c) is correct to the best of my knowledge and belief. No costs other than those incurred by this agency have been included in the indirect cost rate application. The same costs that have been treated as indirect costs have not been and will not be claimed as direct costs, and similar types of costs have been accorded consistent treatment. All expenditures detailed on the application form have been made, and records supporting them have been maintained and are available for audit.

We hereby apply for the indirect cost rates as listed above.

	Board of Education.
	June 25, 2020
Date	Date
	D. Cin human
Superintendent or other authorized official	Craig Neuenswander, Director of School Finance

Above rates were computed by using 2018-2019 actual data from USD budget on file with the State Department of Education. Supplementary data was furnished by the local education agency.



Title & Food Service Programs

D0360 CALDWELL	2020-2021
1. Unallowed Costs	107,965
2. Restricted Direct + Unallowed Costs.	3,523,533
3. Restricted Indirect – Unallowed Cost	s187,195
4. Restricted Recovery Under or Over	7,364
5. Restricted Net Cost – Unallowed Cos	ts194,559
6. Restricted Rate(Line 5 ÷ Line 2) x 100	5.52%
7. Unrestricted Direct + Unallowed Cos	ts3,220,119
8. Unrestricted Indirect – Unallowed Co	osts490,609
9. Unrestricted Recovery Under or Ove	r173,005
10. Unrestricted Net Cost – Unallowed C	osts663,614
11 Unrestricted Rate	20.61%

I certify that the information contained herein conforms with the criteria in the OMB uniform administrative requirements guidance under 2 CFR 200 and education department general administrative regulations (EDGAR) 34 CFR parts 75.561 and 76.561 (b) and (c) is correct to the best of my knowledge and belief. No costs other than those incurred by this agency have been included in the indirect cost rate application. The same costs that have been treated as indirect costs have not been and will not be claimed as direct costs, and similar types of costs have been accorded consistent treatment. All expenditures detailed on the application form have been made, and records supporting them have been maintained and are available for audit.

We hereby apply for the indirect cost rates as listed above.

(Line 10 ÷ Line 7) x 100

	Board of Education.
	June 25, 2020
Date	Date
	D. Cinj Museul
Superintendent or other authorized official	Craig Neuenswander, Director of School Finance

Above rates were computed by using 2018-2019 actual data from USD budget on file with the State Department of Education. Supplementary data was furnished by the local education agency.



Title & Food Service Programs

D0361 ANTHONY-HARPER	2020-2021
1. Unallowed Costs	103,896
2. Restricted Direct + Unallowed Costs	9,963,457
3. Restricted Indirect – Unallowed Costs	404,478
4. Restricted Recovery Under or Over	67,680
5. Restricted Net Cost – Unallowed Costs	336,798
6. Restricted Rate	3.38%
7. Unrestricted Direct + Unallowed Costs	9,014,932
8. Unrestricted Indirect – Unallowed Costs	1,353,003
9. Unrestricted Recovery Under or Over	86,743
10. Unrestricted Net Cost – Unallowed Costs	1,266,260

I certify that the information contained herein conforms with the criteria in the OMB uniform administrative requirements guidance under 2 CFR 200 and education department general administrative regulations (EDGAR) 34 CFR parts 75.561 and 76.561 (b) and (c) is correct to the best of my knowledge and belief. No costs other than those incurred by this agency have been included in the indirect cost rate application. The same costs that have been treated as indirect costs have not been and will not be claimed as direct costs, and similar types of costs have been accorded consistent treatment. All expenditures detailed on the application form have been made, and records supporting them have been maintained and are available for audit.

We hereby apply for the indirect cost rates as listed above.

(Line 10 ÷ Line 7) x 100

	Board of Education.
	June 25, 2020
Date	Date Date
Superintendent or other authorized official	Craig Neuenswander, Director of School Finance

Above rates were computed by using 2018-2019 actual data from USD budget on file with the State Department of Education. Supplementary data was furnished by the local education agency.



Title & Food Service Programs

D0362 PRAIRIE VIEW	2020-2021
1. Unallowed Costs	156,930
2. Restricted Direct + Unallowed Costs	12,128,870
3. Restricted Indirect – Unallowed Costs	339,272
4. Restricted Recovery Under or Over	57,579
5. Restricted Net Cost – Unallowed Costs	281,693
6. Restricted Rate	2.32%
7. Unrestricted Direct + Unallowed Costs	10,828,236
8. Unrestricted Indirect – Unallowed Costs	1,639,906
9. Unrestricted Recovery Under or Over	138,577
10. Unrestricted Net Cost – Unallowed Costs	1,501,329
11 Unrestricted Rate	13.86%

I certify that the information contained herein conforms with the criteria in the OMB uniform administrative requirements guidance under 2 CFR 200 and education department general administrative regulations (EDGAR) 34 CFR parts 75.561 and 76.561 (b) and (c) is correct to the best of my knowledge and belief. No costs other than those incurred by this agency have been included in the indirect cost rate application. The same costs that have been treated as indirect costs have not been and will not be claimed as direct costs, and similar types of costs have been accorded consistent treatment. All expenditures detailed on the application form have been made, and records supporting them have been maintained and are available for audit.

We hereby apply for the indirect cost rates as listed above.

(Line 10 ÷ Line 7) x 100

	Board of Education.
	June 25, 2020
Date	Date
	D. Cinj Museul
Superintendent or other authorized official	Craig Neuenswander, Director of School Finance

Above rates were computed by using 2018-2019 actual data from USD budget on file with the State Department of Education. Supplementary data was furnished by the local education agency.



Title & Food Service Programs

D0363 HOLCOMB	2020-2021
1. Unallowed Costs	137,291
2. Restricted Direct + Unallowed Costs	9,514,233
3. Restricted Indirect – Unallowed Costs	476,186
4. Restricted Recovery Under or Over	8,384
5. Restricted Net Cost – Unallowed Costs	484,570
6. Restricted Rate	Γ 000/
(Line 5 ÷ Line 2) x 100	5.09%
(Line 5 ÷ Line 2) x 100	8,173,012
(Line 5 ÷ Line 2) x 100 7. Unrestricted Direct + Unallowed Costs	8,173,012 1,817,407
 (Line 5 ÷ Line 2) x 100 7. Unrestricted Direct + Unallowed Costs	8,173,012 1,817,407 207,937

I certify that the information contained herein conforms with the criteria in the OMB uniform administrative requirements guidance under 2 CFR 200 and education department general administrative regulations (EDGAR) 34 CFR parts 75.561 and 76.561 (b) and (c) is correct to the best of my knowledge and belief. No costs other than those incurred by this agency have been included in the indirect cost rate application. The same costs that have been treated as indirect costs have not been and will not be claimed as direct costs, and similar types of costs have been accorded consistent treatment. All expenditures detailed on the application form have been made, and records supporting them have been maintained and are available for audit.

We hereby apply for the indirect cost rates as listed above.

(Line 10 ÷ Line 7) x 100

	Board of Education.
	June 25, 2020
Date	Date Date
Superintendent or other authorized official	Craig Neuenswander, Director of School Finance

Above rates were computed by using 2018-2019 actual data from USD budget on file with the State Department of Education. Supplementary data was furnished by the local education agency.



Title & Food Service Programs

D0364 MARYSVILLE	2020-2021
1. Unallowed Costs	132,893
2. Restricted Direct + Unallowed Costs	9,107,704
3. Restricted Indirect – Unallowed Costs	223,755
4. Restricted Recovery Under or Over	12,391
5. Restricted Net Cost - Unallowed Costs	236,146
6. Restricted Rate	2 59%
(Line 5 ÷ Line 2) x 100	2.370
(Line 5 ÷ Line 2) x 100	8,197,655
 (Line 5 ÷ Line 2) x 100 7. Unrestricted Direct + Unallowed Costs	8,197,655 1,133,804 164,976
 (Line 5 ÷ Line 2) x 100 7. Unrestricted Direct + Unallowed Costs	8,197,655 1,133,804 164,976

I certify that the information contained herein conforms with the criteria in the OMB uniform administrative requirements guidance under 2 CFR 200 and education department general administrative regulations (EDGAR) 34 CFR parts 75.561 and 76.561 (b) and (c) is correct to the best of my knowledge and belief. No costs other than those incurred by this agency have been included in the indirect cost rate application. The same costs that have been treated as indirect costs have not been and will not be claimed as direct costs, and similar types of costs have been accorded consistent treatment. All expenditures detailed on the application form have been made, and records supporting them have been maintained and are available for audit.

We hereby apply for the indirect cost rates as listed above.

(Line 10 ÷ Line 7) x 100

	Board of Education.
	June 25, 2020
Date	Date
	D. Cinj Museul
Superintendent or other authorized official	Craig Neuenswander, Director of School Finance

Above rates were computed by using 2018-2019 actual data from USD budget on file with the State Department of Education. Supplementary data was furnished by the local education agency.



Title & Food Service Programs

0036	65 GARNETT	2020-2021
1.	Unallowed Costs	128,244
2.	Restricted Direct + Unallowed Costs	10,750,628
3.	Restricted Indirect – Unallowed Costs	312,526
4.	Restricted Recovery Under or Over	36,930
5.	Restricted Net Cost - Unallowed Costs	349,456
6.	Restricted Rate	3.25%
7.	Unrestricted Direct + Unallowed Costs	9,723,876
8.	Unrestricted Indirect - Unallowed Costs	1,339,278
9.	Unrestricted Recovery Under or Over	15,177
10	. Unrestricted Net Cost – Unallowed Costs	1,324,101
11	. Unrestricted Rate	13.62%

I certify that the information contained herein conforms with the criteria in the OMB uniform administrative requirements guidance under 2 CFR 200 and education department general administrative regulations (EDGAR) 34 CFR parts 75.561 and 76.561 (b) and (c) is correct to the best of my knowledge and belief. No costs other than those incurred by this agency have been included in the indirect cost rate application. The same costs that have been treated as indirect costs have not been and will not be claimed as direct costs, and similar types of costs have been accorded consistent treatment. All expenditures detailed on the application form have been made, and records supporting them have been maintained and are available for audit.

We hereby apply for the indirect cost rates as listed above.

(Line 10 ÷ Line 7) x 100

	Board of Education.
	June 25, 2020
Date	Date
	S. Cing / Kusan
Superintendent or other authorized official	Craig Neuenswander, Director of School Finance

Above rates were computed by using 2018-2019 actual data from USD budget on file with the State Department of Education. Supplementary data was furnished by the local education agency.



Title & Food Service Programs

D0366 WOODSON	2020-2021
1. Unallowed Costs	123,284
2. Restricted Direct + Unallowed Costs	5,871,238
3. Restricted Indirect – Unallowed Costs	155,374
4. Restricted Recovery Under or Over	9,981
5. Restricted Net Cost - Unallowed Costs	165,355
6. Restricted Rate	2.82%
7. Unrestricted Direct + Unallowed Costs	5,363,657
8. Unrestricted Indirect – Unallowed Costs	662,955
9. Unrestricted Recovery Under or Over	19,126
10. Unrestricted Net Cost – Unallowed Costs	682,081
11 Unrestricted Rate	12 72%

I certify that the information contained herein conforms with the criteria in the OMB uniform administrative requirements guidance under 2 CFR 200 and education department general administrative regulations (EDGAR) 34 CFR parts 75.561 and 76.561 (b) and (c) is correct to the best of my knowledge and belief. No costs other than those incurred by this agency have been included in the indirect cost rate application. The same costs that have been treated as indirect costs have not been and will not be claimed as direct costs, and similar types of costs have been accorded consistent treatment. All expenditures detailed on the application form have been made, and records supporting them have been maintained and are available for audit.

We hereby apply for the indirect cost rates as listed above.

(Line 10 ÷ Line 7) x 100

	Board of Education.
	June 25, 2020
Date	Date Date
Superintendent or other authorized official	Craig Neuenswander, Director of School Finance

Above rates were computed by using 2018-2019 actual data from USD budget on file with the State Department of Education. Supplementary data was furnished by the local education agency.



Title & Food Service Programs

D0367 OSAWATOMIE	2020-2021
1. Unallowed Costs	214,451
2. Restricted Direct + Unallowed Costs	14,451,783
3. Restricted Indirect – Unallowed Costs	760,201
4. Restricted Recovery Under or Over	1,096
5. Restricted Net Cost - Unallowed Costs	761,297
6. Restricted Rate	5.27%
(Line 5 ÷ Line 2) x 100	
(Line 5 ÷ Line 2) x 100 7. Unrestricted Direct + Unallowed Costs	13,192,349
	, ,
7. Unrestricted Direct + Unallowed Costs	2,019,635
7. Unrestricted Direct + Unallowed Costs	2,019,635 319,873

I certify that the information contained herein conforms with the criteria in the OMB uniform administrative requirements guidance under 2 CFR 200 and education department general administrative regulations (EDGAR) 34 CFR parts 75.561 and 76.561 (b) and (c) is correct to the best of my knowledge and belief. No costs other than those incurred by this agency have been included in the indirect cost rate application. The same costs that have been treated as indirect costs have not been and will not be claimed as direct costs, and similar types of costs have been accorded consistent treatment. All expenditures detailed on the application form have been made, and records supporting them have been maintained and are available for audit.

We hereby apply for the indirect cost rates as listed above.

(Line 10 ÷ Line 7) x 100

	Board of Education.
	June 25, 2020
Date	Date Date
Superintendent or other authorized official	Craig Neuenswander, Director of School Finance

Above rates were computed by using 2018-2019 actual data from USD budget on file with the State Department of Education. Supplementary data was furnished by the local education agency.



Title & Food Service Programs

D0368 PAOLA 2020-2021

1.	Unallowed Costs	291,698
2.	Restricted Direct + Unallowed Costs	20,331,008
3.	Restricted Indirect – Unallowed Costs	895,092
4.	Restricted Recovery Under or Over	98,025
5.	Restricted Net Cost – Unallowed Costs	797,067
6.	Restricted Rate	3.92%
	(Line 5 ÷ Line 2) x 100	
7.	Unrestricted Direct + Unallowed Costs	18,117,845
8.	Unrestricted Indirect – Unallowed Costs	3,108,255
9.	Unrestricted Recovery Under or Over	377,075
10	. Unrestricted Net Cost – Unallowed Costs	2,731,180
11	. Unrestricted Rate(Line 10 ÷ Line 7) x 100	15.07%

I certify that the information contained herein conforms with the criteria in the OMB uniform administrative requirements guidance under 2 CFR 200 and education department general administrative regulations (EDGAR) 34 CFR parts 75.561 and 76.561 (b) and (c) is correct to the best of my knowledge and belief. No costs other than those incurred by this agency have been included in the indirect cost rate application. The same costs that have been treated as indirect costs have not been and will not be claimed as direct costs, and similar types of costs have been accorded consistent treatment. All expenditures detailed on the application form have been made, and records supporting them have been maintained and are available for audit.

We hereby apply for the indirect cost rates as listed above.

	Board of Education.
	June 25, 2020
Date	Date Date
Superintendent or other authorized official	Craig Neuenswander, Director of School Finance

Above rates were computed by using 2018-2019 actual data from USD budget on file with the State Department of Education. Supplementary data was furnished by the local education agency.



Title & Food Service Programs

D0369 BURRTON	2020-2021
1. Unallowed Costs	54,325
2. Restricted Direct + Unallowed Costs	2,912,169
3. Restricted Indirect – Unallowed Costs	216,693
4. Restricted Recovery Under or Over	42,810
5. Restricted Net Cost – Unallowed Costs	259,503
6. Restricted Rate	8.91%
7. Unrestricted Direct + Unallowed Costs	2,624,788
8. Unrestricted Indirect – Unallowed Costs	504,074
9. Unrestricted Recovery Under or Over	15,751
10. Unrestricted Net Cost – Unallowed Costs	519,825
11. Unrestricted Rate(Line 10 ÷ Line 7) x 100	19.80%

I certify that the information contained herein conforms with the criteria in the OMB uniform administrative requirements guidance under 2 CFR 200 and education department general administrative regulations (EDGAR) 34 CFR parts 75.561 and 76.561 (b) and (c) is correct to the best of my knowledge and belief. No costs other than those incurred by this agency have been included in the indirect cost rate application. The same costs that have been treated as indirect costs have not been and will not be claimed as direct costs, and similar types of costs have been accorded consistent treatment. All expenditures detailed on the application form have been made, and records supporting them have been maintained and are available for audit.

We hereby apply for the indirect cost rates as listed above.

	Board of Education.
	June 25, 2020
Date	Date
	D. Cinj Museul
Superintendent or other authorized official	Craig Neuenswander, Director of School Finance

Above rates were computed by using 2018-2019 actual data from USD budget on file with the State Department of Education. Supplementary data was furnished by the local education agency.



Title & Food Service Programs

D0371 MONTEZUMA	2020-2021
1. Unallowed Costs	70,851
2. Restricted Direct + Unallowed Costs	3,281,562
3. Restricted Indirect – Unallowed Costs	182,996
4. Restricted Recovery Under or Over	17,103
5. Restricted Net Cost – Unallowed Costs	165,893
6. Restricted Rate	5.06%
7. Unrestricted Direct + Unallowed Costs	3,030,311
8. Unrestricted Indirect – Unallowed Costs	434,247
9. Unrestricted Recovery Under or Over	24,042
10. Unrestricted Net Cost – Unallowed Costs	410,205
11 Unrestricted Rate	13 54%

I certify that the information contained herein conforms with the criteria in the OMB uniform administrative requirements guidance under 2 CFR 200 and education department general administrative regulations (EDGAR) 34 CFR parts 75.561 and 76.561 (b) and (c) is correct to the best of my knowledge and belief. No costs other than those incurred by this agency have been included in the indirect cost rate application. The same costs that have been treated as indirect costs have not been and will not be claimed as direct costs, and similar types of costs have been accorded consistent treatment. All expenditures detailed on the application form have been made, and records supporting them have been maintained and are available for audit.

We hereby apply for the indirect cost rates as listed above.

(Line 10 ÷ Line 7) x 100

	Board of Education.
	June 25, 2020
Date	Date
	S. Cing / Kusan
Superintendent or other authorized official	Craig Neuenswander, Director of School Finance

Above rates were computed by using 2018-2019 actual data from USD budget on file with the State Department of Education. Supplementary data was furnished by the local education agency.



Title & Food Service Programs

D0372 SILVER LAKE	2020-2021
1. Unallowed Costs	118,710
2. Restricted Direct + Unallowed Costs	7,603,756
3. Restricted Indirect – Unallowed Costs	202,556
4. Restricted Recovery Under or Over	28,252
5. Restricted Net Cost – Unallowed Costs	174,304
6. Restricted Rate	2.29%
7. Unrestricted Direct + Unallowed Costs	6,850,061
8. Unrestricted Indirect – Unallowed Costs	956,251
9. Unrestricted Recovery Under or Over	159,621
 Unrestricted Recovery Under or Over	

I certify that the information contained herein conforms with the criteria in the OMB uniform administrative requirements guidance under 2 CFR 200 and education department general administrative regulations (EDGAR) 34 CFR parts 75.561 and 76.561 (b) and (c) is correct to the best of my knowledge and belief. No costs other than those incurred by this agency have been included in the indirect cost rate application. The same costs that have been treated as indirect costs have not been and will not be claimed as direct costs, and similar types of costs have been accorded consistent treatment. All expenditures detailed on the application form have been made, and records supporting them have been maintained and are available for audit.

We hereby apply for the indirect cost rates as listed above.

(Line 10 ÷ Line 7) x 100

	Board of Education.
	June 25, 2020
Date	Date
	S. Cing / Kusan
Superintendent or other authorized official	Craig Neuenswander, Director of School Finance

Above rates were computed by using 2018-2019 actual data from USD budget on file with the State Department of Education. Supplementary data was furnished by the local education agency.



Title & Food Service Programs

D0373 NEWTON	2020-2021
1. Unallowed Costs	280,552
2. Restricted Direct + Unallowed Costs	34,284,643
3. Restricted Indirect – Unallowed Costs	1,112,317
4. Restricted Recovery Under or Over	525,854
5. Restricted Net Cost – Unallowed Costs	1,638,171
6. Restricted Rate	4.78%
7. Unrestricted Direct + Unallowed Costs	30,714,338
8. Unrestricted Indirect – Unallowed Costs	4,682,622
9. Unrestricted Recovery Under or Over	676,084
10. Unrestricted Net Cost – Unallowed Costs	5,358,706
11. Unrestricted Rate	17.45%

I certify that the information contained herein conforms with the criteria in the OMB uniform administrative requirements guidance under 2 CFR 200 and education department general administrative regulations (EDGAR) 34 CFR parts 75.561 and 76.561 (b) and (c) is correct to the best of my knowledge and belief. No costs other than those incurred by this agency have been included in the indirect cost rate application. The same costs that have been treated as indirect costs have not been and will not be claimed as direct costs, and similar types of costs have been accorded consistent treatment. All expenditures detailed on the application form have been made, and records supporting them have been maintained and are available for audit.

We hereby apply for the indirect cost rates as listed above.

(Line 10 ÷ Line 7) x 100

	Board of Education.
	June 25, 2020
Date	Date
	S. Cing / Kusan
Superintendent or other authorized official	Craig Neuenswander, Director of School Finance

Above rates were computed by using 2018-2019 actual data from USD budget on file with the State Department of Education. Supplementary data was furnished by the local education agency.



Title & Food Service Programs

D03	74 SUBLETTE	2020-2021
1.	Unallowed Costs	146,549
2.	Restricted Direct + Unallowed Costs	5,959,817
3.	Restricted Indirect – Unallowed Costs	277,706
4.	Restricted Recovery Under or Over	60,716
5.	Restricted Net Cost – Unallowed Costs	338,422
6.	Restricted Rate	5.68%
7.	Unrestricted Direct + Unallowed Costs	5,316,699
8.	Unrestricted Indirect - Unallowed Costs	920,824
9.	Unrestricted Recovery Under or Over	305,772
10	. Unrestricted Net Cost – Unallowed Costs	1,226,596
11	. Unrestricted Rate	23.07%

I certify that the information contained herein conforms with the criteria in the OMB uniform administrative requirements guidance under 2 CFR 200 and education department general administrative regulations (EDGAR) 34 CFR parts 75.561 and 76.561 (b) and (c) is correct to the best of my knowledge and belief. No costs other than those incurred by this agency have been included in the indirect cost rate application. The same costs that have been treated as indirect costs have not been and will not be claimed as direct costs, and similar types of costs have been accorded consistent treatment. All expenditures detailed on the application form have been made, and records supporting them have been maintained and are available for audit.

We hereby apply for the indirect cost rates as listed above.

(Line 10 ÷ Line 7) x 100

	Board of Education.
	June 25, 2020
Date	Date
	S. Cing / Kusan
Superintendent or other authorized official	Craig Neuenswander, Director of School Finance

Above rates were computed by using 2018-2019 actual data from USD budget on file with the State Department of Education. Supplementary data was furnished by the local education agency.




Title & Food Service Programs

03	75 CIRCLE	2020-2021
1.	Unallowed Costs	274,680
2.	Restricted Direct + Unallowed Costs	17,651,915
3.	Restricted Indirect - Unallowed Costs	638,437
4.	Restricted Recovery Under or Over	353,376
5.	Restricted Net Cost - Unallowed Costs	991,813
6.	Restricted Rate	5.62%
7.	Unrestricted Direct + Unallowed Costs	15,525,869
8.	Unrestricted Indirect – Unallowed Costs	2,764,483
9.	Unrestricted Recovery Under or Over	1,522,810
10). Unrestricted Net Cost – Unallowed Costs	4,287,293
11	. Unrestricted Rate	27.61%

I certify that the information contained herein conforms with the criteria in the OMB uniform administrative requirements guidance under 2 CFR 200 and education department general administrative regulations (EDGAR) 34 CFR parts 75.561 and 76.561 (b) and (c) is correct to the best of my knowledge and belief. No costs other than those incurred by this agency have been included in the indirect cost rate application. The same costs that have been treated as indirect costs have not been and will not be claimed as direct costs, and similar types of costs have been accorded consistent treatment. All expenditures detailed on the application form have been made, and records supporting them have been maintained and are available for audit.

We hereby apply for the indirect cost rates as listed above.



Above rates were computed by using 2018-2019 actual data from USD budget on file with the State Department of Education. Supplementary data was furnished by the local education agency.



Title & Food Service Programs

03	76 STERLING	2020-2021
1.	Unallowed Costs	108,104
2.	Restricted Direct + Unallowed Costs	5,863,650
3.	Restricted Indirect – Unallowed Costs	246,625
4.	Restricted Recovery Under or Over	88,676
5.	Restricted Net Cost – Unallowed Costs	335,301
6.	Restricted Rate(Line 5 ÷ Line 2) x 100	5.72%
7.	Unrestricted Direct + Unallowed Costs	5,315,964
8.	Unrestricted Indirect - Unallowed Costs	794,311
9.	Unrestricted Recovery Under or Over	213,137
10	. Unrestricted Net Cost – Unallowed Costs	1,007,448
11	. Unrestricted Rate (Line 10 ÷ Line 7) x 100	18.95%

I certify that the information contained herein conforms with the criteria in the OMB uniform administrative requirements guidance under 2 CFR 200 and education department general administrative regulations (EDGAR) 34 CFR parts 75.561 and 76.561 (b) and (c) is correct to the best of my knowledge and belief. No costs other than those incurred by this agency have been included in the indirect cost rate application. The same costs that have been treated as indirect costs have not been and will not be claimed as direct costs, and similar types of costs have been accorded consistent treatment. All expenditures detailed on the application form have been made, and records supporting them have been maintained and are available for audit.

We hereby apply for the indirect cost rates as listed above.

	Board of Education.
	June 25, 2020
Date	Date
	S. Cing / Kusan
Superintendent or other authorized official	Craig Neuenswander, Director of School Finance

Above rates were computed by using 2018-2019 actual data from USD budget on file with the State Department of Education. Supplementary data was furnished by the local education agency.



Title & Food Service Programs

D0377	ATCHISC	$)$ N(\bigcirc	COMM	SCHOOLS

2020-2021

1.	Unallowed Costs	117,364
2.	Restricted Direct + Unallowed Costs	6,723,367
3.	Restricted Indirect – Unallowed Costs	205,195
4.	Restricted Recovery Under or Over	42,004
5.	Restricted Net Cost - Unallowed Costs	163,191
6.	Restricted Rate	2.43%
	(Line 5 ÷ Line 2) x 100	
7.	Unrestricted Direct + Unallowed Costs	6,008,549
8.	Unrestricted Indirect - Unallowed Costs	920,013
9.	Unrestricted Recovery Under or Over	37,320
10	. Unrestricted Net Cost – Unallowed Costs	957,333
11	. Unrestricted Rate	15.93%

I certify that the information contained herein conforms with the criteria in the OMB uniform administrative requirements guidance under 2 CFR 200 and education department general administrative regulations (EDGAR) 34 CFR parts 75.561 and 76.561 (b) and (c) is correct to the best of my knowledge and belief. No costs other than those incurred by this agency have been included in the indirect cost rate application. The same costs that have been treated as indirect costs have not been and will not be claimed as direct costs, and similar types of costs have been accorded consistent treatment. All expenditures detailed on the application form have been made, and records supporting them have been maintained and are available for audit.

We hereby apply for the indirect cost rates as listed above.

	Board of Education.
	June 25, 2020
Date	Date /
	D. Cin Museul
Superintendent or other authorized official	Craig Neuenswander, Director of School Finance

Above rates were computed by using 2018-2019 actual data from USD budget on file with the State Department of Education. Supplementary data was furnished by the local education agency.



Title & Food Service Programs

D0378 RILEY COUNTY	2020-2021
1. Unallowed Costs	125,349
2. Restricted Direct + Unallowed Costs	7,438,539
3. Restricted Indirect – Unallowed Costs	324,013
4. Restricted Recovery Under or Over	18,779
5. Restricted Net Cost – Unallowed Costs	342,792
6. Restricted Rate	4.61%
7. Unrestricted Direct + Unallowed Costs	6,842,996
8. Unrestricted Indirect – Unallowed Costs	919,556
9. Unrestricted Recovery Under or Over	7,717
10. Unrestricted Net Cost – Unallowed Costs	927,273

I certify that the information contained herein conforms with the criteria in the OMB uniform administrative requirements guidance under 2 CFR 200 and education department general administrative regulations (EDGAR) 34 CFR parts 75.561 and 76.561 (b) and (c) is correct to the best of my knowledge and belief. No costs other than those incurred by this agency have been included in the indirect cost rate application. The same costs that have been treated as indirect costs have not been and will not be claimed as direct costs, and similar types of costs have been accorded consistent treatment. All expenditures detailed on the application form have been made, and records supporting them have been maintained and are available for audit.

We hereby apply for the indirect cost rates as listed above.

(Line 10 ÷ Line 7) x 100

	Board of Education.
	June 25, 2020
Date	Date
	D. Cinj Museul
Superintendent or other authorized official	Craig Neuenswander, Director of School Finance

Above rates were computed by using 2018-2019 actual data from USD budget on file with the State Department of Education. Supplementary data was furnished by the local education agency.



Title & Food Service Programs

D0379 CLAY CENTER	2020-2021
1. Unallowed Costs	163,481
2. Restricted Direct + Unallowed Costs	13,778,161
3. Restricted Indirect – Unallowed Costs	332,648
4. Restricted Recovery Under or Over	95,188
5. Restricted Net Cost – Unallowed Costs	237,460
6. Restricted Rate	1.72%
7. Unrestricted Direct + Unallowed Costs	12,408,615
8. Unrestricted Indirect – Unallowed Costs	1,702,194
9. Unrestricted Recovery Under or Over	265,521
10. Unrestricted Net Cost – Unallowed Costs	1,967,715
11. Unrestricted Rate	15.86%

I certify that the information contained herein conforms with the criteria in the OMB uniform administrative requirements guidance under 2 CFR 200 and education department general administrative regulations (EDGAR) 34 CFR parts 75.561 and 76.561 (b) and (c) is correct to the best of my knowledge and belief. No costs other than those incurred by this agency have been included in the indirect cost rate application. The same costs that have been treated as indirect costs have not been and will not be claimed as direct costs, and similar types of costs have been accorded consistent treatment. All expenditures detailed on the application form have been made, and records supporting them have been maintained and are available for audit.

We hereby apply for the indirect cost rates as listed above.

(Line 10 ÷ Line 7) x 100

	Board of Education.
	June 25, 2020
Date	Date
	S. Cing / Kusan
Superintendent or other authorized official	Craig Neuenswander, Director of School Finance

Above rates were computed by using 2018-2019 actual data from USD budget on file with the State Department of Education. Supplementary data was furnished by the local education agency.



Title & Food Service Programs

D0380 VERMILLION	2020-2021
1. Unallowed Costs	157,545
2. Restricted Direct + Unallowed Costs	6,341,162
3. Restricted Indirect – Unallowed Costs	126,733
4. Restricted Recovery Under or Over	109,403
5. Restricted Net Cost – Unallowed Costs	17,330
6. Restricted Rate	0.27%
7. Unrestricted Direct + Unallowed Costs	5,728,955
8. Unrestricted Indirect – Unallowed Costs	738,940
9. Unrestricted Recovery Under or Over	109,769

I certify that the information contained herein conforms with the criteria in the OMB uniform administrative requirements guidance under 2 CFR 200 and education department general administrative regulations (EDGAR) 34 CFR parts 75.561 and 76.561 (b) and (c) is correct to the best of my knowledge and belief. No costs other than those incurred by this agency have been included in the indirect cost rate application. The same costs that have been treated as indirect costs have not been and will not be claimed as direct costs, and similar types of costs have been accorded consistent treatment. All expenditures detailed on the application form have been made, and records supporting them have been maintained and are available for audit.

We hereby apply for the indirect cost rates as listed above.

(Line 10 ÷ Line 7) x 100

	Accepted and approved by the Kansas State Board of Education.
	June 25, 2020
Date	Date Date
Superintendent or other authorized official	Craig Neuenswander, Director of School Finance

Above rates were computed by using 2018-2019 actual data from USD budget on file with the State Department of Education. Supplementary data was furnished by the local education agency.



Title & Food Service Programs

D0381 SPEARVILLE	2020-2021
1. Unallowed Costs	112,102
2. Restricted Direct + Unallowed Costs	3,842,500
3. Restricted Indirect – Unallowed Costs	141,848
4. Restricted Recovery Under or Over	15,280
5. Restricted Net Cost – Unallowed Costs	157,128
6. Restricted Rate	4.09%
7. Unrestricted Direct + Unallowed Costs	3,405,457
8. Unrestricted Indirect – Unallowed Costs	578,891
9. Unrestricted Recovery Under or Over	99,095
10. Unrestricted Net Cost – Unallowed Costs	479,796
11 Unrestricted Rate	14 09%

I certify that the information contained herein conforms with the criteria in the OMB uniform administrative requirements guidance under 2 CFR 200 and education department general administrative regulations (EDGAR) 34 CFR parts 75.561 and 76.561 (b) and (c) is correct to the best of my knowledge and belief. No costs other than those incurred by this agency have been included in the indirect cost rate application. The same costs that have been treated as indirect costs have not been and will not be claimed as direct costs, and similar types of costs have been accorded consistent treatment. All expenditures detailed on the application form have been made, and records supporting them have been maintained and are available for audit.

We hereby apply for the indirect cost rates as listed above.

(Line 10 ÷ Line 7) x 100

	Board of Education.
	June 25, 2020
Date	Date
	S. Cing / Kusan
Superintendent or other authorized official	Craig Neuenswander, Director of School Finance

Above rates were computed by using 2018-2019 actual data from USD budget on file with the State Department of Education. Supplementary data was furnished by the local education agency.



D0382 PRATT

INDIRECT COST RATES

Title & Food Service Programs

(Line 10 ÷ Line 7) x 100

I certify that the information contained herein conforms with the criteria in the OMB uniform administrative requirements guidance under 2 CFR 200 and education department general administrative regulations (EDGAR) 34 CFR parts 75.561 and 76.561 (b) and (c) is correct to the best of my knowledge and belief. No costs other than those incurred by this agency have been included in the indirect cost rate application. The same costs that have been treated as indirect costs have not been and will not be claimed as direct costs, and similar types of costs have been accorded consistent treatment. All expenditures detailed on the application form have been made, and records supporting them have been maintained and are available for audit.

We hereby apply for the indirect cost rates as listed above.

	Accepted and approved by the Kansas State Board of Education.
	June 25, 2020
Date	Date
	D. Cin Museul
Superintendent or other authorized official	Craig Neuenswander, Director of School Finance

Above rates were computed by using 2018-2019 actual data from USD budget on file with the State Department of Education. Supplementary data was furnished by the local education agency.

Please submit signed copy by July 31, 2020 to KSDE's School Finance team by emailing to Christie Wyckoff (cwyckoff@ksde.org).



2020-2021

Title & Food Service Programs

2020-2021

1.	Unallowed Costs	351,013
2.	Restricted Direct + Unallowed Costs	67,198,982
3.	Restricted Indirect – Unallowed Costs	2,045,602
4.	Restricted Recovery Under or Over	13
5.	Restricted Net Cost – Unallowed Costs	2,045,589
6.	Restricted Rate	3.04%
	(Line 5 ÷ Line 2) x 100	
7.	Unrestricted Direct + Unallowed Costs	61,629,966
8.	Unrestricted Indirect – Unallowed Costs	7,614,618
9.	Unrestricted Recovery Under or Over	818,945
10	. Unrestricted Net Cost – Unallowed Costs	8,433,563
11	. Unrestricted Rate(Line 10 ÷ Line 7) x 100	13.68%

I certify that the information contained herein conforms with the criteria in the OMB uniform administrative requirements guidance under 2 CFR 200 and education department general administrative regulations (EDGAR) 34 CFR parts 75.561 and 76.561 (b) and (c) is correct to the best of my knowledge and belief. No costs other than those incurred by this agency have been included in the indirect cost rate application. The same costs that have been treated as indirect costs have not been and will not be claimed as direct costs, and similar types of costs have been accorded consistent treatment. All expenditures detailed on the application form have been made, and records supporting them have been maintained and are available for audit.

We hereby apply for the indirect cost rates as listed above.

	Board of Education.
	June 25, 2020
Date	Date /
	V. Cing Numan
Superintendent or other authorized official	Craig Neuenswander, Director of School Finance

Above rates were computed by using 2018-2019 actual data from USD budget on file with the State Department of Education. Supplementary data was furnished by the local education agency.




Title & Food Service Programs

D0384 BLUE VALLEY	2020-2021
1. Unallowed Costs	86,468
2. Restricted Direct + Unallowed Costs	2,964,712
3. Restricted Indirect – Unallowed Costs	233,809
4. Restricted Recovery Under or Over	34,598
5. Restricted Net Cost – Unallowed Costs	199,211
	6 720/
6. Restricted Rate	6.72%
(Line 5 ÷ Line 2) x 100	2,667,226
(Line 5 ÷ Line 2) x 100 7. Unrestricted Direct + Unallowed Costs	2,667,226 531,295
 (Line 5 ÷ Line 2) x 100 7. Unrestricted Direct + Unallowed Costs	2,667,226 531,295 34,787

I certify that the information contained herein conforms with the criteria in the OMB uniform administrative requirements guidance under 2 CFR 200 and education department general administrative regulations (EDGAR) 34 CFR parts 75.561 and 76.561 (b) and (c) is correct to the best of my knowledge and belief. No costs other than those incurred by this agency have been included in the indirect cost rate application. The same costs that have been treated as indirect costs have not been and will not be claimed as direct costs, and similar types of costs have been accorded consistent treatment. All expenditures detailed on the application form have been made, and records supporting them have been maintained and are available for audit.

We hereby apply for the indirect cost rates as listed above.

(Line 10 ÷ Line 7) x 100



Above rates were computed by using 2018-2019 actual data from USD budget on file with the State Department of Education. Supplementary data was furnished by the local education agency.



Title & Food Service Programs

038	85 ANDOVER	2020-2021
1.	Unallowed Costs	597,708
2.	Restricted Direct + Unallowed Costs	47,953,145
3.	Restricted Indirect – Unallowed Costs	2,310,900
4.	Restricted Recovery Under or Over	362,629
5.	Restricted Net Cost – Unallowed Costs	2,673,529
6.	Restricted Rate	5.58%
7.	Unrestricted Direct + Unallowed Costs	43,281,499
8.	Unrestricted Indirect - Unallowed Costs	6,982,546
9.	Unrestricted Recovery Under or Over	817,254
10	. Unrestricted Net Cost – Unallowed Costs	7,799,800

I certify that the information contained herein conforms with the criteria in the OMB uniform administrative requirements guidance under 2 CFR 200 and education department general administrative regulations (EDGAR) 34 CFR parts 75.561 and 76.561 (b) and (c) is correct to the best of my knowledge and belief. No costs other than those incurred by this agency have been included in the indirect cost rate application. The same costs that have been treated as indirect costs have not been and will not be claimed as direct costs, and similar types of costs have been accorded consistent treatment. All expenditures detailed on the application form have been made, and records supporting them have been maintained and are available for audit.

We hereby apply for the indirect cost rates as listed above.

(Line 10 ÷ Line 7) x 100

	Board of Education.
	June 25, 2020
Date	Date Date
Superintendent or other authorized official	Craig Neuenswander, Director of School Finance

Above rates were computed by using 2018-2019 actual data from USD budget on file with the State Department of Education. Supplementary data was furnished by the local education agency.



Title & Food Service Programs

D0386 MADISON-VIRGIL	2020-2021
1. Unallowed Costs	47,515
2. Restricted Direct + Unallowed Costs	3,309,326
3. Restricted Indirect – Unallowed Costs	108,917
4. Restricted Recovery Under or Over	7,538
5. Restricted Net Cost – Unallowed Costs	101,379
6. Restricted Rate	3.06%
7. Unrestricted Direct + Unallowed Costs	2,961,798
8. Unrestricted Indirect – Unallowed Costs	456,445
9. Unrestricted Recovery Under or Over	63,886
10. Unrestricted Net Cost – Unallowed Costs	392,559
11. Unrestricted Rate	13.25%

I certify that the information contained herein conforms with the criteria in the OMB uniform administrative requirements guidance under 2 CFR 200 and education department general administrative regulations (EDGAR) 34 CFR parts 75.561 and 76.561 (b) and (c) is correct to the best of my knowledge and belief. No costs other than those incurred by this agency have been included in the indirect cost rate application. The same costs that have been treated as indirect costs have not been and will not be claimed as direct costs, and similar types of costs have been accorded consistent treatment. All expenditures detailed on the application form have been made, and records supporting them have been maintained and are available for audit.

We hereby apply for the indirect cost rates as listed above.

(Line 10 ÷ Line 7) x 100

	Board of Education.
	June 25, 2020
Date	Date
	S. Cing / Kusan
Superintendent or other authorized official	Craig Neuenswander, Director of School Finance

Above rates were computed by using 2018-2019 actual data from USD budget on file with the State Department of Education. Supplementary data was furnished by the local education agency.



Title & Food Service Programs

D0387 ALTOONA-MIDWAY

2020-2021

1.	Unallowed Costs	128,054
2.	Restricted Direct + Unallowed Costs	3,270,276
3.	Restricted Indirect – Unallowed Costs	82,581
4.	Restricted Recovery Under or Over	266,621
5.	Restricted Net Cost - Unallowed Costs	349,202
6.	Restricted Rate	0.00%
7.	Unrestricted Direct + Unallowed Costs	3,007,628
8.	Unrestricted Indirect – Unallowed Costs	180,067
9.	Unrestricted Recovery Under or Over	315,616
10	. Unrestricted Net Cost – Unallowed Costs	135,549
11	. Unrestricted Rate	0.00%

I certify that the information contained herein conforms with the criteria in the OMB uniform administrative requirements guidance under 2 CFR 200 and education department general administrative regulations (EDGAR) 34 CFR parts 75.561 and 76.561 (b) and (c) is correct to the best of my knowledge and belief. No costs other than those incurred by this agency have been included in the indirect cost rate application. The same costs that have been treated as indirect costs have not been and will not be claimed as direct costs, and similar types of costs have been accorded consistent treatment. All expenditures detailed on the application form have been made, and records supporting them have been maintained and are available for audit.

We hereby apply for the indirect cost rates as listed above.

	Board of Education.
	June 25, 2020
Date	Date
	D. Cin human
Superintendent or other authorized official	Craig Neuenswander, Director of School Finance

Above rates were computed by using 2018-2019 actual data from USD budget on file with the State Department of Education. Supplementary data was furnished by the local education agency.



Title & Food Service Programs

88 ELLIS	2020-2021
Unallowed Costs	110,820
Restricted Direct + Unallowed Costs	4,600,408
Restricted Indirect – Unallowed Costs	192,326
Restricted Recovery Under or Over	16,873
Restricted Net Cost – Unallowed Costs	175,453
Restricted Rate	3.81%
Unrestricted Direct + Unallowed Costs	4,210,567
Unrestricted Indirect – Unallowed Costs	582,167
Unrestricted Recovery Under or Over	33,556
. Unrestricted Net Cost – Unallowed Costs	548,611
. Unrestricted Rate	13.03%
	Restricted Indirect - Unallowed Costs Restricted Recovery Under or Over Restricted Net Cost - Unallowed Costs Restricted Rate (Line 5 ÷ Line 2) x 100 Unrestricted Direct + Unallowed Costs Unrestricted Indirect - Unallowed Costs Unrestricted Recovery Under or Over Unrestricted Net Cost - Unallowed Costs Unrestricted Rate

I certify that the information contained herein conforms with the criteria in the OMB uniform administrative requirements guidance under 2 CFR 200 and education department general administrative regulations (EDGAR) 34 CFR parts 75.561 and 76.561 (b) and (c) is correct to the best of my knowledge and belief. No costs other than those incurred by this agency have been included in the indirect cost rate application. The same costs that have been treated as indirect costs have not been and will not be claimed as direct costs, and similar types of costs have been accorded consistent treatment. All expenditures detailed on the application form have been made, and records supporting them have been maintained and are available for audit.

We hereby apply for the indirect cost rates as listed above.

	Board of Education.
	June 25, 2020
Date	Date Date
Superintendent or other authorized official	Craig Neuenswander, Director of School Finance

Above rates were computed by using 2018-2019 actual data from USD budget on file with the State Department of Education. Supplementary data was furnished by the local education agency.



Title & Food Service Programs

03	89 EUREKA	2020-2021
1.	Unallowed Costs	111,359
2.	Restricted Direct + Unallowed Costs	7,810,877
3.	Restricted Indirect – Unallowed Costs	357,345
4.	Restricted Recovery Under or Over	54,401
5.	Restricted Net Cost - Unallowed Costs	411,746
6.	Restricted Rate(Line 5 ÷ Line 2) x 100	5.27%
7.	Unrestricted Direct + Unallowed Costs	6,508,009
8.	Unrestricted Indirect – Unallowed Costs	1,660,213
9.	Unrestricted Recovery Under or Over	194,884
10). Unrestricted Net Cost – Unallowed Costs	1,855,097
1	I. Unrestricted Rate (Line 10 ÷ Line 7) x 100	28.50%

I certify that the information contained herein conforms with the criteria in the OMB uniform administrative requirements guidance under 2 CFR 200 and education department general administrative regulations (EDGAR) 34 CFR parts 75.561 and 76.561 (b) and (c) is correct to the best of my knowledge and belief. No costs other than those incurred by this agency have been included in the indirect cost rate application. The same costs that have been treated as indirect costs have not been and will not be claimed as direct costs, and similar types of costs have been accorded consistent treatment. All expenditures detailed on the application form have been made, and records supporting them have been maintained and are available for audit.

We hereby apply for the indirect cost rates as listed above.

	Board of Education.
	June 25, 2020
Date	Date
	S. Cing / Kusan
Superintendent or other authorized official	Craig Neuenswander, Director of School Finance

Above rates were computed by using 2018-2019 actual data from USD budget on file with the State Department of Education. Supplementary data was furnished by the local education agency.



Title & Food Service Programs

 D0390 HAMILTON
 2020-2021

 1. Unallowed Costs
 14,800

 2. Restricted Direct + Unallowed Costs
 1,202,403

 3. Restricted Indirect - Unallowed Costs
 120,209

 4. Restricted Recovery Under or Over
 832

 5. Restricted Net Cost - Unallowed Costs
 121,041

 6. Restricted Rate
 10.07%

 (Line 5 + Line 2) x 100
 1,103,815

 8. Unrestricted Direct + Unallowed Costs
 218,797

 9. Unrestricted Recovery Under or Over
 -41,287

 10. Unrestricted Net Cost - Unallowed Costs
 177,510

 11. Unrestricted Rate
 16,08%

I certify that the information contained herein conforms with the criteria in the OMB uniform administrative requirements guidance under 2 CFR 200 and education department general administrative regulations (EDGAR) 34 CFR parts 75.561 and 76.561 (b) and (c) is correct to the best of my knowledge and belief. No costs other than those incurred by this agency have been included in the indirect cost rate application. The same costs that have been treated as indirect costs have not been and will not be claimed as direct costs, and similar types of costs have been accorded consistent treatment. All expenditures detailed on the application form have been made, and records supporting them have been maintained and are available for audit.

We hereby apply for the indirect cost rates as listed above.

(Line 10 ÷ Line 7) x 100

	Accepted and approved by the Kansas State Board of Education.
	June 25, 2020
Date	Date
	D. Cin Museul
Superintendent or other authorized official	Craig Neuenswander, Director of School Finance

Above rates were computed by using 2018-2019 actual data from USD budget on file with the State Department of Education. Supplementary data was furnished by the local education agency.



Title & Food Service Programs

D0392 OSBORNE COUNTY	2020-2021
1. Unallowed Costs	45,458
2. Restricted Direct + Unallowed Costs	3,815,250
3. Restricted Indirect – Unallowed Costs	148,152
4. Restricted Recovery Under or Over	84,142
5. Restricted Net Cost – Unallowed Costs	64,010
6. Restricted Rate	1 68%
(Line 5 ÷ Line 2) x 100	1.0070
(Line 5 ÷ Line 2) x 100	3,536,296
(Line 5 ÷ Line 2) x 100 7. Unrestricted Direct + Unallowed Costs	3,536,296 427,106
 (Line 5 ÷ Line 2) x 100 7. Unrestricted Direct + Unallowed Costs	3,536,296 427,106 148,289

I certify that the information contained herein conforms with the criteria in the OMB uniform administrative requirements guidance under 2 CFR 200 and education department general administrative regulations (EDGAR) 34 CFR parts 75.561 and 76.561 (b) and (c) is correct to the best of my knowledge and belief. No costs other than those incurred by this agency have been included in the indirect cost rate application. The same costs that have been treated as indirect costs have not been and will not be claimed as direct costs, and similar types of costs have been accorded consistent treatment. All expenditures detailed on the application form have been made, and records supporting them have been maintained and are available for audit.

We hereby apply for the indirect cost rates as listed above.

(Line 10 ÷ Line 7) x 100

	Board of Education.
	June 25, 2020
Date	Date Date
Superintendent or other authorized official	Craig Neuenswander, Director of School Finance

Above rates were computed by using 2018-2019 actual data from USD budget on file with the State Department of Education. Supplementary data was furnished by the local education agency.



Title & Food Service Programs

D0393 SOLOMON	2020-2021
1. Unallowed Costs	117,852
2. Restricted Direct + Unallowed Costs	4,326,036
3. Restricted Indirect – Unallowed Costs	221,893
4. Restricted Recovery Under or Over	23,929
5. Restricted Net Cost – Unallowed Costs	197,964
6. Restricted Rate	4.58%
(Line 5 ÷ Line 2) x 100	3,863,947
(Line 5 ÷ Line 2) x 100 7. Unrestricted Direct + Unallowed Costs	3,863,947
 (Line 5 ÷ Line 2) x 100 7. Unrestricted Direct + Unallowed Costs	3,863,947 683,982 239,767

I certify that the information contained herein conforms with the criteria in the OMB uniform administrative requirements guidance under 2 CFR 200 and education department general administrative regulations (EDGAR) 34 CFR parts 75.561 and 76.561 (b) and (c) is correct to the best of my knowledge and belief. No costs other than those incurred by this agency have been included in the indirect cost rate application. The same costs that have been treated as indirect costs have not been and will not be claimed as direct costs, and similar types of costs have been accorded consistent treatment. All expenditures detailed on the application form have been made, and records supporting them have been maintained and are available for audit.

We hereby apply for the indirect cost rates as listed above.

(Line 10 ÷ Line 7) x 100

	Board of Education.
	June 25, 2020
Date	Date
	S. Cing / Kusan
Superintendent or other authorized official	Craig Neuenswander, Director of School Finance

Above rates were computed by using 2018-2019 actual data from USD budget on file with the State Department of Education. Supplementary data was furnished by the local education agency.



Title & Food Service Programs

DU301	$P \cap S F$	$\sqcup \sqcup \sqcup$	DIIRI	10	SCHOOLS	-
1/1/1/1/14	K(I)		PUDI	1 (\mathcal{M})

2020-2021

1.	Unallowed Costs	412,868
2.	Restricted Direct + Unallowed Costs	14,946,358
3.	Restricted Indirect – Unallowed Costs	319,766
4.	Restricted Recovery Under or Over	109,534
5.	Restricted Net Cost - Unallowed Costs	429,300
6.	Restricted Rate	2.87%
	(Line 5 ÷ Line 2) x 100	
7.	Unrestricted Direct + Unallowed Costs	13,456,158
8.	Unrestricted Indirect – Unallowed Costs	1,809,966
9.	Unrestricted Recovery Under or Over	21,299
10	. Unrestricted Net Cost – Unallowed Costs	1,831,265
11	. Unrestricted Rate(Line 10 ÷ Line 7) x 100	13.61%

I certify that the information contained herein conforms with the criteria in the OMB uniform administrative requirements guidance under 2 CFR 200 and education department general administrative regulations (EDGAR) 34 CFR parts 75.561 and 76.561 (b) and (c) is correct to the best of my knowledge and belief. No costs other than those incurred by this agency have been included in the indirect cost rate application. The same costs that have been treated as indirect costs have not been and will not be claimed as direct costs, and similar types of costs have been accorded consistent treatment. All expenditures detailed on the application form have been made, and records supporting them have been maintained and are available for audit.

We hereby apply for the indirect cost rates as listed above.

	Board of Education.
	June 25, 2020
Date	Date Date
Superintendent or other authorized official	Craig Neuenswander, Director of School Finance

Above rates were computed by using 2018-2019 actual data from USD budget on file with the State Department of Education. Supplementary data was furnished by the local education agency.



Title & Food Service Programs

D0395 LACROSSE	2020-2021
1. Unallowed Costs	92,105
2. Restricted Direct + Unallowed Costs	3,525,996
3. Restricted Indirect – Unallowed Costs	154,287
4. Restricted Recovery Under or Over	1,451
5. Restricted Net Cost – Unallowed Costs	152,836
6. Restricted Rate	4.33%
7. Unrestricted Direct + Unallowed Costs	3,241,848
8. Unrestricted Indirect – Unallowed Costs	438,435
9. Unrestricted Recovery Under or Over	49,198
10. Unrestricted Net Cost – Unallowed Costs	389,237
11. Unrestricted Rate	12.01%

I certify that the information contained herein conforms with the criteria in the OMB uniform administrative requirements guidance under 2 CFR 200 and education department general administrative regulations (EDGAR) 34 CFR parts 75.561 and 76.561 (b) and (c) is correct to the best of my knowledge and belief. No costs other than those incurred by this agency have been included in the indirect cost rate application. The same costs that have been treated as indirect costs have not been and will not be claimed as direct costs, and similar types of costs have been accorded consistent treatment. All expenditures detailed on the application form have been made, and records supporting them have been maintained and are available for audit.

We hereby apply for the indirect cost rates as listed above.

(Line 10 ÷ Line 7) x 100

	Board of Education.
	June 25, 2020
Date	Date
	S. Cing / Kusan
Superintendent or other authorized official	Craig Neuenswander, Director of School Finance

Above rates were computed by using 2018-2019 actual data from USD budget on file with the State Department of Education. Supplementary data was furnished by the local education agency.



Title & Food Service Programs

D0396 DOUGLASS PUBLIC SCHOOLS

2020-2021

1.	Unallowed Costs	121,881
2.	Restricted Direct + Unallowed Costs	7,900,427
3.	Restricted Indirect – Unallowed Costs	326,091
4.	Restricted Recovery Under or Over	40,391
5.	Restricted Net Cost – Unallowed Costs	366,482
6.	Restricted Rate	4.64%
	(Line 5 ÷ Line 2) x 100	
7.	Unrestricted Direct + Unallowed Costs	7,067,690
8.	Unrestricted Indirect – Unallowed Costs	1,158,828
9.	Unrestricted Recovery Under or Over	271,251
10	. Unrestricted Net Cost – Unallowed Costs	1,430,079
11	. Unrestricted Rate (Line 10 ÷ Line 7) x 100	20.23%

I certify that the information contained herein conforms with the criteria in the OMB uniform administrative requirements guidance under 2 CFR 200 and education department general administrative regulations (EDGAR) 34 CFR parts 75.561 and 76.561 (b) and (c) is correct to the best of my knowledge and belief. No costs other than those incurred by this agency have been included in the indirect cost rate application. The same costs that have been treated as indirect costs have not been and will not be claimed as direct costs, and similar types of costs have been accorded consistent treatment. All expenditures detailed on the application form have been made, and records supporting them have been maintained and are available for audit.

We hereby apply for the indirect cost rates as listed above.

	Board of Education.
	June 25, 2020
Date	Date /
	V. Cing Numan
Superintendent or other authorized official	Craig Neuenswander, Director of School Finance

Above rates were computed by using 2018-2019 actual data from USD budget on file with the State Department of Education. Supplementary data was furnished by the local education agency.




Title & Food Service Programs

003	9/CENTRE	2020-2021
1.	Unallowed Costs	60,375
2.	Restricted Direct + Unallowed Costs	3,825,200
3.	Restricted Indirect – Unallowed Costs	228,960
4.	Restricted Recovery Under or Over	6,159
5.	Restricted Net Cost - Unallowed Costs	235,119
6.	Restricted Rate	6.15%
7.	Unrestricted Direct + Unallowed Costs	3,566,612
8.	Unrestricted Indirect – Unallowed Costs	487,548
9.	Unrestricted Recovery Under or Over	22,632
10	. Unrestricted Net Cost – Unallowed Costs	510,180
11	. Unrestricted Rate	14.30%

I certify that the information contained herein conforms with the criteria in the OMB uniform administrative requirements guidance under 2 CFR 200 and education department general administrative regulations (EDGAR) 34 CFR parts 75.561 and 76.561 (b) and (c) is correct to the best of my knowledge and belief. No costs other than those incurred by this agency have been included in the indirect cost rate application. The same costs that have been treated as indirect costs have not been and will not be claimed as direct costs, and similar types of costs have been accorded consistent treatment. All expenditures detailed on the application form have been made, and records supporting them have been maintained and are available for audit.

We hereby apply for the indirect cost rates as listed above.



Above rates were computed by using 2018-2019 actual data from USD budget on file with the State Department of Education. Supplementary data was furnished by the local education agency.



Title & Food Service Programs

D0398 PEABODY-BURNS	2020-2021
1. Unallowed Costs	73,954
2. Restricted Direct + Unallowed Costs	3,543,680
Restricted Indirect – Unallowed Costs	140,792
4. Restricted Recovery Under or Over	17,488
5. Restricted Net Cost – Unallowed Costs	123,304
6. Restricted Rate	3 /18%
(Line 5 ÷ Line 2) x 100	
(Line 5 ÷ Line 2) x 100	3,209,648
(Line 5 ÷ Line 2) x 100 7. Unrestricted Direct + Unallowed Costs	3,209,648
 (Line 5 ÷ Line 2) x 100 7. Unrestricted Direct + Unallowed Costs	3,209,648 474,824 3,444

I certify that the information contained herein conforms with the criteria in the OMB uniform administrative requirements guidance under 2 CFR 200 and education department general administrative regulations (EDGAR) 34 CFR parts 75.561 and 76.561 (b) and (c) is correct to the best of my knowledge and belief. No costs other than those incurred by this agency have been included in the indirect cost rate application. The same costs that have been treated as indirect costs have not been and will not be claimed as direct costs, and similar types of costs have been accorded consistent treatment. All expenditures detailed on the application form have been made, and records supporting them have been maintained and are available for audit.

We hereby apply for the indirect cost rates as listed above.

(Line 10 ÷ Line 7) x 100

	Board of Education.
	June 25, 2020
Date	Date Date
Superintendent or other authorized official	Craig Neuenswander, Director of School Finance

Above rates were computed by using 2018-2019 actual data from USD budget on file with the State Department of Education. Supplementary data was furnished by the local education agency.



Title & Food Service Programs

039	99 PARADISE	2020-2021
1.	Unallowed Costs	28,958
2.	Restricted Direct + Unallowed Costs	1,833,421
3.	Restricted Indirect – Unallowed Costs	234,064
4.	Restricted Recovery Under or Over	121,477
5.	Restricted Net Cost – Unallowed Costs	355,541
6.	Restricted Rate	19.39%
7.	Unrestricted Direct + Unallowed Costs	1,717,765
8.	Unrestricted Indirect – Unallowed Costs	349,720
9.	Unrestricted Recovery Under or Over	173,462
10	. Unrestricted Net Cost – Unallowed Costs	523,182
11	. Unrestricted Rate (Line 10 ÷ Line 7) x 100	30.46%

I certify that the information contained herein conforms with the criteria in the OMB uniform administrative requirements guidance under 2 CFR 200 and education department general administrative regulations (EDGAR) 34 CFR parts 75.561 and 76.561 (b) and (c) is correct to the best of my knowledge and belief. No costs other than those incurred by this agency have been included in the indirect cost rate application. The same costs that have been treated as indirect costs have not been and will not be claimed as direct costs, and similar types of costs have been accorded consistent treatment. All expenditures detailed on the application form have been made, and records supporting them have been maintained and are available for audit.

We hereby apply for the indirect cost rates as listed above.

	Board of Education.
	June 25, 2020
Date	Date
	D. Cinj Museul
Superintendent or other authorized official	Craig Neuenswander, Director of School Finance

Above rates were computed by using 2018-2019 actual data from USD budget on file with the State Department of Education. Supplementary data was furnished by the local education agency.



Title & Food Service Programs

D0400 SMOKY VALLEY

2020-2021

1.	Unallowed Costs	245,993
2.	Restricted Direct + Unallowed Costs	10,362,755
3.	Restricted Indirect – Unallowed Costs	188,667
4.	Restricted Recovery Under or Over	3,496
5.	Restricted Net Cost – Unallowed Costs	192,163
6.	Restricted Rate	1.85%
	(Line 5 ÷ Line 2) x 100	
7.	Unrestricted Direct + Unallowed Costs	9,411,457
8.	Unrestricted Indirect – Unallowed Costs	1,139,965
9.	Unrestricted Recovery Under or Over	91,018
10	. Unrestricted Net Cost – Unallowed Costs	1,230,983
11	. Unrestricted Rate (Line 10 ÷ Line 7) x 100	13.08%

I certify that the information contained herein conforms with the criteria in the OMB uniform administrative requirements guidance under 2 CFR 200 and education department general administrative regulations (EDGAR) 34 CFR parts 75.561 and 76.561 (b) and (c) is correct to the best of my knowledge and belief. No costs other than those incurred by this agency have been included in the indirect cost rate application. The same costs that have been treated as indirect costs have not been and will not be claimed as direct costs, and similar types of costs have been accorded consistent treatment. All expenditures detailed on the application form have been made, and records supporting them have been maintained and are available for audit.

We hereby apply for the indirect cost rates as listed above.

	Board of Education.
	June 25, 2020
Date	Date
	S. Cing / Kusan
Superintendent or other authorized official	Craig Neuenswander, Director of School Finance

Above rates were computed by using 2018-2019 actual data from USD budget on file with the State Department of Education. Supplementary data was furnished by the local education agency.



Title & Food Service Programs

D0401 CHASE-RAYMOND	2020-2021
1. Unallowed Costs	85,575
2. Restricted Direct + Unallowed Costs	2,234,447
3. Restricted Indirect – Unallowed Costs	115,430
4. Restricted Recovery Under or Over	17,571
5. Restricted Net Cost – Unallowed Costs	97,859
6. Restricted Rate	4.38%
7. Unrestricted Direct + Unallowed Costs	1,954,743
8. Unrestricted Indirect – Unallowed Costs	395,134
9. Unrestricted Recovery Under or Over	29,788
10. Unrestricted Net Cost – Unallowed Costs	424,922
11. Unrestricted Rate	21.74%

I certify that the information contained herein conforms with the criteria in the OMB uniform administrative requirements guidance under 2 CFR 200 and education department general administrative regulations (EDGAR) 34 CFR parts 75.561 and 76.561 (b) and (c) is correct to the best of my knowledge and belief. No costs other than those incurred by this agency have been included in the indirect cost rate application. The same costs that have been treated as indirect costs have not been and will not be claimed as direct costs, and similar types of costs have been accorded consistent treatment. All expenditures detailed on the application form have been made, and records supporting them have been maintained and are available for audit.

We hereby apply for the indirect cost rates as listed above.

(Line 10 ÷ Line 7) x 100

	Board of Education.
	June 25, 2020
Date	Date
	S. Cing / Kusan
Superintendent or other authorized official	Craig Neuenswander, Director of School Finance

Above rates were computed by using 2018-2019 actual data from USD budget on file with the State Department of Education. Supplementary data was furnished by the local education agency.



Title & Food Service Programs

 D0402 AUGUSTA
 2020-2021

 1. Unallowed Costs
 253,711

 2. Restricted Direct + Unallowed Costs
 19,115,578

 3. Restricted Indirect - Unallowed Costs
 1,069,086

(Line 10 ÷ Line 7) x 100

I certify that the information contained herein conforms with the criteria in the OMB uniform administrative requirements guidance under 2 CFR 200 and education department general administrative regulations (EDGAR) 34 CFR parts 75.561 and 76.561 (b) and (c) is correct to the best of my knowledge and belief. No costs other than those incurred by this agency have been included in the indirect cost rate application. The same costs that have been treated as indirect costs have not been and will not be claimed as direct costs, and similar types of costs have been accorded consistent treatment. All expenditures detailed on the application form have been made, and records supporting them have been maintained and are available for audit.

We hereby apply for the indirect cost rates as listed above.

	Accepted and approved by the Kansas State Board of Education.
	June 25, 2020
Date	Date
	D. Cin Museul
Superintendent or other authorized official	Craig Neuenswander, Director of School Finance

Above rates were computed by using 2018-2019 actual data from USD budget on file with the State Department of Education. Supplementary data was furnished by the local education agency.



Title & Food Service Programs

D0403 OTIS-BISON	2020-2021
1. Unallowed Costs	33,130
2. Restricted Direct + Unallowed Costs	3,116,774
3. Restricted Indirect – Unallowed Costs	206,742
4. Restricted Recovery Under or Over	6,324
5. Restricted Net Cost – Unallowed Costs	200,418
6. Restricted Rate	6.43%
(Line 5 ÷ Line 2) x 100	
(Line 5 ÷ Line 2) x 100 7. Unrestricted Direct + Unallowed Costs	2,886,056
	, ,
7. Unrestricted Direct + Unallowed Costs	437,460
7. Unrestricted Direct + Unallowed Costs	437,460

I certify that the information contained herein conforms with the criteria in the OMB uniform administrative requirements guidance under 2 CFR 200 and education department general administrative regulations (EDGAR) 34 CFR parts 75.561 and 76.561 (b) and (c) is correct to the best of my knowledge and belief. No costs other than those incurred by this agency have been included in the indirect cost rate application. The same costs that have been treated as indirect costs have not been and will not be claimed as direct costs, and similar types of costs have been accorded consistent treatment. All expenditures detailed on the application form have been made, and records supporting them have been maintained and are available for audit.

We hereby apply for the indirect cost rates as listed above.

(Line 10 ÷ Line 7) x 100

	Board of Education.
	June 25, 2020
Date	Date
	D. Cinj Museul
Superintendent or other authorized official	Craig Neuenswander, Director of School Finance

Above rates were computed by using 2018-2019 actual data from USD budget on file with the State Department of Education. Supplementary data was furnished by the local education agency.



Title & Food Service Programs

D0404 RIVERTON	2020-2021
1. Unallowed Costs	122,473
2. Restricted Direct + Unallowed Costs	9,334,683
3. Restricted Indirect – Unallowed Costs	191,433
4. Restricted Recovery Under or Over	13,280
5. Restricted Net Cost – Unallowed Costs	178,153
6. Restricted Rate	1.91%
7. Unrestricted Direct + Unallowed Costs	8,355,416
8. Unrestricted Indirect – Unallowed Costs	1,170,700
9. Unrestricted Recovery Under or Over	103,018
10. Unrestricted Net Cost – Unallowed Costs	1,273,718

I certify that the information contained herein conforms with the criteria in the OMB uniform administrative requirements guidance under 2 CFR 200 and education department general administrative regulations (EDGAR) 34 CFR parts 75.561 and 76.561 (b) and (c) is correct to the best of my knowledge and belief. No costs other than those incurred by this agency have been included in the indirect cost rate application. The same costs that have been treated as indirect costs have not been and will not be claimed as direct costs, and similar types of costs have been accorded consistent treatment. All expenditures detailed on the application form have been made, and records supporting them have been maintained and are available for audit.

We hereby apply for the indirect cost rates as listed above.

(Line 10 ÷ Line 7) x 100

	Board of Education.	
	June 25, 2020	
Date	Date Date	
Superintendent or other authorized official	Craig Neuenswander, Director of School Finance	

Above rates were computed by using 2018-2019 actual data from USD budget on file with the State Department of Education. Supplementary data was furnished by the local education agency.



Title & Food Service Programs

() /	105 LYONS	2020-2021
1	. Unallowed Costs	112,344
2	. Restricted Direct + Unallowed Costs	9,867,755
3	. Restricted Indirect – Unallowed Costs	240,988
4	. Restricted Recovery Under or Over	48,384
5	. Restricted Net Cost – Unallowed Costs	192,604
6	Restricted Rate	1.95%
7	. Unrestricted Direct + Unallowed Costs	8,881,339
8	. Unrestricted Indirect – Unallowed Costs	1,227,404
9	. Unrestricted Recovery Under or Over	57,829
1	0. Unrestricted Net Cost – Unallowed Costs	1,169,575

I certify that the information contained herein conforms with the criteria in the OMB uniform administrative requirements guidance under 2 CFR 200 and education department general administrative regulations (EDGAR) 34 CFR parts 75.561 and 76.561 (b) and (c) is correct to the best of my knowledge and belief. No costs other than those incurred by this agency have been included in the indirect cost rate application. The same costs that have been treated as indirect costs have not been and will not be claimed as direct costs, and similar types of costs have been accorded consistent treatment. All expenditures detailed on the application form have been made, and records supporting them have been maintained and are available for audit.

We hereby apply for the indirect cost rates as listed above.

(Line 10 ÷ Line 7) x 100

	Board of Education.	
	June 25, 2020	
Date	Date	
	S. Cing / Kusan	
Superintendent or other authorized official	Craig Neuenswander, Director of School Finance	

Above rates were computed by using 2018-2019 actual data from USD budget on file with the State Department of Education. Supplementary data was furnished by the local education agency.



Title & Food Service Programs

D0407 RUSSELL COUNTY

2020-2021

1.	Unallowed Costs	138,703
2.	Restricted Direct + Unallowed Costs	10,333,249
3.	Restricted Indirect – Unallowed Costs	647,499
4.	Restricted Recovery Under or Over	154,410
5.	Restricted Net Cost - Unallowed Costs	801,909
6.	Restricted Rate	7.76%
7.	Unrestricted Direct + Unallowed Costs	9,095,805
8.	Unrestricted Indirect - Unallowed Costs	1,884,943
9.	Unrestricted Recovery Under or Over	444,025
10	. Unrestricted Net Cost – Unallowed Costs	2,328,968
11	. Unrestricted Rate	25.60%

I certify that the information contained herein conforms with the criteria in the OMB uniform administrative requirements guidance under 2 CFR 200 and education department general administrative regulations (EDGAR) 34 CFR parts 75.561 and 76.561 (b) and (c) is correct to the best of my knowledge and belief. No costs other than those incurred by this agency have been included in the indirect cost rate application. The same costs that have been treated as indirect costs have not been and will not be claimed as direct costs, and similar types of costs have been accorded consistent treatment. All expenditures detailed on the application form have been made, and records supporting them have been maintained and are available for audit.

We hereby apply for the indirect cost rates as listed above.

	Board of Education.	
	June 25, 2020	
Date	Date /	
	V. Cing Numan	
Superintendent or other authorized official	Craig Neuenswander, Director of School Finance	

Above rates were computed by using 2018-2019 actual data from USD budget on file with the State Department of Education. Supplementary data was furnished by the local education agency.



Title & Food Service Programs

D0408 MARION-FLORENCE	2020-2021
1. Unallowed Costs	118,161
2. Restricted Direct + Unallowed Costs	6,073,507
3. Restricted Indirect – Unallowed Costs	226,744
4. Restricted Recovery Under or Over	14,547
5. Restricted Net Cost – Unallowed Costs	212,197
6. Restricted Rate	3.49%
7. Unrestricted Direct + Unallowed Costs	5,501,363
8. Unrestricted Indirect – Unallowed Costs	798,888
9. Unrestricted Recovery Under or Over	99,955
10. Unrestricted Net Cost – Unallowed Costs	698,933

I certify that the information contained herein conforms with the criteria in the OMB uniform administrative requirements guidance under 2 CFR 200 and education department general administrative regulations (EDGAR) 34 CFR parts 75.561 and 76.561 (b) and (c) is correct to the best of my knowledge and belief. No costs other than those incurred by this agency have been included in the indirect cost rate application. The same costs that have been treated as indirect costs have not been and will not be claimed as direct costs, and similar types of costs have been accorded consistent treatment. All expenditures detailed on the application form have been made, and records supporting them have been maintained and are available for audit.

We hereby apply for the indirect cost rates as listed above.

(Line 10 ÷ Line 7) x 100

	Board of Education.	
	June 25, 2020	
Date	Date	
	D. Cinj Museul	
Superintendent or other authorized official	Craig Neuenswander, Director of School Finance	

Above rates were computed by using 2018-2019 actual data from USD budget on file with the State Department of Education. Supplementary data was furnished by the local education agency.



Title & Food Service Programs

$D \cap A \cap O$	$^{\prime}$		CCIIOOIC	
1111/1110	Λ Π Π Π Π Π Π	DIIRIII		
11114111	ATCHISON			

2020-2021

1.	Unallowed Costs	406,007
2.	Restricted Direct + Unallowed Costs	18,684,971
3.	Restricted Indirect – Unallowed Costs	161,628
4.	Restricted Recovery Under or Over	8,171
5.	Restricted Net Cost – Unallowed Costs	169,799
6.	Restricted Rate	0.91%
	(Line 5 ÷ Line 2) x 100	
7.	Unrestricted Direct + Unallowed Costs	16,974,113
8.	Unrestricted Indirect - Unallowed Costs	1,872,486
9.	Unrestricted Recovery Under or Over	115,483
10	. Unrestricted Net Cost – Unallowed Costs	1,757,003
11	. Unrestricted Rate(Line 10 ÷ Line 7) x 100	10.35%

I certify that the information contained herein conforms with the criteria in the OMB uniform administrative requirements guidance under 2 CFR 200 and education department general administrative regulations (EDGAR) 34 CFR parts 75.561 and 76.561 (b) and (c) is correct to the best of my knowledge and belief. No costs other than those incurred by this agency have been included in the indirect cost rate application. The same costs that have been treated as indirect costs have not been and will not be claimed as direct costs, and similar types of costs have been accorded consistent treatment. All expenditures detailed on the application form have been made, and records supporting them have been maintained and are available for audit.

We hereby apply for the indirect cost rates as listed above.

	Board of Education.	
	June 25, 2020	
Date	Date	
	D. Cinj Museul	
Superintendent or other authorized official	Craig Neuenswander, Director of School Finance	

Above rates were computed by using 2018-2019 actual data from USD budget on file with the State Department of Education. Supplementary data was furnished by the local education agency.



Title & Food Service Programs

D0/110	DURHAM-HII	I SRORO-	LEHIGH
DU410		_LJDUNU-	

2020-2021

1.	Unallowed Costs	108,526
2.	Restricted Direct + Unallowed Costs	7,073,810
3.	Restricted Indirect – Unallowed Costs	205,846
4.	Restricted Recovery Under or Over	40,113
5.	Restricted Net Cost – Unallowed Costs	165,733
6.	Restricted Rate	2.34%
7.	Unrestricted Direct + Unallowed Costs	6,394,354
8.	Unrestricted Indirect - Unallowed Costs	885,302
9.	Unrestricted Recovery Under or Over	55,186
10	. Unrestricted Net Cost – Unallowed Costs	830,116
11	. Unrestricted Rate	12.98%

I certify that the information contained herein conforms with the criteria in the OMB uniform administrative requirements guidance under 2 CFR 200 and education department general administrative regulations (EDGAR) 34 CFR parts 75.561 and 76.561 (b) and (c) is correct to the best of my knowledge and belief. No costs other than those incurred by this agency have been included in the indirect cost rate application. The same costs that have been treated as indirect costs have not been and will not be claimed as direct costs, and similar types of costs have been accorded consistent treatment. All expenditures detailed on the application form have been made, and records supporting them have been maintained and are available for audit.

We hereby apply for the indirect cost rates as listed above.

	Board of Education.
	June 25, 2020
Date	Date /
	D. Cin Museul
Superintendent or other authorized official	Craig Neuenswander, Director of School Finance

Above rates were computed by using 2018-2019 actual data from USD budget on file with the State Department of Education. Supplementary data was furnished by the local education agency.



Title & Food Service Programs

004	11 GOESSEL	2020-2021
1.	Unallowed Costs	57,322
2.	Restricted Direct + Unallowed Costs	3,537,016
3.	Restricted Indirect – Unallowed Costs	172,480
4.	Restricted Recovery Under or Over	29,847
5.	Restricted Net Cost – Unallowed Costs	202,327
6.	Restricted Rate	5.72%
7.	Unrestricted Direct + Unallowed Costs	3,198,255
8.	Unrestricted Indirect - Unallowed Costs	511,241
9.	Unrestricted Recovery Under or Over	67,302
10	. Unrestricted Net Cost – Unallowed Costs	578,543
11	. Unrestricted Rate(Line 10 ÷ Line 7) x 100	18.09%

I certify that the information contained herein conforms with the criteria in the OMB uniform administrative requirements guidance under 2 CFR 200 and education department general administrative regulations (EDGAR) 34 CFR parts 75.561 and 76.561 (b) and (c) is correct to the best of my knowledge and belief. No costs other than those incurred by this agency have been included in the indirect cost rate application. The same costs that have been treated as indirect costs have not been and will not be claimed as direct costs, and similar types of costs have been accorded consistent treatment. All expenditures detailed on the application form have been made, and records supporting them have been maintained and are available for audit.

We hereby apply for the indirect cost rates as listed above.

	Board of Education.
	June 25, 2020
Date	Date Date
Superintendent or other authorized official	Craig Neuenswander, Director of School Finance

Above rates were computed by using 2018-2019 actual data from USD budget on file with the State Department of Education. Supplementary data was furnished by the local education agency.



Title & Food Service Programs

D0/112	HOXIE	\bigcirc	INITY	SCHOOLS
1/1/14/1/	$I \cup I \cup I \cap I \cup I$	(() () ()) N	

2020-2021

1.	Unallowed Costs	68,869
2.	Restricted Direct + Unallowed Costs	4,405,872
3.	Restricted Indirect – Unallowed Costs	345,353
4.	Restricted Recovery Under or Over	12,854
5.	Restricted Net Cost – Unallowed Costs	358,207
6.	Restricted Rate	8.13%
	(Line 5 ÷ Line 2) x 100	
7.	Unrestricted Direct + Unallowed Costs	3,969,055
8.	Unrestricted Indirect – Unallowed Costs	782,170
9.	Unrestricted Recovery Under or Over	485,244
10	. Unrestricted Net Cost – Unallowed Costs	1,267,414
11	. Unrestricted Rate(Line 10 ÷ Line 7) x 100	31.93%

I certify that the information contained herein conforms with the criteria in the OMB uniform administrative requirements guidance under 2 CFR 200 and education department general administrative regulations (EDGAR) 34 CFR parts 75.561 and 76.561 (b) and (c) is correct to the best of my knowledge and belief. No costs other than those incurred by this agency have been included in the indirect cost rate application. The same costs that have been treated as indirect costs have not been and will not be claimed as direct costs, and similar types of costs have been accorded consistent treatment. All expenditures detailed on the application form have been made, and records supporting them have been maintained and are available for audit.

We hereby apply for the indirect cost rates as listed above.

	Board of Education.
	June 25, 2020
Date	Date /
	V. Cing Numan
Superintendent or other authorized official	Craig Neuenswander, Director of School Finance

Above rates were computed by using 2018-2019 actual data from USD budget on file with the State Department of Education. Supplementary data was furnished by the local education agency.



Title & Food Service Programs

D041	3 (1		ITE	DII	RII		$C \subset I$	\neg	\cap I	\subset
1 / () 🕂	$\supset \cup \cup$	$\neg A \cap \Box$		$P \cup I$	\Box	(71	$\neg \cup$	()	``

2020-2021

1.	Unallowed Costs	259,032
2.	Restricted Direct + Unallowed Costs	19,411,676
3.	Restricted Indirect – Unallowed Costs	432,591
4.	Restricted Recovery Under or Over	126,199
5.	Restricted Net Cost - Unallowed Costs	558,790
6.	Restricted Rate	2.88%
	(Line 5 ÷ Line 2) x 100	
7.	Unrestricted Direct + Unallowed Costs	17,565,214
8.	Unrestricted Indirect – Unallowed Costs	2,279,053
9.	Unrestricted Recovery Under or Over	1,130,141
10	. Unrestricted Net Cost – Unallowed Costs	3,409,194
11	. Unrestricted Rate (Line 10 ÷ Line 7) x 100	19.41%

I certify that the information contained herein conforms with the criteria in the OMB uniform administrative requirements guidance under 2 CFR 200 and education department general administrative regulations (EDGAR) 34 CFR parts 75.561 and 76.561 (b) and (c) is correct to the best of my knowledge and belief. No costs other than those incurred by this agency have been included in the indirect cost rate application. The same costs that have been treated as indirect costs have not been and will not be claimed as direct costs, and similar types of costs have been accorded consistent treatment. All expenditures detailed on the application form have been made, and records supporting them have been maintained and are available for audit.

We hereby apply for the indirect cost rates as listed above.

	Board of Education.
	June 25, 2020
Date	Date Date
Superintendent or other authorized official	Craig Neuenswander, Director of School Finance

Above rates were computed by using 2018-2019 actual data from USD budget on file with the State Department of Education. Supplementary data was furnished by the local education agency.



Title & Food Service Programs

D04	15 HIAWATHA	2020-2021
1.	Unallowed Costs	163,720
2.	Restricted Direct + Unallowed Costs	10,760,940
3.	Restricted Indirect – Unallowed Costs	361,007
4.	Restricted Recovery Under or Over	28,654
5.	Restricted Net Cost - Unallowed Costs	389,661
6.	Restricted Rate	3.62%
7.	Unrestricted Direct + Unallowed Costs	9,668,070
8.	Unrestricted Indirect - Unallowed Costs	1,453,877
9.	Unrestricted Recovery Under or Over	302,082
10	. Unrestricted Net Cost – Unallowed Costs	1,755,959
11	. Unrestricted Rate	18.16%

I certify that the information contained herein conforms with the criteria in the OMB uniform administrative requirements guidance under 2 CFR 200 and education department general administrative regulations (EDGAR) 34 CFR parts 75.561 and 76.561 (b) and (c) is correct to the best of my knowledge and belief. No costs other than those incurred by this agency have been included in the indirect cost rate application. The same costs that have been treated as indirect costs have not been and will not be claimed as direct costs, and similar types of costs have been accorded consistent treatment. All expenditures detailed on the application form have been made, and records supporting them have been maintained and are available for audit.

We hereby apply for the indirect cost rates as listed above.

(Line 10 ÷ Line 7) x 100

	Board of Education.
	June 25, 2020
Date	Date
	S. Cing / Kusan
Superintendent or other authorized official	Craig Neuenswander, Director of School Finance

Above rates were computed by using 2018-2019 actual data from USD budget on file with the State Department of Education. Supplementary data was furnished by the local education agency.



Title & Food Service Programs

D0416 LOUISBURG	2020-2021
1. Unallowed Costs	305,784
2. Restricted Direct + Unallowed Costs	14,779,103
3. Restricted Indirect – Unallowed Costs	564,058
4. Restricted Recovery Under or Over	52,384
5. Restricted Net Cost – Unallowed Costs	511,674
6. Restricted Rate	3.46%
7. Unrestricted Direct + Unallowed Costs	12,979,238
8. Unrestricted Indirect – Unallowed Costs	2,363,923

I certify that the information contained herein conforms with the criteria in the OMB uniform administrative requirements guidance under 2 CFR 200 and education department general administrative regulations (EDGAR) 34 CFR parts 75.561 and 76.561 (b) and (c) is correct to the best of my knowledge and belief. No costs other than those incurred by this agency have been included in the indirect cost rate application. The same costs that have been treated as indirect costs have not been and will not be claimed as direct costs, and similar types of costs have been accorded consistent treatment. All expenditures detailed on the application form have been made, and records supporting them have been maintained and are available for audit.

We hereby apply for the indirect cost rates as listed above.

(Line 10 ÷ Line 7) x 100

	Board of Education.
	June 25, 2020
Date	Date Date
Superintendent or other authorized official	Craig Neuenswander, Director of School Finance

Above rates were computed by using 2018-2019 actual data from USD budget on file with the State Department of Education. Supplementary data was furnished by the local education agency.



Title & Food Service Programs

D0417	MORRIS	COUNTY	

2020-2021

1.	Unallowed Costs	160,677
2.	Restricted Direct + Unallowed Costs	8,580,207
3.	Restricted Indirect – Unallowed Costs	372,869
4.	Restricted Recovery Under or Over	42,582
5.	Restricted Net Cost – Unallowed Costs	330,287
6.	Restricted Rate	3.85%
	(Line 5 ÷ Line 2) x 100	
7.	Unrestricted Direct + Unallowed Costs	7,847,495
8.	Unrestricted Indirect – Unallowed Costs	1,105,581
9.	Unrestricted Recovery Under or Over	3,655
10	. Unrestricted Net Cost – Unallowed Costs	1,109,236
11	. Unrestricted Rate(Line 10 ÷ Line 7) x 100	14.13%

I certify that the information contained herein conforms with the criteria in the OMB uniform administrative requirements guidance under 2 CFR 200 and education department general administrative regulations (EDGAR) 34 CFR parts 75.561 and 76.561 (b) and (c) is correct to the best of my knowledge and belief. No costs other than those incurred by this agency have been included in the indirect cost rate application. The same costs that have been treated as indirect costs have not been and will not be claimed as direct costs, and similar types of costs have been accorded consistent treatment. All expenditures detailed on the application form have been made, and records supporting them have been maintained and are available for audit.

We hereby apply for the indirect cost rates as listed above.

	Board of Education.
	June 25, 2020
Date	Date /
	D. Cinj Muse
Superintendent or other authorized official	Craig Neuenswander, Director of School Finance

Above rates were computed by using 2018-2019 actual data from USD budget on file with the State Department of Education. Supplementary data was furnished by the local education agency.




Title & Food Service Programs

D0418 MCPHERSON	2020-2021
1. Unallowed Costs	736,571
2. Restricted Direct + Unallowed Costs	26,499,928
3. Restricted Indirect – Unallowed Costs	4,265
4. Restricted Recovery Under or Over	504,499
5. Restricted Net Cost – Unallowed Costs	500,234
6. Restricted Rate (Line 5 ÷ Line 2) x 100	0.00%
7. Unrestricted Direct + Unallowed Costs	23,845,411
8. Unrestricted Indirect – Unallowed Costs	2,658,782

I certify that the information contained herein conforms with the criteria in the OMB uniform administrative requirements guidance under 2 CFR 200 and education department general administrative regulations (EDGAR) 34 CFR parts 75.561 and 76.561 (b) and (c) is correct to the best of my knowledge and belief. No costs other than those incurred by this agency have been included in the indirect cost rate application. The same costs that have been treated as indirect costs have not been and will not be claimed as direct costs, and similar types of costs have been accorded consistent treatment. All expenditures detailed on the application form have been made, and records supporting them have been maintained and are available for audit.

We hereby apply for the indirect cost rates as listed above.

(Line 10 ÷ Line 7) x 100



Above rates were computed by using 2018-2019 actual data from USD budget on file with the State Department of Education. Supplementary data was furnished by the local education agency.



Title & Food Service Programs

D0419 CANTON-GALVA	2020-2021
1. Unallowed Costs	104,210
2. Restricted Direct + Unallowed Costs	4,406,766
3. Restricted Indirect – Unallowed Costs	240,470
4. Restricted Recovery Under or Over	2,832
5. Restricted Net Cost – Unallowed Costs	243,302
6. Restricted Rate(Line 5 ÷ Line 2) x 100	5.52%
(Line 3 · Line 2) × 100	
7. Unrestricted Direct + Unallowed Costs	3,877,776
,	, ,
7. Unrestricted Direct + Unallowed Costs	769,460
7. Unrestricted Direct + Unallowed Costs	

I certify that the information contained herein conforms with the criteria in the OMB uniform administrative requirements guidance under 2 CFR 200 and education department general administrative regulations (EDGAR) 34 CFR parts 75.561 and 76.561 (b) and (c) is correct to the best of my knowledge and belief. No costs other than those incurred by this agency have been included in the indirect cost rate application. The same costs that have been treated as indirect costs have not been and will not be claimed as direct costs, and similar types of costs have been accorded consistent treatment. All expenditures detailed on the application form have been made, and records supporting them have been maintained and are available for audit.

We hereby apply for the indirect cost rates as listed above.

(Line 10 ÷ Line 7) x 100

	Board of Education.
	June 25, 2020
Date	Date
	D. Cinj Museul
Superintendent or other authorized official	Craig Neuenswander, Director of School Finance

Above rates were computed by using 2018-2019 actual data from USD budget on file with the State Department of Education. Supplementary data was furnished by the local education agency.



Title & Food Service Programs

D0420 OSAGE CITY	2020-2021
1. Unallowed Costs	109,590
2. Restricted Direct + Unallowed Costs	7,593,268
3. Restricted Indirect – Unallowed Costs	118,044
4. Restricted Recovery Under or Over	17,671
5. Restricted Net Cost – Unallowed Costs	100,373
6. Restricted Rate	1.32%
7. Unrestricted Direct + Unallowed Costs	6,933,412
 Unrestricted Direct + Unallowed Costs Unrestricted Indirect - Unallowed Costs 	, ,
	777,900
8. Unrestricted Indirect – Unallowed Costs	777,900

I certify that the information contained herein conforms with the criteria in the OMB uniform administrative requirements guidance under 2 CFR 200 and education department general administrative regulations (EDGAR) 34 CFR parts 75.561 and 76.561 (b) and (c) is correct to the best of my knowledge and belief. No costs other than those incurred by this agency have been included in the indirect cost rate application. The same costs that have been treated as indirect costs have not been and will not be claimed as direct costs, and similar types of costs have been accorded consistent treatment. All expenditures detailed on the application form have been made, and records supporting them have been maintained and are available for audit.

We hereby apply for the indirect cost rates as listed above.

(Line 10 ÷ Line 7) x 100

	Board of Education.
	June 25, 2020
Date	Date
	S. Cing / Kusan
Superintendent or other authorized official	Craig Neuenswander, Director of School Finance

Above rates were computed by using 2018-2019 actual data from USD budget on file with the State Department of Education. Supplementary data was furnished by the local education agency.



Title & Food Service Programs

042	21 LYNDON	2020-2021
1.	Unallowed Costs	99,258
2.	Restricted Direct + Unallowed Costs	4,926,105
3.	Restricted Indirect – Unallowed Costs	435,631
4.	Restricted Recovery Under or Over	150,754
5.	Restricted Net Cost - Unallowed Costs	586,385
6.	Restricted Rate	11.90%
7.	Unrestricted Direct + Unallowed Costs	4,400,008
8.	Unrestricted Indirect - Unallowed Costs	961,728
9.	Unrestricted Recovery Under or Over	429,079
10	. Unrestricted Net Cost – Unallowed Costs	1,390,807

11. Unrestricted Rate.......31.61%

I certify that the information contained herein conforms with the criteria in the OMB uniform administrative requirements guidance under 2 CFR 200 and education department general administrative regulations (EDGAR) 34 CFR parts 75.561 and 76.561 (b) and (c) is correct to the best of my knowledge and belief. No costs other than those incurred by this agency have been included in the indirect cost rate application. The same costs that have been treated as indirect costs have not been and will not be claimed as direct costs, and similar types of costs have been accorded consistent treatment. All expenditures detailed on the application form have been made, and records supporting them have been maintained and are available for audit.

We hereby apply for the indirect cost rates as listed above.

(Line 10 ÷ Line 7) x 100

	Board of Education.
	June 25, 2020
Date	Date Date
Superintendent or other authorized official	Craig Neuenswander, Director of School Finance

Above rates were computed by using 2018-2019 actual data from USD budget on file with the State Department of Education. Supplementary data was furnished by the local education agency.



Title & Food Service Programs

D0422 KIOWA COUNTY

2020-2021

1.	Unallowed Costs	79,152
2.	Restricted Direct + Unallowed Costs	4,501,141
3.	Restricted Indirect – Unallowed Costs	101,600
4.	Restricted Recovery Under or Over	30,305
5.	Restricted Net Cost - Unallowed Costs	71,295
6.	Restricted Rate	1.58%
	(Line 5 ÷ Line 2) x 100	
7.	Unrestricted Direct + Unallowed Costs	3,977,103
8.	Unrestricted Indirect – Unallowed Costs	625,638
9.	Unrestricted Recovery Under or Over	192,107
10	. Unrestricted Net Cost – Unallowed Costs	817,745
11	. Unrestricted Rate	20.56%

I certify that the information contained herein conforms with the criteria in the OMB uniform administrative requirements guidance under 2 CFR 200 and education department general administrative regulations (EDGAR) 34 CFR parts 75.561 and 76.561 (b) and (c) is correct to the best of my knowledge and belief. No costs other than those incurred by this agency have been included in the indirect cost rate application. The same costs that have been treated as indirect costs have not been and will not be claimed as direct costs, and similar types of costs have been accorded consistent treatment. All expenditures detailed on the application form have been made, and records supporting them have been maintained and are available for audit.

We hereby apply for the indirect cost rates as listed above.

	Accepted and approved by the Kansas State Board of Education.		
	June 25, 2020		
Date	Date		
	D. Cig Musel		
Superintendent or other authorized official	Craig Neuenswander, Director of School Finance		

Above rates were computed by using 2018-2019 actual data from USD budget on file with the State Department of Education. Supplementary data was furnished by the local education agency.



Title & Food Service Programs

D0423 MOUNDRIDGE	2020-2021
1. Unallowed Costs	111,699
2. Restricted Direct + Unallowed Costs	5,229,660
3. Restricted Indirect – Unallowed Costs	142,701
4. Restricted Recovery Under or Over	77,417
5. Restricted Net Cost – Unallowed Costs	65,284
6. Restricted Rate	1.25%
7. Unrestricted Direct + Unallowed Costs	4,754,991
8. Unrestricted Indirect – Unallowed Costs	617,370
9. Unrestricted Recovery Under or Over	117,879
10. Unrestricted Net Cost – Unallowed Costs	499,491

I certify that the information contained herein conforms with the criteria in the OMB uniform administrative requirements guidance under 2 CFR 200 and education department general administrative regulations (EDGAR) 34 CFR parts 75.561 and 76.561 (b) and (c) is correct to the best of my knowledge and belief. No costs other than those incurred by this agency have been included in the indirect cost rate application. The same costs that have been treated as indirect costs have not been and will not be claimed as direct costs, and similar types of costs have been accorded consistent treatment. All expenditures detailed on the application form have been made, and records supporting them have been maintained and are available for audit.

We hereby apply for the indirect cost rates as listed above.

(Line 10 ÷ Line 7) x 100

	Board of Education.
	June 25, 2020
Date	Date Date
Superintendent or other authorized official	Craig Neuenswander, Director of School Finance

Above rates were computed by using 2018-2019 actual data from USD budget on file with the State Department of Education. Supplementary data was furnished by the local education agency.



Title & Food Service Programs

 D0426 PIKE VALLEY
 2020-2021

 1. Unallowed Costs
 58,479

 2. Restricted Direct + Unallowed Costs
 3,058,511

 3. Restricted Indirect - Unallowed Costs
 147,788

 4. Restricted Recovery Under or Over
 56

 5. Restricted Net Cost - Unallowed Costs
 147,844

 6. Restricted Rate
 4.83%

 (Line 5 + Line 2) x 100
 2,807,368

 8. Unrestricted Direct + Unallowed Costs
 398,931

 9. Unrestricted Recovery Under or Over
 -11,608

 10. Unrestricted Net Cost - Unallowed Costs
 387,323

I certify that the information contained herein conforms with the criteria in the OMB uniform administrative requirements guidance under 2 CFR 200 and education department general administrative regulations (EDGAR) 34 CFR parts 75.561 and 76.561 (b) and (c) is correct to the best of my knowledge and belief. No costs other than those incurred by this agency have been included in the indirect cost rate application. The same costs that have been treated as indirect costs have not been and will not be claimed as direct costs, and similar types of costs have been accorded consistent treatment. All expenditures detailed on the application form have been made, and records supporting them have been maintained and are available for audit.

We hereby apply for the indirect cost rates as listed above.

(Line 10 ÷ Line 7) x 100

	Accepted and approved by the Kansas State Board of Education.		
	June 25, 2020		
Date	Date		
	D. Cinj Museul		
Superintendent or other authorized official	Craig Neuenswander, Director of School Finance		

Above rates were computed by using 2018-2019 actual data from USD budget on file with the State Department of Education. Supplementary data was furnished by the local education agency.



Title & Food Service Programs

D0428 GREAT BEND	2020-2021
1. Unallowed Costs	327,593
2. Restricted Direct + Unallowed Costs	29,581,386
Restricted Indirect – Unallowed Costs	939,147
4. Restricted Recovery Under or Over	248,501
5. Restricted Net Cost – Unallowed Costs	690,646
6. Restricted Rate	2.33%
(Line 5 ÷ Line 2) x 100	
7. Unrestricted Direct + Unallowed Costs	27,175,821
	, ,
7. Unrestricted Direct + Unallowed Costs	3,344,712
7. Unrestricted Direct + Unallowed Costs	3,344,712

I certify that the information contained herein conforms with the criteria in the OMB uniform administrative requirements guidance under 2 CFR 200 and education department general administrative regulations (EDGAR) 34 CFR parts 75.561 and 76.561 (b) and (c) is correct to the best of my knowledge and belief. No costs other than those incurred by this agency have been included in the indirect cost rate application. The same costs that have been treated as indirect costs have not been and will not be claimed as direct costs, and similar types of costs have been accorded consistent treatment. All expenditures detailed on the application form have been made, and records supporting them have been maintained and are available for audit.

We hereby apply for the indirect cost rates as listed above.

(Line 10 ÷ Line 7) x 100

	Board of Education.
	_ June 25, 2020
Date	Date
	J. Cuy Museul
Superintendent or other authorized official	Craig Neuenswander, Director of School Finance

Above rates were computed by using 2018-2019 actual data from USD budget on file with the State Department of Education. Supplementary data was furnished by the local education agency.



Title & Food Service Programs

D0429	TDOV	DIIDI	10	CCL	10010	-
DU429	IKUY	PUDL	. (.	$\supset \subset \Gamma$	100L3)

2020-2021

1.	Unallowed Costs	105,958
2.	Restricted Direct + Unallowed Costs	4,122,125
3.	Restricted Indirect – Unallowed Costs	99,723
4.	Restricted Recovery Under or Over	32,154
5.	Restricted Net Cost - Unallowed Costs	67,569
6.	Restricted Rate	1.64%
	(Line 5 ÷ Line 2) x 100	
7.	Unrestricted Direct + Unallowed Costs	3,601,996
8.	Unrestricted Indirect – Unallowed Costs	619,852
9.	Unrestricted Recovery Under or Over	37,407
10	. Unrestricted Net Cost – Unallowed Costs	657,259
11	. Unrestricted Rate	18.25%

I certify that the information contained herein conforms with the criteria in the OMB uniform administrative requirements guidance under 2 CFR 200 and education department general administrative regulations (EDGAR) 34 CFR parts 75.561 and 76.561 (b) and (c) is correct to the best of my knowledge and belief. No costs other than those incurred by this agency have been included in the indirect cost rate application. The same costs that have been treated as indirect costs have not been and will not be claimed as direct costs, and similar types of costs have been accorded consistent treatment. All expenditures detailed on the application form have been made, and records supporting them have been maintained and are available for audit.

We hereby apply for the indirect cost rates as listed above.

	Board of Education.
	June 25, 2020
Date	Date /
	V. Cing Numan
Superintendent or other authorized official	Craig Neuenswander, Director of School Finance

Above rates were computed by using 2018-2019 actual data from USD budget on file with the State Department of Education. Supplementary data was furnished by the local education agency.



Title & Food Service Programs

D0430 SOUTH BROWN COUNTY

2020-2021

1.	Unallowed Costs	188,799
2.	Restricted Direct + Unallowed Costs	7,596,387
3.	Restricted Indirect - Unallowed Costs	293,264
4.	Restricted Recovery Under or Over	120,996
5.	Restricted Net Cost – Unallowed Costs	172,268
6.	Restricted Rate	2.27%
	(Line 5 ÷ Line 2) x 100	
7.	Unrestricted Direct + Unallowed Costs	6,982,261
8.	Unrestricted Indirect – Unallowed Costs	907,390
9.	Unrestricted Recovery Under or Over	118,897
10	. Unrestricted Net Cost – Unallowed Costs	788,493
11	. Unrestricted Rate (Line 10 ÷ Line 7) x 100	11.29%

I certify that the information contained herein conforms with the criteria in the OMB uniform administrative requirements guidance under 2 CFR 200 and education department general administrative regulations (EDGAR) 34 CFR parts 75.561 and 76.561 (b) and (c) is correct to the best of my knowledge and belief. No costs other than those incurred by this agency have been included in the indirect cost rate application. The same costs that have been treated as indirect costs have not been and will not be claimed as direct costs, and similar types of costs have been accorded consistent treatment. All expenditures detailed on the application form have been made, and records supporting them have been maintained and are available for audit.

We hereby apply for the indirect cost rates as listed above.

	Board of Education.
	June 25, 2020
Date	Date /
	V. Cing Numan
Superintendent or other authorized official	Craig Neuenswander, Director of School Finance

Above rates were computed by using 2018-2019 actual data from USD budget on file with the State Department of Education. Supplementary data was furnished by the local education agency.



Title & Food Service Programs

D0431 HOISINGTON	2020-2021
1. Unallowed Costs	68,463
2. Restricted Direct + Unallowed Costs	8,823,553
3. Restricted Indirect – Unallowed Costs	224,073
4. Restricted Recovery Under or Over	1,457
5. Restricted Net Cost – Unallowed Costs	222,616
6. Restricted Rate	2.52%
7. Unrestricted Direct + Unallowed Costs	7,979,814
8. Unrestricted Indirect – Unallowed Costs	1,067,812
9. Unrestricted Recovery Under or Over	24,035
10. Unrestricted Net Cost – Unallowed Costs	1,043,777
11 Unrestricted Rate	13.08%

I certify that the information contained herein conforms with the criteria in the OMB uniform administrative requirements guidance under 2 CFR 200 and education department general administrative regulations (EDGAR) 34 CFR parts 75.561 and 76.561 (b) and (c) is correct to the best of my knowledge and belief. No costs other than those incurred by this agency have been included in the indirect cost rate application. The same costs that have been treated as indirect costs have not been and will not be claimed as direct costs, and similar types of costs have been accorded consistent treatment. All expenditures detailed on the application form have been made, and records supporting them have been maintained and are available for audit.

We hereby apply for the indirect cost rates as listed above.

(Line 10 ÷ Line 7) x 100

	Board of Education.
	June 25, 2020
Date	Date
	D. Cinj Museul
Superintendent or other authorized official	Craig Neuenswander, Director of School Finance

Above rates were computed by using 2018-2019 actual data from USD budget on file with the State Department of Education. Supplementary data was furnished by the local education agency.



Title & Food Service Programs

D0432 VICTORIA	2020-2021
1. Unallowed Costs	51,007
2. Restricted Direct + Unallowed Costs	3,201,846
3. Restricted Indirect – Unallowed Costs	122,652
4. Restricted Recovery Under or Over	31,358
5. Restricted Net Cost – Unallowed Costs	154,010
6. Restricted Rate	4.81%
7. Unrestricted Direct + Unallowed Costs	2,862,844
8. Unrestricted Indirect – Unallowed Costs	461,654
9. Unrestricted Recovery Under or Over	11,202
10. Unrestricted Net Cost – Unallowed Costs	472,856
11. Unrestricted Rate(Line 10 ÷ Line 7) x 100	16.52%

I certify that the information contained herein conforms with the criteria in the OMB uniform administrative requirements guidance under 2 CFR 200 and education department general administrative regulations (EDGAR) 34 CFR parts 75.561 and 76.561 (b) and (c) is correct to the best of my knowledge and belief. No costs other than those incurred by this agency have been included in the indirect cost rate application. The same costs that have been treated as indirect costs have not been and will not be claimed as direct costs, and similar types of costs have been accorded consistent treatment. All expenditures detailed on the application form have been made, and records supporting them have been maintained and are available for audit.

We hereby apply for the indirect cost rates as listed above.

	Board of Education.	
	June 25, 2020	
Date	Date Date	
Superintendent or other authorized official	Craig Neuenswander, Director of School Finance	

Above rates were computed by using 2018-2019 actual data from USD budget on file with the State Department of Education. Supplementary data was furnished by the local education agency.



Title & Food Service Programs

D0434 SANTA FE TRAIL	2020-2021
1. Unallowed Costs	126,515
2. Restricted Direct + Unallowed Costs	12,898,916
3. Restricted Indirect – Unallowed Costs	656,060
4. Restricted Recovery Under or Over	108,491
5. Restricted Net Cost – Unallowed Costs	764,551
6. Restricted Rate	5.93%
7. Unrestricted Direct + Unallowed Costs	11,742,775
8. Unrestricted Indirect – Unallowed Costs	1,812,201
9. Unrestricted Recovery Under or Over	
10. Unrestricted Net Cost – Unallowed Costs	1,889,055
11 Unrestricted Rate	16.09%

I certify that the information contained herein conforms with the criteria in the OMB uniform administrative requirements guidance under 2 CFR 200 and education department general administrative regulations (EDGAR) 34 CFR parts 75.561 and 76.561 (b) and (c) is correct to the best of my knowledge and belief. No costs other than those incurred by this agency have been included in the indirect cost rate application. The same costs that have been treated as indirect costs have not been and will not be claimed as direct costs, and similar types of costs have been accorded consistent treatment. All expenditures detailed on the application form have been made, and records supporting them have been maintained and are available for audit.

We hereby apply for the indirect cost rates as listed above.

(Line 10 ÷ Line 7) x 100

	Board of Education.	
	June 25, 2020	
Date	Date Date	
Superintendent or other authorized official	Craig Neuenswander, Director of School Finance	

Above rates were computed by using 2018-2019 actual data from USD budget on file with the State Department of Education. Supplementary data was furnished by the local education agency.



Title & Food Service Programs

004	35 ABILENE	2020-2021
1.	Unallowed Costs	243,921
2.	Restricted Direct + Unallowed Costs	15,386,765
3.	Restricted Indirect – Unallowed Costs	305,689
4.	Restricted Recovery Under or Over	30,094
5.	Restricted Net Cost - Unallowed Costs	275,595
6.	Restricted Rate(Line 5 ÷ Line 2) x 100	1.79%
7.	Unrestricted Direct + Unallowed Costs	13,960,037
8.	Unrestricted Indirect – Unallowed Costs	1,732,417
9.	Unrestricted Recovery Under or Over	91,334
10	. Unrestricted Net Cost – Unallowed Costs	1,641,083
11	. Unrestricted Rate	11.76%

I certify that the information contained herein conforms with the criteria in the OMB uniform administrative requirements guidance under 2 CFR 200 and education department general administrative regulations (EDGAR) 34 CFR parts 75.561 and 76.561 (b) and (c) is correct to the best of my knowledge and belief. No costs other than those incurred by this agency have been included in the indirect cost rate application. The same costs that have been treated as indirect costs have not been and will not be claimed as direct costs, and similar types of costs have been accorded consistent treatment. All expenditures detailed on the application form have been made, and records supporting them have been maintained and are available for audit.

We hereby apply for the indirect cost rates as listed above.

	Board of Education.		
	June 25, 2020		
Date	Date Date		
Superintendent or other authorized official	Craig Neuenswander, Director of School Finance		

Above rates were computed by using 2018-2019 actual data from USD budget on file with the State Department of Education. Supplementary data was furnished by the local education agency.



Title & Food Service Programs

D0436 CANEY VALLEY	2020-2021
1. Unallowed Costs	149,216
2. Restricted Direct + Unallowed Costs	8,404,761
3. Restricted Indirect – Unallowed Costs	505,772
4. Restricted Recovery Under or Over	36,899
5. Restricted Net Cost - Unallowed Costs	542,671
6. Restricted Rate	6.46%
(Line 5 ÷ Line 2) x 100	7,678,866
(Line 5 ÷ Line 2) x 100 7. Unrestricted Direct + Unallowed Costs	7,678,866
 (Line 5 ÷ Line 2) x 100 7. Unrestricted Direct + Unallowed Costs	7,678,866 1,231,667 49,971

I certify that the information contained herein conforms with the criteria in the OMB uniform administrative requirements guidance under 2 CFR 200 and education department general administrative regulations (EDGAR) 34 CFR parts 75.561 and 76.561 (b) and (c) is correct to the best of my knowledge and belief. No costs other than those incurred by this agency have been included in the indirect cost rate application. The same costs that have been treated as indirect costs have not been and will not be claimed as direct costs, and similar types of costs have been accorded consistent treatment. All expenditures detailed on the application form have been made, and records supporting them have been maintained and are available for audit.

We hereby apply for the indirect cost rates as listed above.

(Line 10 ÷ Line 7) x 100

	Board of Education.	
	June 25, 2020	
Date	Date	
	S. Cing / Kusan	
Superintendent or other authorized official	Craig Neuenswander, Director of School Finance	

Above rates were computed by using 2018-2019 actual data from USD budget on file with the State Department of Education. Supplementary data was furnished by the local education agency.



Title & Food Service Programs

D0437	ALIRI	IDN	$\backslash \Lambda / \Lambda \subset$	HRI	IDN
111147/	$A \cup D \cup$	JKIN	$VV \vdash V$	\Box	7 1 1 1

2020-2021

1.	Unallowed Costs	994,765
2.	Restricted Direct + Unallowed Costs	57,499,616
3.	Restricted Indirect – Unallowed Costs	1,508,854
4.	Restricted Recovery Under or Over	26,505
5.	Restricted Net Cost - Unallowed Costs	1,482,349
6.	Restricted Rate	2.58%
	(Line 5 ÷ Line 2) x 100	
7.	Unrestricted Direct + Unallowed Costs	52,708,313
8.	Unrestricted Indirect – Unallowed Costs	6,300,157
9.	Unrestricted Recovery Under or Over	239,732
10	. Unrestricted Net Cost – Unallowed Costs	6,539,889
11	. Unrestricted Rate	12.41%

I certify that the information contained herein conforms with the criteria in the OMB uniform administrative requirements guidance under 2 CFR 200 and education department general administrative regulations (EDGAR) 34 CFR parts 75.561 and 76.561 (b) and (c) is correct to the best of my knowledge and belief. No costs other than those incurred by this agency have been included in the indirect cost rate application. The same costs that have been treated as indirect costs have not been and will not be claimed as direct costs, and similar types of costs have been accorded consistent treatment. All expenditures detailed on the application form have been made, and records supporting them have been maintained and are available for audit.

We hereby apply for the indirect cost rates as listed above.

	Board of Education.	
	June 25, 2020	
Date	Date	
	S. Cing / Kusan	
Superintendent or other authorized official	Craig Neuenswander, Director of School Finance	

Above rates were computed by using 2018-2019 actual data from USD budget on file with the State Department of Education. Supplementary data was furnished by the local education agency.



Title & Food Service Programs

D0438 SKYLINE SCHOOLS	2020-2021
1. Unallowed Costs	124,554
2. Restricted Direct + Unallowed Costs	4,699,324
3. Restricted Indirect – Unallowed Costs	130,105
4. Restricted Recovery Under or Over	15,225
5. Restricted Net Cost – Unallowed Costs	145,330
6. Restricted Rate	3.09%
7. Unrestricted Direct + Unallowed Costs	4,431,302
8. Unrestricted Indirect – Unallowed Costs	398,127

I certify that the information contained herein conforms with the criteria in the OMB uniform administrative requirements guidance under 2 CFR 200 and education department general administrative regulations (EDGAR) 34 CFR parts 75.561 and 76.561 (b) and (c) is correct to the best of my knowledge and belief. No costs other than those incurred by this agency have been included in the indirect cost rate application. The same costs that have been treated as indirect costs have not been and will not be claimed as direct costs, and similar types of costs have been accorded consistent treatment. All expenditures detailed on the application form have been made, and records supporting them have been maintained and are available for audit.

We hereby apply for the indirect cost rates as listed above.

(Line 10 ÷ Line 7) x 100

	Accepted and approved by the Kansas State Board of Education.
	June 25, 2020
Date	Date Date
Superintendent or other authorized official	Craig Neuenswander, Director of School Finance

Above rates were computed by using 2018-2019 actual data from USD budget on file with the State Department of Education. Supplementary data was furnished by the local education agency.



Title & Food Service Programs

D 0 100		B B 6	66116616
170730	SEDGWICK	DITRITO	SCHOOLS
1 / (/ +) /)	1 ()1)1 1() ((/ (/)

2020-2021

1.	Unallowed Costs	125,291
2.	Restricted Direct + Unallowed Costs	5,103,817
3.	Restricted Indirect – Unallowed Costs	158,062
4.	Restricted Recovery Under or Over	15,640
5.	Restricted Net Cost - Unallowed Costs	173,702
6.	Restricted Rate	3.40%
	(Line 5 ÷ Line 2) x 100	
7.	Unrestricted Direct + Unallowed Costs	4,704,436
8.	Unrestricted Indirect – Unallowed Costs	557,443
9.	Unrestricted Recovery Under or Over	16,161
10	. Unrestricted Net Cost – Unallowed Costs	573,604
11	. Unrestricted Rate	12.19%

I certify that the information contained herein conforms with the criteria in the OMB uniform administrative requirements guidance under 2 CFR 200 and education department general administrative regulations (EDGAR) 34 CFR parts 75.561 and 76.561 (b) and (c) is correct to the best of my knowledge and belief. No costs other than those incurred by this agency have been included in the indirect cost rate application. The same costs that have been treated as indirect costs have not been and will not be claimed as direct costs, and similar types of costs have been accorded consistent treatment. All expenditures detailed on the application form have been made, and records supporting them have been maintained and are available for audit.

We hereby apply for the indirect cost rates as listed above.

	Board of Education.
	June 25, 2020
Date	Date /
	V. Cing Numan
Superintendent or other authorized official	Craig Neuenswander, Director of School Finance

Above rates were computed by using 2018-2019 actual data from USD budget on file with the State Department of Education. Supplementary data was furnished by the local education agency.



Title & Food Service Programs

004	40 HALSTEAD	2020-2021
1.	Unallowed Costs	138,123
2.	Restricted Direct + Unallowed Costs	8,021,053
3.	Restricted Indirect – Unallowed Costs	205,080
4.	Restricted Recovery Under or Over	58,507
5.	Restricted Net Cost - Unallowed Costs	263,587
6.	Restricted Rate	3.29%
7.	Unrestricted Direct + Unallowed Costs	6,992,483
8.	Unrestricted Indirect – Unallowed Costs	1,233,650
9.	Unrestricted Recovery Under or Over	139,651
10	. Unrestricted Net Cost – Unallowed Costs	1,093,999
11	. Unrestricted Rate	15.65%

I certify that the information contained herein conforms with the criteria in the OMB uniform administrative requirements guidance under 2 CFR 200 and education department general administrative regulations (EDGAR) 34 CFR parts 75.561 and 76.561 (b) and (c) is correct to the best of my knowledge and belief. No costs other than those incurred by this agency have been included in the indirect cost rate application. The same costs that have been treated as indirect costs have not been and will not be claimed as direct costs, and similar types of costs have been accorded consistent treatment. All expenditures detailed on the application form have been made, and records supporting them have been maintained and are available for audit.

We hereby apply for the indirect cost rates as listed above.

(Line 10 ÷ Line 7) x 100

	Board of Education.
	June 25, 2020
Date	Date Date
Superintendent or other authorized official	Craig Neuenswander, Director of School Finance

Above rates were computed by using 2018-2019 actual data from USD budget on file with the State Department of Education. Supplementary data was furnished by the local education agency.



Title & Food Service Programs

D0443 DODGE CITY

2020-2021

1.	Unallowed Costs	387,897
2.	Restricted Direct + Unallowed Costs	71,541,082
3.	Restricted Indirect – Unallowed Costs	4,636,360
4.	Restricted Recovery Under or Over	1,769,042
5.	Restricted Net Cost - Unallowed Costs	6,405,402
6.	Restricted Rate	8.95%
7.	Unrestricted Direct + Unallowed Costs	62,678,995
8.	Unrestricted Indirect – Unallowed Costs	13,498,447
9.	Unrestricted Recovery Under or Over	2,755,487
10	. Unrestricted Net Cost – Unallowed Costs	16,253,934
11	. Unrestricted Rate	25.93%

I certify that the information contained herein conforms with the criteria in the OMB uniform administrative requirements guidance under 2 CFR 200 and education department general administrative regulations (EDGAR) 34 CFR parts 75.561 and 76.561 (b) and (c) is correct to the best of my knowledge and belief. No costs other than those incurred by this agency have been included in the indirect cost rate application. The same costs that have been treated as indirect costs have not been and will not be claimed as direct costs, and similar types of costs have been accorded consistent treatment. All expenditures detailed on the application form have been made, and records supporting them have been maintained and are available for audit.

We hereby apply for the indirect cost rates as listed above.

	Board of Education.
	June 25, 2020
Date	Date /
	D. Cinj Muse
Superintendent or other authorized official	Craig Neuenswander, Director of School Finance

Above rates were computed by using 2018-2019 actual data from USD budget on file with the State Department of Education. Supplementary data was furnished by the local education agency.



Title & Food Service Programs

D0444 LITTLE RIVER	2020-2021
1. Unallowed Costs	102,325
2. Restricted Direct + Unallowed Costs	3,728,494
3. Restricted Indirect – Unallowed Costs	182,742
4. Restricted Recovery Under or Over	7,283
5. Restricted Net Cost - Unallowed Costs	190,025
6. Restricted Rate	5.10%
7. Unrestricted Direct + Unallowed Costs	3,394,807
7. Unrestricted Direct + Unallowed Costs	516,429
7. Unrestricted Direct + Unallowed Costs	516,429

I certify that the information contained herein conforms with the criteria in the OMB uniform administrative requirements guidance under 2 CFR 200 and education department general administrative regulations (EDGAR) 34 CFR parts 75.561 and 76.561 (b) and (c) is correct to the best of my knowledge and belief. No costs other than those incurred by this agency have been included in the indirect cost rate application. The same costs that have been treated as indirect costs have not been and will not be claimed as direct costs, and similar types of costs have been accorded consistent treatment. All expenditures detailed on the application form have been made, and records supporting them have been maintained and are available for audit.

We hereby apply for the indirect cost rates as listed above.

(Line 10 ÷ Line 7) x 100

	Board of Education.
	June 25, 2020
Date	Date Date
Superintendent or other authorized official	Craig Neuenswander, Director of School Finance

Above rates were computed by using 2018-2019 actual data from USD budget on file with the State Department of Education. Supplementary data was furnished by the local education agency.



Title & Food Service Programs

D0445 COFFEYVILLE	2020-2021
1. Unallowed Costs	356,428
2. Restricted Direct + Unallowed Costs	19,999,406
Restricted Indirect – Unallowed Costs	350,791
4. Restricted Recovery Under or Over	95,219
5. Restricted Net Cost – Unallowed Costs	446,010
6. Restricted Rate	2 220/
6. Restricted Rate	2.23%
(Line 5 ÷ Line 2) x 100	18,187,996
(Line 5 ÷ Line 2) x 100 7. Unrestricted Direct + Unallowed Costs	18,187,996
 (Line 5 ÷ Line 2) x 100 7. Unrestricted Direct + Unallowed Costs	18,187,9962,162,201303,636

I certify that the information contained herein conforms with the criteria in the OMB uniform administrative requirements guidance under 2 CFR 200 and education department general administrative regulations (EDGAR) 34 CFR parts 75.561 and 76.561 (b) and (c) is correct to the best of my knowledge and belief. No costs other than those incurred by this agency have been included in the indirect cost rate application. The same costs that have been treated as indirect costs have not been and will not be claimed as direct costs, and similar types of costs have been accorded consistent treatment. All expenditures detailed on the application form have been made, and records supporting them have been maintained and are available for audit.

We hereby apply for the indirect cost rates as listed above.

(Line 10 ÷ Line 7) x 100

	Board of Education.
	June 25, 2020
Date	Date
	S. Cing / Kusan
Superintendent or other authorized official	Craig Neuenswander, Director of School Finance

Above rates were computed by using 2018-2019 actual data from USD budget on file with the State Department of Education. Supplementary data was furnished by the local education agency.



D0446 INDEPENDENCE

INDIRECT COST RATES

Title & Food Service Programs

1.	. Unallowed Costs	132,769
2.	Restricted Direct + Unallowed Costs	20,402,166

- 4. Restricted Recovery Under or Over.....-176,434
- (Line 5 ÷ Line 2) x 100

- (Line 10 ÷ Line 7) x 100

I certify that the information contained herein conforms with the criteria in the OMB uniform administrative requirements guidance under 2 CFR 200 and education department general administrative regulations (EDGAR) 34 CFR parts 75.561 and 76.561 (b) and (c) is correct to the best of my knowledge and belief. No costs other than those incurred by this agency have been included in the indirect cost rate application. The same costs that have been treated as indirect costs have not been and will not be claimed as direct costs, and similar types of costs have been accorded consistent treatment. All expenditures detailed on the application form have been made, and records supporting them have been maintained and are available for audit.

We hereby apply for the indirect cost rates as listed above.

	Board of Education.
	June 25, 2020
Date	Date
	D. Cinj Muse
Superintendent or other authorized official	Craig Neuenswander, Director of School Finance

Above rates were computed by using 2018-2019 actual data from USD budget on file with the State Department of Education. Supplementary data was furnished by the local education agency.

Please submit signed copy by July 31, 2020 to KSDE's School Finance team by emailing to Christie Wyckoff (cwckoff@ksde.org).



2020-2021

Title & Food Service Programs

D0447 CHERRYVALE	2020-2021
1. Unallowed Costs	148,465
2. Restricted Direct + Unallowed Costs	9,313,834
3. Restricted Indirect – Unallowed Costs	224,547
4. Restricted Recovery Under or Over	30,617
5. Restricted Net Cost – Unallowed Costs	193,930
6. Restricted Rate	2.08%
7. Unrestricted Direct + Unallowed Costs	8,456,056
8. Unrestricted Indirect – Unallowed Costs	1,082,325
9. Unrestricted Recovery Under or Over	39,052
10. Unrestricted Net Cost – Unallowed Costs	1,121,377
11. Unrestricted Rate	13.26%

I certify that the information contained herein conforms with the criteria in the OMB uniform administrative requirements guidance under 2 CFR 200 and education department general administrative regulations (EDGAR) 34 CFR parts 75.561 and 76.561 (b) and (c) is correct to the best of my knowledge and belief. No costs other than those incurred by this agency have been included in the indirect cost rate application. The same costs that have been treated as indirect costs have not been and will not be claimed as direct costs, and similar types of costs have been accorded consistent treatment. All expenditures detailed on the application form have been made, and records supporting them have been maintained and are available for audit.

We hereby apply for the indirect cost rates as listed above.

(Line 10 ÷ Line 7) x 100

	Board of Education.
	June 25, 2020
Date	Date
	S. Cing / Kusan
Superintendent or other authorized official	Craig Neuenswander, Director of School Finance

Above rates were computed by using 2018-2019 actual data from USD budget on file with the State Department of Education. Supplementary data was furnished by the local education agency.



Title & Food Service Programs

004	48 INMAN	2020-2021
1.	Unallowed Costs	109,311
2.	Restricted Direct + Unallowed Costs	4,883,577
3.	Restricted Indirect - Unallowed Costs	236,966
4.	Restricted Recovery Under or Over	56,534
5.	Restricted Net Cost - Unallowed Costs	293,500
6.	Restricted Rate	6.01%
7.	Unrestricted Direct + Unallowed Costs	4,377,153
8.	Unrestricted Indirect – Unallowed Costs	743,390
9.	Unrestricted Recovery Under or Over	4,260
10). Unrestricted Net Cost – Unallowed Costs	747,650
11	. Unrestricted Rate	17.08%

I certify that the information contained herein conforms with the criteria in the OMB uniform administrative requirements guidance under 2 CFR 200 and education department general administrative regulations (EDGAR) 34 CFR parts 75.561 and 76.561 (b) and (c) is correct to the best of my knowledge and belief. No costs other than those incurred by this agency have been included in the indirect cost rate application. The same costs that have been treated as indirect costs have not been and will not be claimed as direct costs, and similar types of costs have been accorded consistent treatment. All expenditures detailed on the application form have been made, and records supporting them have been maintained and are available for audit.

We hereby apply for the indirect cost rates as listed above.

	Board of Education.
	June 25, 2020
Date	Date Date
Superintendent or other authorized official	Craig Neuenswander, Director of School Finance

Above rates were computed by using 2018-2019 actual data from USD budget on file with the State Department of Education. Supplementary data was furnished by the local education agency.



Title & Food Service Programs

D0449 EASTON	2020-2021
1. Unallowed Costs	141,691
2. Restricted Direct + Unallowed Costs	6,998,116
3. Restricted Indirect – Unallowed Costs	209,447
4. Restricted Recovery Under or Over	7,466
5. Restricted Net Cost – Unallowed Costs	201,981
6. Restricted Rate	2.89%
7. Unrestricted Direct + Unallowed Costs	6,324,947
8. Unrestricted Indirect – Unallowed Costs	882,616
9. Unrestricted Recovery Under or Over	24,665
10. Unrestricted Net Cost – Unallowed Costs	907,281
11. Unrestricted Rate	14.34%

I certify that the information contained herein conforms with the criteria in the OMB uniform administrative requirements guidance under 2 CFR 200 and education department general administrative regulations (EDGAR) 34 CFR parts 75.561 and 76.561 (b) and (c) is correct to the best of my knowledge and belief. No costs other than those incurred by this agency have been included in the indirect cost rate application. The same costs that have been treated as indirect costs have not been and will not be claimed as direct costs, and similar types of costs have been accorded consistent treatment. All expenditures detailed on the application form have been made, and records supporting them have been maintained and are available for audit.

We hereby apply for the indirect cost rates as listed above.

(Line 10 ÷ Line 7) x 100

	Board of Education.
	June 25, 2020
Date	Date
	S. Cing / Kusan
Superintendent or other authorized official	Craig Neuenswander, Director of School Finance

Above rates were computed by using 2018-2019 actual data from USD budget on file with the State Department of Education. Supplementary data was furnished by the local education agency.



Title & Food Service Programs

D0450 SHAWNEE HEIGHTS	2020-2021
1. Unallowed Costs	819,876
2. Restricted Direct + Unallowed Costs	35,533,035
3. Restricted Indirect – Unallowed Costs	51,752
4. Restricted Recovery Under or Over	454,407
5. Restricted Net Cost – Unallowed Costs	402,655
6. Restricted Rate	0.00%
(Line 5 ÷ Line 2) x 100	
(Line 5 ÷ Line 2) x 100	32,141,690
(Line 5 ÷ Line 2) x 100 7. Unrestricted Direct + Unallowed Costs	32,141,690
 (Line 5 ÷ Line 2) x 100 7. Unrestricted Direct + Unallowed Costs	32,141,690 3,443,097 266,641

I certify that the information contained herein conforms with the criteria in the OMB uniform administrative requirements guidance under 2 CFR 200 and education department general administrative regulations (EDGAR) 34 CFR parts 75.561 and 76.561 (b) and (c) is correct to the best of my knowledge and belief. No costs other than those incurred by this agency have been included in the indirect cost rate application. The same costs that have been treated as indirect costs have not been and will not be claimed as direct costs, and similar types of costs have been accorded consistent treatment. All expenditures detailed on the application form have been made, and records supporting them have been maintained and are available for audit.

We hereby apply for the indirect cost rates as listed above.

(Line 10 ÷ Line 7) x 100

	Board of Education.
	June 25, 2020
Date	Date
	S. Cing / Kusan
Superintendent or other authorized official	Craig Neuenswander, Director of School Finance

Above rates were computed by using 2018-2019 actual data from USD budget on file with the State Department of Education. Supplementary data was furnished by the local education agency.



Title & Food Service Programs

DU452 STANTON	COUNTY
1 Unallowed Costs	

2020-2021

1.	Unallowed Costs	120,930
2.	Restricted Direct + Unallowed Costs	5,399,059
3.	Restricted Indirect – Unallowed Costs	265,029
4.	Restricted Recovery Under or Over	97,995
5.	Restricted Net Cost – Unallowed Costs	363,024
6.	Restricted Rate	6.72%
	(Line 5 ÷ Line 2) x 100	
7.	Unrestricted Direct + Unallowed Costs	4,675,233
8.	Unrestricted Indirect – Unallowed Costs	988,855
9.	Unrestricted Recovery Under or Over	51,846
10	. Unrestricted Net Cost – Unallowed Costs	1,040,701
11	. Unrestricted Rate(Line 10 ÷ Line 7) x 100	22.26%

I certify that the information contained herein conforms with the criteria in the OMB uniform administrative requirements guidance under 2 CFR 200 and education department general administrative regulations (EDGAR) 34 CFR parts 75.561 and 76.561 (b) and (c) is correct to the best of my knowledge and belief. No costs other than those incurred by this agency have been included in the indirect cost rate application. The same costs that have been treated as indirect costs have not been and will not be claimed as direct costs, and similar types of costs have been accorded consistent treatment. All expenditures detailed on the application form have been made, and records supporting them have been maintained and are available for audit.

We hereby apply for the indirect cost rates as listed above.

	Board of Education.		
	June 25, 2020		
Date	Date /		
	D. Cinj Muse		
Superintendent or other authorized official	Craig Neuenswander, Director of School Finance		

Above rates were computed by using 2018-2019 actual data from USD budget on file with the State Department of Education. Supplementary data was furnished by the local education agency.



Title & Food Service Programs

D0453 LEAVENWORTH	
1. Unallowed Costs	

2020-2021

1.	Unallowed Costs	215,402
2.	Restricted Direct + Unallowed Costs	39,004,049
3.	Restricted Indirect – Unallowed Costs	1,572,805
4.	Restricted Recovery Under or Over	241,214
5.	Restricted Net Cost – Unallowed Costs	1,814,019
6.	Restricted Rate	4.65%
7.	Unrestricted Direct + Unallowed Costs	34,077,423
8.	Unrestricted Indirect - Unallowed Costs	6,499,431
9.	Unrestricted Recovery Under or Over	559,436
10	. Unrestricted Net Cost – Unallowed Costs	5,939,995
11	. Unrestricted Rate	17.43%

I certify that the information contained herein conforms with the criteria in the OMB uniform administrative requirements guidance under 2 CFR 200 and education department general administrative regulations (EDGAR) 34 CFR parts 75.561 and 76.561 (b) and (c) is correct to the best of my knowledge and belief. No costs other than those incurred by this agency have been included in the indirect cost rate application. The same costs that have been treated as indirect costs have not been and will not be claimed as direct costs, and similar types of costs have been accorded consistent treatment. All expenditures detailed on the application form have been made, and records supporting them have been maintained and are available for audit.

We hereby apply for the indirect cost rates as listed above.

	Board of Education.		
	June 25, 2020		
Date	Date		
	D. Cinj Muse		
Superintendent or other authorized official	Craig Neuenswander, Director of School Finance		

Above rates were computed by using 2018-2019 actual data from USD budget on file with the State Department of Education. Supplementary data was furnished by the local education agency.



Title & Food Service Programs

$D \cap A = A$	DIIDI		DIIDIIC	CCIIOOI
1)()454	KURL	INGAME	PUBLIC	$\mathcal{S}(H(J(J)))$

2020-2021

1.	Unallowed Costs	77,145
2.	Restricted Direct + Unallowed Costs	3,446,648
3.	Restricted Indirect – Unallowed Costs	124,972
4.	Restricted Recovery Under or Over	1,781
5.	Restricted Net Cost – Unallowed Costs	126,753
6.	Restricted Rate	3.68%
	(Line 5 ÷ Line 2) x 100	
7.	Unrestricted Direct + Unallowed Costs	2,955,495
8.	Unrestricted Indirect – Unallowed Costs	616,125
9.	Unrestricted Recovery Under or Over	56,683
10	. Unrestricted Net Cost – Unallowed Costs	672,808
11	. Unrestricted Rate(Line 10 ÷ Line 7) x 100	22.76%

I certify that the information contained herein conforms with the criteria in the OMB uniform administrative requirements guidance under 2 CFR 200 and education department general administrative regulations (EDGAR) 34 CFR parts 75.561 and 76.561 (b) and (c) is correct to the best of my knowledge and belief. No costs other than those incurred by this agency have been included in the indirect cost rate application. The same costs that have been treated as indirect costs have not been and will not be claimed as direct costs, and similar types of costs have been accorded consistent treatment. All expenditures detailed on the application form have been made, and records supporting them have been maintained and are available for audit.

We hereby apply for the indirect cost rates as listed above.

	Board of Education.		
	June 25, 2020		
Date	Date /		
	D. Cin Museul		
Superintendent or other authorized official	Craig Neuenswander, Director of School Finance		

Above rates were computed by using 2018-2019 actual data from USD budget on file with the State Department of Education. Supplementary data was furnished by the local education agency.



Title & Food Service Programs

D0456 MARAIS DES CYGNES VALLEY

2020-2021

1.	Unallowed Costs	87,821
2.	Restricted Direct + Unallowed Costs	3,403,512
3.	Restricted Indirect – Unallowed Costs	123,921
4.	Restricted Recovery Under or Over	13,896
5.	Restricted Net Cost - Unallowed Costs	110,025
6.	Restricted Rate	3.23%
	(Line 5 ÷ Line 2) x 100	
7.	Unrestricted Direct + Unallowed Costs	3,091,272
8.	Unrestricted Indirect - Unallowed Costs	436,161
9.	Unrestricted Recovery Under or Over	111,254
10	. Unrestricted Net Cost – Unallowed Costs	324,907
11	. Unrestricted Rate (Line 10 ÷ Line 7) x 100	10.51%

I certify that the information contained herein conforms with the criteria in the OMB uniform administrative requirements guidance under 2 CFR 200 and education department general administrative regulations (EDGAR) 34 CFR parts 75.561 and 76.561 (b) and (c) is correct to the best of my knowledge and belief. No costs other than those incurred by this agency have been included in the indirect cost rate application. The same costs that have been treated as indirect costs have not been and will not be claimed as direct costs, and similar types of costs have been accorded consistent treatment. All expenditures detailed on the application form have been made, and records supporting them have been maintained and are available for audit.

We hereby apply for the indirect cost rates as listed above.

	Board of Education.		
	June 25, 2020		
Date	Date /		
	V. Cing Numan		
Superintendent or other authorized official	Craig Neuenswander, Director of School Finance		

Above rates were computed by using 2018-2019 actual data from USD budget on file with the State Department of Education. Supplementary data was furnished by the local education agency.



Title & Food Service Programs

D0457 GARDEN CITY	2020-2021
1. Unallowed Costs	536,605
2. Restricted Direct + Unallowed Costs	77,507,252
3. Restricted Indirect – Unallowed Costs	1,372,658
4. Restricted Recovery Under or Over	52,998
5. Restricted Net Cost – Unallowed Costs	1,425,656
6. Restricted Rate	1.84%
7. Unrestricted Direct + Unallowed Costs	69,927,941
8. Unrestricted Indirect – Unallowed Costs	8,951,969
9. Unrestricted Recovery Under or Over	751,781
10. Unrestricted Net Cost – Unallowed Costs	8,200,188
11. Unrestricted Rate	11.73%

I certify that the information contained herein conforms with the criteria in the OMB uniform administrative requirements guidance under 2 CFR 200 and education department general administrative regulations (EDGAR) 34 CFR parts 75.561 and 76.561 (b) and (c) is correct to the best of my knowledge and belief. No costs other than those incurred by this agency have been included in the indirect cost rate application. The same costs that have been treated as indirect costs have not been and will not be claimed as direct costs, and similar types of costs have been accorded consistent treatment. All expenditures detailed on the application form have been made, and records supporting them have been maintained and are available for audit.

We hereby apply for the indirect cost rates as listed above.

(Line 10 ÷ Line 7) x 100

	Board of Education.	
	June 25, 2020	
Date	Date Date	
Superintendent or other authorized official	Craig Neuenswander, Director of School Finance	

Above rates were computed by using 2018-2019 actual data from USD budget on file with the State Department of Education. Supplementary data was furnished by the local education agency.



Title & Food Service Programs

D0458 BASEHOR-LINWOOD	2020-2021
1. Unallowed Costs	431,235
2. Restricted Direct + Unallowed Costs	23,445,109
3. Restricted Indirect – Unallowed Costs	476,560
4. Restricted Recovery Under or Over	183,732
5. Restricted Net Cost – Unallowed Costs	292,828
6. Restricted Rate	1.25%
7. Unrestricted Direct + Unallowed Costs	21,192,755
8. Unrestricted Indirect – Unallowed Costs	2,728,914
9. Unrestricted Recovery Under or Over	470,067
10. Unrestricted Net Cost – Unallowed Costs	2,258,847

I certify that the information contained herein conforms with the criteria in the OMB uniform administrative requirements guidance under 2 CFR 200 and education department general administrative regulations (EDGAR) 34 CFR parts 75.561 and 76.561 (b) and (c) is correct to the best of my knowledge and belief. No costs other than those incurred by this agency have been included in the indirect cost rate application. The same costs that have been treated as indirect costs have not been and will not be claimed as direct costs, and similar types of costs have been accorded consistent treatment. All expenditures detailed on the application form have been made, and records supporting them have been maintained and are available for audit.

We hereby apply for the indirect cost rates as listed above.

(Line 10 ÷ Line 7) x 100

	Board of Education.	
	June 25, 2020	
Date) Date	
	D. Cinj Muse	
Superintendent or other authorized official	Craig Neuenswander, Director of School Finance	

Above rates were computed by using 2018-2019 actual data from USD budget on file with the State Department of Education. Supplementary data was furnished by the local education agency.



Title & Food Service Programs

04	59 BUCKLIN	2020-2021
1.	Unallowed Costs	51,802
2.	Restricted Direct + Unallowed Costs	2,954,971
3.	Restricted Indirect - Unallowed Costs	103,874
4.	Restricted Recovery Under or Over	49,935
5.	Restricted Net Cost - Unallowed Costs	53,939
6.	Restricted Rate	1.83%
7.	Unrestricted Direct + Unallowed Costs	2,679,272
8.	Unrestricted Indirect - Unallowed Costs	379,573
9.	Unrestricted Recovery Under or Over	8,240
10	. Unrestricted Net Cost – Unallowed Costs	387,813
11	. Unrestricted Rate (Line 10 ÷ Line 7) x 100	14.47%

I certify that the information contained herein conforms with the criteria in the OMB uniform administrative requirements guidance under 2 CFR 200 and education department general administrative regulations (EDGAR) 34 CFR parts 75.561 and 76.561 (b) and (c) is correct to the best of my knowledge and belief. No costs other than those incurred by this agency have been included in the indirect cost rate application. The same costs that have been treated as indirect costs have not been and will not be claimed as direct costs, and similar types of costs have been accorded consistent treatment. All expenditures detailed on the application form have been made, and records supporting them have been maintained and are available for audit.

We hereby apply for the indirect cost rates as listed above.

	Board of Education.	
	June 25, 2020	
Date	Date	
	S. Cing / Kusan	
Superintendent or other authorized official	Craig Neuenswander, Director of School Finance	

Above rates were computed by using 2018-2019 actual data from USD budget on file with the State Department of Education. Supplementary data was furnished by the local education agency.



Title & Food Service Programs

D0460 HESSTON	2020-2021
1. Unallowed Costs	123,566
2. Restricted Direct + Unallowed Costs	7,870,398
3. Restricted Indirect – Unallowed Costs	291,757
4. Restricted Recovery Under or Over	41,975
5. Restricted Net Cost – Unallowed Costs	333,732
6. Restricted Rate	4.24%
7. Unrestricted Direct + Unallowed Costs	6,917,126
8. Unrestricted Indirect – Unallowed Costs	1,245,029
9. Unrestricted Recovery Under or Over	71,273
10. Unrestricted Net Cost – Unallowed Costs	1,316,302
11. Unrestricted Rate	19.03%

I certify that the information contained herein conforms with the criteria in the OMB uniform administrative requirements guidance under 2 CFR 200 and education department general administrative regulations (EDGAR) 34 CFR parts 75.561 and 76.561 (b) and (c) is correct to the best of my knowledge and belief. No costs other than those incurred by this agency have been included in the indirect cost rate application. The same costs that have been treated as indirect costs have not been and will not be claimed as direct costs, and similar types of costs have been accorded consistent treatment. All expenditures detailed on the application form have been made, and records supporting them have been maintained and are available for audit.

We hereby apply for the indirect cost rates as listed above.

(Line 10 ÷ Line 7) x 100

	Board of Education.	
	June 25, 2020	
Date	Date	
	S. Cy Museum	
Superintendent or other authorized official	Craig Neuenswander, Director of School Finance	

Above rates were computed by using 2018-2019 actual data from USD budget on file with the State Department of Education. Supplementary data was furnished by the local education agency.



Title & Food Service Programs

D0461 NEODESHA	2020-2021
1. Unallowed Costs	118,541
2. Restricted Direct + Unallowed Costs	8,266,968
3. Restricted Indirect – Unallowed Costs	236,399
4. Restricted Recovery Under or Over	40,662
5. Restricted Net Cost – Unallowed Costs	277,061
6. Restricted Rate	3.35%
7. Unrestricted Direct + Unallowed Costs	7,479,861
8. Unrestricted Indirect – Unallowed Costs	1,023,506
9. Unrestricted Recovery Under or Over	164,365
10. Unrestricted Net Cost – Unallowed Costs	859,141
11 Unrestricted Rate	11 49%

I certify that the information contained herein conforms with the criteria in the OMB uniform administrative requirements guidance under 2 CFR 200 and education department general administrative regulations (EDGAR) 34 CFR parts 75.561 and 76.561 (b) and (c) is correct to the best of my knowledge and belief. No costs other than those incurred by this agency have been included in the indirect cost rate application. The same costs that have been treated as indirect costs have not been and will not be claimed as direct costs, and similar types of costs have been accorded consistent treatment. All expenditures detailed on the application form have been made, and records supporting them have been maintained and are available for audit.

We hereby apply for the indirect cost rates as listed above.

(Line 10 ÷ Line 7) x 100

	Board of Education.	
	June 25, 2020	
Date	Date Date	
Superintendent or other authorized official	Craig Neuenswander, Director of School Finance	

Above rates were computed by using 2018-2019 actual data from USD budget on file with the State Department of Education. Supplementary data was furnished by the local education agency.



Title & Food Service Programs

046	62 CENTRAL	2020-2021
1.	Unallowed Costs	95,264
2.	Restricted Direct + Unallowed Costs	4,068,250
3.	Restricted Indirect – Unallowed Costs	150,901
4.	Restricted Recovery Under or Over	5,919
5.	Restricted Net Cost – Unallowed Costs	144,982
6.	Restricted Rate	3.56%
7.	Unrestricted Direct + Unallowed Costs	3,547,922
8.	Unrestricted Indirect - Unallowed Costs	671,229
9.	Unrestricted Recovery Under or Over	15,789
10	. Unrestricted Net Cost – Unallowed Costs	655,440
11	. Unrestricted Rate (Line 10 ÷ Line 7) x 100	18.47%

I certify that the information contained herein conforms with the criteria in the OMB uniform administrative requirements guidance under 2 CFR 200 and education department general administrative regulations (EDGAR) 34 CFR parts 75.561 and 76.561 (b) and (c) is correct to the best of my knowledge and belief. No costs other than those incurred by this agency have been included in the indirect cost rate application. The same costs that have been treated as indirect costs have not been and will not be claimed as direct costs, and similar types of costs have been accorded consistent treatment. All expenditures detailed on the application form have been made, and records supporting them have been maintained and are available for audit.

We hereby apply for the indirect cost rates as listed above.

	Board of Education.	
	June 25, 2020	
Date	Date Date	
Superintendent or other authorized official	Craig Neuenswander, Director of School Finance	

Above rates were computed by using 2018-2019 actual data from USD budget on file with the State Department of Education. Supplementary data was furnished by the local education agency.



Title & Food Service Programs

004	63 UDALL	2020-2021
1.	Unallowed Costs	54,108
2.	Restricted Direct + Unallowed Costs	3,771,572
3.	Restricted Indirect – Unallowed Costs	139,773
4.	Restricted Recovery Under or Over	158,580
5.	Restricted Net Cost - Unallowed Costs	18,807
6.	Restricted Rate	0.00%
7.	Unrestricted Direct + Unallowed Costs	3,317,155
8.	Unrestricted Indirect – Unallowed Costs	594,190
9.	Unrestricted Recovery Under or Over	117,651
10	. Unrestricted Net Cost – Unallowed Costs	476,539
11	. Unrestricted Rate	14.37%

I certify that the information contained herein conforms with the criteria in the OMB uniform administrative requirements guidance under 2 CFR 200 and education department general administrative regulations (EDGAR) 34 CFR parts 75.561 and 76.561 (b) and (c) is correct to the best of my knowledge and belief. No costs other than those incurred by this agency have been included in the indirect cost rate application. The same costs that have been treated as indirect costs have not been and will not be claimed as direct costs, and similar types of costs have been accorded consistent treatment. All expenditures detailed on the application form have been made, and records supporting them have been maintained and are available for audit.

We hereby apply for the indirect cost rates as listed above.

(Line 10 ÷ Line 7) x 100

	Board of Education.	
	June 25, 2020	
Date	Date	
	S. Cing / Kusan	
Superintendent or other authorized official	Craig Neuenswander, Director of School Finance	

Above rates were computed by using 2018-2019 actual data from USD budget on file with the State Department of Education. Supplementary data was furnished by the local education agency.



Title & Food Service Programs

 D0464 TONGANOXIE
 2020-2021

 1. Unallowed Costs
 233,755

1.	Unallowed Costs	233,755
2.	Restricted Direct + Unallowed Costs	17,884,712
3.	Restricted Indirect – Unallowed Costs	654,049
4.	Restricted Recovery Under or Over	9,618
5.	Restricted Net Cost - Unallowed Costs	663,667
6.	Restricted Rate	3.71%
7.	Unrestricted Direct + Unallowed Costs	16,064,642
8.	Unrestricted Indirect – Unallowed Costs	2,474,119
9.	Unrestricted Recovery Under or Over	202,052
10	. Unrestricted Net Cost – Unallowed Costs	2,272,067
11	. Unrestricted Rate(Line 10 ÷ Line 7) x 100	14.14%

I certify that the information contained herein conforms with the criteria in the OMB uniform administrative requirements guidance under 2 CFR 200 and education department general administrative regulations (EDGAR) 34 CFR parts 75.561 and 76.561 (b) and (c) is correct to the best of my knowledge and belief. No costs other than those incurred by this agency have been included in the indirect cost rate application. The same costs that have been treated as indirect costs have not been and will not be claimed as direct costs, and similar types of costs have been accorded consistent treatment. All expenditures detailed on the application form have been made, and records supporting them have been maintained and are available for audit.

We hereby apply for the indirect cost rates as listed above.

	Board of Education.	
	June 25, 2020	
Date	Date /	
	V. Cing Numan	
Superintendent or other authorized official	Craig Neuenswander, Director of School Finance	

Above rates were computed by using 2018-2019 actual data from USD budget on file with the State Department of Education. Supplementary data was furnished by the local education agency.



Title & Food Service Programs

D0465 WINFIELD	2020-2021
1. Unallowed Costs	253,173
2. Restricted Direct + Unallowed Costs	24,680,623
3. Restricted Indirect – Unallowed Costs	612,297
4. Restricted Recovery Under or Over	164,361
5. Restricted Net Cost – Unallowed Costs	447,936
6. Restricted Rate	1.81%
7. Unrestricted Direct + Unallowed Costs	22,319,017
8. Unrestricted Indirect – Unallowed Costs	2,973,903
9. Unrestricted Recovery Under or Over	513,331
10. Unrestricted Net Cost – Unallowed Costs	2,460,572
11. Unrestricted Rate	11.02%

I certify that the information contained herein conforms with the criteria in the OMB uniform administrative requirements guidance under 2 CFR 200 and education department general administrative regulations (EDGAR) 34 CFR parts 75.561 and 76.561 (b) and (c) is correct to the best of my knowledge and belief. No costs other than those incurred by this agency have been included in the indirect cost rate application. The same costs that have been treated as indirect costs have not been and will not be claimed as direct costs, and similar types of costs have been accorded consistent treatment. All expenditures detailed on the application form have been made, and records supporting them have been maintained and are available for audit.

We hereby apply for the indirect cost rates as listed above.

(Line 10 ÷ Line 7) x 100

	Board of Education.	
	June 25, 2020	
Date	Date Date	
Superintendent or other authorized official	Craig Neuenswander, Director of School Finance	

Above rates were computed by using 2018-2019 actual data from USD budget on file with the State Department of Education. Supplementary data was furnished by the local education agency.



Title & Food Service Programs

)46	66 SCOTT COUNTY	2020-2021
1.	Unallowed Costs	129,164
2.	Restricted Direct + Unallowed Costs	10,276,200
3.	Restricted Indirect – Unallowed Costs	414,652
4.	Restricted Recovery Under or Over	87,166
5.	Restricted Net Cost - Unallowed Costs	501,818
6.	Restricted Rate	4.88%
7.	Unrestricted Direct + Unallowed Costs	8,886,413
8.	Unrestricted Indirect - Unallowed Costs	1,804,439
9.	Unrestricted Recovery Under or Over	89,270
10	. Unrestricted Net Cost – Unallowed Costs	1,893,709

11. Unrestricted Rate.......21.31%

I certify that the information contained herein conforms with the criteria in the OMB uniform administrative requirements guidance under 2 CFR 200 and education department general administrative regulations (EDGAR) 34 CFR parts 75.561 and 76.561 (b) and (c) is correct to the best of my knowledge and belief. No costs other than those incurred by this agency have been included in the indirect cost rate application. The same costs that have been treated as indirect costs have not been and will not be claimed as direct costs, and similar types of costs have been accorded consistent treatment. All expenditures detailed on the application form have been made, and records supporting them have been maintained and are available for audit.

We hereby apply for the indirect cost rates as listed above.

(Line 10 ÷ Line 7) x 100

	Board of Education.	
	June 25, 2020	
Date	Date Date	
Superintendent or other authorized official	Craig Neuenswander, Director of School Finance	

Above rates were computed by using 2018-2019 actual data from USD budget on file with the State Department of Education. Supplementary data was furnished by the local education agency.



Title & Food Service Programs

004	67 LEOTI	2020-2021
1.	Unallowed Costs	131,326
2.	Restricted Direct + Unallowed Costs	4,947,788
3.	Restricted Indirect – Unallowed Costs	223,586
4.	Restricted Recovery Under or Over	4,197
5.	Restricted Net Cost – Unallowed Costs	219,389
6.	Restricted Rate	4.43%
7.	Unrestricted Direct + Unallowed Costs	4,400,758
8.	Unrestricted Indirect - Unallowed Costs	770,616
9.	Unrestricted Recovery Under or Over	176,413
10	. Unrestricted Net Cost – Unallowed Costs	594,203
11	. Unrestricted Rate	13.50%

I certify that the information contained herein conforms with the criteria in the OMB uniform administrative requirements guidance under 2 CFR 200 and education department general administrative regulations (EDGAR) 34 CFR parts 75.561 and 76.561 (b) and (c) is correct to the best of my knowledge and belief. No costs other than those incurred by this agency have been included in the indirect cost rate application. The same costs that have been treated as indirect costs have not been and will not be claimed as direct costs, and similar types of costs have been accorded consistent treatment. All expenditures detailed on the application form have been made, and records supporting them have been maintained and are available for audit.

We hereby apply for the indirect cost rates as listed above.

	Board of Education.	
	June 25, 2020	
Date	Date Date	
Superintendent or other authorized official	Craig Neuenswander, Director of School Finance	

Above rates were computed by using 2018-2019 actual data from USD budget on file with the State Department of Education. Supplementary data was furnished by the local education agency.



Title & Food Service Programs

D0468 HEALY PUBLIC SCHOOLS

2020-2021

1.	Unallowed Costs	40,377
2.	Restricted Direct + Unallowed Costs	1,103,277
3.	Restricted Indirect – Unallowed Costs	124,003
4.	Restricted Recovery Under or Over	32,731
5.	Restricted Net Cost - Unallowed Costs	91,272
6.	Restricted Rate(Line 5 ÷ Line 2) x 100	8.27%
7.	Unrestricted Direct + Unallowed Costs	1,012,333
8.	Unrestricted Indirect – Unallowed Costs	214,947
9.	Unrestricted Recovery Under or Over	5,648
10	. Unrestricted Net Cost – Unallowed Costs	209,299
11	. Unrestricted Rate	20.67%

I certify that the information contained herein conforms with the criteria in the OMB uniform administrative requirements guidance under 2 CFR 200 and education department general administrative regulations (EDGAR) 34 CFR parts 75.561 and 76.561 (b) and (c) is correct to the best of my knowledge and belief. No costs other than those incurred by this agency have been included in the indirect cost rate application. The same costs that have been treated as indirect costs have not been and will not be claimed as direct costs, and similar types of costs have been accorded consistent treatment. All expenditures detailed on the application form have been made, and records supporting them have been maintained and are available for audit.

We hereby apply for the indirect cost rates as listed above.

	Board of Education.	
	June 25, 2020	
Date	Date	
	D. Cin humand	
Superintendent or other authorized official	Craig Neuenswander, Director of School Finance	

Above rates were computed by using 2018-2019 actual data from USD budget on file with the State Department of Education. Supplementary data was furnished by the local education agency.



Title & Food Service Programs

004	59 LANSING	2020-2021
1.	Unallowed Costs	275,834
2.	Restricted Direct + Unallowed Costs	26,547,229
3.	Restricted Indirect – Unallowed Costs	660,944
4.	Restricted Recovery Under or Over	227,996
5.	Restricted Net Cost – Unallowed Costs	432,948
6.	Restricted Rate	1.63%
7.	Unrestricted Direct + Unallowed Costs	23,648,946
8.	Unrestricted Indirect – Unallowed Costs	3,559,227
9.	Unrestricted Recovery Under or Over	1,423,266
10	Unrestricted Net Cost – Unallowed Costs	4,982,493
11	Unrestricted Rate(Line 10 ÷ Line 7) x 100	21.07%

I certify that the information contained herein conforms with the criteria in the OMB uniform administrative requirements guidance under 2 CFR 200 and education department general administrative regulations (EDGAR) 34 CFR parts 75.561 and 76.561 (b) and (c) is correct to the best of my knowledge and belief. No costs other than those incurred by this agency have been included in the indirect cost rate application. The same costs that have been treated as indirect costs have not been and will not be claimed as direct costs, and similar types of costs have been accorded consistent treatment. All expenditures detailed on the application form have been made, and records supporting them have been maintained and are available for audit.

We hereby apply for the indirect cost rates as listed above.

	Board of Education.	
	June 25, 2020	
Date	Date Date	
Superintendent or other authorized official	Craig Neuenswander, Director of School Finance	

Above rates were computed by using 2018-2019 actual data from USD budget on file with the State Department of Education. Supplementary data was furnished by the local education agency.



DO470 ARKANSAS CITV

(Line 10 ÷ Line 7) x 100

INDIRECT COST RATES

Title & Food Service Programs

DU4/U ARRANSAS CITT	2020-2021
1. Unallowed Costs	166,564
2. Restricted Direct + Unallowed Costs	30,101,858
3. Restricted Indirect – Unallowed Costs	701,973
4. Restricted Recovery Under or Over	8,901
5. Restricted Net Cost – Unallowed Costs	710,874
6. Restricted Rate	2.36%
7. Unrestricted Direct + Unallowed Costs	26,841,789

I certify that the information contained herein conforms with the criteria in the OMB uniform administrative requirements guidance under 2 CFR 200 and education department general administrative regulations (EDGAR) 34 CFR parts 75.561 and 76.561 (b) and (c) is correct to the best of my knowledge and belief. No costs other than those incurred by this agency have been included in the indirect cost rate application. The same costs that have been treated as indirect costs have not been and will not be claimed as direct costs, and similar types of costs have been accorded consistent treatment. All expenditures detailed on the application form have been made, and records supporting them have been maintained and are available for audit.

We hereby apply for the indirect cost rates as listed above.

	Board of Education.
	June 25, 2020
Date	Date
	S. Cing / Kusan
Superintendent or other authorized official	Craig Neuenswander, Director of School Finance

Above rates were computed by using 2018-2019 actual data from USD budget on file with the State Department of Education. Supplementary data was furnished by the local education agency.

Please submit signed copy by July 31, 2020 to KSDE's School Finance team by emailing to Christie Wyckoff (cwyckoff@ksde.org).



Accounted and approved by the Kansas State

2020-2021

Title & Food Service Programs

1. Unallowed Costs	,145,179
2. Restricted Direct + Unallowed Costs	230 770
3. Restricted Indirect – Unallowed Costs	. 230,770
4. Restricted Recovery Under or Over	9,557
5. Restricted Net Cost – Unallowed Costs	.240,327
6. Restricted Rate	11.20%
7. Unrestricted Direct + Unallowed Costs1	,902,461
8. Unrestricted Indirect – Unallowed Costs	.473,488
9. Unrestricted Recovery Under or Over	21,562
10. Unrestricted Net Cost – Unallowed Costs	.495,050
11. Unrestricted Rate(Line 10 ÷ Line 7) x 100	26.02%

I certify that the information contained herein conforms with the criteria in the OMB uniform administrative requirements guidance under 2 CFR 200 and education department general administrative regulations (EDGAR) 34 CFR parts 75.561 and 76.561 (b) and (c) is correct to the best of my knowledge and belief. No costs other than those incurred by this agency have been included in the indirect cost rate application. The same costs that have been treated as indirect costs have not been and will not be claimed as direct costs, and similar types of costs have been accorded consistent treatment. All expenditures detailed on the application form have been made, and records supporting them have been maintained and are available for audit.

We hereby apply for the indirect cost rates as listed above.

	Board of Education.
	June 25, 2020
Date	Date
	S. Cing / Kusan
Superintendent or other authorized official	Craig Neuenswander, Director of School Finance

Above rates were computed by using 2018-2019 actual data from USD budget on file with the State Department of Education. Supplementary data was furnished by the local education agency.



Title & Food Service Programs

D0473 CHAPMAN	2020-2021
1. Unallowed Costs	125,071
2. Restricted Direct + Unallowed Costs	11,841,277
3. Restricted Indirect – Unallowed Costs	399,319
4. Restricted Recovery Under or Over	57,784
5. Restricted Net Cost – Unallowed Costs	341,535
6. Restricted Rate	2.88%
7. Unrestricted Direct + Unallowed Costs	10,439,416
8. Unrestricted Indirect – Unallowed Costs	1,801,180
9. Unrestricted Recovery Under or Over	646,349
10. Unrestricted Net Cost – Unallowed Costs	2,447,529
11 Unrestricted Rate	23 45%

I certify that the information contained herein conforms with the criteria in the OMB uniform administrative requirements guidance under 2 CFR 200 and education department general administrative regulations (EDGAR) 34 CFR parts 75.561 and 76.561 (b) and (c) is correct to the best of my knowledge and belief. No costs other than those incurred by this agency have been included in the indirect cost rate application. The same costs that have been treated as indirect costs have not been and will not be claimed as direct costs, and similar types of costs have been accorded consistent treatment. All expenditures detailed on the application form have been made, and records supporting them have been maintained and are available for audit.

We hereby apply for the indirect cost rates as listed above.

(Line 10 ÷ Line 7) x 100

	Board of Education.
	June 25, 2020
Date	Date
	S. Cing / Kusan
Superintendent or other authorized official	Craig Neuenswander, Director of School Finance

Above rates were computed by using 2018-2019 actual data from USD budget on file with the State Department of Education. Supplementary data was furnished by the local education agency.



Title & Food Service Programs

D0474 HAVILAND	2020-2021
1. Unallowed Costs	55,851
2. Restricted Direct + Unallowed Costs	1,792,353
3. Restricted Indirect – Unallowed Costs	196,498
4. Restricted Recovery Under or Over	17,865
5. Restricted Net Cost – Unallowed Costs	178,633
6. Restricted Rate	9.97%
(Line 5 ÷ Line 2) x 100	1,608,772
(Line 5 ÷ Line 2) x 100 7. Unrestricted Direct + Unallowed Costs	1,608,772
 (Line 5 ÷ Line 2) x 100 7. Unrestricted Direct + Unallowed Costs	1,608,772 380,079 119,494

I certify that the information contained herein conforms with the criteria in the OMB uniform administrative requirements guidance under 2 CFR 200 and education department general administrative regulations (EDGAR) 34 CFR parts 75.561 and 76.561 (b) and (c) is correct to the best of my knowledge and belief. No costs other than those incurred by this agency have been included in the indirect cost rate application. The same costs that have been treated as indirect costs have not been and will not be claimed as direct costs, and similar types of costs have been accorded consistent treatment. All expenditures detailed on the application form have been made, and records supporting them have been maintained and are available for audit.

We hereby apply for the indirect cost rates as listed above.

(Line 10 ÷ Line 7) x 100

	Board of Education.
	June 25, 2020
Date	Date
	S. Cing / Kusan
Superintendent or other authorized official	Craig Neuenswander, Director of School Finance

Above rates were computed by using 2018-2019 actual data from USD budget on file with the State Department of Education. Supplementary data was furnished by the local education agency.



Title & Food Service Programs

D0175	CENDV	COLINITV	SCHOOLS
11114/7	$(\neg \vdash A \land Y)$		\mathcal{L}

2020-2021

1.	Unallowed Costs	744,005
2.	Restricted Direct + Unallowed Costs	82,533,784
3.	Restricted Indirect – Unallowed Costs	3,377,860
4.	Restricted Recovery Under or Over	278,975
5.	Restricted Net Cost – Unallowed Costs	3,656,835
6.	Restricted Rate	4.43%
	(Line 5 ÷ Line 2) x 100	
7.	Unrestricted Direct + Unallowed Costs	74,933,272
8.	Unrestricted Indirect – Unallowed Costs	10,978,372
9.	Unrestricted Recovery Under or Over	4,228,658
10	. Unrestricted Net Cost – Unallowed Costs	15,207,030
11	. Unrestricted Rate (Line 10 ÷ Line 7) x 100	20.29%

I certify that the information contained herein conforms with the criteria in the OMB uniform administrative requirements guidance under 2 CFR 200 and education department general administrative regulations (EDGAR) 34 CFR parts 75.561 and 76.561 (b) and (c) is correct to the best of my knowledge and belief. No costs other than those incurred by this agency have been included in the indirect cost rate application. The same costs that have been treated as indirect costs have not been and will not be claimed as direct costs, and similar types of costs have been accorded consistent treatment. All expenditures detailed on the application form have been made, and records supporting them have been maintained and are available for audit.

We hereby apply for the indirect cost rates as listed above.

	Board of Education.
	June 25, 2020
Date	Date
	D. Cin humand
Superintendent or other authorized official	Craig Neuenswander, Director of School Finance

Above rates were computed by using 2018-2019 actual data from USD budget on file with the State Department of Education. Supplementary data was furnished by the local education agency.



Title & Food Service Programs

D0476 COPELAND	2020-2021
1. Unallowed Costs	57,794
2. Restricted Direct + Unallowed Costs	1,605,969
3. Restricted Indirect – Unallowed Costs	195,776
4. Restricted Recovery Under or Over	11,329
5. Restricted Net Cost – Unallowed Costs	207,105
6. Restricted Rate	12.90%
7. Unrestricted Direct + Unallowed Costs	1,385,580
8. Unrestricted Indirect – Unallowed Costs	416,165
9. Unrestricted Recovery Under or Over	46,764
10. Unrestricted Net Cost – Unallowed Costs	462,929
11. Unrestricted Rate	33.41%

I certify that the information contained herein conforms with the criteria in the OMB uniform administrative requirements guidance under 2 CFR 200 and education department general administrative regulations (EDGAR) 34 CFR parts 75.561 and 76.561 (b) and (c) is correct to the best of my knowledge and belief. No costs other than those incurred by this agency have been included in the indirect cost rate application. The same costs that have been treated as indirect costs have not been and will not be claimed as direct costs, and similar types of costs have been accorded consistent treatment. All expenditures detailed on the application form have been made, and records supporting them have been maintained and are available for audit.

We hereby apply for the indirect cost rates as listed above.

(Line 10 ÷ Line 7) x 100

	Board of Education.
	June 25, 2020
Date	Date
	D. Cinj Museul
Superintendent or other authorized official	Craig Neuenswander, Director of School Finance

Above rates were computed by using 2018-2019 actual data from USD budget on file with the State Department of Education. Supplementary data was furnished by the local education agency.




Title & Food Service Programs

04	77 INGALLS	2020-2021
1.	Unallowed Costs	54,692
2.	Restricted Direct + Unallowed Costs	3,160,215
3.	Restricted Indirect – Unallowed Costs	133,286
4.	Restricted Recovery Under or Over	15,173
5.	Restricted Net Cost – Unallowed Costs	148,459
6.	Restricted Rate	4.70%
7.	Unrestricted Direct + Unallowed Costs	2,777,510
8.	Unrestricted Indirect – Unallowed Costs	515,991
9.	Unrestricted Recovery Under or Over	154,385
10	. Unrestricted Net Cost – Unallowed Costs	670,376
11	. Unrestricted Rate(Line 10 ÷ Line 7) x 100	24.14%

I certify that the information contained herein conforms with the criteria in the OMB uniform administrative requirements guidance under 2 CFR 200 and education department general administrative regulations (EDGAR) 34 CFR parts 75.561 and 76.561 (b) and (c) is correct to the best of my knowledge and belief. No costs other than those incurred by this agency have been included in the indirect cost rate application. The same costs that have been treated as indirect costs have not been and will not be claimed as direct costs, and similar types of costs have been accorded consistent treatment. All expenditures detailed on the application form have been made, and records supporting them have been maintained and are available for audit.

We hereby apply for the indirect cost rates as listed above.



Above rates were computed by using 2018-2019 actual data from USD budget on file with the State Department of Education. Supplementary data was furnished by the local education agency.



Title & Food Service Programs

04	79 CREST	2020-2021
1.	Unallowed Costs	46,379
2.	Restricted Direct + Unallowed Costs	2,759,537
3.	Restricted Indirect – Unallowed Costs	88,214
4.	Restricted Recovery Under or Over	5,892
5.	Restricted Net Cost - Unallowed Costs	94,106
6.	Restricted Rate	3.41%
7.	Unrestricted Direct + Unallowed Costs	2,491,442
8.	Unrestricted Indirect – Unallowed Costs	356,309
9.	Unrestricted Recovery Under or Over	11,742
10). Unrestricted Net Cost – Unallowed Costs	344,567
11	. Unrestricted Rate	13.83%

I certify that the information contained herein conforms with the criteria in the OMB uniform administrative requirements guidance under 2 CFR 200 and education department general administrative regulations (EDGAR) 34 CFR parts 75.561 and 76.561 (b) and (c) is correct to the best of my knowledge and belief. No costs other than those incurred by this agency have been included in the indirect cost rate application. The same costs that have been treated as indirect costs have not been and will not be claimed as direct costs, and similar types of costs have been accorded consistent treatment. All expenditures detailed on the application form have been made, and records supporting them have been maintained and are available for audit.

We hereby apply for the indirect cost rates as listed above.

	Board of Education.
	June 25, 2020
Date	Date Date
Superintendent or other authorized official	Craig Neuenswander, Director of School Finance

Above rates were computed by using 2018-2019 actual data from USD budget on file with the State Department of Education. Supplementary data was furnished by the local education agency.




Title & Food Service Programs

048	30 LIBERAL	2020-2021
1.	Unallowed Costs	612,393
2.	Restricted Direct + Unallowed Costs	49,198,961
3.	Restricted Indirect – Unallowed Costs	1,755,267
4.	Restricted Recovery Under or Over	176,541
5.	Restricted Net Cost – Unallowed Costs	1,931,808
6.	Restricted Rate	3.93%
7.	Unrestricted Direct + Unallowed Costs	42,424,083
8.	Unrestricted Indirect – Unallowed Costs	8,530,145
9.	Unrestricted Recovery Under or Over	252,029
10	Unrestricted Net Cost – Unallowed Costs	8,278,116
11	Unrestricted Rate(Line 10 ÷ Line 7) x 100	19.51%

I certify that the information contained herein conforms with the criteria in the OMB uniform administrative requirements guidance under 2 CFR 200 and education department general administrative regulations (EDGAR) 34 CFR parts 75.561 and 76.561 (b) and (c) is correct to the best of my knowledge and belief. No costs other than those incurred by this agency have been included in the indirect cost rate application. The same costs that have been treated as indirect costs have not been and will not be claimed as direct costs, and similar types of costs have been accorded consistent treatment. All expenditures detailed on the application form have been made, and records supporting them have been maintained and are available for audit.

We hereby apply for the indirect cost rates as listed above.



Above rates were computed by using 2018-2019 actual data from USD budget on file with the State Department of Education. Supplementary data was furnished by the local education agency.




Title & Food Service Programs

D0481 RURAL VISTA	2020-2021
1. Unallowed Costs	49,421
2. Restricted Direct + Unallowed Costs	4,026,539
3. Restricted Indirect – Unallowed Costs	312,143
4. Restricted Recovery Under or Over	92,006
5. Restricted Net Cost – Unallowed Costs	404,149
6. Restricted Rate	10.04%
7. Unrestricted Direct + Unallowed Costs	3,598,202
8. Unrestricted Indirect – Unallowed Costs	740,480
9. Unrestricted Recovery Under or Over	79,459
10. Unrestricted Net Cost – Unallowed Costs	819,939
11 Unrestricted Rate	22 79%

I certify that the information contained herein conforms with the criteria in the OMB uniform administrative requirements guidance under 2 CFR 200 and education department general administrative regulations (EDGAR) 34 CFR parts 75.561 and 76.561 (b) and (c) is correct to the best of my knowledge and belief. No costs other than those incurred by this agency have been included in the indirect cost rate application. The same costs that have been treated as indirect costs have not been and will not be claimed as direct costs, and similar types of costs have been accorded consistent treatment. All expenditures detailed on the application form have been made, and records supporting them have been maintained and are available for audit.

We hereby apply for the indirect cost rates as listed above.

(Line 10 ÷ Line 7) x 100



Above rates were computed by using 2018-2019 actual data from USD budget on file with the State Department of Education. Supplementary data was furnished by the local education agency.



Title & Food Service Programs

D0482 DIGHTON	2020-2021
1. Unallowed Costs	48,805
2. Restricted Direct + Unallowed Costs	3,015,850
3. Restricted Indirect – Unallowed Costs	287,890
4. Restricted Recovery Under or Over	26,688
5. Restricted Net Cost – Unallowed Costs	314,578
6. Restricted Rate	10.43%
7. Unrestricted Direct + Unallowed Costs	2,530,888
8. Unrestricted Indirect – Unallowed Costs	772,852
9. Unrestricted Recovery Under or Over	251,970
10. Unrestricted Net Cost – Unallowed Costs	1,024,822

I certify that the information contained herein conforms with the criteria in the OMB uniform administrative requirements guidance under 2 CFR 200 and education department general administrative regulations (EDGAR) 34 CFR parts 75.561 and 76.561 (b) and (c) is correct to the best of my knowledge and belief. No costs other than those incurred by this agency have been included in the indirect cost rate application. The same costs that have been treated as indirect costs have not been and will not be claimed as direct costs, and similar types of costs have been accorded consistent treatment. All expenditures detailed on the application form have been made, and records supporting them have been maintained and are available for audit.

We hereby apply for the indirect cost rates as listed above.

(Line 10 ÷ Line 7) x 100

	Board of Education.
	June 25, 2020
Date	Date
	D. Cinj Museul
Superintendent or other authorized official	Craig Neuenswander, Director of School Finance

Above rates were computed by using 2018-2019 actual data from USD budget on file with the State Department of Education. Supplementary data was furnished by the local education agency.



Title & Food Service Programs

D0483 KISMET-PLAINS	2020-2021
1. Unallowed Costs	155,504
2. Restricted Direct + Unallowed Costs	8,626,826
3. Restricted Indirect – Unallowed Costs	218,949
4. Restricted Recovery Under or Over	41,088
5. Restricted Net Cost – Unallowed Costs	177,861
6. Restricted Rate	2.06%
7. Unrestricted Direct + Unallowed Costs	7,648,721
8. Unrestricted Indirect – Unallowed Costs	1,197,054
9. Unrestricted Recovery Under or Over	8,213
10. Unrestricted Net Cost – Unallowed Costs	1,205,267

I certify that the information contained herein conforms with the criteria in the OMB uniform administrative requirements guidance under 2 CFR 200 and education department general administrative regulations (EDGAR) 34 CFR parts 75.561 and 76.561 (b) and (c) is correct to the best of my knowledge and belief. No costs other than those incurred by this agency have been included in the indirect cost rate application. The same costs that have been treated as indirect costs have not been and will not be claimed as direct costs, and similar types of costs have been accorded consistent treatment. All expenditures detailed on the application form have been made, and records supporting them have been maintained and are available for audit.

We hereby apply for the indirect cost rates as listed above.

(Line 10 ÷ Line 7) x 100

	Board of Education.
	June 25, 2020
Date	Date Date
Superintendent or other authorized official	Craig Neuenswander, Director of School Finance

Above rates were computed by using 2018-2019 actual data from USD budget on file with the State Department of Education. Supplementary data was furnished by the local education agency.



Title & Food Service Programs

D048	84 FREDONIA	2020-2021
1.	Unallowed Costs	137,345
2.	Restricted Direct + Unallowed Costs	7,737,102
3.	Restricted Indirect – Unallowed Costs	267,253
4.	Restricted Recovery Under or Over	42,845
5.	Restricted Net Cost - Unallowed Costs	310,098
6.	Restricted Rate	4.01%
7.	Unrestricted Direct + Unallowed Costs	6,943,633
8.	Unrestricted Indirect - Unallowed Costs	1,060,722
9.	Unrestricted Recovery Under or Over	34,394
10	. Unrestricted Net Cost – Unallowed Costs	1,026,328
11	Unrestricted Rate	14 78%

I certify that the information contained herein conforms with the criteria in the OMB uniform administrative requirements guidance under 2 CFR 200 and education department general administrative regulations (EDGAR) 34 CFR parts 75.561 and 76.561 (b) and (c) is correct to the best of my knowledge and belief. No costs other than those incurred by this agency have been included in the indirect cost rate application. The same costs that have been treated as indirect costs have not been and will not be claimed as direct costs, and similar types of costs have been accorded consistent treatment. All expenditures detailed on the application form have been made, and records supporting them have been maintained and are available for audit.

We hereby apply for the indirect cost rates as listed above.

(Line 10 ÷ Line 7) x 100

	Board of Education.
	June 25, 2020
Date	Date
	S. Cing / Kusan
Superintendent or other authorized official	Craig Neuenswander, Director of School Finance

Above rates were computed by using 2018-2019 actual data from USD budget on file with the State Department of Education. Supplementary data was furnished by the local education agency.



Title & Food Service Programs

D0487 HERINGTON	2020-2021
1. Unallowed Costs	125,003
2. Restricted Direct + Unallowed Costs	5,794,501
3. Restricted Indirect – Unallowed Costs	159,891
4. Restricted Recovery Under or Over	3,999
5. Restricted Net Cost - Unallowed Costs	155,892
6. Restricted Rate	2.69%
7. Unrestricted Direct + Unallowed Costs	5,110,606
7. Unrestricted Direct + Unallowed Costs8. Unrestricted Indirect - Unallowed Costs	, ,
	843,786
8. Unrestricted Indirect – Unallowed Costs	843,786 13,012

I certify that the information contained herein conforms with the criteria in the OMB uniform administrative requirements guidance under 2 CFR 200 and education department general administrative regulations (EDGAR) 34 CFR parts 75.561 and 76.561 (b) and (c) is correct to the best of my knowledge and belief. No costs other than those incurred by this agency have been included in the indirect cost rate application. The same costs that have been treated as indirect costs have not been and will not be claimed as direct costs, and similar types of costs have been accorded consistent treatment. All expenditures detailed on the application form have been made, and records supporting them have been maintained and are available for audit.

We hereby apply for the indirect cost rates as listed above.

(Line 10 ÷ Line 7) x 100

	Board of Education.
	June 25, 2020
Date	Date
	D. Cinj Museul
Superintendent or other authorized official	Craig Neuenswander, Director of School Finance

Above rates were computed by using 2018-2019 actual data from USD budget on file with the State Department of Education. Supplementary data was furnished by the local education agency.



D0489 HAYS

INDIRECT COST RATES

Title & Food Service Programs

1.	Unallowed Costs	364,301
2.	Restricted Direct + Unallowed Costs	32,722,871
3.	Restricted Indirect - Unallowed Costs	1,183,448
4.	Restricted Recovery Under or Over	300,509
5.	Restricted Net Cost - Unallowed Costs	1,483,957
6.	Restricted Rate(Line 5 ÷ Line 2) x 100	4.53%
7	Unrestricted Direct + Unallowed Costs	20.254.647
7.	OTHESTRICTED DILECT + OHGHOWER COSTS	29,234,047
8.	Unrestricted Indirect - Unallowed Costs	4,651,672

I certify that the information contained herein conforms with the criteria in the OMB uniform administrative requirements guidance under 2 CFR 200 and education department general administrative regulations (EDGAR) 34 CFR parts 75.561 and 76.561 (b) and (c) is correct to the best of my knowledge and belief. No costs other than those incurred by this agency have been included in the indirect cost rate application. The same costs that have been treated as indirect costs have not been and will not be claimed as direct costs, and similar types of costs have been accorded consistent treatment. All expenditures detailed on the application form have been made, and records supporting them have been maintained and are available for audit.

We hereby apply for the indirect cost rates as listed above.

(Line 10 ÷ Line 7) x 100

	Board of Education.
	June 25, 2020
Date	Date
	S. Cing / Kusan
Superintendent or other authorized official	Craig Neuenswander, Director of School Finance

Above rates were computed by using 2018-2019 actual data from USD budget on file with the State Department of Education. Supplementary data was furnished by the local education agency.

Please submit signed copy by July 31, 2020 to KSDE's School Finance team by emailing to Christie Wyckoff (cwyckoff@ksde.org).



Accounted and approved by the Kansas Ctate

2020-2021

Title & Food Service Programs

D0490 EL DORADO	2020-2021
1. Unallowed Costs	436,622
2. Restricted Direct + Unallowed Costs	20,550,138
3. Restricted Indirect – Unallowed Costs	292,424
4. Restricted Recovery Under or Over	63,329
5. Restricted Net Cost – Unallowed Costs	355,753
6. Restricted Rate	1.73%
7. Unrestricted Direct + Unallowed Costs	17,961,178
8. Unrestricted Indirect – Unallowed Costs	2,881,384
9. Unrestricted Recovery Under or Over	240,787
10. Unrestricted Net Cost – Unallowed Costs	3,122,171
11. Unrestricted Rate	17 38%

I certify that the information contained herein conforms with the criteria in the OMB uniform administrative requirements guidance under 2 CFR 200 and education department general administrative regulations (EDGAR) 34 CFR parts 75.561 and 76.561 (b) and (c) is correct to the best of my knowledge and belief. No costs other than those incurred by this agency have been included in the indirect cost rate application. The same costs that have been treated as indirect costs have not been and will not be claimed as direct costs, and similar types of costs have been accorded consistent treatment. All expenditures detailed on the application form have been made, and records supporting them have been maintained and are available for audit.

We hereby apply for the indirect cost rates as listed above.

(Line 10 ÷ Line 7) x 100

	Board of Education.
	June 25, 2020
Date	Date
	S. Cing / Kusan
Superintendent or other authorized official	Craig Neuenswander, Director of School Finance

Above rates were computed by using 2018-2019 actual data from USD budget on file with the State Department of Education. Supplementary data was furnished by the local education agency.



Title & Food Service Programs

D0491 EUDORA	2020-2021
1. Unallowed Costs	140,868
2. Restricted Direct + Unallowed Costs	16,829,293
3. Restricted Indirect – Unallowed Costs	528,160
4. Restricted Recovery Under or Over	69,504
5. Restricted Net Cost – Unallowed Costs	597,664
6. Restricted Rate	3.55%
7. Unrestricted Direct + Unallowed Costs	15,828,708
8. Unrestricted Indirect – Unallowed Costs	1,528,745

9. Unrestricted Recovery Under or Over.....-37,041

I certify that the information contained herein conforms with the criteria in the OMB uniform administrative requirements guidance under 2 CFR 200 and education department general administrative regulations (EDGAR) 34 CFR parts 75.561 and 76.561 (b) and (c) is correct to the best of my knowledge and belief. No costs other than those incurred by this agency have been included in the indirect cost rate application. The same costs that have been treated as indirect costs have not been and will not be claimed as direct costs, and similar types of costs have been accorded consistent treatment. All expenditures detailed on the application form have been made, and records supporting them have been maintained and are available for audit.

We hereby apply for the indirect cost rates as listed above.

(Line 10 ÷ Line 7) x 100

	Board of Education.
	June 25, 2020
Date	Date Date
Superintendent or other authorized official	Craig Neuenswander, Director of School Finance

Above rates were computed by using 2018-2019 actual data from USD budget on file with the State Department of Education. Supplementary data was furnished by the local education agency.

Please submit signed copy by July 31, 2020 to KSDE's School Finance team by emailing to Christie Wyckoff (cwyckoff@ksde.org).



Title & Food Service Programs

D0492 FLINTHILLS	2020-2021
1. Unallowed Costs	96,475
2. Restricted Direct + Unallowed Costs	3,645,888
3. Restricted Indirect – Unallowed Costs	109,001
4. Restricted Recovery Under or Over	8,054
5. Restricted Net Cost – Unallowed Costs	100,947
6. Restricted Rate	2.77%
7. Unrestricted Direct + Unallowed Costs	3,319,110
8. Unrestricted Indirect – Unallowed Costs	435,779
9. Unrestricted Recovery Under or Over	86,953
10. Unrestricted Net Cost – Unallowed Costs	348,826

I certify that the information contained herein conforms with the criteria in the OMB uniform administrative requirements guidance under 2 CFR 200 and education department general administrative regulations (EDGAR) 34 CFR parts 75.561 and 76.561 (b) and (c) is correct to the best of my knowledge and belief. No costs other than those incurred by this agency have been included in the indirect cost rate application. The same costs that have been treated as indirect costs have not been and will not be claimed as direct costs, and similar types of costs have been accorded consistent treatment. All expenditures detailed on the application form have been made, and records supporting them have been maintained and are available for audit.

We hereby apply for the indirect cost rates as listed above.

(Line 10 ÷ Line 7) x 100

	Board of Education.
	June 25, 2020
Date	Date
	S. Cing / Kusan
Superintendent or other authorized official	Craig Neuenswander, Director of School Finance

Above rates were computed by using 2018-2019 actual data from USD budget on file with the State Department of Education. Supplementary data was furnished by the local education agency.



Title & Food Service Programs

D0493 COLUMBUS	2020-2021
1. Unallowed Costs	118,730
2. Restricted Direct + Unallowed Costs	11,540,993
3. Restricted Indirect – Unallowed Costs	550,547
4. Restricted Recovery Under or Over	12,994
5. Restricted Net Cost – Unallowed Costs	563,541
6. Restricted Rate (Line 5 ÷ Line 2) x 100	4.88%
(Line 5 ÷ Line 2) x 100	10,436,068
(Line 5 ÷ Line 2) x 100 7. Unrestricted Direct + Unallowed Costs	10,436,068
 (Line 5 ÷ Line 2) x 100 7. Unrestricted Direct + Unallowed Costs 8. Unrestricted Indirect - Unallowed Costs 	10,436,068 1,655,472 107,754

I certify that the information contained herein conforms with the criteria in the OMB uniform administrative requirements guidance under 2 CFR 200 and education department general administrative regulations (EDGAR) 34 CFR parts 75.561 and 76.561 (b) and (c) is correct to the best of my knowledge and belief. No costs other than those incurred by this agency have been included in the indirect cost rate application. The same costs that have been treated as indirect costs have not been and will not be claimed as direct costs, and similar types of costs have been accorded consistent treatment. All expenditures detailed on the application form have been made, and records supporting them have been maintained and are available for audit.

We hereby apply for the indirect cost rates as listed above.

(Line 10 ÷ Line 7) x 100

	Board of Education.
	June 25, 2020
Date	Date
	S. Cing / Kusan
Superintendent or other authorized official	Craig Neuenswander, Director of School Finance

Above rates were computed by using 2018-2019 actual data from USD budget on file with the State Department of Education. Supplementary data was furnished by the local education agency.



Title & Food Service Programs

D0494 SYRACUSE	2020-2021
1. Unallowed Costs	103,472
2. Restricted Direct + Unallowed Costs	6,051,621
3. Restricted Indirect – Unallowed Costs	361,245
4. Restricted Recovery Under or Over	44,601
5. Restricted Net Cost – Unallowed Costs	316,644
6. Restricted Rate	5.23%
7. Unrestricted Direct + Unallowed Costs	5,150,843
8. Unrestricted Indirect – Unallowed Costs	1,262,023
9. Unrestricted Recovery Under or Over	795,857
10. Unrestricted Net Cost – Unallowed Costs	466,166
11. Unrestricted Rate	9.05%

I certify that the information contained herein conforms with the criteria in the OMB uniform administrative requirements guidance under 2 CFR 200 and education department general administrative regulations (EDGAR) 34 CFR parts 75.561 and 76.561 (b) and (c) is correct to the best of my knowledge and belief. No costs other than those incurred by this agency have been included in the indirect cost rate application. The same costs that have been treated as indirect costs have not been and will not be claimed as direct costs, and similar types of costs have been accorded consistent treatment. All expenditures detailed on the application form have been made, and records supporting them have been maintained and are available for audit.

We hereby apply for the indirect cost rates as listed above.

(Line 10 ÷ Line 7) x 100

	Board of Education.
	June 25, 2020
Date	Date Date
Superintendent or other authorized official	Craig Neuenswander, Director of School Finance

Above rates were computed by using 2018-2019 actual data from USD budget on file with the State Department of Education. Supplementary data was furnished by the local education agency.



Title & Food Service Programs

D0495	FT LARNED	2020-2021
1. Ur	nallowed Costs	251,497
2. Re	stricted Direct + Unallowed Costs	11,017,772
3. Re	stricted Indirect – Unallowed Costs	501,664
4. Re	stricted Recovery Under or Over	9,268
5. Re	stricted Net Cost - Unallowed Costs	492,396
	estricted Rate ne 5 ÷ Line 2) x 100	4.47%
7. Ur	nrestricted Direct + Unallowed Costs	9,653,237
8. Ur	nrestricted Indirect – Unallowed Costs	1,866,199
9. Ur	nrestricted Recovery Under or Over	353,065
10. Ur	nrestricted Net Cost – Unallowed Costs	2,219,264
11. Ur	nrestricted Rate	22.99%

I certify that the information contained herein conforms with the criteria in the OMB uniform administrative requirements guidance under 2 CFR 200 and education department general administrative regulations (EDGAR) 34 CFR parts 75.561 and 76.561 (b) and (c) is correct to the best of my knowledge and belief. No costs other than those incurred by this agency have been included in the indirect cost rate application. The same costs that have been treated as indirect costs have not been and will not be claimed as direct costs, and similar types of costs have been accorded consistent treatment. All expenditures detailed on the application form have been made, and records supporting them have been maintained and are available for audit.

We hereby apply for the indirect cost rates as listed above.

(Line 10 ÷ Line 7) x 100

	Board of Education.
	June 25, 2020
Date	Date
	S. Cing / Kusan
Superintendent or other authorized official	Craig Neuenswander, Director of School Finance

Above rates were computed by using 2018-2019 actual data from USD budget on file with the State Department of Education. Supplementary data was furnished by the local education agency.



Title & Food Service Programs

D0496 PAWNEE HEIGHTS	2020-2021
1. Unallowed Costs	60,867
2. Restricted Direct + Unallowed Costs	2,012,900
3. Restricted Indirect – Unallowed Costs	160,351
4. Restricted Recovery Under or Over	26,071
5. Restricted Net Cost – Unallowed Costs	186,422
6. Restricted Rate	9.26%
(Line 5 ÷ Line 2) x 100	
(Line 5 ÷ Line 2) x 100 7. Unrestricted Direct + Unallowed Costs	
	1,853,603
7. Unrestricted Direct + Unallowed Costs	1,853,603
7. Unrestricted Direct + Unallowed Costs	1,853,603 319,648 153,165

I certify that the information contained herein conforms with the criteria in the OMB uniform administrative requirements guidance under 2 CFR 200 and education department general administrative regulations (EDGAR) 34 CFR parts 75.561 and 76.561 (b) and (c) is correct to the best of my knowledge and belief. No costs other than those incurred by this agency have been included in the indirect cost rate application. The same costs that have been treated as indirect costs have not been and will not be claimed as direct costs, and similar types of costs have been accorded consistent treatment. All expenditures detailed on the application form have been made, and records supporting them have been maintained and are available for audit.

We hereby apply for the indirect cost rates as listed above.

(Line 10 ÷ Line 7) x 100

	Board of Education.
	June 25, 2020
Date	Date
	S. Cing / Kusan
Superintendent or other authorized official	Craig Neuenswander, Director of School Finance

Above rates were computed by using 2018-2019 actual data from USD budget on file with the State Department of Education. Supplementary data was furnished by the local education agency.



Title & Food Service Programs

D0497 LAWRENCE	2020-2021
1. Unallowed Costs	2,410,520
2. Restricted Direct + Unallowed Costs	123,553,871
Restricted Indirect – Unallowed Costs	3,745,444
4. Restricted Recovery Under or Over	139,969
5. Restricted Net Cost – Unallowed Costs	3,605,475
6. Restricted Rate	2.92%
7. Unrestricted Direct + Unallowed Costs	114,040,688
8. Unrestricted Indirect – Unallowed Costs	13,258,627
9. Unrestricted Recovery Under or Over	23,760
10. Unrestricted Net Cost – Unallowed Costs	13,234,867
11. Unrestricted Rate(Line 10 ÷ Line 7) x 100	11.61%

I certify that the information contained herein conforms with the criteria in the OMB uniform administrative requirements guidance under 2 CFR 200 and education department general administrative regulations (EDGAR) 34 CFR parts 75.561 and 76.561 (b) and (c) is correct to the best of my knowledge and belief. No costs other than those incurred by this agency have been included in the indirect cost rate application. The same costs that have been treated as indirect costs have not been and will not be claimed as direct costs, and similar types of costs have been accorded consistent treatment. All expenditures detailed on the application form have been made, and records supporting them have been maintained and are available for audit.

We hereby apply for the indirect cost rates as listed above.

	Board of Education.	
	_ June 25, 2020	
Date	Date	
	S. Cing / Kusan	
Superintendent or other authorized official	Craig Neuenswander, Director of School Finance	

Above rates were computed by using 2018-2019 actual data from USD budget on file with the State Department of Education. Supplementary data was furnished by the local education agency.



Title & Food Service Programs

D0498 VALLEY HEIGHTS	2020-2021
1. Unallowed Costs	86,579
2. Restricted Direct + Unallowed Costs	5,373,988
3. Restricted Indirect – Unallowed Costs	222,892
4. Restricted Recovery Under or Over	40,488
5. Restricted Net Cost – Unallowed Costs	182,404
6. Restricted Rate	3.39%
7. Unrestricted Direct + Unallowed Costs	4,899,509
8. Unrestricted Indirect – Unallowed Costs	697,371
9. Unrestricted Recovery Under or Over	232,928
10. Unrestricted Net Cost – Unallowed Costs	464,443
11. Unrestricted Rate	9.48%

I certify that the information contained herein conforms with the criteria in the OMB uniform administrative requirements guidance under 2 CFR 200 and education department general administrative regulations (EDGAR) 34 CFR parts 75.561 and 76.561 (b) and (c) is correct to the best of my knowledge and belief. No costs other than those incurred by this agency have been included in the indirect cost rate application. The same costs that have been treated as indirect costs have not been and will not be claimed as direct costs, and similar types of costs have been accorded consistent treatment. All expenditures detailed on the application form have been made, and records supporting them have been maintained and are available for audit.

We hereby apply for the indirect cost rates as listed above.

(Line 10 ÷ Line 7) x 100

	Board of Education.	
	June 25, 2020	
Date	Date Date	
Superintendent or other authorized official	Craig Neuenswander, Director of School Finance	

Above rates were computed by using 2018-2019 actual data from USD budget on file with the State Department of Education. Supplementary data was furnished by the local education agency.



Title & Food Service Programs

004	99 GALENA	2020-2021
1.	Unallowed Costs	103,240
2.	Restricted Direct + Unallowed Costs	9,797,375
3.	Restricted Indirect – Unallowed Costs	302,816
4.	Restricted Recovery Under or Over	21,959
5.	Restricted Net Cost – Unallowed Costs	280,857
6.	Restricted Rate	2.87%
7.	Unrestricted Direct + Unallowed Costs	8,706,063
8.	Unrestricted Indirect - Unallowed Costs	1,394,128
9.	Unrestricted Recovery Under or Over	133,774
10	. Unrestricted Net Cost – Unallowed Costs	1,260,354
11	. Unrestricted Rate	14.48%

I certify that the information contained herein conforms with the criteria in the OMB uniform administrative requirements guidance under 2 CFR 200 and education department general administrative regulations (EDGAR) 34 CFR parts 75.561 and 76.561 (b) and (c) is correct to the best of my knowledge and belief. No costs other than those incurred by this agency have been included in the indirect cost rate application. The same costs that have been treated as indirect costs have not been and will not be claimed as direct costs, and similar types of costs have been accorded consistent treatment. All expenditures detailed on the application form have been made, and records supporting them have been maintained and are available for audit.

We hereby apply for the indirect cost rates as listed above.

	Board of Education.	
	June 25, 2020	
Date	Date	
	S. Cing / Kusan	
Superintendent or other authorized official	Craig Neuenswander, Director of School Finance	

Above rates were computed by using 2018-2019 actual data from USD budget on file with the State Department of Education. Supplementary data was furnished by the local education agency.




Title & Food Service Programs

)5(00 KANSAS CITY	2020-2021
1.	Unallowed Costs	1,041,839
2.	Restricted Direct + Unallowed Costs	248,849,762
3.	Restricted Indirect – Unallowed Costs	9,174,970
4.	Restricted Recovery Under or Over	5,607,636
5.	Restricted Net Cost - Unallowed Costs	3,567,334
6.	Restricted Rate	1.43%
7.	Unrestricted Direct + Unallowed Costs	216,001,583
8.	Unrestricted Indirect – Unallowed Costs	42,023,149
9.	Unrestricted Recovery Under or Over	658,700
10.	. Unrestricted Net Cost – Unallowed Costs	42,681,849

I certify that the information contained herein conforms with the criteria in the OMB uniform administrative requirements guidance under 2 CFR 200 and education department general administrative regulations (EDGAR) 34 CFR parts 75.561 and 76.561 (b) and (c) is correct to the best of my knowledge and belief. No costs other than those incurred by this agency have been included in the indirect cost rate application. The same costs that have been treated as indirect costs have not been and will not be claimed as direct costs, and similar types of costs have been accorded consistent treatment. All expenditures detailed on the application form have been made, and records supporting them have been maintained and are available for audit.

We hereby apply for the indirect cost rates as listed above.

(Line 10 ÷ Line 7) x 100



Above rates were computed by using 2018-2019 actual data from USD budget on file with the State Department of Education. Supplementary data was furnished by the local education agency.



Title & Food Service Programs

D0501	TOPEKA	PHRHC	SCHOOLS
1 / (/) (/			

2020-2021

1.	Unallowed Costs	945,527
2.	Restricted Direct + Unallowed Costs	165,759,220
3.	Restricted Indirect – Unallowed Costs	7,769,233
4.	Restricted Recovery Under or Over	47,131
5.	Restricted Net Cost - Unallowed Costs	7,722,102
6.	Restricted Rate	4.66%
7	Upracticted Disact & Upallowed Costs	150520470
/.	Unrestricted Direct + Unallowed Costs	150,530,478
8.	Unrestricted Indirect – Unallowed Costs	22,997,975
9.	Unrestricted Recovery Under or Over	4,047,234
10	. Unrestricted Net Cost – Unallowed Costs	27,045,209
11	. Unrestricted Rate(Line 10 ÷ Line 7) x 100	17.97%

I certify that the information contained herein conforms with the criteria in the OMB uniform administrative requirements guidance under 2 CFR 200 and education department general administrative regulations (EDGAR) 34 CFR parts 75.561 and 76.561 (b) and (c) is correct to the best of my knowledge and belief. No costs other than those incurred by this agency have been included in the indirect cost rate application. The same costs that have been treated as indirect costs have not been and will not be claimed as direct costs, and similar types of costs have been accorded consistent treatment. All expenditures detailed on the application form have been made, and records supporting them have been maintained and are available for audit.

We hereby apply for the indirect cost rates as listed above.

	Board of Education.	
	June 25, 2020	
Date	Date /	
	V. Cing Numan	
Superintendent or other authorized official	Craig Neuenswander, Director of School Finance	

Above rates were computed by using 2018-2019 actual data from USD budget on file with the State Department of Education. Supplementary data was furnished by the local education agency.



Title & Food Service Programs

 D0502 LEWIS
 2020-2021

 1. Unallowed Costs
 53,379

 2. Restricted Direct + Unallowed Costs
 1,581,166

 3. Restricted Indirect - Unallowed Costs
 88,181

 4. Restricted Recovery Under or Over
 -10,257

 5. Restricted Net Cost - Unallowed Costs
 77,924

 6. Restricted Rate
 4,93%

 (Line 5 ÷ Line 2) x 100
 1,363,349

 8. Unrestricted Direct + Unallowed Costs
 305,998

 9. Unrestricted Recovery Under or Over
 15,061

I certify that the information contained herein conforms with the criteria in the OMB uniform administrative requirements guidance under 2 CFR 200 and education department general administrative regulations (EDGAR) 34 CFR parts 75.561 and 76.561 (b) and (c) is correct to the best of my knowledge and belief. No costs other than those incurred by this agency have been included in the indirect cost rate application. The same costs that have been treated as indirect costs have not been and will not be claimed as direct costs, and similar types of costs have been accorded consistent treatment. All expenditures detailed on the application form have been made, and records supporting them have been maintained and are available for audit.

We hereby apply for the indirect cost rates as listed above.

(Line 10 ÷ Line 7) x 100

	Accepted and approved by the Kansas State Board of Education.	
	June 25, 2020	
Date	Date	
	D. Cinj Museul	
Superintendent or other authorized official	Craig Neuenswander, Director of School Finance	

Above rates were computed by using 2018-2019 actual data from USD budget on file with the State Department of Education. Supplementary data was furnished by the local education agency.



Title & Food Service Programs

D0503 PARSONS	2020-2021
1. Unallowed Costs	245,377
2. Restricted Direct + Unallowed Costs	14,750,158
3. Restricted Indirect – Unallowed Costs	610,767
4. Restricted Recovery Under or Over	46,962
5. Restricted Net Cost – Unallowed Costs	563,805
6. Restricted Rate	3.82%
7. Unrestricted Direct + Unallowed Costs	13,113,244
8. Unrestricted Indirect – Unallowed Costs	2,247,681
9. Unrestricted Recovery Under or Over	107,923
10. Unrestricted Net Cost – Unallowed Costs	2,355,604
11. Unrestricted Rate	17.96%

I certify that the information contained herein conforms with the criteria in the OMB uniform administrative requirements guidance under 2 CFR 200 and education department general administrative regulations (EDGAR) 34 CFR parts 75.561 and 76.561 (b) and (c) is correct to the best of my knowledge and belief. No costs other than those incurred by this agency have been included in the indirect cost rate application. The same costs that have been treated as indirect costs have not been and will not be claimed as direct costs, and similar types of costs have been accorded consistent treatment. All expenditures detailed on the application form have been made, and records supporting them have been maintained and are available for audit.

We hereby apply for the indirect cost rates as listed above.

(Line 10 ÷ Line 7) x 100

	Accepted and approved by the Kansas State Board of Education.
	June 25, 2020
Date	Date Date
Superintendent or other authorized official	Craig Neuenswander, Director of School Finance

Above rates were computed by using 2018-2019 actual data from USD budget on file with the State Department of Education. Supplementary data was furnished by the local education agency.



Title & Food Service Programs

D0504 OSWEGO	2020-2021
1. Unallowed Costs	150,363
2. Restricted Direct + Unallowed Costs	6,037,641
3. Restricted Indirect – Unallowed Costs	150,049
4. Restricted Recovery Under or Over	4,253
5. Restricted Net Cost – Unallowed Costs	145,796
6. Restricted Rate	2.41%
7. Unrestricted Direct + Unallowed Costs	
7. Unrestricted Direct + Unallowed Costs	5,492,778
8. Unrestricted Indirect – Unallowed Costs	, ,
	694,912
8. Unrestricted Indirect – Unallowed Costs	694,912

I certify that the information contained herein conforms with the criteria in the OMB uniform administrative requirements guidance under 2 CFR 200 and education department general administrative regulations (EDGAR) 34 CFR parts 75.561 and 76.561 (b) and (c) is correct to the best of my knowledge and belief. No costs other than those incurred by this agency have been included in the indirect cost rate application. The same costs that have been treated as indirect costs have not been and will not be claimed as direct costs, and similar types of costs have been accorded consistent treatment. All expenditures detailed on the application form have been made, and records supporting them have been maintained and are available for audit.

We hereby apply for the indirect cost rates as listed above.

(Line 10 ÷ Line 7) x 100

	Board of Education.
	June 25, 2020
Date	Date Date
Superintendent or other authorized official	Craig Neuenswander, Director of School Finance

Above rates were computed by using 2018-2019 actual data from USD budget on file with the State Department of Education. Supplementary data was furnished by the local education agency.



Title & Food Service Programs

D0505 CHETOPA-ST. PAUL	2020-2021
1. Unallowed Costs	111,317
2. Restricted Direct + Unallowed Costs	5,391,493
3. Restricted Indirect – Unallowed Costs	212,065
4. Restricted Recovery Under or Over	14,991
5. Restricted Net Cost – Unallowed Costs	197,074
6. Restricted Rate	3.66%
7. Unrestricted Direct + Unallowed Costs	4,852,080
8. Unrestricted Indirect – Unallowed Costs	751,478
9. Unrestricted Recovery Under or Over	16,630
10. Unrestricted Net Cost – Unallowed Costs	734,848

I certify that the information contained herein conforms with the criteria in the OMB uniform administrative requirements guidance under 2 CFR 200 and education department general administrative regulations (EDGAR) 34 CFR parts 75.561 and 76.561 (b) and (c) is correct to the best of my knowledge and belief. No costs other than those incurred by this agency have been included in the indirect cost rate application. The same costs that have been treated as indirect costs have not been and will not be claimed as direct costs, and similar types of costs have been accorded consistent treatment. All expenditures detailed on the application form have been made, and records supporting them have been maintained and are available for audit.

We hereby apply for the indirect cost rates as listed above.

(Line 10 ÷ Line 7) x 100

	Board of Education.
	June 25, 2020
Date	Date
	S. Cing / Kusan
Superintendent or other authorized official	Craig Neuenswander, Director of School Finance

Above rates were computed by using 2018-2019 actual data from USD budget on file with the State Department of Education. Supplementary data was furnished by the local education agency.



Title & Food Service Programs

D0506 LABETTE COUNTY	2020-2021
1. Unallowed Costs	215,676
2. Restricted Direct + Unallowed Costs	17,157,821
3. Restricted Indirect – Unallowed Costs	377,534
4. Restricted Recovery Under or Over	40,974
5. Restricted Net Cost - Unallowed Costs	336,560
6. Restricted Rate (Line 5 ÷ Line 2) x 100	1.96%
7. Unrestricted Direct + Unallowed Costs	15,138,999
8. Unrestricted Indirect – Unallowed Costs	2,396,356
9. Unrestricted Recovery Under or Over	470,586
10. Unrestricted Net Cost – Unallowed Costs	1,925,770
11. Unrestricted Rate	12 72%

I certify that the information contained herein conforms with the criteria in the OMB uniform administrative requirements guidance under 2 CFR 200 and education department general administrative regulations (EDGAR) 34 CFR parts 75.561 and 76.561 (b) and (c) is correct to the best of my knowledge and belief. No costs other than those incurred by this agency have been included in the indirect cost rate application. The same costs that have been treated as indirect costs have not been and will not be claimed as direct costs, and similar types of costs have been accorded consistent treatment. All expenditures detailed on the application form have been made, and records supporting them have been maintained and are available for audit.

We hereby apply for the indirect cost rates as listed above.

(Line 10 ÷ Line 7) x 100

	Board of Education.
	June 25, 2020
Date	Date
	S. Cing / Kusan
Superintendent or other authorized official	Craig Neuenswander, Director of School Finance

Above rates were computed by using 2018-2019 actual data from USD budget on file with the State Department of Education. Supplementary data was furnished by the local education agency.



Title & Food Service Programs

050	07 SATANTA	2020-2021
1.	Unallowed Costs	110,184
2.	Restricted Direct + Unallowed Costs	4,203,468
3.	Restricted Indirect – Unallowed Costs	334,299
4.	Restricted Recovery Under or Over	10,133
5.	Restricted Net Cost – Unallowed Costs	344,432
6.	Restricted Rate	8.19%
7.	Unrestricted Direct + Unallowed Costs	3,691,551
8.	Unrestricted Indirect – Unallowed Costs	846,216
9.	Unrestricted Recovery Under or Over	290,730
10	. Unrestricted Net Cost – Unallowed Costs	1,136,946
11.	. Unrestricted Rate(Line 10 ÷ Line 7) x 100	30.80%

I certify that the information contained herein conforms with the criteria in the OMB uniform administrative requirements guidance under 2 CFR 200 and education department general administrative regulations (EDGAR) 34 CFR parts 75.561 and 76.561 (b) and (c) is correct to the best of my knowledge and belief. No costs other than those incurred by this agency have been included in the indirect cost rate application. The same costs that have been treated as indirect costs have not been and will not be claimed as direct costs, and similar types of costs have been accorded consistent treatment. All expenditures detailed on the application form have been made, and records supporting them have been maintained and are available for audit.

We hereby apply for the indirect cost rates as listed above.

	Board of Education.
	June 25, 2020
Date	Date
	S. Cing / Kusan
Superintendent or other authorized official	Craig Neuenswander, Director of School Finance

Above rates were computed by using 2018-2019 actual data from USD budget on file with the State Department of Education. Supplementary data was furnished by the local education agency.



DOSOS BAXTER SPRINGS

(Line 10 ÷ Line 7) x 100

INDIRECT COST RATES

Title & Food Service Programs

DUJUU DANIER JERINGS	2020-2021
1. Unallowed Costs	139,358
2. Restricted Direct + Unallowed Costs	11,890,238
3. Restricted Indirect – Unallowed Costs	510,938
4. Restricted Recovery Under or Over	12,238
5. Restricted Net Cost – Unallowed Costs	523,176
6. Restricted Rate	4.40%
7. Unrestricted Direct + Unallowed Costs	10,509,271

I certify that the information contained herein conforms with the criteria in the OMB uniform administrative requirements guidance under 2 CFR 200 and education department general administrative regulations (EDGAR) 34 CFR parts 75.561 and 76.561 (b) and (c) is correct to the best of my knowledge and belief. No costs other than those incurred by this agency have been included in the indirect cost rate application. The same costs that have been treated as indirect costs have not been and will not be claimed as direct costs, and similar types of costs have been accorded consistent treatment. All expenditures detailed on the application form have been made, and records supporting them have been maintained and are available for audit.

We hereby apply for the indirect cost rates as listed above.

	Board of Education.
	June 25, 2020
Date	Date Date
Superintendent or other authorized official	Craig Neuenswander, Director of School Finance

Above rates were computed by using 2018-2019 actual data from USD budget on file with the State Department of Education. Supplementary data was furnished by the local education agency.

Please submit signed copy by July 31, 2020 to KSDE's School Finance team by emailing to Christie Wyckoff (cwyckoff@ksde.org).



2020-2021

Title & Food Service Programs

D0509 SOUTH HAVEN	2020-2021
1. Unallowed Costs	92,700
2. Restricted Direct + Unallowed Costs	2,948,636
3. Restricted Indirect – Unallowed Costs	79,832
4. Restricted Recovery Under or Over	9,462
5. Restricted Net Cost - Unallowed Costs	89,294
6. Restricted Rate	3.03%
7. Unrestricted Direct + Unallowed Costs	
7. Officative Direct - Offanowed Costs	2,620,366
8. Unrestricted Indirect – Unallowed Costs	, ,
	408,102
8. Unrestricted Indirect – Unallowed Costs	408,102

I certify that the information contained herein conforms with the criteria in the OMB uniform administrative requirements guidance under 2 CFR 200 and education department general administrative regulations (EDGAR) 34 CFR parts 75.561 and 76.561 (b) and (c) is correct to the best of my knowledge and belief. No costs other than those incurred by this agency have been included in the indirect cost rate application. The same costs that have been treated as indirect costs have not been and will not be claimed as direct costs, and similar types of costs have been accorded consistent treatment. All expenditures detailed on the application form have been made, and records supporting them have been maintained and are available for audit.

We hereby apply for the indirect cost rates as listed above.

(Line 10 ÷ Line 7) x 100

	Board of Education.		
	June 25, 2020		
Date	Date		
	S. Cing / Kusan		
Superintendent or other authorized official	Craig Neuenswander, Director of School Finance		

Above rates were computed by using 2018-2019 actual data from USD budget on file with the State Department of Education. Supplementary data was furnished by the local education agency.



Title & Food Service Programs

)()5′	11 ATTICA	2020-2021
	1.	Unallowed Costs	80,976
	2.	Restricted Direct + Unallowed Costs	2,272,063
	3.	Restricted Indirect – Unallowed Costs	173,715
	4.	Restricted Recovery Under or Over	49,390
	5.	Restricted Net Cost - Unallowed Costs	223,105
	6.	Restricted Rate	9.82%
	7.	Unrestricted Direct + Unallowed Costs	2,086,210
	8.	Unrestricted Indirect - Unallowed Costs	359,568
	9.	Unrestricted Recovery Under or Over	89,660
	10.	. Unrestricted Net Cost – Unallowed Costs	449,228
	11.	. Unrestricted Rate (Line 10 ÷ Line 7) x 100	21.53%

I certify that the information contained herein conforms with the criteria in the OMB uniform administrative requirements guidance under 2 CFR 200 and education department general administrative regulations (EDGAR) 34 CFR parts 75.561 and 76.561 (b) and (c) is correct to the best of my knowledge and belief. No costs other than those incurred by this agency have been included in the indirect cost rate application. The same costs that have been treated as indirect costs have not been and will not be claimed as direct costs, and similar types of costs have been accorded consistent treatment. All expenditures detailed on the application form have been made, and records supporting them have been maintained and are available for audit.

We hereby apply for the indirect cost rates as listed above.

	Board of Education.		
	June 25, 2020		
Date	Date		
	S. Cing / Kusan		
Superintendent or other authorized official	Craig Neuenswander, Director of School Finance		

Above rates were computed by using 2018-2019 actual data from USD budget on file with the State Department of Education. Supplementary data was furnished by the local education agency.



Title & Food Service Programs

D0512	SHAWNFF	MISSION	PLIR	SCHOOLS
1 / (/) 1 /		1////)) 1 (/ / / /	1 ()1)) ((/ (/)

2020-2021

1.	Unallowed Costs	941,497
2.	Restricted Direct + Unallowed Costs	264,382,767
3.	Restricted Indirect – Unallowed Costs	11,102,840
4.	Restricted Recovery Under or Over	670,550
5.	Restricted Net Cost - Unallowed Costs	10,432,290
6.	Restricted Rate	3.95%
	(Line 5 ÷ Line 2) x 100	
7.	Unrestricted Direct + Unallowed Costs	238,869,557
8.	Unrestricted Indirect – Unallowed Costs	36,616,050
9.	Unrestricted Recovery Under or Over	2,247,480
10	. Unrestricted Net Cost – Unallowed Costs	38,863,530
11	. Unrestricted Rate(Line 10 ÷ Line 7) x 100	16.27%

I certify that the information contained herein conforms with the criteria in the OMB uniform administrative requirements guidance under 2 CFR 200 and education department general administrative regulations (EDGAR) 34 CFR parts 75.561 and 76.561 (b) and (c) is correct to the best of my knowledge and belief. No costs other than those incurred by this agency have been included in the indirect cost rate application. The same costs that have been treated as indirect costs have not been and will not be claimed as direct costs, and similar types of costs have been accorded consistent treatment. All expenditures detailed on the application form have been made, and records supporting them have been maintained and are available for audit.

We hereby apply for the indirect cost rates as listed above.

	Board of Education.
	June 25, 2020
Date	Date Date
Superintendent or other authorized official	Craig Neuenswander, Director of School Finance

Above rates were computed by using 2018-2019 actual data from USD budget on file with the State Department of Education. Supplementary data was furnished by the local education agency.

