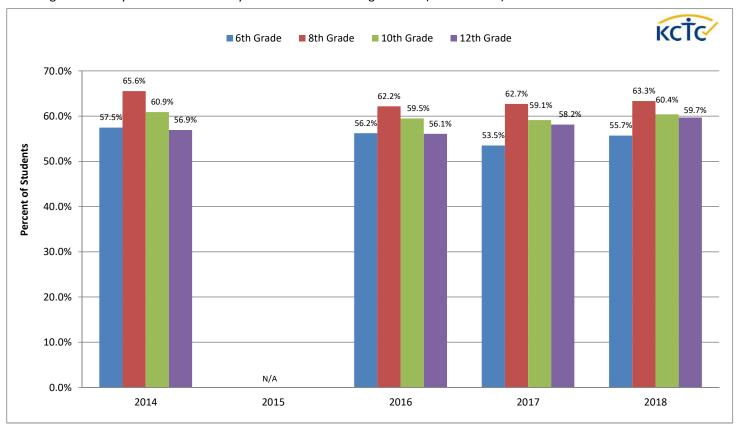


# **Kansas Bullying Data**

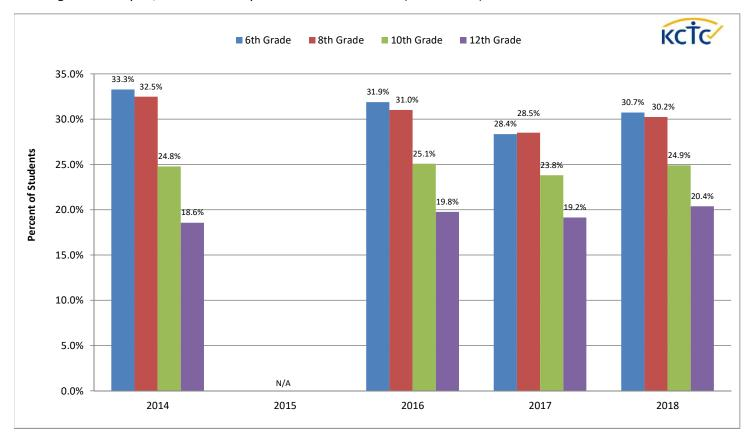
In this section of the report, you will find bullying profiles. This report contains information regarding student opinions and perceptions on bullying at school. The bars represent the percent of students who reported yes (sometimes, regularly, or every day) to each question.

Question:	2017-18		
	Total:	Middle School Students:	High School Students:
During this school year how often have you seen someone being bullied?	59.8%	59.5%	60.1%
During this school year, how often have you been bullied at school?	27.3%	30.5%	22.9%
During the past year, how often did you miss school because you felt unsafe, uncomfortable or nervous at school or on your way to or from school?	13.2%	13.6%	12.6%
During this past school year, how often have you had your property stolen or deliberately damaged, such as your car, clothing, or books?	20.6%	22.4%	18.2%
During the past 12 months, have you ever been electronically bullied? (Include being bullied through e-mail, chat rooms, instant messaging, websites, or texting.)	17.9%	17.5%	18.4%

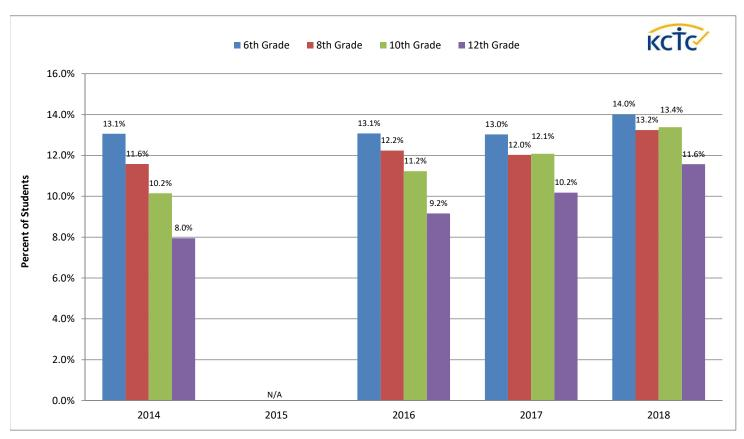
During this school year how often have you seen someone being bullied? (At least once)



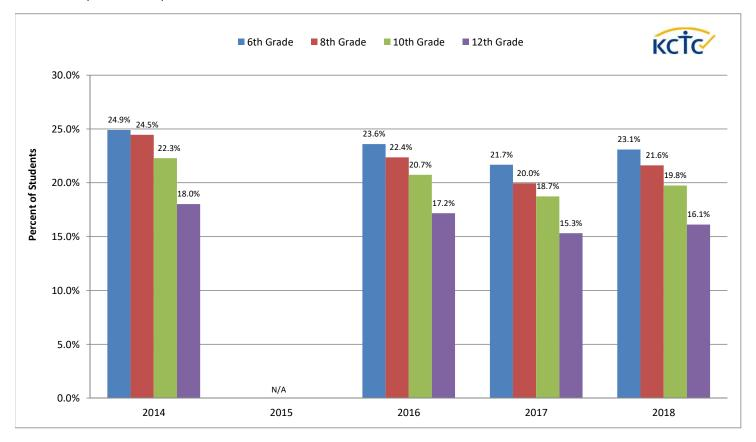
#### During this school year, how often have you been bullied at school? (At least once)



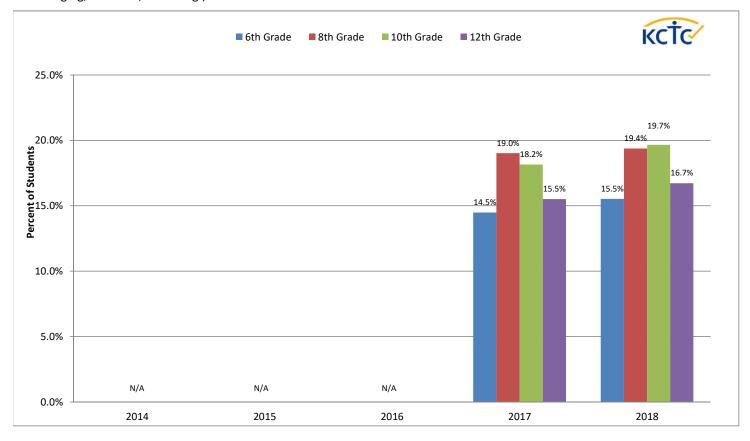
During the past year, how often did you miss school because you felt unsafe, uncomfortable or nervous at school or on your way to or from school? (At least once)



During this past school year, how often have you had your property stolen or deliberately damaged, such as your car, clothing, or books? (At least once)



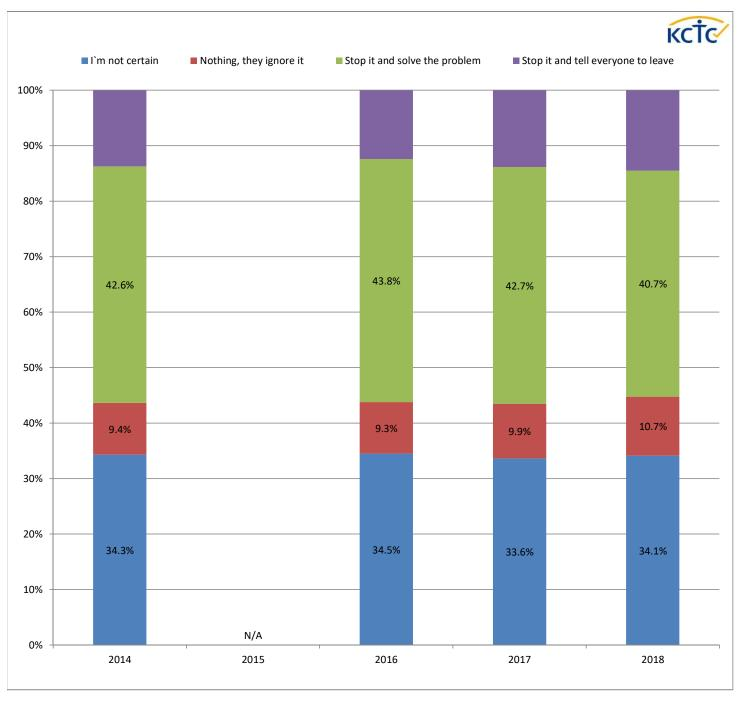
During the past 12 months, have you ever been electronically bullied? (Include being bullied through e-mail, chat rooms, instant messaging, websites, or texting.)



# **Bullying Detailed Answers**

## What do adults do at school when they see bullying?

Question:	2017-18		
	Total:	Middle School Students:	High School Students:
Stop it and solve the problem	40.7%	48.0%	30.8%
Stop it and tell everyone to leave	14.5%	12.1%	17.8%
I`m not certain	34.1%	30.9%	38.6%
Nothing, they ignore it	10.7%	9.1%	12.8%



### If you saw bullying at school, what would you do?

Question:	2017-18		
	Total:	Middle School Students:	High School Students:
I haven't seen any bullying	16.0%	13.3%	19.7%
Report it to a teacher or other adult	32.7%	39.4%	23.6%
Intervene to stop the bullying	35.7%	34.7%	37.2%
Ignore it as none of my business	12.2%	9.9%	15.4%
Nothing, just watch	2.4%	2.0%	3.0%
Join in	0.9%	0.8%	1.1%

