Putting all the pieces together: KCCMS/EDCS (LPR)/KIDS— STCO/Pathways





January 30, 2014

Agenda

- Introductions
- Overview
- 2013-2014 Data Reporting
 - Course—Kansas Course Code Management System (KCCMS)
 - Teacher—Educator Data Collection System (EDCS)/Licensed Personnel Report (LPR)
 - Student—Kansas Individual Data on Students (KIDS)—Student Course (STCO)
 - Pathways
- Data Flow
- Reporting Situations
- 2013-2014 Questions and Answers
- Help Resources

Introductions

- Jeannette Nobo and Jonathan Loppnow Kansas Course Code Management System (KCCMS)
- Lori Adams and Shane Carter Educator Data Collection System (EDCS)
- Kimberly Wright and Julie Cook KIDS Student Course (STCO)
- Angie Feyh Pathways

Overview

- This is a joint informational presentation incorporating KSDE representatives from:
 - Kansas Course Codes (KCCMS)
 - Teacher Education and Licensure (EDCS)
 - Kansas Individual Data on Students (KIDS)
 - Pathways
- This presentation will provide a brief overview of each system, but it is not designed to serve as training for any individual application.
- The presentation is intended to bring the shared reporting components of each application together and provide a greater understanding of how they are all interconnected for the 2013-2014 school year.

2013-2014 Data Reporting





- What is the KCCMS?
 - The metadata system for all the courses that your district offers Pre-K 12
- What is the purpose of the KCCMS?
 - Develop a standard state course code information system that can be used by schools on student transcripts
 - Maintain longitudinal student records electronically



- Purposes (continued):
 - Transmit course taking information from one student information system to another (electronic transcripts)
 - Meet federal reporting requirements
- What courses should be on the KCCMS?
 - Any and all courses that students have taken and may need to be part of their student's transcript



KCC SCHEMA

- Title
- Course Description
- Course Level
- High School Credit
- Sequence

KCC SCHEMA

- Grade Level
- Targeted Program
- Delivery Type
- College/Career
- Qualified Admissions



- Importance of Mapping
 - State Transcripts
 - Historical Information
 - Auditing
 - Reporting
 - EDCS
 - STCO
 - Pathways

KCC Identifier



The unique identifier given to each course the district has mapped in the Kansas Course Code Management System (KCCMS). This identifier includes all the course attributes indicated for the individual course during the mapping process in KCCMS.

KCC Identifier example for a first semester general Algebra I course: 02052G0.501214GGN Example										
02	052	G	0.50	1	2	14	G	G	N	
Subject Area Code	Course Identifier	Course Level	Credits	Sequence	Sequence Total	Grade Level (course)	Targeted Program	Delivery Type	College/ Career	
								Na	Ms Field	

KCCMS Unique Identifier/Duplication Fields

- C2 <u>Local</u> Subject Area
- C4 <u>Local</u> Course Identifier
- The entire KCC ID comprised of following Import fields
 - C16 <u>State</u> Subject Area Code;
 - C17 State Course Identifier;
 - C7 Course Level;
 - C8 Credits;
 - C9 Sequence;
 - C10 Sequence Total
 - C11 Grade Level
 - C12 Targeted Program
 - C13 Delivery Type and
 - C14 College Career
- AND
- C18 Effective Date

KCCMS Unique Identifier/Duplication Fields

- The Unique Identifier fields keep a course unique in KCCMS
- The same fields play a role as "Duplication Rule Fields" as during an upload from a school the system looks at these fields to determine if the course is an update of an existing course or an entirely new course.

2013-2014 - EDCS



- Purpose:
 - Collect information about the professional and demographic characteristics of district staff across the state of Kansas.
 - Data is collected at the individual level and compiled in aggregate form for use by educational researchers, school districts, the KS Board of Education, and the United States Department of Education.
- The FTE Assignments will not allow a particular course code until the district has mapped their local courses in the Kansas Course Code Management System (KCCMS).

EDCS

Return to App List

User Manual

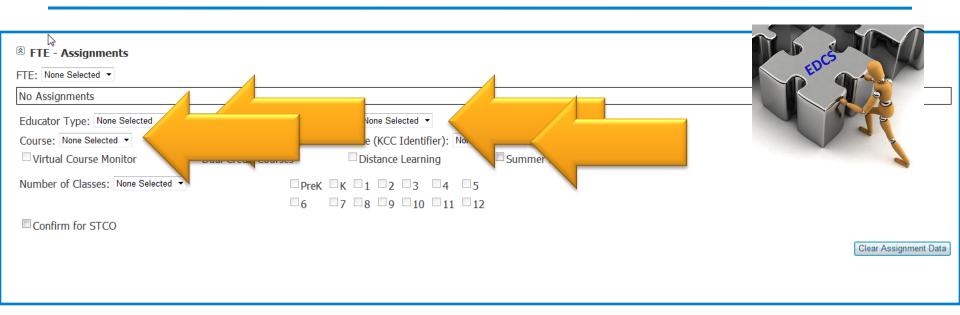
User: adamsdistrict District: D0202 Building: 0000 Access Level: District School Year: 2013 Staff Data > Find/Update Staff

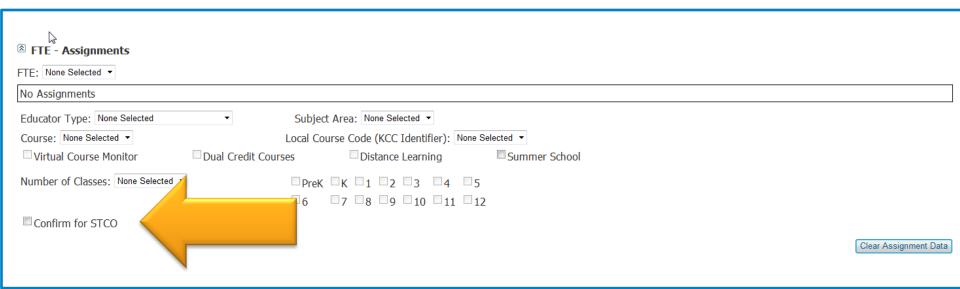


Bottom of Page

Top of Page

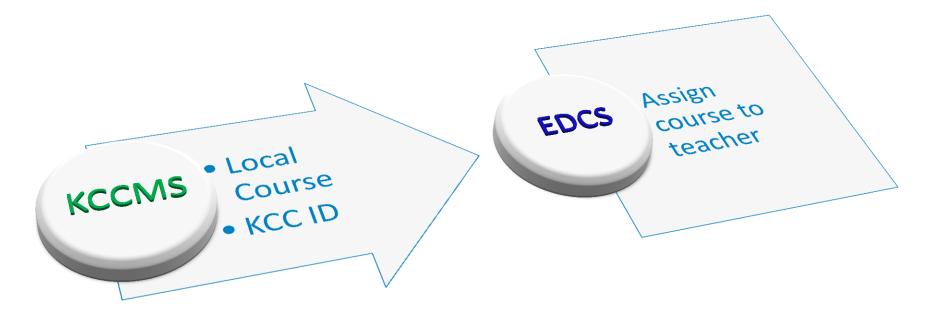
Logout	District:	D0202 - Turner-Kans	sas City	Building: No	one Selected	•		SSN (000000	000):	
Welcome	Educator	r ID:		DO	OB (MM/DD/YYYY):			Email:		
∃ Staff Data	First Nar	ne:		Mic	ddle Name:			Last Name:		
Import Text Files									Search	Clear Form
Roll Over Data	Sear	rch Results								
Find/Update Staff		Building		SSN - Last 4	<u>Last Name</u>	First Name	Middle Name	DOB	Educator ID	
Add New Staff	View	0168	Add Building	8746	Adams	Jane	С	1/23/1947	1226398669	<u>Delete</u>
Exited Staff	<u>View</u>	0164	Add Building	7748	adams	lori		8/15/1983	8797311545	<u>Delete</u>
Delete Data	<u>View</u>	0154	Add Building	3333	Doe	Jane	S	7/11/1983		<u>Delete</u>
Evaluation Roles	<u>View</u>	0168	Add Building	7824	Hughes	Rhonda	Kay	7/4/1963	4564978241	<u>Delete</u>
Assign Evaluator	<u>View</u>	0154	Add Building	6789	Smith	Jane	Ann	1/1/1961	123456789a	<u>Delete</u>
Assign Observer	Prof	ile Details					Tro	ining Data	1	
☐ License Personnel Report	 	- Assignments					77 G	nning Bata		
Submit		g								
LPR Guide										
Reports										
Info for STCO										
Summary Reports										
EDCS Data Reports										
SAR Report										
LPR Data Reports										





2013-2014 - EDCS





2013-2014 - KIDS: STCO

- Kansas Individual Data on Students (KIDS)
 - Student-level data collection system
 - School and/or district-level staff submit data to KIDS several times a year
 - Batch upload process based on data in local SIS no direct data entry
 - Student Course (STCO)
 - Gathers data on the courses students are enrolled in
 - Provides a course outcome for each course



2013-2014 - KIDS: STCO

- STCO records are used to populate multiple applications to provide a link between teachers, courses, and students
- STCO Records are used to report the students' outcomes (pass, fail, etc.) in courses taught by staff reported in EDCS
- Current STCO Records, Current Year Credit by Student, Info for STCO, and the Student Course Discrepancy Report are available to verify data submitted on STCO records

2013-2014 - KIDS: STCO



- The STCO Submission Window will close on August 15, 2014.
- However, important items to consider:
 - STCO records for students completing Pathways courses should be submitted by 6/15/2014 to be populated into the Pathways application in time for career and tech ed. staff to finish CTE reporting.
 - Any teacher/course modifications that need to be made in EDCS after the LPR snapshot is taken must be made before EDCS and KCCMS close for updates.

2013-2014 - KIDS—STCO





- School Identifier
- State Educator Identifier
- KCC ID
- Local Course ID

EDCS



All STCO Records



Pathways Authenticated Application



- Fully automated system for the Career and Technical Education (CTE) for Career Pathway Program of Study Applications (CPPSA)
 - Create new CPPSAs and maintenance for existing CPPSAs
 - Pathways are approved for Perkins and state CTE funding
- CTE Student Data Management function is dependent on EDCS and STCO for data.
 - Assign and update students in pathways as concentrators who exit, concentrators, or participants
 - Complete student follow-up for past concentrators who exited
- PathwaysHelpDesk@ksde.org
- Pathways Help Desk #'s
 - Martin Kollman-785.296.2307
 - Sherry Webb-785.296.3784
 - Angie Feyh-785.296.4908

PATHWAYS VIEW/PRINT OF COURSES

Log into Pathways and click on MY CPPSAs in the left side menu. Select the Approved by KSDE status and the appropriate school year. Click on View/Filter CPPSAs, and all the approved pathways for your district or building (depending on your Access Level) will be listed. In the Action column, select View/Print next to the pathway you want to see. At this point, you have the ability to print the Pathway on paper or to a PDF file.

SECTION III: CTE COURSE INFORMATION & CTSOS

Pathway Design

1: [38001] Introduction to Industrial Technology (REQUIRED)

Introductory Level

NOTES: Introduction to Industrial Technology-This is a 0.5 credit course.

Local Course Title	Credits	Kansas Course Code
Intro to Industrial Tech (1 of 1)	0.50	38001G0.501115GGX
Course Origination Year: N/A		

2: [17015] Commercial Construction Careers

Technical Level

NOTES: May be offered for 1 credit, or as two 0.5 credit courses that equal 1 credit.

FUNDED

This course has not been mapped in KCCMS

2: [17007] Cabinetmaking

Technical Level

NOTES: Cabinetmaking & Furniture Design I. May be offered for 1 credit, or as two 0.5 credit courses that equal 1 credit.

FUNDED

Local Course Title	Credits	Kansas Course Code	
Cabinetmaking & Furniture Design I (1 of 2)	0.50	17007G0.501216GGF	
Course Origination Year: N/A			
Cabinetmaking & Furniture Design I (2 of 2)	0.50	17007G0.502216GGF	
Course Origination Year: N/A			

3: [38007] Cabinet & Furniture Design II

Application Level

NOTES: Cabinetmaking & Furniture Design II. Must offer Cabinetmaking & Furniture Design I (or la & Ib) before this course. May be offered for 1 credit, or as two 0.5 credit courses that equal 1 credit.

FUNDED

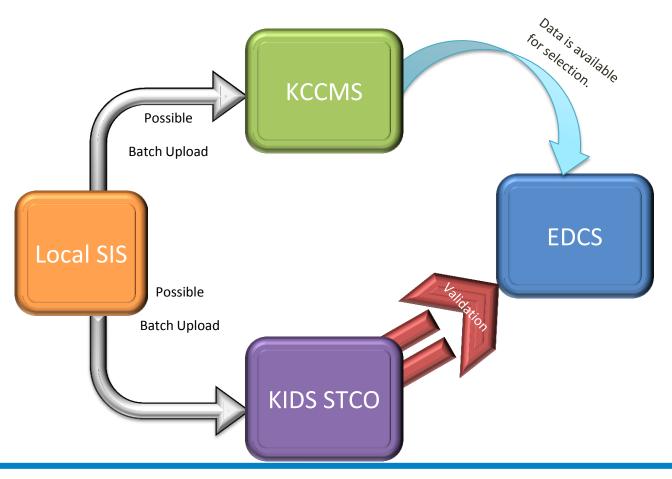
Local Course Title	Credits	Kansas Course Code
Cabinetmaking & Furniture Design II (1 of 2)	0.50	38007G0.501217GGF
Course Origination Year: N/A		
Cabinetmaking & Furniture Design II (2 of 2)	0.50	38007G0.502217GGF
Course Origination Year: N/A		

2013-2014 Data Flow

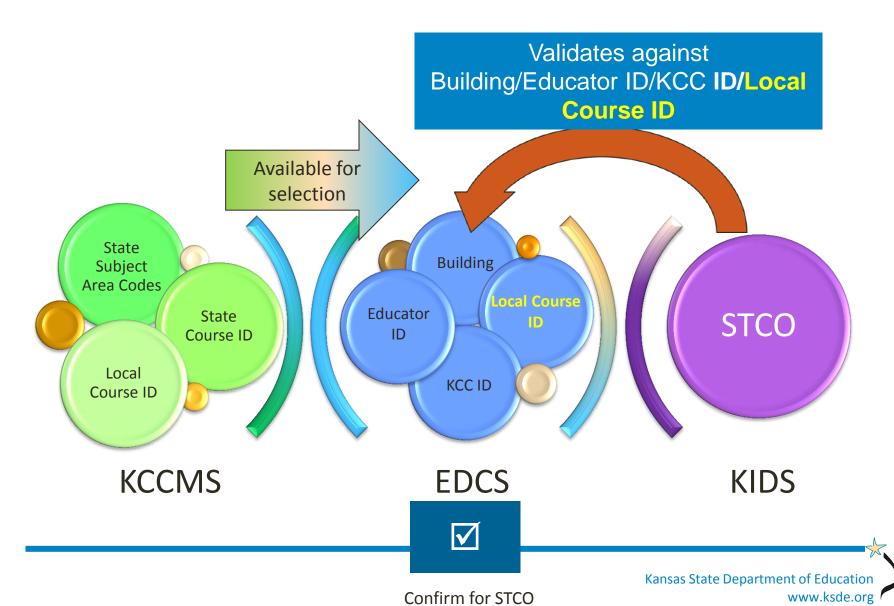


2013-2014 Data Flow

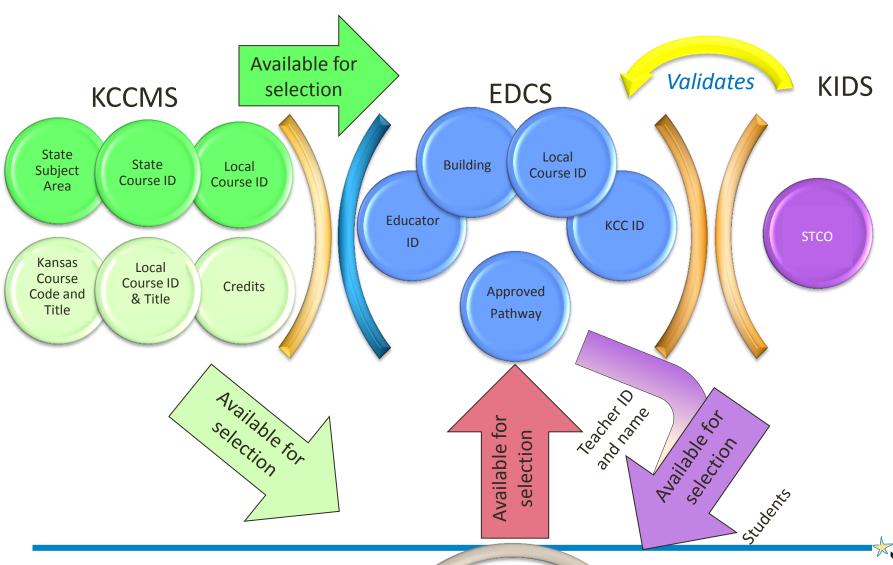
Your local Student Information System (SIS) is the master source for all of your data that you report to KSDE.



2013-2014 Data Flow



2013-2014 Data Flow with Pathways





Course—Teacher—Student Data Reporting Timeline 2013-2014

	System	2013-2014 School Year									2014-2015 School Year				
aystem		Aug- 2013	Sep- 2013	Oct- 2013	Nov- 2013	Dec- 2013	Jan- 2014	Feb- 2014	Mar- 2014	Apr- 2014	May- 2014	Jun- 2014	Jul- 2014	Aug-2014	Sep-2014
	KCCMS* 2013-14 Course Mapping						2014-15 Course Mapping								
2				201	13-14 Edu	cator Assi	gnments	LPR Sna	oshot take	n March 3	1)				
yster	EDCS*						Educator iments								
e Sy		12-13 STCO													
Source	KIDS*	KIDS Version 9.0 2013-14 STCO submissions **2013-14 STCO CTE Course Outcomes due: June 15th for Pathways Data Management													
			2010-14 0100 012 obuide outcomes due. June 10 101 Patiways Data Management								rsion 10.0 5 STCO				

SI	Pathways***	2013-14 Assign & Upda Students Pathways Submissions for 2014-15 Pathways Submissions for 2014-15 Once STCO records have been sent to KIDS with a passing couloutcome, schools may assign a update students.					en course		
ster			KSDE Review of 2014-15 Career Pathways and Schools submit revisions for 2014-15 Pathways						-
Dependent Systems		Fall KELI-4F							
흏	Success in Schools	Home Practice	s						
be	3010013	Classro	Classroom Practices Spring					l	
å				KELI-4F					
	K-Fit		K-FIT Reporting						
	KWIET		KWIET Available for Instructional Use						

School Year 2013-2014 Version 3.04



Reporting high school courses taken by 8th grade students (Not CTE courses):

KCCMS:

- If the student is receiving high school credit for the course, map the course to the secondary course code the student is receiving credit for.
- If the student is receiving middle school credit for the course, map the course to the middle school course code the student is receiving credit for.

EDCS:

- If the course is mapped to a secondary course code and taught at the high school, report the teacher and the course at the high school using the educator type "secondary teacher"
- If the course is mapped to a secondary course code and taught at the middle school, report the teacher and the course at the middle school using educator type "secondary teacher"
- If the course is mapped to a middle school course code and taught at the middle school, report the teacher and the course at the middle school using educator type "middle school teacher"

STCO:

- If the course is taught at the high school, STCO records must come from the high school with the same Educator ID, Building ID, Local Course ID, and KCC ID as reported in the EDCS.
- If the course is taught at the middle school, STCO records must come from the middle school with the same Educator ID, Building ID, Local Course ID, and KCC ID as reported in the EDCS.

Reporting Introductory CTE courses taken by 7th and 8th grade students (The College Career Field in KCCMS for Seventh and Eighth Grade CTE Introductory Courses)

- In order to ensure proper coding of any CTE course, whether in an approved CTE pathway or not, the following instructions on coding middle school introductory CTE courses are being provided.
- Please remember that the Kansas Course Codes Management System (KCCMS), the Educator Data Collection System (EDCS), the Career and Technical Education (CTE) Pathway application, and the KIDS system (STCO recods) all communicate with each other.
- When implementing the following changes, it is important that the EDCS report for your district/school has not been completed yet.

1. Middle School Introductory CTE Course NOT Part of a Pathway

- If your district has a middle school introductory Career and Technical Education (CTE) course that is NOT going to be part of a pathway, then that course should be coded with a "T" in the College/Career field in the Kansas Course codes Management System (KCCMS).
- This course should have a middle school course number. Coding of CTE courses with a "T" indicates that the course is a CTE course that is not part of an approved pathway.
- Please make any necessary changes to these courses in the KCCMS before your Educator Data Collection System (EDCS) report is completed for your school/district. Any course coded with a "T" should be found under secondary teacher in EDCS.
- It is okay to make changes directly to a course record in KCCMS that is not part of an approved pathway for this purpose.

1. Middle School Introductory CTE Course NOT Part of a Pathway

- If a course is not part of a pathway and is mapped under the secondary course code i.e. "12XXX" (for a business course), the district may add the assignment to a middle school teacher by selecting Educator Type "Secondary".
- EDCS will not allow a district to select "8" for the grade level.
- EDCS will allow selections of grades "9-12" only.
- The district may select "9" for the grade level in this instance though the course is at the middle school.
- EDCS does not allow grades under "9" for selection if the Educator Type is "Secondary".

2. Middle School Introductory CTE Course Part of a Pathway, Not Funded

- Any course in your middle school that will be used as an introductory course (not funded and in an approved pathway) needs to be coded to a high school course number.
- The Kansas course code still needs to indicate the 8th grade level (code 13).
 - EDCS Instructions:
 - The district would need to add the teacher to the High School building, select the Educator Type "Career and Technical Education", select the appropriate pathway and course, and select "8" for grade level.
 - This is a work around since EDCS will not allow a user the option to select pathways in a middle school building.

STCO Instructions:

- The STCO record must be submitted with the Educator School Identifier as the high school building number.
- The Student's Accountability School Identifier and the Student's Attendance School Identifier still be sent as the middle school building number.

Current Middle School Introductory CTE Course - Additional Guidance

- Any middle school course <u>currently</u> approved <u>in KCCMS</u> and <u>Pathways</u> coded with "E" has been changed automatically by KSDE to an "X."
 - This action will allow you to select that course as part of a pathway application for the 2014-2015 school year, and should allow you to select this course in EDCS for this school year, if it was part of your approved 2013-2014 Pathway application.
 - If you changed the "E" to a "T," you will need to email the Pathways help desk <u>pathwayshelpdesk@ksde.org</u>.
- A course with a "T" will not populate in Pathways.

2013-2014 Questions and Answers



Q & A - KCCMS

- What happens if I change an existing course in KCCMS and when shouldn't I change a course?
 - KCCMS is metadata, therefore it is the starting point. It is not so much about changing a course in KCCMS, whether that be updating or adding a course that has been duplicated, but more about the impact of that change in the other programs such as Pathways, EDCS and STCO. There is definitely a correct way to update, duplicate and add courses to avoid additional unwanted courses in the KCCMS.

How can I change/Update or duplicate a course?

- Manual Method
 - Sign into KCCMS,
 - go to "Local Courses" tab,
 - then Add/Modify/Export"



- Change/Update or Duplicate a course continued:
 - find the course; click "Edit" next to it

Applications	Add	/Modify/Ex	port Co	urses				
Local Courses	Orga	anization:		~	Local Course 1	itle Keyword(s):	
☑ Upload Courses ☑ Add/Modify/Export Courses	Effe Star		:		Expiration Dat	e Range:		
	Coul	rse Status: All rse Data Status: ncomplete Co	SANTONES I	Mapped □Unmapp Add New Course	eu	ourses		
		Subject Area	Identifier	Title/Descriptor	Effective Date	Expiration Date	Last Edited On	
	Edit	English Language and Literature	1100	FRESHMAN ENGLISH This course will incorporate the study of literature with grammar, usage, and	7/1/2013		1/29/2014 10:23:27 AM	Delete

Changes/Updates

make changes to original and click "Update" on left, changes are

saved

Course Title: * FRESHMAN ENGLISH 1100 Course Level: * Cerdits: * General (G)	t Area: *	Subject Area Code: *		Descriptor: *
Course Itile: * Course Identifier: * FRESHMAN ENGLISH 1100 Course Level: * General (G)	Language and Literature	01		This course will incorporate the study
FRESHMAN ENGLISH Course Level: * General (G)	Title: *	Course Identifier: *		of literature with grammar, usage, and
Course Level: * General (G)				
General (G) Interpretation Date: College/Career:* Sepiration Date: Sepiration Date: Sepiration Date: Subject Area Code: Of 1 (Polish Language and Literature (secondary))				evaluative tool. In addition, students
Sequence:* Grade Level:* 9th Grade (14) Targeted Program: * General (G) College/Career:* Not dual credit (N) State Course Data Subject Area Code: 01 (English Language and Literature (secondary)) Course Identifier: 01 (9th grade) Descriptor: English/Language Arts I (9th grade) Descriptor: English/Language Arts I (9th grade) Descriptor: English/Language and Literature due to the program of the progr		or dures.		will study the elements of the short
Sequence:* Y Of Y Pth Grade Level:* Starte Course I dentifier: O1 (001: English/Language and Literature (secondary)) Course I dentifier: O1 (001: English/Language Arts I (9th grade)) Descriptor: English/Language Arts I (9th grade) ourses build upon students' prior knowledge of grammar, vocabulary usage, and the mechanics of writing and usually include the four aspects of language use: reading, writing speaking, and listening. Typically, these courses introduce and define various genres of literature, with write exercises often linked to reading selections.	I (G) 🔻	1.00		
Targeted Program: * Delivery Type: * General (G) V	.co.*	Cuado Lovoli*		
Targeted Program: *			V	
General (G) General (G) General (G) College/Career:* Not dual credit (N) Effective Date: * Expiration Date: 07/01/2013 STATE COURSE DATA Subject Area Code: 01 (English Language and Literature (secondary)) Course Identifier: 001 (001: English/Language Arts I (9th grade)) Descriptor: English/Language Arts I (9th grade) to usually include the four aspects of language use: reading, writing speaking, and literaing. Typically, these courses introduce and define various genres of literature, with write exercises often linked to reading selections.	OI I V	sui didue (14)	•	
General (G) General (G) General (G) College/Career:* Not dual credit (N) Effective Date: * Expiration Date: 07/01/2013 STATE COURSE DATA Subject Area Code: 01 (English Language and Literature (secondary)) Course Identifier: 001 (001: English/Language Arts I (9th grade)) Descriptor: English/Language Arts I (9th grade) to usually include the four aspects of language use: reading, writing speaking, and literaing. Typically, these courses introduce and define various genres of literature, with write exercises often linked to reading selections.	ed Program: *	Pelivery Type: *		
College/Career:* Not dual credit (N) Effective Date: * Expiration Date: 07/01/2013 STATE COURSE DATA Subject Area Code: 01 (English Language and Literature (secondary)) Course Identifier: 001 (001: English/Language Arts I (9th grade)) Descriptor: English/Language Arts I (9th grade) courses build upon students' prior knowledge of grammar, vocabulary usage, and the mechanics of writing and usually include the four aspects of language use: reading, writing speaking, and listening. Typically, these courses introduce and define various genres of literature, with write various genres of literature, with write various of the linked to reading selections.			7	
Not dual credit (II) Effective Date: * 07/01/2013 STATE COURSE DATA Subject Area Code: 01 (English Language and Literature (secondary)) Course Identifier: 001 (001: English/Language Arts I (9th grade)) Descriptor: English/Language Arts I (9th grade) courses build upon students' prior knowledge of grammar, vocabulary usage, and the mechanics of writing and usually include the four aspects of language use: reading, writing speaking, and listening. Typically, these courses introduce and define various genres of literature, with write exercises often linked to reading selections.				
Not dual credit (II) Effective Date: * 07/01/2013 STATE COURSE DATA Subject Area Code: 01 (English Language and Literature (secondary)) Course Identifier: 001 (001: English/Language Arts I (9th grade)) Descriptor: English/Language Arts I (9th grade) courses build upon students' prior knowledge of grammar, vocabulary usage, and the mechanics of writing and usually include the four aspects of language use: reading, writing speaking, and listening. Typically, these courses introduce and define various genres of literature, with write exercises often linked to reading selections.	:/Career:*			
STATE COURSE DATA Subject Area Code: 01 (English Language and Literature (secondary)) Course Identifier: 001 (001: English/Language Arts I (9th grade)) Descriptor: English/Language Arts I (9th grade) to use suild upon students' prior knowledge of grammar, vocabulary usage, and the mechanics of writing and usually include the four aspects of language use: reading, writing speaking, and listening. Typically, these courses introduce and define various genres of literature, with writing exercises often linked to reading selections.			~	
STATE COURSE DATA Subject Area Code: 01 (English Language and Literature (secondary)) Course Identifier: 001 (001: English/Language Arts I (9th grade)) Descriptor: English/Language Arts I (9th grade) to use suild upon students' prior knowledge of grammar, vocabulary usage, and the mechanics of writing and usually include the four aspects of language use: reading, writing speaking, and listening. Typically, these courses introduce and define various genres of literature, with writing exercises often linked to reading selections.	()			
STATE COURSE DATA Subject Area Code: 01 (English Language and Literature (secondary)) Course Identifier: 001 (001: English/Language Arts I (9th grade)) Descriptor: English/Language Arts I (9th grade) to use suild upon students' prior knowledge of grammar, vocabulary usage, and the mechanics of writing and usually include the four aspects of language use: reading, writing speaking, and listening. Typically, these courses introduce and define various genres of literature, with writing exercises often linked to reading selections.				
STATE COURSE DATA Subject Area Code: 01 (English Language and Literature (secondary)) Course Identifier: 001 (001: English/Language Arts I (9th grade)) Descriptor: English/Language Arts I (9th grade) courses build upon students' prior knowledge of grammar, vocabulary usage, and the mechanics of writing and usually include the four aspects of language use: reading, writing speaking, and listening. Typically, these courses introduce and define various genres of literature, with wri exercises often linked to reading selections.	ve Date: *	expiration Date:		
Subject Area Code: 01 (English Language and Literature (secondary)) Course Identifier: 001 (001: English/Language Arts I (9th grade)) Descriptor: English/Language Arts I (9th grade) courses build upon students' prior knowledge of grammar, vocabulary usage, and the mechanics of writing and usually include the four aspects of language use: reading, writing speaking, and listening. Typically, these courses introduce and define various genres of literature, with writing secretics of the linked to reading selections.	013			
Subject Area Code: 01 (English Language and Literature (secondary)) Course Identifier: 001 (001: English/Language Arts I (9th grade)) Descriptor: English/Language Arts I (9th grade) courses build upon students' prior knowledge of grammar, vocabulary usage, and the mechanics of writing and usually include the four aspects of language use: reading, writing speaking, and listening. Typically, these courses introduce and define various genres of literature, with writing secretics of the linked to reading selections.				
01 (English Language and Literature (secondary)) Course Identifier: 001 (001: English/Language Arts I (9th grade)) Descriptor: English/Language Arts I (9th grade) courses build upon students' prior knowledge of grammar, vocabulary usage, and the mechanics of writing and usually include the four aspects of language use: reading, writing speaking, and listening. Typically, these courses introduce and define various genres of literature, with writing and usually include the four aspects of language use: reading, writing speaking, and listening. Typically, these courses introduce and define various genres of literature, with writing and use of the linked to reading selections.	COURSE DATA			
Course Identifier: 001 (001: English/Language Arts I (9th grade)) Descriptor: English/Language Arts I (9th grade) to use students' prior knowledge of grammar, vocabulary usage, and the mechanics of writing and usually include the four aspects of language use: reading, writing speaking, and listening. Typically, these courses introduce and define various genres of literature, with wriexercises often linked to reading selections.				
001 (001: English/Language Arts I (9th grade)) Descriptor: English/Language Arts I (9th grade) courses build upon students' prior knowledge of grammar, vocabulary usage, and the mechanics of writing and usually include the four aspects of language use: reading, writing speaking, and listening. Typically, these courses introduce and define various genres of literature, with wriexercises often linked to reading selections.		e (secondary))		
Descriptor: English/Language Arts I (9th grade) courses build upon students' prior knowledge of grammar, vocabulary usage, and the mechanics of writing and usually include the four aspects of language use: reading, writing speaking, and listening. Typically, these courses introduce and define various genres of literature, with wri exercises often linked to reading selections.		(9th grade))		
English/Language Ats I (oth grade) courses build upon students' prior knowledge of grammar, vocabulary usage, and the mechanics of writing and usually include the four aspects of language use: reading, writing speaking, and listening. Typically, these courses introduce and define various genres of literature, with wri exercises often linked to reading selections.				
speaking, and listening. Typically, these courses introduce and define various genres of literature, with wri exercises often linked to reading selections.	/Language Arts I (9th grade			
exercises often linked to reading selections.				
			na acimic variot	as gent as of increasing, man writing
Update Cancel * Required Information Update/Duplicate	Cancel * Paguired To	Un	date/Duplicate	

Duplicate a course

make changes to original and click "Update/duplicate" on right, changes are saved and a new template becomes available for adding to the

KCCMS

Subject Area: *	Subject Area Code: *	Descriptor: *
English Language and Literature	01	This course will incorporate the study
Course Title: *	Course Identifier: *	of literature with grammar, usage, and vocabulary. Composition will also be
FRESHMAN ENGLISH	1100	taught using the six-trait model as an
Course Level: *	Credits:*	evaluative tool. In addition, students will study the elements of the short
General (G) ✓	1.00	story and be introduced to poetry,
Sequence:*	Grade Level:*	drama, and fiction. Oral presentations may be required to help students
1 v of 1 v	9th Grade (14)	develop communication skills.
Targeted Program: *	Delivery Type: *	
General (G)	General (G)	
College/Career:*		
Not dual credit (N)		
		~
Effective Date: *	Expiration Date:	
07/01/2013		
STATE COURSE DATA		
Subject Area Code: 01 (English Language and Liter	ature (secondary))	
Course Identifier: 001 (001: English/Language Art	ts I (9th grade))	
Descriptor:		
		knowledge of grammar, vocabulary, word
English/Language Arts I (9th gr usage, and the mechanics of w	riting and usually include the four aspec	
English/Language Arts I (9th gr usage, and the mechanics of w speaking, and listening. Typical	riting and usually include the four aspectly, these courses introduce and define v	ts of language use: reading, writing, arious genres of literature, with writing
English/Language Arts I (9th gr usage, and the mechanics of w	riting and usually include the four aspectly, these courses introduce and define v	

For full details see

2013-2014 KCCMS Duplication Feature

instructions on the KCCMS web page under Kansas Course Code Management System (KCCMS) Documents or find it on the Welcome tab when you sign into KCCMS.

How can I change fields in a course that is already in KCCMS?

2. Upload Method

- See Updating instructions: <u>"2013-2014 Updating KCCMS Courses via Upload or Manually"</u> on the KCCMS web page at KCCMS Web page: <u>http://tinyurl.com/kansascoursecodes</u> or on the right side when you sign into the KCCMS application.
- Can only change these fields via upload:
 - C3 Local Subject Area Code
 - C5 Local Course Title
 - C6 Local Course Descriptor
 - C19 Expiration Date

- What should I do with my courses in the KCCMS if I no longer will have that pathway the following year?
 - 1. If the course is currently being taught as a pathway course edit that course with an expiration date of 6/30/2014.

What should I do with my courses in the KCCMS if I will no longer have that pathway the following year, but I still will be teaching the course?

The necessary fields to look at are:

- Local Course ID (if it is going to change)
- Credits
- Sequence
- College/Career needs to be changed in the new course with a "T"

Remember if a full year course you need to have two courses and sequenced appropriately.

- Course no longer pathway but still teaching
 - 1. If the course is currently being taught as a pathway course edit that course with an expiration date of 6/30/2014.
 - 2. Make sure that you hit update/duplicate so that you can add a new course by just changing the necessary fields.

- When and how can I delete a course I don't use anymore?
 - KSDE recommends that courses not be deleted but expired instead.
 - What can be deleted
 - Courses added by mistake
 - unmapped courses which will never be mapped
 - any duplicate course that has never been used in any KSDE programs

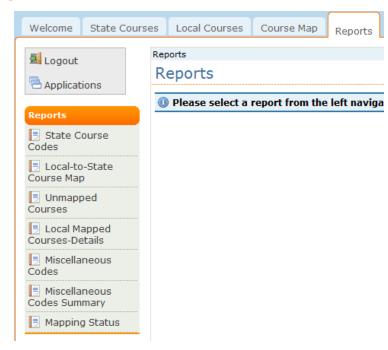
- How can I delete a course I don't use anymore?
 - To delete a course go to your local courses tab, then select add/Modify/Export courses, search for the course you want to delete and then hit the delete button on the right hand side.

- Why should I retire a course instead of deleting it?
 - Historical
 - Auditing
 - Reporting
 - Program

- Should I make multiple copies of a course if we offer the course by different teachers or different sections?
 - The only time to have multiple courses in your system is if the targeted program is different; or
 - You have a pathway course for which students are not to be counted for Senate Bill 155. At this time you should have another course in the system with college/career code of "T".

What useful reports can I get from the KCCMS?

Utilizing the reports tab in the KCCMS



you will find the following downloadable reports:

What useful reports can I get from the KCCMS?

Utilizing the reports tab in the KCCMS you will find the following downloadable reports:

- State Course Codes This is the entire list of Kansas Course Codes in the KCCMS.
- **Local to State Course Map** A side to side comparison list with course descriptions of your local course code and the state course code to which it was mapped.
- Unmapped Courses —A listing of the courses in KCCMS that have not been mapped to a state course code.
- Local Courses Mapped Details —A detailed report showing you the entire local and state course information. This report can be filtered by areas if needed.
- Miscellaneous Codes A list of your courses with a state miscellaneous code.
- Miscellaneous Codes Summary A list of subject areas with the number of miscellaneous codes in each subject area
- Mapping Status A list by subject area indicating how many courses in each subject area are mapped.

Question: How can I tell if a course was actually included in an approved pathway since it was completed last school year?

Answer: Log into Pathways and click on MY CPPSAs in the left. side menu. Select the Approved by KSDE status and the appropriate school year. Click on View/Filter CPPSAs, and all the approved pathways for your district or building (depending on your Access Level) will be listed. In the Action column, select View/Print next to the pathway you want to see. At this point, you have the ability to print the Pathway on paper or to a PDF file.

SECTION III: CTE COURSE INFORMATION & CTSOS

2: [17015] Commercial Construction Careers

Pathway Design

1: [38001] Introduction to Industrial Technology (REQUIRED) NOTES: Introduction to Industrial Technology-This is a 0.5 credit course.								
Local Course Title	Credits	Kansas Course Code						
Intro to Industrial Tech (1 of 1)	0.50	38001G0.501115GGX						
Course Origination Year: N/A								

NOTES: May be offered for 1 credit, or as two 0.5 c	realt courses ti	nat equal 1 credit. FUNDED
This course has not been mapped in KCCMS		
2: [17007] Cabinetmaking		Technical Level
NOTES: Cabinetmaking & Furniture Design I. May a credit courses that equal 1 credit.	be offered for 1	credit, or as two 0.5
Local Course Title	Credits	Kansas Course Code
Cabinetmaking & Furniture Design I (1 of 2)	0.50	17007G0.501216GGF
Course Origination Year: N/A		
Cabinetmaking & Furniture Design I (2 of 2)	0.50	17007G0.502216GGF
Course Origination Year: N/A		•

3: [38007] Cabinet & Furniture Design II NOTES: Cabinetmaking & Furniture Design II. Must offer Cabinetmaking & Furniture Design I (or la & Ib) before this course. May be offered for 1 credit, or as two 0.5 credit Courses that equal 1 credit.

Local Course Title	Credits	Kansas Course Code
Cabinetmaking & Furniture Design II (1 of 2)	0.50	38007G0.501217GGF
Course Origination Year: N/A		
Cabinetmaking & Furniture Design II (2 of 2)	0.50	38007G0.502217GGF
Course Origination Year: N/A		

Technical Level

Question: How should I mark a course in the college/career field in KCCMS if I want the course to be in an upcoming Pathways application?

CTE Course Mapping Designations

DESIGNATION	.5 FUNDED	APPROVED IN PATHWAY	EARNS COLLEGE CREDIT
F	Yes	Yes	No
L	No	Yes	Yes
X	No	Yes	No
Т	No	No	No
R	No	No	Yes

Question: What happens if I changed a Pathways course in KCCMS? **Answers:**

- Please contact your Pathways consultant or the Pathways Help Desk.
- If these records are accidentally changed, besides the Local Identifier and Title, they will go into a pending status in KCCMS. Pathway course records in a pending or incorrect status will error out in EDCS and STCO. The Pathway consultant will have to reapprove these courses.
- The CTE courses (F,L, X) that are in an approved pathway for your district should NOT have any fields in KCCMS changed except possibly - The Local Course Identifier and the Local Course Title. These two fields may be changed for local reasons on the Add/Modify/Export Screen in KCCMS only. Do not try to change Pathways courses with an upload. This will result in a lot of duplicate records in KCCMS.

The best practice is to NOT change Pathway courses once they have been saved in an approved pathway if you can at all help it.

Question: I have a CTE course that is approved in KCCMS, but the course is not available for selection in EDCS what is the issue?

Example: I mapped a CTE course with a local course ID as FACS-22a. I find the course in EDCS as FACS-22 which is not the same as the approved course I have listed in KCCMS.

Answer: Most likely you edited a course that was already approved in a pathway. The course will show approved in KCCMS, but the original course which was approved in a pathway will show in EDCS. Each course has a unique five digit identifier. You must contact the pathways help desk to resolve this issue. The pathways helpdesk will need to adjust the course information associated with the unique five digit identifier. Once the course information is fixed, you may select the course in EDCS.

Question: I mapped a course in KCCMS as a dual credit course. How do I report the assignment in EDCS?

Example I: A career technical education course taught at the local community college by a community college staff member.

Answer: If a college faculty member teaches the dual credit course, you will add the assignment to the licensed personnel member in your district who is in charge of the program. The licensed personnel member may be a principal, counselor, teacher, or other licensed personnel member. You will select the Dual Credit Check box. The Dual Credit check box is available to allow College faculty to provide instruction without kicking out on your report since we do not license college faculty.

- KCCMS: Map and identify course as dual credit
- EDCS: You will add the course to the licensed individual in charge of the program, "Check" the Dual Credit Box, select appropriate grade levels, number of classes, and check Confirm for STCO box.
- KIDS—STCO: Must be submitted with the same Educator ID, Building ID, Local Course ID, and KCC ID as reported in the EDCS.

Question: I mapped a course in KCCMS as a dual credit course. How do I report the assignment in EDCS?

Example II: A high school English teacher who teaches AP English for dual credit.

Answer: If a licensed member of your staff teaches a dual credit class, you will <u>not</u> "Check" the Dual Credit Box. The Dual Credit check box is available to allow College faculty to provide instruction without kicking out on your report since we do not license college faculty. The staff member who provides instruction for the dual credit course should be appropriately licensed

KCCMS: Map and identify course as dual credit



Question: Our district is in a Special Education Coop which has several other districts as well. How do we report the course-teacher-student data to KSDE?

Example: We have several students that are transported to a building in another district for services. We are the Accountability School for those students. As part of the cooperative agreement, we provide a room in our own building for students that come from different districts.

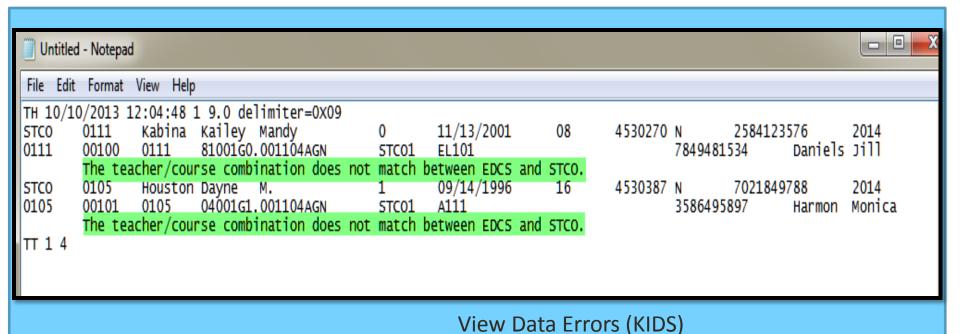
• Answer: Each "home" district will need to add the Coop educators in EDCS. The Coop will be responsible to provide demographic information to each district and split the educator's FTE amongst each district. Though students are transported to another building, the home district should report the teaching assignments, and submit STCO reports for their students. The district that houses the building only reports educators who provide instruction to their students and submits STCO reports for their students.

Question: How can I interpret an STCO errors? Who should I call for help understanding the issue with an STCO error?

Answer: When an STCO record is submitted to KIDS, there is one error message that is provided when data is not in alignment with what has been reported in EDCS.

The teacher/course combination does not match between EDCS and STCO.



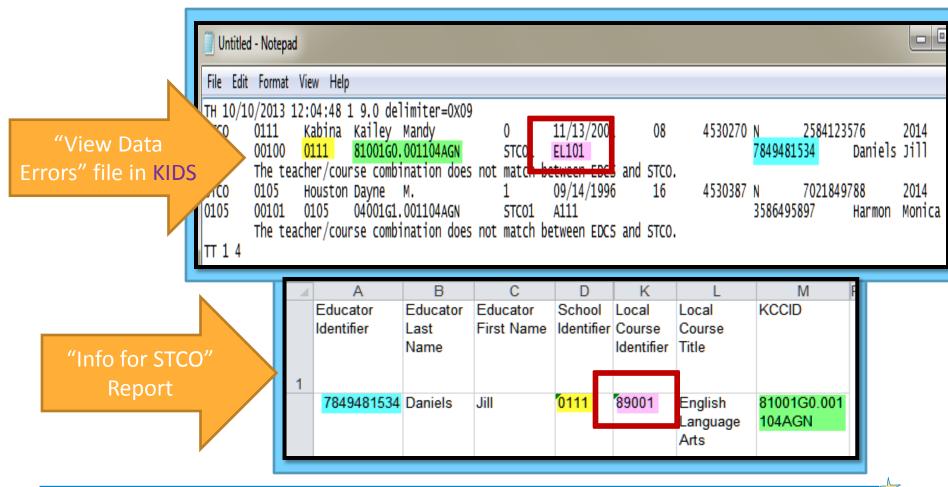


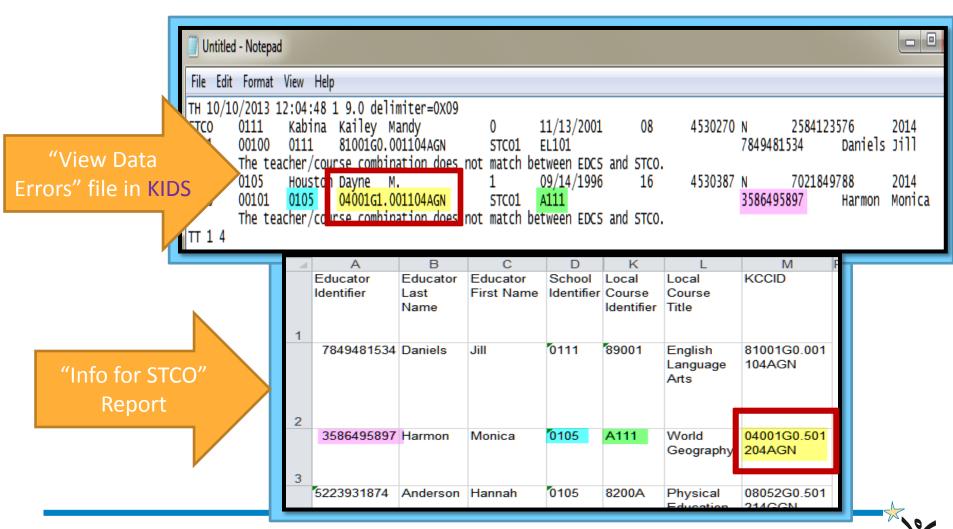
 Use the "Info for STCO" report to troubleshoot STCO errors in KIDS.

- 4	1 A	В	С	D	E	F	G	Н	I	J	K	L	M	N	0
1	Educator Identifier	Educator Last Name	Educator First Name	School Identifier	School Name		State Subj Area Descr		State Course Title	Local Subj Area	Local Course Identifier	Local Course Title	KCCID	Effective Date	Expiration Date
2	7849481534	Daniels	Jill		Elementary School	81	Language and Literature (elementar y		Elementary English	English Language Arts	89001	English Language Arts	81001G0.001 104AGN	7/1/2011	6/30/2020 12:00:00 AM
3	3586495897	Harmon	Monica	0105	High School	04	Sciences and History	001	World Geography	Geography	A111		04001G0.501 204AGN	7/1/2011	6/30/2020 12:00:00 AM
4	5223931874	Anderson	Hannah	0105	Erie High Charter School	08	Physical, Health, and Safety Education (secondar y)		Health and Fitness	PE	8200A	Physical Education & Health-A	08052G0.501 214GGN	7/1/2012	

Use these fields from the "Info for STCO" report to troubleshoot STCO errors in KIDS.

4	А	В	С	D	K	L	M F
1	Educator Identifier	Educator Last Name	Educator First Name	School Identifier		Local Course Title	KCCID
2	7849481534	Daniels	Jill	0111	89001	English Language Arts	81001G0.001 104AGN
3	3586495897	Harmon	Monica	0105	A111	World Geography	04001G0.501 204AGN
	5223931874	Anderson	Hannah	0105	8200A	Physical Education & Health-A	08052G0.501 214GGN





Kansas State Department of Education

www.ksde.org

2013-2014 Course-Teacher-Student Help Resources



KCCMS Help Resources



- Website <u>www.ksde.org</u>
 - Kansas Course Codes Web page:
 - Direct Link: <u>http://www.ksde.org/Agency/DivisionofLearningServices/CareerStandardsandAssessmentServices/CSASHome/KansasCourseCodes(KCCMS).aspx</u>
 - Resources Available:
 - KCCMS user manual
 - (Vendor) Export and Import File Layouts
 - Other supporting updates and documentation
- KCCMS Help Desk:
 - **785-296-2078**
 - kccms@ksde.org

EDCS Help Resources



Website www.ksde.org

- Educator Licensure webpage
 - "Licensed Personnel" under Administrator Info (right side of the page)
 - Direct Link: <u>http://www.ksde.org/Agency/DivisionofLearningServices/TeacherLicensureandAccreditation/Licensure/LicensedPersonnel.aspx</u>
- Resources Available:
 - Licensed Personnel Guide
 - LPR-EDCS User Manual 2013-2014
 - School Codes for the Exchange of Data (SCED) Listing

KIDS—STCO Help Resources

- Website www.ksde.org/kids
 - "Documents" tab
 - Submission Details Document: STCO
 - KIDS 2013-2014 Collection System File Specifications
 - "FAQs" and select "STCO Collection"
- KIDS HelpDesk:
 - 785-296-7935 or <u>kids@ksde.org</u>





Pathways Help Resources

- PathwaysHelpDesk@ksde.org
- Resources available at

http://www.ksde.org/Agency/DivisionofLearningServices/CareerStandards andAssessmentServices/CSASHome/CareerTechnicalEducation(CTE).aspx

- Live Meeting Training Videos
- PowerPoint Training Slides
- Pathways Users Guide

Course-Teacher-Student Help Resources

Website:

<u>http://www.ksde.org/Agency/FiscalandAdministrativeServices</u>
/InformationTechnology/Course-Teacher-StudentData.aspx

- Resources Available:
 - Course-Teacher-Student Data Reporting Responsibility Decision Tree
 - Course-Teacher-Student Data Reporting Timeline
 2013-2014
 - Abbreviations, Acronyms, and Terms
 - Course-Teacher-Student Data Flow 2013-2014