

Kansans CAN

UPDATES FROM THE EARLY CHILDHOOD, SPECIAL EDUCATION AND TITLE SERVICES TEAM

Colleen Riley Sandy Guidry

Kansas leads the world in the success of each student.



Kansans CAN

ESSA UPDATE SUBJECT TO CHANGE

ESEA Advisory Council April 2017

Kansas leads the world in the success of each student.

FROM THE OLD TEMPLATE TO THE NEW

The U.S. Department of Education collaborated with state educational agencies, as well as other State and local stakeholders, in developing the revised consolidated State plan template, which includes only those descriptions and information that are absolutely necessary for the Department's consideration of each State's plan.



CONGRESSIONAL REVIEW ACT

Congress approved a joint resolution of disapproval under the Congressional Review Act to overturn the accountability and State plan regulations.

The resolution was signed by President Trump on March 27. The regulations "shall have no force or effect".



INCLUDED PROGRAMS IN THE KANSAS CONSOLIDATED STATE PLAN

Title I, Part A: Improving Basic Programs

Title I, Part C: Migrant Education

Title I, Part D: Neglected and Delinquent

Title II, Part A: Supporting Effective Instruction

Title III, Part A: English Language Acquisition

Title IV, Part A: Academic Enrichment Grants

Title IV, Part B: 21st Century Community Learning Centers

Title V, Part B, Subpart 2: Rural and Low-Income School Program

Title VII, Subpart B of McKinney-Vento:



PLAN MUST INCLUDE:

- 95% Participation: Kansas Integrated Accountability System (KIAS)
- Native Language Assessments: Spanish 10%, Hover Tool Available
- Subgroups
- Minimum N size: 30 for accountability
- Long-Term Goals
 - Academic Achievement
 - Graduation Rate
 - Other Academic Indicator
 - English Language Proficiency
 - Student Success



1. ACADEMIC ACHIEVEMENT

• KSDE has identified three long-term academic achievement measures of proficiency:

Measure 1: ≤ 5% of students scoring in Level 1 on the Kansas Assessment in math/ELA by 2028.

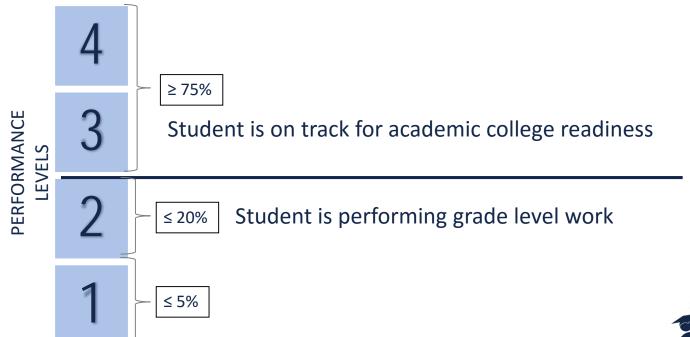
Measure 2: ≤ 20% of students scoring in Level 2, on the Kansas Assessment in math/ELA by 2028, in addition to achieving proficiency measure 1.

Measure 3: ≥ 75% of students scoring in Levels 3 & 4 combined on the Kansas Assessment in math/ELA by 2028, in addition to achieving proficiency measures 1 and 2.

 KSDE will report on district dashboards at state, district, and building levels the percent of students scoring in each performance level by assessment subject, grade level, and subgroup.



ACADEMIC ACHIEVEMENT BASED ON STATE ASSESSMENT TARGETS BY 2028





2. GRADUATION

Kansas State Board of Education Vision: *Kansans Can Lead the World in the Success of Each Student*

- In order to lead the world in the success of each student, KSDE has established long-term goal of 95% of Kansas students graduating high school by 2028.
- KSDE has chosen the state graduation rate in 2015 as the baseline. In 2015, 86% of high schools students in the four-year adjusted cohort graduated from high school.

TECHNICAL ASSISTANCE FOR GRADUATION

$\leq 67\%$

not making graduation target, eligible for intensive supports (all schools)

> 67% & ≤ 86%

approaching average graduation rate, eligible for targeted supports

(all schools)

>86% & ≤94%

above average graduation rate, eligible for universal supports

(all schools)

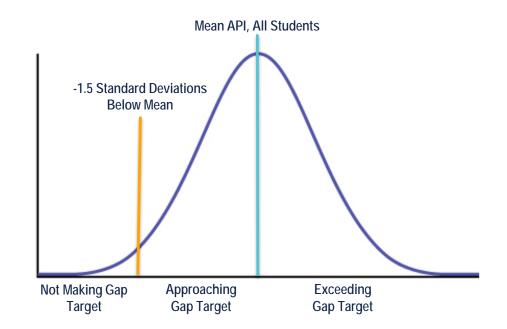


3. IDENTIFY UNDERPERFORMING SUBGROUPS USING GAP

- Using Assessment Performance Index (API), KSDE will calculate the mean API using all students and the combined math and ELA assessment scores over two years.
- Means are calculated at the district, building and subgroup levels
- The difference between the state mean and the district, building or subgroup mean is the gap.
- KSDE will use1.5 standard deviations from the mean.
- All students or any subgroup of students that score greater than 1.5 standard deviations from the state mean will be reported as not making gap target.

GAP

Average API Building/District

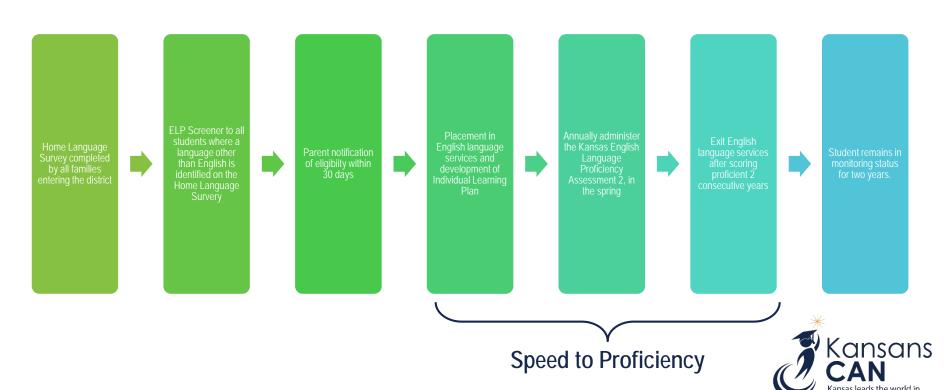




4. ENGLISH LANGUAGE PROFICIENCY

- KSDE will use speed to proficiency to measure the progress of English Learners and to set interim and longterm goals.
- KSDE will identify the mean amount of time it takes for English Learners to move to proficiency as measured by the Kansas English Language Proficiency Assessment (KELPA2).
- As with the state assessments, there is an expectation of 95% participation on the KELPA2.

ENGLISH LANGUAGE PROFICIENCY MEASURE



5. STUDENT SUCCESS, PERFORMANCE OVER TIME

• Scores will be calculated using 8 levels. Divide the 4 current performance levels in half to make 8 API levels.

 KSDE will use an API to summarize district, building and subgroup performance over time. The API credits districts, buildings, and subgroups for improving student performance across all API levels.

PROGRESS OVER TIME ASSESSMENT PERFORMANCE INDEX (API) LEVELS



IDENTIFICATION OF SCHOOLS

Schools Eligible for:

Comprehensive Support and Improvement

Title I Schools using A+: Academics plus Cumulative Poverty, English Learner, Chronic Absenteeism, Suspensions/Expulsions

All Schools with Graduation Rate at or below 67%, all students and all subgroups

Targeted Support and Improvement

Title I schools with the greatest gap among consistently underperforming subgroups

Universal Support and Improvement

All Other Schools



DISPROPORTIONATE RATES OF ACCESS TO EDUCATORS

- How low-income and minority children enrolled in Title I, Part A schools are not served at disproportionate rates by ineffective, out-of-field, or inexperienced teachers.
- KSDE will measure and report progress of KSDE in closing equity gaps.
- KSDE will provide technical assistance to districts in closing equity gaps.



MONITORING OF SCHOOL CONDITIONS

KSDE will support districts receiving technical assistance under Title I, Part A to improve school conditions for student learning by reducing:

- Incidences of bullying and harassment
- Overuse of discipline practices that remove students from the classroom
- Use of aversive behavioral interventions that compromise student health and safety.

KSDE will monitor and support districts' to improve school conditions using the measures within the Kansas Integrated Accountability System (KIAS).

DRAFT APRIL 2017

AMOSS FACT

Academic Measures of Student Success (AMOSS)

Participation

•95% of all students in grades 3 – 8 and 10 enrolled on the day before the assessment window opens shall take state assessments English Language Arts and mathematics.

•95% of all students in grades 5, 8, and 11 enrolled on the day before the assessment window opens shall take state assessments in science Academic Proficiency Long-term measures:

1. ≤ 5% of students scoring at performance level 1 in ELA/math by 2028.

 ≤ 20% of students scoring at performance level 2 in ELA/math, in addition to achieving proficiency measure 1 by 2028.

3. ≥ 75% of students scoring at performance levels 3 & 4 combined in ELA/math, in addition to achieving proficiency measures 1 & 2 by 2028.

Long-Term Goal

•13 years •2015 – 2028

•n size = 30

levels.

Interim Measures of Progress will be displayed on district dashboards at state, district, and building Assessment Performance Index (API) Calculation

 Assessment performance levels (1-4) will be divided into 2 API levels (1-8).

 Each API level will be assigned points between 0 – 800.

 Combine ELA and math assessment scores over two years for all students.

 Multiply the assessment score by the associated number of points and divide by the total number of assessments

Other Academic Indicator used to identify underperforming subgroups

 Elementary and Middle schools only: ELA & Math

Calculate academic GAP measure based on API distribution.

 Gap is the difference between the state mean and the district, building or subgroup mean.

Long-term goal – close the academic gap within 1.5 standard deviations from the mean.

Student Success Indicator •Increase academic performance over time.

 Identify the percentage of students at each API level by district, building and subgroup.

 Long Term Goal – measure the movement (improvement) of students from API level 1 to level 2; level 2 to level 3; level 3 to level 4, etc. High School Graduation Rate

4-year adjusted cohort
 Long-term goal – 95%

 ≤67% not making target eligible for intensive support.

 ≥state average & ≤94% eligible for universal support. English Language Proficiency

95% participation

Proficiency Measure (yet to be determined)

Long-term goal (yet to be determined)

ans

e world in ach student.

Career Standards and Assessment Services (CSAS)

Kelly Spurgeon Education Program Consultant 785-296-4924

kspurgeon@ksde.org

Beth Fultz Assistant Director, CSAS 785-296-2325 bfultz@ksde.org

Scott Smith Director, CSAS 785-296-4639 sesmith@ksde.org

Tentative Timeline

Long Term Achievable Goal = 13 years (Kindergarten – Graduation)

Building Report Card	Dashboard	
2016-2017	 All AMOSS measures will be reported in the authen application and on the building report card Long-term goals will be identified 	ticated
 2017-2018	 All subgroups will be included and reported in AMOS with the exception of Foster Care Students Report progress towards long-term goals 	
2019-2020	Assessment revisions based on the revised academic stand in English Language Arts and Mathematics. Possible new coscores.	

The Kansas State Department of Education does not discriminate on the Boy Scouts and other designated youth groups. The following person has been designated to handle inquiries regarding the non-discrimination policies: KSDE General Counsel, Office of General Counsel, KSDE, Landon State Office Building, 900 SW Jackson, Suite 102, Topeka, KS 6612, (785) 296-3201.



QUESTIONS?

essaquestions@ksde.org

Sandy Guidry: sguidry@ksde.org

Beth Fultz: bfultz@ksde.org

Tate Toedman: ttoedman@ksde.org



ESEA FACT SHEETS

Fact sheets that have program and fiscal information related to the ESEA Every Student Succeeds Act (ESSA) can be found at the following link: http://www.ksde.org/Default.aspx?tabid=920



STAFF NEW TO THE ECSET TEAM!

Jordan Christian – Staff to the Kansas State Interagency Coordinating Council, Kansas Special Education Council and the ESEA Council

Nis Wilbur – Education Program Consultant for Early Learning to support Parents as Teachers and other early learning programs



KANSAS VISION FOR EDUCATION Kansas leads the world in the success of each student. **Successful High School Graduate** A successful Kansas high school graduate has the Academic preparation, Cognitive preparation. Technical skills, Employability skills and Civic engagement to be successful in postsecondary education, in the attainment of an industry recognized certification, or in the workforce, without the need for remediation. RESULTS Social-Emotional High School Graduation Individual Plans Postsecondary of Study Success Locally **Evidence-Based Practices** RIGOR Career and Staff Curriculum Leadership Technical Education Professional Students Instruction Learning Student District Climate Families Resources Engagement Nutrition and Technology Data Community **Foundational Structures Compliance**



KANSAS VISION FOR EDUCATION

Kansas leads the world in the success of each student.

Successful High School Graduate



A successful Kansas high school graduate has the

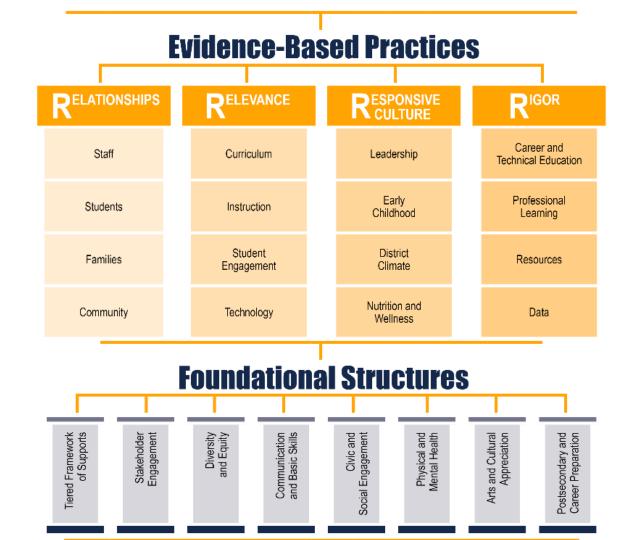
- Academic preparation,
- Cognitive preparation,
- Technical skills,
- Employability skills and
- Civic engagement

to be successful in postsecondary education, in the attainment of an industry recognized certification, or in the workforce, without the need for remediation.



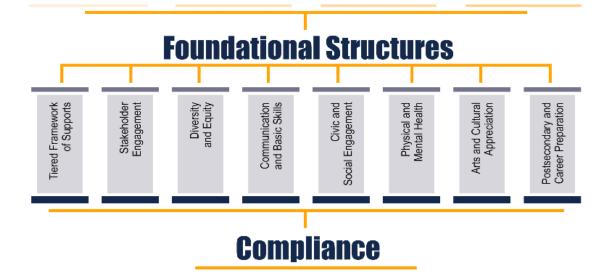
ans

world in ch student.





world in ch student.





2017 SUMMER LEADERSHIP CONFERENCE FOR KANSAS ADMINISTRATORS

Wichita, Kansas Hyatt Regency Hotel July 25th 9:30-12:30

- ESEA Advisory Council Orientation and Public Meeting July 26-27th
- Summer Leadership Conference
- Register at this website: <u>www.ksdetasn.org</u>



ESEA MEETING DATES FOR 2017-2018

October 25, 2017 – Virtual

December 5, 2017 – Virtual

February 6, 2018 – Topeka, Landon State Office Building, Room 509

April 24, 2018 – Virtual

July 24, 2018 - ESEA Advisory Meeting and Orientation 9-12, Summer Leadership Pre-Conference – Wichita, Hyatt Regency, Wichita

July 25-26, 2018 - Summer Leadership Conference – Wichita, Hyatt Regency



QUESTIONS AND CONTACT INFORMATION:

Sandy Guidry: squidry@ksde.org

Pat Bone: pbone@ksde.org

Colleen Riley: criley@ksde.org

